

NOTICE OF THE 2021 ANNUAL MEETING OF STOCKHOLDERS PROXY STATEMENT 2021 ANNUAL REPORT ON FORM 10-K

TABLE OF CONTENTS

	Page
Our Company	1
Proxy Summary	2
Proposal 1. Election of Directors	8
Information with Respect to Nominees	8
Management	15
Security Ownership of Directors and Executive Officers	16
Information as to Certain Stockholders	17
Corporate Governance	18
Corporate Governance Guidelines	18
Board Leadership and Lead Independent Director	18
Meetings of the Board	18
Executive Sessions	19
Director Nominations	19
Determinations Regarding Independence	19
Communications with the Board	19
Code of Ethics and Business Conduct	19
Risk Management	20
Sustainability Efforts	20
Compensation Risk Assessment	20
Committees of the Board	21
The Audit Committee	22
Audit Committee Report	23
The Compensation Committee	24
Compensation Committee Report	25
The Nominating & Governance Committee	26
The Executive Committee	26
Director Compensation	27
Director Compensation for Fiscal 2021	27
Director Cash Compensation	28
Director Equity Compensation	28
Limited Director Perquisites and Personal Benefits	29
Stock Ownership Guidelines for Non-Employee Directors	29
Transactions with Related Persons	29
Related Party Transactions Policy and Procedures	29
Executive Compensation	30
Compensation Discussion and Analysis	30
Recent Developments Affecting Fiscal 2021 Compensation	30
Fiscal 2022 Compensation Decisions	31
Executive Summary of our Compensation Program	31
Key Objectives of Our Executive Compensation Program	34

	Page
Compensation-Setting Process	34
Elements of Compensation	36
2021 Compensation Decisions	37
Other Executive Compensation Policies and Practices	39
Summary Compensation Table for Fiscal 2021	41
Grants of Plan-Based Awards in Fiscal 2021	43
Employment Agreements	44
Outstanding Equity Awards at Fiscal 2021 Year-End	45
Option Exercises and Stock Vested in Fiscal 2021	47
Pension Benefits	48
Nonqualified Deferred Compensation for Fiscal 2021	49
Potential Payments Upon Termination or Change-In- Control	50
Securities Authorized for Issuance Under Equity Compensation Plans	53
Pay Ratio Disclosure	54
Proposal 2. Ratification of the Selection of Independent Registered Public Accounting Firm	55
Selection of Independent Registered Public Accounting Firm	55
Fees Billed to Vail Resorts by PricewaterhouseCoopers LLP during Fiscal 2021 and Fiscal 2020	55
Proposal 3. Advisory Vote to Approve Executive Compensation	56
The Annual Meeting and Voting – Questions and Answers	57
Stockholder Proposals for 2022 Annual Meeting	61
Householding of Proxy Materials	61
Other Matters	62

VAIL RESORTS

Who We Are

We are the premier mountain resort company in the world and a leader in luxury, destination-based travel at iconic locations. We operate thirty-seven world-class destination mountain resorts and regional ski areas as well as lodging properties.

What We Believe

Everything we do needs to be aligned with our five stakeholders:

- Our Guests
- Our Employees
- Our Communities
- Our Natural Environment
- Our Shareholders

Our Mission: Experience of a Lifetime

At Vail Resorts, our mission is simple – to provide an *Experience of a Lifetime*. We do this this by creating an *Experience of a Lifetime* for our employees, so they can, in turn, provide an *Experience of a Lifetime* for our guests.

Our Core Values

As Vail Resorts employees, we hold ourselves accountable for living these foundational values every day in everything we do:

Do Right	Act with integrity – always do the right thing, knowing it leads to the right outcome.
Be Inclusive	Welcome everyone to our company, resorts and communities—include all races, gender identities, sexual orientations, abilities and other differences
Drive Value	Grow profit through smart and innovative business practices.
Do Good	Preserve our natural environments and contribute to the success of our local communities.
Serve Others	Take ownership of opportunities to assist our employees and guests, elevating their experiences.
Be Safe	Be committed to the safety and wellness of our employees and guests.
Have Fun	Fun is our product – create fun, enjoy your work and share the contagious spirit.

PROXY SUMMARY

This summary contains highlights about our Company and the 2021 Annual Meeting of Stockholders. This summary does not contain all of the information that you should consider in advance of the annual meeting, and we encourage you to read the entire Proxy Statement and our 2021 Annual Report on Form 10-K filed with the SEC on September 23, 2021 (the "Annual Report") carefully before voting. Page references are provided to help you find further information in this Proxy Statement. For information concerning the annual meeting and voting on the proposals discussed in more detail in this Proxy Statement, please see "The Annual Meeting and Voting – Questions and Answers" beginning on page 57.

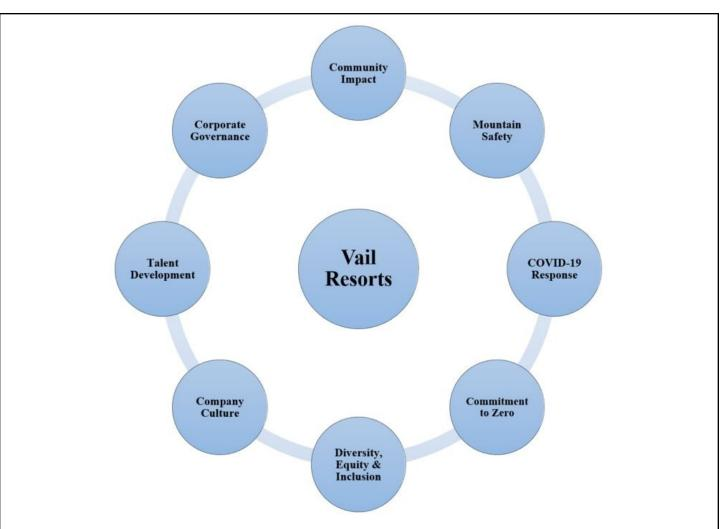
Corporate Governance Highlights (page 18)

We believe good governance is integral to achieving long-term stockholder value. We are committed to governance policies and practices that serve the interests of the Company and its stockholders. The Board of Directors monitors developments in governance best practices to assure that it continues to meet its commitment to thoughtful and independent representation of stockholder interests. Highlights of our corporate governance include:

- All of our director nominees are independent, except for Mr. Katz and Ms. Lynch;
- All of our Audit, Compensation and Nominating & Governance Committee members are independent;
- An independent non-executive lead director;
- Annual election of all directors;
- Majority voting standard and a director resignation policy in uncontested director elections;
- Executive sessions of independent directors held at regularly scheduled Board meetings;
- Meaningful stock ownership guidelines;
- Excellent track record of attendance by our directors at Board and committee meetings in fiscal 2021;
- Anti-hedging policy for all directors and executive officers; and
- Clawback policy applicable to executive officers for both cash and equity-based awards.

Environmental, Social & Governance Highlights

Vail Resorts is committed to creating long-term value for our business and our stakeholders through environmental, social and governance ("ESG") practices that drive environmentally, socially and ethically sustainable behavior and promote the wellbeing of our employees, guests and communities. Highlights of our ESG commitments include:



Community Impact. Vail Resorts is committed to helping our resort communities thrive by partnering with critical organizations to make an impact, donating more than \$18 million to non-profit partners in our resort communities annually. For more information please visit *epicpromise.com*.

Mountain Safety. The nature of our on-mountain operations comes with inherent safety risks, and the safety of our employees and guests is a top priority. We have dedicated health and safety teams that oversee resort operations, as well as highly trained ski patrol professionals at each resort.

COVID-19 Response. The safety of our employees and guests has been of utmost importance to us during the COVID-19 pandemic. For detail on our response to the COVID-19 pandemic, please see the Human Capital Management disclosure in our Annual Report on Form 10-K filed with the SEC on September 23, 2021.

Commitment to Zero. Vail Resorts remains on track for achieving its sustainability goal to achieve a zero net operating footprint by 2030. The three pillars of this commitment include: zero net emissions, zero waste to landfill and zero net operating impact on forests and habitat. For more information please visit *epicpromise.com*.

Diversity, Equity & Inclusion ("DEI"). We believe that DEI is core to both our Company's success and the growth of the ski industry. One of our core values is "Be Inclusive", which means that we welcome everyone to our Company, resorts and communities, including all races, gender identities, sexual orientations, abilities and other differences.

Company Culture. Core to our mission is to create an *Experience of a Lifetime* to our employees, so they can in turn provide an *Experience of a Lifetime* for our guests. We have a values-based leadership culture that places a premium on leader transparency, vulnerability and authenticity.

Talent Development. We are passionate about our people, and we are focused on developing our talent and building the best teams around them. We offer a variety of leadership development programs for everyone from our entry level seasonal employees to our most senior executives.

Corporate Governance. We believe that good governance is integral to achieving long-term value for our stakeholders. Our Board of Directors ensures that we are leading with the best governance practices to serve the interests of our Company and our stockholders, including receiving feedback from our stockholders.

Director Nominees (page 8)

The following table provides summary information about each director nominee. Each director stands for election annually. Detailed information about each director nominee's background, skill set and areas of experience can be found beginning on page 8.

				Committee Memberships			
Director Nominee	Director Since	Primary Occupation and Experience	Independent	Audit	Comp	N&G	Exec
Susan L. Decker	2015	CEO and Co-Founder of Raftr and Principal of Deck3 Ventures LLC	Yes		Chair	Х	
Robert A. Katz ¹	1996	Chairperson of the Board and CEO of Vail Resorts, Inc.	No				Х
Kirsten A. Lynch ¹	2021	CEO (eff. Nov. 2021); current EVP and CMO of Vail Resorts, Inc.	No				Х
Nadia Rawlinson	2019	Former Chief People Officer of Slack Technologies, Inc.	Yes		Х		
John T. Redmond	2008	President of Allegiant Travel Company	Yes	F			
Michele Romanow	2016	Co-Founder and President of Clearco	Yes		Х		
Hilary A. Schneider	2010	President, CEO & Chair of the Board of Directors of Shutterfly, Inc.	Yes		Х		
D. Bruce Sewell•	2013	Former SVP, General Counsel & Secretary of Apple Inc.	Yes	F		Chair	Х
John F. Sorte	1993	Executive Chairman of Morgan Joseph TriArtisan Group, Inc.	Yes	Chair F	Х	Х	Х
Peter A. Vaughn	2013	Founder and Managing Director of Vaughn Advisory Group, LLC	Yes	Х			
Fiscal 2021 Meetings:	_			4	5	1	

Audit – Audit Committee

Comp – Compensation Committee

Exec – Executive Committee F – Audit Committee Financial Expert

N&G – Nominating & Governance Committee

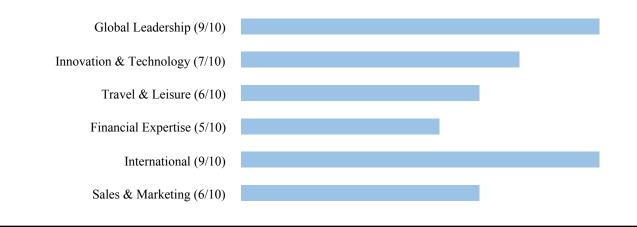
Lead Independent Director

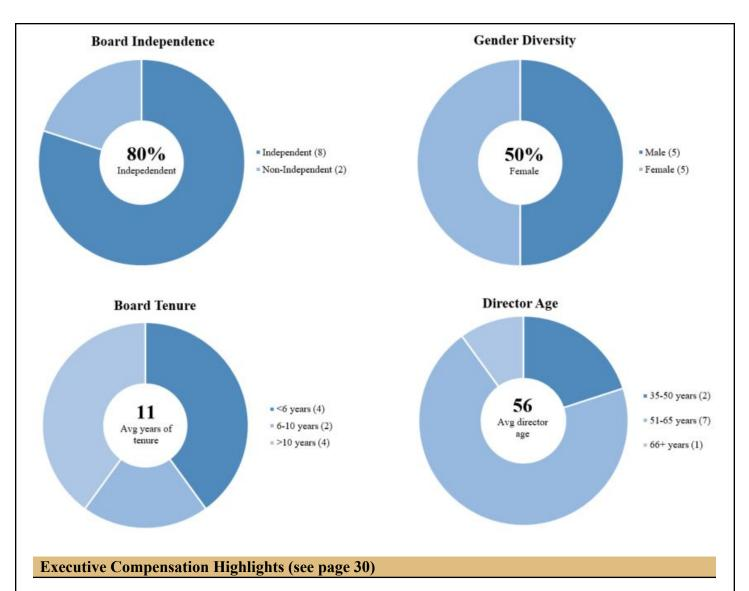
 In August 2021, the Company announced that Mr. Katz would transition into the role of Executive Chairperson effective November 1, 2021. At that time, Kirsten Lynch, the Company's Executive Vice President and Chief Marketing Officer, will become CEO, a director of the Company and a member of the Executive Committee.

The Board of Directors held five meetings during fiscal 2021. Each of the director nominees who were directors during fiscal 2021 attended at least 75% of the meetings held by the Board and Board committees on which he or she served during the fiscal year.

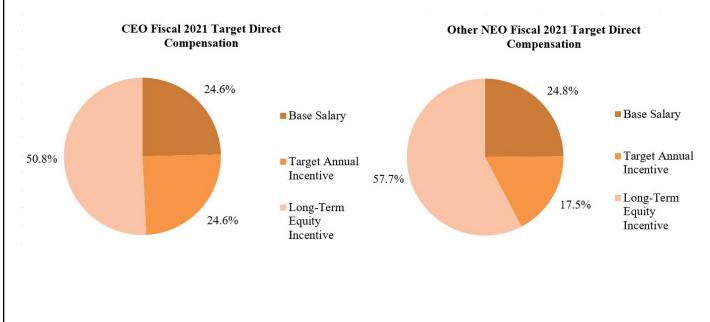
Board Composition

Our ten director nominees have an effective mix of skills, experience, background and diversity of perspective. The below graphs quantify these aspects of our various board members and include Kirsten A. Lynch, who will become a director of the Company effective November 1, 2021.





Under our executive compensation program, a significant portion (approximately 75%) of the CEO's and other named executive officers' annual target total direct compensation is variable based upon our operating performance and/or our stock price, as shown below:



In addition, for fiscal 2021, we engaged in (or refrained from) certain pay practices with respect to our named executive officer compensation program that we believe align with market best practices:

What We Do:

- Annual Advisory Vote to Approve Executive Compensation
- ☑ Independent Compensation Committee
- Significant Portion of Executive Compensation Tied to Performance
- Significant Portion of Executive Compensation Delivered in the Form of Long-Term Equity-Based Incentives
- Market Alignment of Compensation but with Greater Emphasis on At-Risk Compensation
- ☑ Independent Compensation Consultant
- ☑ Clawback Policy
- Stock Ownership Guidelines
- ☑ Use of Tally Sheets
- Annual Risk Assessment

What We Don't Do:

- No Excessive Perquisites
- No Tax Gross-Ups on Perquisites, Except for Standard Relocation Benefits
- ☑ No Excise Tax Gross-Ups
- ☑ No Automatic Salary Increases or Guaranteed Bonuses
- No "Single Trigger" Automatic Payments, Benefits or Equity Vesting Upon a Change in Control
- ☑ No Hedging or Pledging
- ☑ No Equity Repricing
- No Pension Plans or SERPs

VOTING MATTERS AND BOARD RECOMMENDATION

The following table summarizes the proposals to be considered at the annual meeting and the Board's voting recommendation with respect to each proposal.

Management Proposals	Board Vote Recommendation	Page Reference
Election of the ten directors named in this Proxy Statement, each for a one-year term expiring in 2022	FOR EACH NOMINEE	8
Ratification of PricewaterhouseCoopers LLP as independent registered public accounting firm for fiscal 2022	FOR	55
Advisory vote to approve executive compensation	FOR	56

Election of Directors (Proposal No. 1)

We are asking stockholders to elect each of our nominees for the Board of Directors named in this proxy statement. Our nominees are: Susan L. Decker, Robert A. Katz, Kirsten A. Lynch, Nadia Rawlinson, John T. Redmond, Michele Romanow, Hilary A. Schneider, D. Bruce Sewell, John F. Sorte and Peter A. Vaughn. If elected, each director nominee will serve as a director for a one-year term that expires in 2022.

Ratification of PricewaterhouseCoopers LLP as Independent Auditor (Proposal No. 2)

We are asking stockholders to ratify the appointment of PricewaterhouseCoopers LLP as independent registered public accounting firm for fiscal 2022. The Audit Committee has selected, and the Board of Directors has ratified the selection of, PricewaterhouseCoopers LLP to serve as our independent registered public accounting firm for fiscal 2022. Set forth below is information about its fees in fiscal 2021 and fiscal 2020.

Type of fees	2021	2020
Audit fees	\$ 2,873,900 \$	2,896,000
Audit-related fees		
Tax fees	135,000	178,400
Other fees	9,000	5,100
Total	\$ 3,017,900 \$	3,079,500

Advisory Vote to Approve Executive Compensation (Proposal No. 3)

We are asking stockholders to cast an advisory, non-binding vote to approve compensation awarded to our named executive officers. The primary objective of our executive compensation program is to emphasize pay-for-performance by incentivizing our executive officers and senior management to drive superior results and generate stockholder value. Additional information regarding our executive compensation may be found elsewhere in this Proxy Statement.

MEETING INFORMATION

Date and time:	December 8, 2021, 9:00 a.m. Mountain Time
Website:	www.virtualshareholdermeeting.com/MTN2021
Record date:	October 12, 2021
Voting:	Stockholders at the close of business on the record date may vote at the Annual Meeting of Stockholders. Each share is entitled to one vote on each matter to be voted upon.



390 Interlocken Crescent Broomfield, Colorado 80021

PROXY STATEMENT FOR THE 2021 ANNUAL MEETING OF STOCKHOLDERS

We are providing these proxy materials in connection with the solicitation of proxies by the Board of Directors (the "*Board*") of Vail Resorts, Inc. (the "*Company*") to be voted at our annual meeting, which will take place on Wednesday, December 8, 2021 at 9:00 a.m., Mountain Time, via a live virtual shareholder meeting, and at any adjournment or postponement thereof. As a stockholder, you are invited to attend the annual meeting and are requested to vote on the items of business described in this Proxy Statement.

In accordance with the "notice and access" rules and regulations of the SEC, instead of mailing a printed copy of our proxy materials to each stockholder of record or beneficial owner, we are furnishing proxy materials, which include our Proxy Statement and annual report, to our stockholders over the Internet. Because you received a Notice of Internet Availability of Proxy Materials by mail, you will not receive a printed copy of the proxy materials, unless you have previously made a permanent election to receive these materials in hard copy or unless you request a printed copy as described below. Instead, the Notice of Internet Availability of Proxy Materials will instruct you as to how you may access and review all of the important information contained in the proxy materials. The Notice of Internet Availability of Proxy Materials by mail and would like to receive a printed copy of our proxy materials you should follow the instructions for requesting such materials included in the Notice of Internet Availability of Proxy Materials.

It is anticipated that the Notice of Internet Availability of Proxy Materials will be mailed, and this Proxy Statement will be made available, to stockholders on or about October 25, 2021.

PROPOSAL 1. ELECTION OF DIRECTORS

At the annual meeting, ten directors will be nominated for election to the Board to serve for the next year and until their respective successors are elected and qualified. The nominees are Mmes. Decker, Lynch, Rawlinson, Romanow and Schneider and Messrs. Katz, Redmond, Sewell, Sorte and Vaughn. Each of the nominees is currently a director of the Company and all nominees were previously elected by stockholders, except for Ms. Lynch. Ms. Lynch was recommended to be a director of the Company by the Nominating and Governance Committee and was appointed by the Board to be a director, effective November 1, 2021, in connection with her appointment as Chief Executive Officer of the Company.

The persons named as proxies in the accompanying proxy, who have been designated by the Board, intend to vote, unless otherwise instructed in such proxy, "FOR" the election of Mmes. Decker, Lynch, Rawlinson, Romanow and Schneider and Messrs. Katz, Redmond, Sewell, Sorte and Vaughn as directors. If any nominee becomes unavailable for election as a result of an unexpected occurrence, your shares will be voted for the election of a substitute nominee, if any, proposed by the Board. Each person nominated for election has agreed to serve if elected. Our Board has no reason to believe that any nominee will be unable to serve. The proxies solicited by this proxy statement may not be voted for more than ten nominees.

INFORMATION WITH RESPECT TO NOMINEES

The Nominating & Governance Committee monitors the mix of skills, knowledge, perspective, leadership, age, experience and diversity among directors in order to assure that the Board has the ability to perform its oversight function effectively. The Nominating & Governance Committee has determined that the Board will be comprised of individuals who meet the highest possible personal and professional standards. Our director nominees should have broad experience in management, policymaking and/or finance, relevant industry knowledge, business creativity and vision. They should also be committed to enhancing stockholder value and should be able to dedicate sufficient time to effectively carry out their duties.

The Nominating & Governance Committee considers many factors when determining the eligibility of candidates for nomination as director. The Nominating & Governance Committee does not have a formal diversity policy; however, in connection with the annual nomination process, the Nominating & Governance Committee considers the diversity of candidates to ensure that the Board is comprised of individuals with a broad range of experiences and backgrounds who can contribute to

the Board's overall effectiveness in carrying out its responsibilities. The Nominating & Governance Committee assesses the effectiveness of its efforts at achieving a diverse Board when it annually evaluates the Board's composition.

The Nominating & Governance Committee considers the following specific characteristics in making its nominations for our Board: independence, wisdom, integrity, understanding and general acceptance of the Company's corporate philosophy, business or professional knowledge and experience that can bear on the Company's and the Board's challenges and deliberations, proven record of accomplishment with excellent organizations, inquiring mind, willingness to speak one's mind, ability to challenge and stimulate management, future orientation, willingness to commit time and energy, diversity and international/global experience.

At the Annual Meeting, director nominees will stand for election for one-year terms, expiring at the 2022 Annual Meeting of Stockholders. The following sets forth the name and age of each director, identifies whether the director is currently a member of the Board, lists all other positions and offices, if any, now held by him or her with the Company, and specifies his or her principal occupation during at least the last five years.

Director Nominee	Business Experience, Other Directorships and Qualifications
SUSAN L. DECKER Age – 58	Ms. Decker is CEO and co-founder of Raftr, a college campus social platform which was launched in 2017. In addition, Ms. Decker is the principal of Deck3 Ventures LLC, a privately held consulting and advisory firm, a position she has held since 2009. Ms.
CEO & Co-Founder of Raftr	Decker currently serves on the boards of directors of Automattic, Berkshire Hathaway Inc., Chime Financial, Inc., Costco Wholesale Corporation, InterPrivate II Acquisition
Director Since	Corp., Momentive Inc. (formerly SurveyMonkey) and Vox Media, Inc. During the 2009 -
September 2015	2010 academic year, Ms. Decker served as Entrepreneur-in-Residence at Harvard
Independent Committees: Compensation (Chair), Nominating & Governance	Business School. Prior to that, from June 2000 to April 2009, she held various executive management positions at Yahoo! Inc., a global Internet brand, including President (June 2007 to April 2009), head of the Advertiser and Publisher Group (December 2006 to June 2007) and Chief Financial Officer (June 2000 to June 2007). Prior to joining Yahoo!, she spent 14 years with Donaldson, Lufkin & Jenrette (DLJ), most recently as Managing Director, global equity research (1998 - 2000), and previously as an equity research
<i>Current Public Directorships</i> : Berkshire Hathaway, Inc. Costco Wholesale Corporation	analyst, covering publishing and advertising stocks from 1986 to 1998. Skills and Qualifications:
Momentive Inc.	• Leadership and Finance experience—former lead director of an international manufacturer of microprocessors and chipsets (Intel); current principal of corporate advisory firm (Deck3); former president and CFO of large public global technology company (Yahoo!); former entrepreneur-in-residence for leading

investment bank (DLJ)

• **Technology** and **International** experience—director of a large, diverse multinational conglomerate (Berkshire); director of a financial technology and mobile banking company (Chime); director of a leading global retailer (Costco); former director of an international manufacturer of microprocessors and chipsets company (Intel); leadership positions at large public global technology company (Yahoo!); former director of global equity research for an investment bank (DLJ); director of a cloud-based software as a service (SaaS) company (Momentive); CEO & co-founder of a digital media product (Raftr)

business school (Harvard); former global director of equity research for an

D'.	4 -		• • • •
DIr	ecto	r no	ominee

Business Experience, Other Directorships and Qualifications

ROBERT A. KATZ Age – 54

CEO & Chairperson of the Board, Vail Resorts, Inc.

> Director Since June 1996

Chairperson of the Board Since March 2009

> Committees: Executive

Mr. Katz is the Chairperson and Chief Executive Officer of Vail Resorts. Effective November 1, 2021, Mr. Katz will step down as Chief Executive Officer and become Executive Chairperson of the Board. Mr. Katz has served as Chairperson since March 2009 and previously he served as Lead Director from June 2003 until his appointment as Chief Executive Officer in February 2006. Mr. Katz has served on the Board of Directors of Vail Resorts since 1996 and has been involved with the Company since 1991. Prior to becoming the Chief Executive Officer, he was associated with Apollo Management L.P., a private equity investment firm, since its founding in 1990. Mr. Katz and his wife are the founders and board members of the Katz Amsterdam Foundation, which seeks to help address behavioral health challenges in mountain resort communities and support organizations that are working to address racial justice challenges across the United States. Mr. Katz currently serves on the Wharton Leadership Advisory Board and the Fast Company Impact Council, and he has previously served on numerous private, public and non-profit boards.

Skills and Qualifications:

- Leadership, Industry and Marketing experience—professional association with Vail Resorts began in 1992 and has been involved with all major strategic decisions for over two decades; CEO since 2006 with unique insight and information regarding the Company's strategy, operations and business and experience with global branding, development and strategy, as well a unique historical perspective into the operations and vision for the Company (Vail Resorts)
- Finance experience—current CEO of large public company (Vail Resorts); former senior partner at large private equity investment firm (Apollo)

(Vail Resorts, PepsiCo); multiple marketing positions, including vice president, overseeing various product divisions (Kraft); marketing and sales at multinational

Director Nominee	Business Experience, Other Directorships and Qualifications
KIRSTEN A. LYNCH Age – 53	Ms. Lynch will become Chief Executive Officer and a director of Vail Resorts effective November 1, 2021, and has served as Executive Vice President and Chief Marketing Officer since July 2011. Prior to joining the Company, Ms. Lynch was with PepsiCo, Inc., where she was Chief Marketing Officer of the Quaker Foods and Snacks Division from
CEO (effective November 1,	2009 to 2011, leading the brand marketing, consumer insights and shopper marketing
2021); current Executive Vice President & Chief Marketing	organization. Prior to PepsiCo, Kirsten worked for Kraft Foods for 12 years in various positions including Vice President of Marketing for Kraft Foods' Cheese and Dairy
Officer	Business Unit and Senior Marketing Director for Kraft Macaroni & Cheese. Ms. Lynch
Vail Resorts, Inc.	started her career with Ford Motor Company in marketing and sales. Ms. Lynch is also a member of the board of directors of Stitch Fix, Inc., a publicly traded e-commerce
Director Effective November 2021	company focused on personalized data-driven fashion.
	Skills and Qualifications:
Current Public Directorships: Stitch Fix, Inc.	• Leadership experience—current executive vice president and Chief Marketing Officer of a large public company (Vail Resorts); former Chief Marketing Officer at multinational food and beverage corporation (PepsiCo); former vice president of marketing for large food manufacturing conglomerate (Kraft); director at publicly traded e-commerce company (Stitch Fix)
	• Industry and Marketing experience—Chief Marketing Officer at two major corporations leading brand marketing and consumer insights across the enterprises

automobile manufacturer (Ford)

Business Experience, Other Directorships and Qualifications

NADIA RAWLINSON Age – 42

Former Chief People Officer, Slack Technologies, Inc.

> Director Since December 2019

Independent

Committees: Compensation Ms. Rawlinson was most recently the Chief People Officer of Slack Technologies, Inc., a leading channel-based messaging platform, responsible for shaping the future of work and overseeing human resources strategy, a position she held from September 2020 until August 2021. From June 2016 to September 2020, she was the Chief Human Resources Officer at Live Nation Entertainment leading HR for the company's 35,000 full time and seasonal employees. Prior to that, Ms. Rawlinson worked as the Chief Human Resources Officer at Rakuten Americas, part of Japan-based Rakuten Group, one of the largest Internet services companies in the world. Before joining Rakuten Americas, she operated in both HR and Business leadership roles holding senior positions at Groupon, American Express, Rent the Runway and Google. Ms. Rawlinson is currently a director at J.Crew Group, Inc. serving as a member of the compensation committee and also serves as chair for the CHRO Board Academy, a private/non-profit professional organization. Ms. Rawlinson received her BA from Stanford University and MBA from Harvard Business School.

Skills and Qualifications:

- Leadership experience— former Chief People Officer of leading channel-based messaging platform (Slack); former Chief Human Resources Officer of a Fortune 500 live music entertainment company (Live Nation); former Chief Human Resources Officer of a large international internet services company (Rakuten Americas); leadership positions at various technology and financial services companies (Groupon, Rent the Runway, American Express)
- **Industry** and **Technology** experience—former Chief Human Resources Officer of large international ecommerce and SAAS technology companies (Rakuten Americas, Slack Technologies)

Director Nominee Business Experience, Other Directorships and Qualifications

JOHN T. REDMOND Age – 63

President, Allegiant Travel Company

> Director Since March 2008

Independent

Committees: Audit

Current Public Directorships: Allegiant Travel Company

Mr. Redmond has served as the President of Allegiant Travel Company since September 2016 and also serves as a director of Allegiant. Previously, Mr. Redmond was the Managing Director and Chief Executive Officer of Echo Entertainment Group Limited, a leading Australian entertainment and gaming company, from January 2013 to April 2014, and previously served as a non-executive director from March 2012 to January 2013. Mr. Redmond was President and Chief Executive Officer of MGM Grand Resorts, LLC, a collection of resort-casino, residential living and retail developments, and a director of its parent company, MGM Resorts International, from March 2001 to August 2007. He served as Co-Chief Executive Officer and a director of MGM Grand, Inc. from December 1999 to March 2001. Mr. Redmond was President and Chief Operating Officer of Primm Valley Resorts from March 1999 to December 1999 and Senior Vice President of MGM Grand Development, Inc. from August 1996 to February 1999. Prior to 1996, Mr. Redmond was Senior Vice President and Chief Financial Officer of Caesars Palace and Sheraton Desert Inn, having served in various other senior operational and development positions with Caesars World, Inc. Mr. Redmond previously served on the board of directors of Tropicana Las Vegas Hotel and Casino, Inc.

Skills and Qualifications:

- Leadership and Finance experience—former CEO of large public entertainment and gaming company (Echo); former senior officer and director of large public entertainment and gaming company (MGM); president and director of low-cost, high-efficiency, all-jet passenger airline (Allegiant)
- **Industry** and **International** experience—president and director of leisure travel company (Allegiant); former CEO of large public entertainment and gaming company (Echo); former senior officer and director of large public entertainment and gaming company (MGM)

Business Experience, Other Directorships and Qualifications

MICHELE ROMANOW Age - 36

Co-Founder & President, Clearco

> Director Since October 2016

Independent

Committees: Compensation Ms. Romanow is the Co-Founder and President of Clearco (formerly Clearbanc), a technology company changing the way companies raise money by providing fast, affordable growth capital to online brands. Clearco has invested \$2.5 billion into 5,500+ companies and is headquartered in Toronto, Canada. Previously, Ms. Romanow was the Co-Founder of Snap by Groupon (previously SnapSaves), which was founded in March 2012 and acquired by Groupon, Inc. in June 2014. She served as a senior marketing executive for Groupon from June 2014 until March 2016. In February 2011, Ms. Romanow founded Buytopia.ca, a Canadian ecommerce leader. Prior to that she was Director of Corporate Strategy & Business Improvement for Sears Canada. Ms. Romanow is also one of the venture capitalists on the award winning CBC series Dragons' Den. Ms. Romanow is a member of the board of directors of BBTV Holdings Inc, a Canadian media and technology company whose stock is publicly traded on the Toronto Stock Exchange. Ms. Romanow was previously a member of the board of directors of Whistler Blackcomb, which was acquired by Vail Resorts in October 2016, SHAD, a Canadian charity for high school students, Freshii Inc., a publicly listed Canadian fast casual restaurant franchise and League of Innovators, a Canadian charity. She holds a Bachelor of Science in Engineering and a Master of Business Administration from Queen's University.

Skills and Qualifications:

- Leadership experience—co-founder and president of Clearco; co-founder of SnapSaves (now Snap by Groupon) and former head of marketing of Snap by Groupon; co-founder and former partner of Buytopia.ca; former director of Freshii; former director of Whistler Blackcomb
- **Technology** and **Marketing** experience—former senior marketing executive (Groupon); co-founder of three technology companies (Clearco, SnapSaves and Buytopia.ca)

HILARY A. SCHNEIDER

Age - 60

President, CEO &

Chair of the Board of Directors,

Shutterfly, Inc.

Director Since

March 2010

Independent

Committees:

Compensation

Current Public Directorships:

DigitalOcean, Inc.

Business Experience, Other Directorships and Qualifications

In January 2020, Ms. Schneider was appointed President, Chief Executive Officer, and Chair of the Board of Directors of Shutterfly, Inc., a leading digital retailer and manufacturer of personalized products and services. From January 2018 to November 2019 she served as CEO of Wag!, the country's largest on-demand mobile dog walking and dog care service. Prior to that, Ms. Schneider served as the CEO of LifeLock, Inc., a leading provider of identity theft protection, identity risk assessment and fraud protection services, a position she held since March 2016 until the acquisition of LifeLock by Symantec in February 2017. From September 2012 to February 2016, she served as the President of LifeLock, Inc. From March 2010 to November 2010, Ms. Schneider served as Executive Vice President at Yahoo! Americas. She joined Yahoo! in September 2006 when she led the company's U.S. region, Global Partner Solutions and Local Markets and Commerce divisions. Prior to joining Yahoo!, she held senior leadership roles at Knight Ridder, Inc., from April 2002 to January 2005, including Chief Executive Officer of Knight Ridder Digital before moving to co-manage the company's overall newspaper and online business. From 2000 to 2002, Ms. Schneider served as President and CEO of Red Herring Communications. She also held numerous roles at Times Mirror from 1990 through 2000, including President and CEO of Times Mirror Interactive and General Manager of the Baltimore Sun. Ms. Schneider serves as a senior advisor for TPG Capital and also currently serves on the board of directors of DigitalOcean, Inc, a cloud-based service provider, Getty Images, Inc. a visual media company, and Water.org, a non-profit organization. Ms. Schneider was also previously a member of the board of directors of LifeLock, Inc. and SendGrid, Inc.

Skills and Qualifications:

- Leadership experience—president and CEO of leading digital retailer and personalized products manufacturer (Shutterfly, Inc.), former CEO of an ondemand dog walking & dog care company (Wag!), former director, president and CEO of large public identity and fraud protection company (LifeLock); leadership positions at large public global technology company (Yahoo!)
- **Industry** and **Marketing** experience—former president and CEO of large public identity and fraud protection company (LifeLock); leadership positions at large public global technology company (Yahoo!); former director of a SaaS-based multi-channel engagement platform (SendGrid); senior advisor to large private equity investment firm (TPG)

Director Nominee Business Experience, Other Directorships and Qualifications

D. BRUCE SEWELL Age – 63

Former Senior Vice President, General Counsel & Secretary Apple Inc.

> Director Since January 2013

Lead Independent Director Since June 2019

Independent

Committees: Audit, Executive, Nominating & Governance (Chair)

Current Public Directorships: C3.ai, Inc. From September 2009 until December 2017, Mr. Sewell was Senior Vice President, General Counsel and Secretary of Apple Inc., overseeing all legal matters for Apple, including corporate governance, intellectual property, litigation and securities compliance, as well as global security operations, privacy and encryption. Prior to joining Apple, Mr. Sewell served as Senior Vice President, General Counsel of Intel Corporation from 2005 to 2009. He also served as Intel's Vice President, General Counsel from 2004 to 2005 and Vice President of Legal and Government Affairs, Deputy General Counsel from 2001 to 2004. Prior to joining Intel in 1995 as a senior attorney, Mr. Sewell was a partner in the law firm of Brown and Bain PC. He currently serves on the board of directors and as chair for the nominating & governance committee of C3.ai, Inc., an enterprise artificial intelligence software company and serves on the board of Clearco, a privately held growth capital technology company. Mr. Sewell also serves on the board of Village Enterprise, a charitable organization focusing on training and creating sustainable businesses in Africa, and is the President and Director of Friends of Lancaster University in America, a non-profit organization supporting higher education.

Skills and Qualifications:

- Leadership and Finance experience—prior general counsel of a large international public company (Apple); leadership positions at international manufacturer of microprocessors and chipsets (Intel)
- **Technology** and **International** experience—prior general counsel of international public mobile communication, personal computer, software and media devices company (Apple); leadership positions at international manufacturer of microprocessors and chipsets (Intel); leadership position at cloud-based enterprise Platform as a Service (PaaS) for deployment of big data, AI & IoT software applications (C3.ai)

Director Nominee	Business Experience, Other Directorships and Qualifications
JOHN F. SORTE Age – 74 Executive Chairman, Morgan Joseph TriArtisan Group Inc. Director Since January 1993 Independent Committees: Audit (Chair), Compensation, Nominating & Governance, Executive	 Mr. Sorte is Executive Chairman of Morgan Joseph TriArtisan Group Inc., a merchant bank. Prior to co-founding Morgan Joseph in 2001, he was President of New Street Advisors L.P. He previously held various positions at Drexel Burnham Lambert, including Head of the Energy Group, Co-head of Investment Banking and Chief Executive Officer and member of the board of directors. Mr. Sorte started his career as an investment banker at Shearson Hammill. Mr. Sorte also serves on the board of directors of Shorts International Ltd. and previously served on the board of directors of Autotote Corp. and Westpoint Stevens Inc., as well as several private companies and non-profit organizations. <i>Skills and Qualifications</i>: Leadership and Finance experience—executive chairman of merchant bank (Morgan Joseph); former president of private equity firm (New Street); prior leadership positions at global investment bank (Drexel) International experience—executive chairman of merchant bank with international operations (Morgan Joseph); prior leadership positions at global investment bank (Drexel)
Director Nominee	Business Experience, Other Directorships and Qualifications
Director Nommee	
PETER A. VAUGHN Age – 57 Founder & Managing Director, Vaughn Advisory Group, LLC Director Since June 2013 Independent Committees: Audit	Mr. Vaughn is the Founding and Managing Director of the Vaughn Advisory Group, LLC, a privately-held company providing advisory and consulting services on global marketing, brand strategy, business strategy, organizational effectiveness and executive coaching. From July 2018 to January 2020, Mr. Vaughn served as Chief Experience Officer of Avenues: The World School, a privately-held, for-profit global network of independent schools headquartered in New York. From January 2013 through November 2014, he was the Senior Vice President of International Consumer Products and Marketing of the American Express Company, providing strategic marketing leadership for the company's consumer card-issuing and network businesses in over 160 countries worldwide, with a focus on product line strategy, benefit sourcing and management, product innovation, brand management, communications and advertising. Previously, he held several senior marketing roles within American Express, including serving as Chief Marketing Officer of Global Network Services from 2011 to January 2013, Senior Vice President of Global Brand Management from 2005 to 2011, Vice President of Marketing for the Travelers Cheque and Prepaid Services Group from 2002 to 2004, Vice President and General Manager of Lending for the Small Business Services from 1999 to 2001. From 1994 to 1999, he held several positions overseas in the Consumer Services Group of American Express, including Vice President of International Product Development, European Head of Revolving Credit and Lending and Senior Director of European Product Development. Mr. Vaughn joined American Express in 1992, acting as Director of Marketing for the Consumer Financial Services Group.
	Skills and Qualifications:
	 Leadership and International experience—former senior global marketing positions and senior business leader in multiple business lines at a global, public financial services company (American Express); executive of global school network (Avenues) Marketing and Finance experience—principal of privately-held global brand strategy and marketing company (Vaughn Advisory Group); former senior global marketing positions and senior business leader in multiple business lines with operational marketing and profit/loss responsibility at a global, public financial services company (American Express); former senior executive of a global private school network (Avenues)

THE BOARD RECOMMENDS THAT YOU VOTE "FOR" THE ELECTION OF EACH OF THE NOMINEES NAMED ABOVE.

MANAGEMENT

The Company's executive officers, as well as additional information with respect to such persons, are set forth below:

Name	Age	Position
Robert A. Katz	54	Chairperson and Chief Executive Officer
Michael Z. Barkin	43	Executive Vice President and Chief Financial Officer
Kirsten A. Lynch	53	Executive Vice President and Chief Marketing Officer
James C. O'Donnell	51	President - Mountain Division
David T. Shapiro	51	Executive Vice President, General Counsel and Secretary
Gregory J. Sullivan	50	Senior Vice President, Retail & Hospitality

For biographical information about Mr. Katz and Ms. Lynch, see "Director Nominees" above.

Michael Z. Barkin has served as Executive Vice President and Chief Financial Officer since April 2013. Mr. Barkin previously served as Vice President of Strategy and Development since July 2012. Prior to joining the Company, he was a principal at KRG Capital Partners ("KRG"), a private equity investment firm, where he was a member of the investment team since 2006. At KRG, Mr. Barkin was responsible for managing new acquisitions and had portfolio company oversight across multiple sectors. Prior to KRG, he worked at Bain Capital Partners, a private equity investment firm, and Bain & Company, a strategy and consulting firm. Mr. Barkin currently serves on the board of directors, compensation committee, and as audit committee chair of Clear Secure, Inc., the secure biometrics identity company, and serves on the board of directors of the National Forest Foundation and the Museum of Contemporary Art in Denver.

James C. O'Donnell was appointed President of the Mountain Division in June 2021, leading the mountain operations across all resorts, as well as overseeing the real estate business. Mr. O'Donnell joined Vail Resorts in 2002 and has held numerous leadership positions including Senior Vice President of Lodging and Real Estate, Chief Operating Officer of Vail Resorts Hospitality and Chief Financial Officer for the Hospitality Division before he was appointed Executive Vice President of Hospitality, Retail and Real Estate in 2016. Prior to 2002, Mr. O'Donnell specialized in the hospitality and real estate industries as an Assurance and Business Advisory Services Manager at Arthur Andersen.

David T. Shapiro has served as Executive Vice President, General Counsel and Secretary since July 2015. Prior to joining the Company, Mr. Shapiro served as General Counsel and Senior Vice President for DaVita Kidney Care, a division of DaVita Inc., overseeing all aspects of the division's legal work. Mr. Shapiro joined DaVita in 2008, serving as Senior Vice President and Chief Special Counsel from 2012 to 2013 and as Senior Vice President and Chief Compliance Officer from 2008 to 2012. From 2003 to 2007, he served as a trial attorney for the U.S. Department of Justice's Civil Frauds Section in Washington, D.C. and, prior to that, in private practice at law firms in Connecticut, Philadelphia and Washington, D.C. Mr. Shapiro currently serves as a member of the board of directors of the Denver Metro Chamber of Commerce, and board of trustees for Colorado Academy. He has previously served on other private and non-profit boards, including the Children's Hospital Colorado and the Denver Public School Foundation.

Gregory J. Sullivan was appointed Senior Vice President of Retail and Hospitality in June 2021 after joining the Company in September 2016 as Chief Operating Officer of Rental and Retail. Prior to joining Vail Resorts, Mr. Sullivan was the Senior Vice President of Global Business Transformation at Crocs, Inc. and before that he held numerous roles in a 20-year career with Walmart, culminating as a Division President, overseeing the Southeast Division based in Atlanta. Mr. Sullivan has previously served on the board of directors for SOS Outreach and as a council member of Executive Leadership Development for the American Diabetes Association.

SECURITY OWNERSHIP OF DIRECTORS AND EXECUTIVE OFFICERS

Set forth in the following table is the beneficial ownership of common stock at the close of business on October 12, 2021 for all directors, nominees, named executive officers and all directors and named executive officers as a group as of such date.

	Common Stock Beneficially Owned		
Name of Beneficial Owner	Shares	Percent of Class ⁽¹⁾	
Susan L. Decker	5,483	*	
Nadia Rawlinson	1,660	*	
John T. Redmond	19,872	*	
Michele Romanow	4,353	*	
Hilary A. Schneider	20,694	*	
D. Bruce Sewell	18,173	*	
John F. Sorte	45,912	*	
Peter A. Vaughn	6,922	*	
Robert A. Katz	483,267(2)	1.2%	
Michael Z. Barkin	31,478(3)	*	
Patricia A. Campbell	19,116(4)	*	
Kirsten A. Lynch	45,613(5)	*	
James C. O'Donnell	10,758(6)	*	
David T. Shapiro	8,024(7)	*	
Directors and current executive officers as a group (14 persons)	706,799(8)	1.7%	

^{*} Less than 1.0%.

The number of shares of common stock outstanding used in calculating the percentage for each listed person includes the restricted share units, or RSUs, and common stock underlying share appreciation rights, or SARs, held by that person that are currently exercisable or are exercisable within 60 days of October 12, 2021, but excludes RSUs and our common stock underlying SARs held by any other person.

- (2) Includes 243,166 shares of common stock underlying 407,832 SARs (assuming a fair market value of \$339.37, the closing price of our common stock on October 12, 2021).
- (3) Includes 13,154 shares of common stock underlying 42,008 SARs (assuming a fair market value of \$339.37, the closing price of our common stock on October 12, 2021).
- (4) Includes 9,616 shares of common stock underlying 34,979 SARs (assuming a fair market value of \$339.37, the closing price of our common stock on October 12, 2021).
- (5) Includes 22,545 shares of common stock underlying 55,606 SARs (assuming a fair market value of \$339.37, the closing price of our common stock on October 12, 2021).
- (6) Includes 3,496 shares of common stock underlying 12,696 SARs (assuming a fair market value of \$339.37, the closing price of our common stock on October 12, 2021).
- (7) Includes 5,060 shares of common stock underlying 18,329 SARs (assuming a fair market value of \$339.37, the closing price of our common stock on October 12, 2021).
- (8) Includes 291,346 shares of common stock underlying 547,459 SARs (assuming a fair market value of \$339.37, the closing price of our common stock on October 12, 2021).

⁽¹⁾ Applicable percentages are based on 40,449,022 shares outstanding on October 12, 2021, adjusted as required by rules promulgated by the SEC. Unless indicated by footnote, the address for each listed director and executive officer is c/o Vail Resorts, Inc., 390 Interlocken Crescent, Broomfield, Colorado 80021. Beneficial ownership is determined in accordance with the rules of the SEC and generally includes voting or investment power with respect to securities. Except as indicated by footnote, the person named in the table has sole voting and investment power with respect to all shares of common stock beneficially owned by them.

INFORMATION AS TO CERTAIN STOCKHOLDERS

Set forth below is certain information with respect to the only persons known to the Company to be the beneficial owners of more than five percent of the Company's voting securities at the close of business on October 12, 2021.

	Common Stock Beneficially Owned		
Name of Beneficial Owner	Shares	Percent of Class ⁽¹⁾	
T. Rowe Price Associates, Inc. ⁽²⁾	4,918,520	12.2 %	
Ronald Baron/Baron Capital Management, Inc. (3)	4,421,823	10.9 %	
The Vanguard Group, Inc. ⁽⁴⁾	3,538,135	8.7 %	
BlackRock Inc. ⁽⁵⁾	2,557,247	6.3 %	
APG Asset Management US Inc. ⁽⁶⁾	2,196,750	5.4 %	

(1) Applicable percentages are based on 40,449,022 shares outstanding on October 12, 2021.

(2) As reported by T. Rowe Price Associates, Inc. and T. Rowe Price New Horizons Fund, Inc., on a joint Schedule 13G/A filed with the SEC on February 16, 2021. The address for the holder is 100 East Pratt Street, Baltimore, MD 21202.

- (3) As reported by Baron Capital Group, Inc. ("BCG"), BAMCO Inc. ("BAMCO"), Baron Capital Management Inc. ("BCM"), Baron Growth Fund ("BGF") and Ronald Baron and on a joint Schedule 13G/A filed with the SEC on February 12, 2021. BAMCO and BCM are subsidiaries of BCG. BGF is an advisory client of BAMCO. Ronald Baron owns a controlling interest in BCG. The address for the holders is 767 Fifth Avenue, 49th Floor, New York, NY 10153.
- (4) As reported by The Vanguard Group on a Schedule 13G/A filed with the SEC on February 8, 2021. The address for the holder is 100 Vanguard Blvd, Malvern, PA 19355.
- (5) As reported by BlackRock Inc. on a Schedule 13G/A filed with the SEC on February 4, 2021. The address for the holder is 55 East 52nd Street, New York, NY 10055.
- (6) As reported by APG Asset Management US Inc. ("APG US") on a Schedule 13G/A filed with the SEC on January 15, 2021. APG Asset Management, N.V. ("APG NL") is wholly-owned by APG Groep, N.V. ("APG Groep") and is the investment manager with respect to the securities to which this statement relates. Pursuant to an Investment Management Agreement, APG NL has delegated its investment and voting power with respect to such securities to APG US, which is its wholly-owned subsidiary. Stichting Pensioenfonds ABP is the majority owner of APG Groep. The address for the holder is 666 3rd Ave, New York, NY 10017.

CORPORATE GOVERNANCE

CORPORATE GOVERNANCE GUIDELINES

The Board acts as the ultimate decision-making body of the Company, except for those matters reserved to or shared with the Company's stockholders. The Board selects, advises and oversees our management, who are responsible for the day-to-day operations and administration of the Company. The Board has adopted Corporate Governance Guidelines which, along with the charters of each of the committees of the Board and the Company's Code of Ethics and Business Conduct, which we refer to as the Code of Ethics, provide the framework for the governance of the Company. A complete copy of the Company's Corporate Governance Guidelines, the charters of the Board committees and the Code of Ethics for directors, officers and employees may be found in the "Governance" section of the Company's website at *investors.vailresorts.com*. Copies of these materials are also available in print, without charge upon written request to: Secretary, Vail Resorts, Inc., 390 Interlocken Crescent, Broomfield, Colorado 80021.

BOARD LEADERSHIP AND LEAD INDEPENDENT DIRECTOR

Currently, the positions of Chairperson of the Board and Chief Executive Officer of the Company are held by the same person, Mr. Katz, however, effective November 1, 2021, Mr. Katz will become the Executive Chairperson of the Board, while Ms. Lynch will become Chief Executive Officer and a non-independent director. When the Chairperson of the Board is a non-independent director, the independent directors elect an independent director to serve in a lead capacity. Mr. Katz will serve as Executive Chairperson of the Board and Mr. Sewell serves as our Lead Independent Director, or Lead Director.

The Board believes that two leaders serving as Executive Chairperson and Chief Executive Officer, together with an experienced and engaged Lead Director, is the most appropriate leadership structure for the Board at this time. This structure results in two leaders being directly accountable to the Board and, through the Board, to stockholders. Specific duties of the Executive Chairperson and the Leader Director are:

EXECUTIVE CHAIRPERSON OF THE BOARD	LEAD DIRECTOR
 Advising and supporting the CEO and other executives on long-term strategy and key strategic decisions; Providing regular feedback to the CEO on their performance; Engaging in select, key strategic projects, and initiatives; Setting the agenda for Board meetings with the Lead Director and the CEO; Having the authority to call special meetings of the Board and such other duties assigned to the Chairperson under the Company's Bylaws; Serving as a liaison between the Board and Senior Management; Monitor the content, quality and timeliness of information sent to the Board; Acting as a source of institutional knowledge; and Being available to the Board and the CEO for additional responsibilities as may be needed. 	 Presiding over meetings of the Board at which the Executive Chairperson is not present, including executive sessions of independent directors; Having the authority to call meetings of the independent directors; Serving as the presiding director for purposes of all rights and duties assigned to the presiding director under the Company's Bylaws, including the right to call special meetings of the Board; Serving as principal liaison on Board-wide issues between the independent directors and the Executive Chairperson; Approving meeting agendas and meeting schedules for the Board; Serving as the point of contact for communications from stockholders or other interested parties directed to the Lead Director or the nonmanagement directors or the Board as a group; and Such other duties as set forth in the Charter of the Lead Independent Director (attached as <i>Appendix A</i> to the Corporate Governance Guidelines).

MEETINGS OF THE BOARD

The Board held a total of five meetings during fiscal 2021. Each of our then-serving directors attended at least 75% of the meetings held by the Board and Board committees on which he or she served during the fiscal year. In accordance with our

Corporate Governance Guidelines, directors are invited and encouraged to attend our annual meeting of stockholders. All of our then-serving directors attended our 2020 annual meeting of stockholders, except for Ms. Romanow due to a conflict.

EXECUTIVE SESSIONS

The non-management directors' practice is to meet in executive session following the conclusion of each regularly scheduled quarterly Board meeting to discuss such matters as they deem appropriate and, at least once a year, to review the Compensation Committee's annual review of the Chief Executive Officer, and starting with fiscal 2022, for the Executive Chairperson. These executive sessions are chaired by the Lead Director. Interested parties, including our stockholders, may communicate with the Lead Director and the non-management directors by following the procedures under the heading "Communications with the Board" below.

DIRECTOR NOMINATIONS

The Nominating & Governance Committee considers and recommends candidates for election to the Board. The Nominating & Governance Committee also considers candidates for election to the Board, if any, that are submitted by stockholders. Each member of the Nominating & Governance Committee participates in the review and discussion of director candidates. In addition, members of the Board who are not on the Nominating & Governance Committee may meet with and evaluate the suitability of candidates. In making its selections of candidates to recommend for election, the Nominating & Governance Committee seeks persons who have achieved prominence in their field and who possess significant experience in areas of importance to the Company. The minimum qualifications that the Nominating & Governance Committee believes must be met for a candidate to be nominated include independence, wisdom, integrity, understanding and general acceptance of the Company's corporate philosophy, business or professional knowledge and experience that can bear on the Company's and the Board's challenges and deliberations, proven record of accomplishment with excellent organizations, inquiring mind, willingness to speak one's mind, ability to challenge and stimulate management, future orientation, willingness to commit time and energy, diversity and international/global experience. In general, directors are expected to retire from the Board at the conclusion of the term in which they reach age 72, unless otherwise recommended for nomination by the Nominating & Governance Committee, which the Nominating & Governance Committee determined to do with respect to Mr. Sorte, who has attained the age of 74, particularly in light of his knowledge of and experience with the Company as well as his financial acumen.

Stockholders who wish to submit candidates for consideration by the Nominating & Governance Committee for election at an annual or special meeting of stockholders should submit the candidate's name and qualifications, including the candidate's consent to serve as a director of the Company if nominated by the Committee and so elected, by mail to: Secretary, Vail Resorts, Inc., 390 Interlocken Crescent, Broomfield, Colorado 80021. The Nominating & Governance Committee applies the same standards in considering candidates submitted by stockholders as it does in evaluating candidates submitted by members of the Board. The Nominating & Governance Committee recommended the nominees for election at this year's annual meeting, all of whom, except for Ms. Lynch, are currently serving as directors. Ms. Lynch was recommended to be a director of the Company by the Nominating and Governance Committee and was appointed by the Board to be a director, effective November 1, 2021, in connection with her appointment as Chief Executive Officer of the Company.

DETERMINATIONS REGARDING INDEPENDENCE

Under the Company's Corporate Governance Guidelines, a majority of the Board must be comprised of directors who are independent, as determined based on the independence standards of the NYSE's Listed Company Manual. In accordance with our Corporate Governance Guidelines and the NYSE's listing standards, the Board has adopted categorical standards of director independence to assist it in making determinations of independence of Board members. These categorical standards of director independence are available in the "Governance" section of the Company's website under "Governance Documents" at *investors.vailresorts.com*. The Board has affirmatively determined that each of the nominees, other than Mr. Katz and Ms. Lynch, is "independent" under the NYSE's listing standards and the categorical standards of director independence adopted by the Board.

COMMUNICATIONS WITH THE BOARD

The Board has adopted a formal process by which interested parties, including our stockholders, may communicate with the Board, the Lead Director or the non-management directors as a group. This information is available in the "Governance" section of the Company's website under "Governance Documents" at *investors.vailresorts.com*. Information on our website does not constitute part of this document.

CODE OF ETHICS AND BUSINESS CONDUCT

The Company has adopted a Code of Ethics that applies to all directors, officers and employees, including its chief executive officer, chief financial officer, chief accounting officer and controller, or persons performing similar functions. We make the Code of Ethics available to all directors, officers and employees and convey our expectation that every director, officer and employee read and understand the Code of Ethics and its application to the performance of each such person's business responsibilities. To assist in identifying such proposed transactions as they may arise, our Code of Ethics uses a principles-based guideline to alert directors, officers and employees to potential conflicts of interest. Under the Code of Ethics, a conflict of interest occurs when an individual's personal, social, financial or political interests conflict with his or her loyalty to the Company. Our policy under the Code of Ethics provides that even the appearance of a conflict of interest where none actually exists can be damaging and should be avoided. If any person believes a conflict of interest is present in a personal activity, financial transaction or business dealing involving the Company, then that person is instructed under the Code of Ethics to report such belief to an appropriate individual or department as identified in the Code of Ethics.

The Code of Ethics is available in the "Governance" section of the Company's website under "Governance Documents" at *investors.vailresorts.com*, or in print, without charge, to any stockholder who sends a request to: Secretary, Vail Resorts, Inc., 390 Interlocken Crescent, Broomfield, Colorado 80021. In the event the Company amends or waives any of the provisions of the Code of Ethics applicable to our chief executive officer, chief financial officer or chief accounting officer and controller that relates to any element of the definition of "code of ethics" enumerated in Item 406(b) of Regulation S-K under the Securities Exchange Act of 1934, as amended, (the "*Exchange Act*"), the Company intends to disclose these actions on its website. Information on our website does not constitute part of this document.

RISK MANAGEMENT

The Board believes that oversight of the Company's overall risk management program is the responsibility of the entire Board and views risk management as an important part of the Company's overall strategic planning process. The Board has delegated the regular oversight of the elements of the risk management program to the Audit Committee, and the Board receives periodic updates on individual areas of risk from the Audit Committee or members of senior management, as appropriate. The Board also periodically schedules a risk management agenda item for regular Board meetings, during which the Audit Committee or members of senior management reports to and informs the Board of its risk management oversight activities. Senior management reports directly to the Audit Committee at each scheduled Audit Committee meeting and additionally as needed on the status of the Company's risk management program. Specifically, cybersecurity has been identified as a critical part of risk management at the Company. The Company has a dedicated team who is responsible for leading enterprise-wide information security strategy, policy, standards, architecture, and processes. Cybersecurity oversight consists of the Audit Committee receiving quarterly updates from the Chief Information Officer regarding major cyber risks areas and recommended actions to address those risks.

The Audit Committee has established an internal audit function to provide management and the Board with ongoing assessments of the Company's risk management processes and systems of internal control. In addition, as part of its responsibilities, the Audit Committee inquires of management and our independent auditors about the Company's processes for identifying and assessing such risks and exposures and the steps management has taken to minimize such risks and exposures to the Company's guidelines and policies that govern the processes for identifying and assessing significant risks or exposures and for formulating and implementing steps to minimize such risks and exposures to the Company.

SUSTAINABILITY EFFORTS

The Company's resorts operate in some of the world's greatest natural environments, and accordingly environmental stewardship is a core philosophy for the Company. In 2017, the Company launched its Commitment to Zero, a pledge to have a zero net operating footprint by 2030. This commitment includes achieving (i) zero net emissions by finding operational energy efficiencies, investing in renewable energy and investing in offsets and other emissions reduction projects, (ii) zero waste to landfills by diverting 100 percent of waste from the Company's operations and (iii) zero net operating impact to forests and habitat by restoring an acre of forest for every acre displaced by the Company's operations. Performance against these objectives and targets is routinely monitored, and details on the Company's performance against these goals can be found in our EpicPromise Progress Report at *epicpromise.com/environment/commitment-to-zero/*. Information on this website does not constitute part of this document.

COMPENSATION RISK ASSESSMENT

The Compensation Committee, with the assistance of our independent compensation consultant, reviewed the material compensation policies and practices for all employees, including executive officers. The Compensation Committee considered

whether the compensation program encouraged excessive risk taking by employees at the expense of long-term Company value. Based upon its assessment, the Compensation Committee believes that the Company's compensation program, which includes a mix of annual and long-term incentives, cash and equity awards and retention incentives, does not present risks that are reasonably likely to have a material adverse effect on the Company.

COMMITTEES OF THE BOARD

The Board has a standing Audit Committee, Compensation Committee, Executive Committee and Nominating & Governance Committee. The charters for each of these committees, which have been approved by the Board, are available in the "Governance" section of the Company's website under "Committee Charters" at *investors.vailresorts.com*, or in print, without charge, to any stockholder who sends a request to: Secretary, Vail Resorts, Inc., 390 Interlocken Crescent, Broomfield, Colorado 80021. Following is a description of each committee of the Board. Each of the committees has authority to engage legal counsel or other experts or consultants, as it deems appropriate to carry out its responsibilities. Information on our website does not constitute part of this document.

The Audit Committee

The Audit Committee is primarily concerned with the effectiveness of the Company's independent registered public accounting firm, accounting policies and practices, financial reporting and internal controls. The Audit Committee acts pursuant to its charter, and is authorized and directed, among other things, to: (1) appoint, retain, compensate, evaluate and terminate, as appropriate, the Company's independent registered public accounting firm; (2) approve all audit engagement fees and terms, as well as all permissible non-audit service engagements with the independent registered public accounting firm; (3) discuss with management and the independent registered public accounting firm and meet to review the Company's annual audited financial statements and quarterly financial statements, including reviewing the Company's disclosures under "Management's Discussion and Analysis of Financial Condition and Results of Operations" in the Company's annual and quarterly reports filed with the SEC; (4) review reports by the independent registered public accounting firm describing its internal quality control procedures and all relationships between the Company, or individuals in financial reporting oversight roles at the Company, and the independent registered public accounting firm; (5) establish procedures, as required under applicable law, for the receipt, retention and treatment of complaints received by the Company regarding accounting, internal accounting controls or auditing matters and the confidential and anonymous submission by employees of concerns regarding questionable accounting or auditing matters; (6) monitor the rotation of partners of the independent auditors on the Company's audit engagement team as required by law; (7) review and approve or reject transactions between the Company and any related persons in accordance with the Company's Related Party Transactions Policy; (8) confer with management and the independent auditors regarding the effectiveness of internal control over financial reporting; (9) oversee management's efforts to monitor compliance with the Company's programs and policies designed to ensure adherence to applicable laws and regulations and the Company's Code of Ethics; (10) annually prepare a report as required by the SEC to be included in the Company's annual proxy statement; and (11) discuss policies with respect to risk assessment and risk management.

The members of the Audit Committee are Mr. Sorte, Chair, and Messrs. Redmond, Sewell and Vaughn. The Board has determined that each of Messrs. Redmond, Sorte, and Sewell qualify as an "audit committee financial expert" as defined in the SEC's rules and regulations adopted pursuant to the Exchange Act, and that all of the members of the Audit Committee are "independent" as defined by the NYSE's listing standards and the rules of the SEC applicable to audit committee members. The Audit Committee held four meetings during fiscal 2021.

AUDIT COMMITTEE REPORT

Management is responsible for the Company's accounting practices, internal control over financial reporting, the financial reporting process and preparation of the consolidated financial statements. The Company's independent registered public accounting firm is responsible for performing an independent audit of the Company's consolidated financial statements in accordance with the standards of the Public Company Accounting Oversight Board, or the PCAOB. The Audit Committee's responsibility is to monitor and oversee these processes.

In this context, the Audit Committee has met and held discussions with management and the Company's independent registered public accounting firm. Management represented to the Audit Committee that the Company's consolidated financial statements for the fiscal year ended July 31, 2021 were prepared in accordance with generally accepted accounting principles. The Audit Committee reviewed and discussed the consolidated financial statements with management and the Company's independent registered public accounting firm, including a discussion of the quality of the accounting principles, the reasonableness of significant judgments, the clarity of disclosures in the financial statements and management's assessment of the effectiveness of the Company's internal control over financial reporting. The Audit Committee further discussed with the Company's independent registered public accounting firm the matters required to be discussed under the rules adopted by the PCAOB, as well as the Company's independent registered public accounting firm's opinion on the effectiveness of the Company's independent registered public accounting firm's opinion on the effectiveness of the Company's internal control over financial reporting.

The Company's independent registered public accounting firm also provided to the Audit Committee the written disclosures and letter required by applicable requirements of the PCAOB regarding the independent accountants' communications with the Audit Committee concerning independence, and the Audit Committee discussed with the Company's independent registered public accounting firm, and were satisfied with, that firm's independence from the Company and its management. The Audit Committee has also considered whether the Company's independent registered public accounting firm's provision of non-audit services to the Company is compatible with the auditors' independence.

The Audit Committee discussed with the Company's internal auditor and independent registered public accounting firm the overall scope and plans for their respective audits. The Audit Committee meets with the Company's independent registered public accounting firm, with and without management present, to discuss the results of their examination, their evaluation of the Company's internal control over financial reporting and the overall quality of the Company's financial reporting. In addition, the Audit Committee meets with the internal auditor, with and without management present, to discuss the results of their examination and evaluation of the Company's internal control over financial reporting. The Audit Committee has also reviewed and discussed Company policies with respect to risk assessment and risk management.

Based upon the Audit Committee's discussion with management and the Company's independent registered public accounting firm referred to above, the Audit Committee recommended to the Board that the Company's audited financial statements as of and for the fiscal year ended July 31, 2021 be included in the Company's Annual Report on Form 10-K for the fiscal year ended July 31, 2021 for filing with the SEC.

Audit Committee John F. Sorte, Chair John T. Redmond D. Bruce Sewell Peter A. Vaughn

The Compensation Committee

The Compensation Committee acts pursuant to its charter and is authorized and directed, among other things, to: (1) review and approve corporate goals and objectives relevant to the Chief Executive Officer's compensation, evaluate the Chief Executive Officer's performance in light of those goals and objectives (including the Chief Executive Officer's performance in fostering a culture of ethics and integrity), and, either as a committee or together with the other independent directors (as directed by the Board), determine and approve the Chief Executive Officer's compensation level based on this evaluation; (2) review the performance of, make recommendations (where appropriate) with respect to, and approve the total compensation for the executive officers of the Company other than the CEO, including any amendments to such executive's employment agreement, any proposed severance arrangements or change in control and similar agreements/provisions, and any amendments, supplements or waivers to the foregoing agreements; (3) oversee the Company's overall compensation structure, policies and programs for executive officers and employees, including assessing the incentives and risks arising from or related to the Company's compensation programs and plans, and assessing whether the incentives and risks are appropriate; (4) review and approve the Company's incentive compensation and equity-based plans and approve changes to such plans, in each case subject, where appropriate, to stockholder or Board approval, and review and approve issuances of equity securities to employees of the Company; (5) review and recommend to the Board annual retainer and meeting fees for non-employee members of the Board and committees of the Board, fix the terms and awards of stock compensation for such members of the Board and determine the terms, if any, upon which such fees may be deferred; (6) produce a compensation committee report on executive officer compensation as required by the SEC, after the committee reviews and discusses with management the Company's Compensation Discussion and Analysis, or "CD&A," and consider whether to recommend that it be included in the Company's proxy statement or Annual Report; and (7) consider and recommend to the Board the frequency of the Company's advisory vote on executive compensation.

The members of the Compensation Committee are Ms. Decker, Chair, Mmes. Rawlinson, Romanow and Schneider and Mr. Sorte. The Board has determined that all members of the Compensation Committee are "independent" as defined by the NYSE's listing standards. In addition, the Compensation Committee consists of "non-employee directors," within the meaning of Rule 16b-3 promulgated under the Exchange Act and "outside directors," within the meaning of regulations promulgated under Section 162(m) of the Internal Revenue Code of 1986, as amended, or the Internal Revenue Code. The Compensation Committee held five meetings during fiscal 2021.

Compensation Committee Processes and Procedures

The Compensation Committee meets as often as necessary to carry out its responsibilities. The agenda for each meeting is usually developed by the Chair of the Compensation Committee, in consultation with the Chief Executive Officer. The Chief Executive Officer does not participate in and is not present during any deliberations or determinations of the Compensation Committee grants the Compensation Committee sole authority, at the expense of the Company, to retain or to obtain advice from a compensation consultant, legal counsel or other adviser to assist in the execution of the Compensation Committee's responsibilities. The Compensation Committee is directly responsible for the appointment, compensation and oversight of the work of any consultant or adviser retained and has authority to approve the fees and other retention terms. The Compensation Committee basis, but not necessarily annually, in order to determine that the Company's compensation programs remain appropriate and consistent with industry practices. Prior to the retention of any compensation consultant, legal counsel or any other external adviser, the Compensation Committee will assess the independence of such adviser from management, taking into consideration all factors relevant to such adviser's independence, including factors specified in the NYSE listing standards.

During fiscal 2021, the Compensation Committee engaged Aon plc., a multinational, multi-services insurance and consulting firm, which we refer to as Aon, as its independent compensation consultant. Aon was retained by the Compensation Committee to review the Company's executive compensation programs, including an analysis relating to the compensation of our Chief Executive Officer and the Company's performance and a risk assessment of our compensation programs.

In fiscal 2021, Aon was paid \$56,000 for these executive compensation consulting services provided to the Compensation Committee. During fiscal 2021, Aon and its affiliates provided insurance services and a pharmacy coalition membership. The decision to engage Aon and its affiliates for these additional services was made by management as part of the Company's existing relationship with Aon concerning these services, and was not approved, or required to be approved, by the Compensation Committee or the Board. Fees for the foregoing additional services in fiscal 2021 were \$460,000. The individuals at Aon that advise the Compensation Committee on executive compensation matters have no involvement in the other services provided to the Company by Aon and its affiliates, and the individuals at Aon advising the Compensation Committee report directly to, and are overseen by, the Compensation Committee. These individuals have no other relationship

with the Company or management. The Compensation Committee has assessed the independence of Aon as required by the NYSE listing standards. The Compensation Committee reviewed its relationship with Aon and considered all relevant factors, and concluded that there are no conflicts of interest raised by the work performed by Aon and its affiliates.

Under its charter, the Compensation Committee may form, and delegate authority to, subcommittees, as appropriate, and the Chief Executive Officer has been granted authority to grant certain equity based awards for hiring incentive grants, correction grants or to promoted non-executive employees. The purpose of this delegation of authority is to enhance the flexibility of equity administration within the Company and to facilitate the timely grant of equity awards to new or recently promoted non-executive employees within specified limits approved by the Compensation Committee. The Chief Executive Officer's authority to make new hire incentive grants is limited by the restrictions established by the Compensation Committee.

Historically, the Compensation Committee has made adjustments to annual compensation, determined annual cash and equity awards, and established new performance objectives at one or more meetings held during the first quarter of the fiscal year. However, the Compensation Committee also considers matters related to individual compensation, such as compensation for new executive hires, at various times as needed throughout the year. Generally, the Compensation Committee's process comprises two related elements: the determination of compensation levels and the establishment of performance objectives for the fiscal year. For executives other than the Chief Executive Officer, the Compensation Committee solicits and considers evaluations and recommendations submitted to the committee by the Chief Executive Officer. The Compensation Committee makes all final determinations regarding these awards, and none of our executive officers, including the Chief Executive Officer, are involved in the determination of their own compensation. In the case of the Chief Executive Officer, the evaluation of his performance is conducted by the Compensation Committee, which determines any adjustments to his compensation as well as awards to be granted. The non-management directors' practice is to meet in executive session following the Board meeting in September of each year to review and ratify the Compensation Committee's annual review of the Chief Executive Officer. For all executives and directors, as part of its deliberations, the Compensation Committee may review and consider, as appropriate, materials such as financial reports and projections, operational data, tax and accounting information, tally sheets that set forth the total compensation that may become payable to executives in various hypothetical scenarios, executive and director stock ownership information, company stock performance data, analyses of historical executive compensation levels and current Company-wide compensation levels, and recommendations of the Compensation Committee's compensation consultant, including analyses of executive and director compensation paid at other companies identified by the consultant.

The specific determinations of the Compensation Committee with respect to executive compensation for fiscal 2021 are described in greater detail in the Compensation Discussion & Analysis section of this proxy statement, as well as the narrative disclosure that accompanies the Summary Compensation Table and related tables in the Executive Compensation section of this proxy statement.

Compensation Committee Interlocks and Insider Participation

During fiscal 2021, no Compensation Committee interlocks existed between the Company and any other entity, meaning none of our executive officers currently serves, or has served during the last completed fiscal year, on the compensation committee or board of directors of any other entity that has one or more executive officers serving as a member of our Board or Compensation Committee. No member of our Compensation Committee has ever been an executive officer or employee of the Company.

COMPENSATION COMMITTEE REPORT

The Compensation Committee has reviewed and discussed with management the Compensation Discussion and Analysis contained in this Proxy Statement. Based upon this review and discussion, the Compensation Committee has recommended to the Board that the Compensation Discussion and Analysis be included in this Proxy Statement and incorporated into our Annual Report on Form 10-K for the fiscal year ended July 31, 2021.

Compensation Committee

Susan L. Decker, Chair Nadia Rawlinson Michele Romanow Hilary A. Schneider John F. Sorte

The Nominating & Governance Committee

The Nominating & Governance Committee acts pursuant to its charter and is authorized and directed to: (1) review the overall composition of the Board; (2) actively seek individuals qualified to become Board members for recommendation to the Board; (3) identify and recommend to the Board director nominees for the next annual meeting of stockholders and members of the Board to serve on the various committees of the Board; (4) oversee the evaluation of the performance of the Board and oversee the annual self-evaluation process of the Board and each committee; (5) review and reassess the adequacy of the Corporate Governance Guidelines of the Company and recommended for the committee's consideration by stockholders and stockholder nominations for director that are made in writing to the Secretary of the Company in compliance with the Company's Bylaws; and (7) review and present to the Board stockholder proposals. The Nominating & Governance Committee also has the authority to retain and terminate any search firm to be used to identify candidates and to approve the search firm's fees and other retention terms.

The members of the Nominating & Governance Committee are Mr. Sewell, Chair, Ms. Decker and Mr. Sorte. The Board has determined that all members of the Nominating & Governance Committee are "independent" as defined by the NYSE's listing standards. The Nominating & Governance Committee held one meeting during fiscal 2021.

The Executive Committee

The Executive Committee has all powers and rights necessary to exercise the full authority of the Board during the intervals between meetings of the Board in the management of the business and affairs of the Company, subject to certain limitations set forth in the charter of the Executive Committee. For fiscal 2021, the members of the Executive Committee were Messrs. Katz, Sewell and Sorte. The Executive Committee held multiple discussions, but no formal meetings during fiscal 2021. Effective November 1, 2021, upon being appointed Chief Executive Officer and a director of the Company, Ms. Lynch will also become a member of the Executive Committee.

DIRECTOR COMPENSATION

DIRECTOR COMPENSATION FOR FISCAL 2021

The following table provides information concerning the compensation of our non-employee directors in fiscal 2021:

Name ⁽¹⁾	Fees Earned or Paid in Cash (\$) ⁽²⁾	Stock Awards (\$) ⁽³⁾	All Other Compensation (\$) ⁽⁴⁾	Total (\$)
Susan L. Decker ⁽⁵⁾	87,500	207,690		295,190
Nadia Rawlinson ⁽⁶⁾	70,833	207,690		278,523
John T. Redmond ⁽⁷⁾	75,000	207,690	15,647	298,337
Michele Romanow ⁽⁸⁾	70,833	207,690		278,523
Hilary A. Schneider ⁽⁹⁾	70,833	207,690	21,321	299,844
D. Bruce Sewell ⁽¹⁰⁾	129,166	207,690		336,856
John F. Sorte ⁽¹¹⁾	108,332	207,690	21,894	337,916
Peter A. Vaughn ⁽¹²⁾	75,000	207,690	14,223	296,913

(1) Mr. Katz is also a named executive officer and his compensation as Chief Executive Officer is included in the Summary Compensation Table in the "Executive Compensation" section of this Proxy Statement. Mr. Katz does not receive any additional compensation for his service on the Board.

(2) Consists of non-employee director annual retainers and meeting fees, and, if applicable, lead director fees, committee chair fees, and committee member and meeting fees. Effective April 1, 2020, in response to the COVID-19 pandemic, the Board of Directors elected to forgo their cash compensation for a period of six months and accordingly, did not receive cash compensation for the first two months of fiscal 2021. Cash compensation paid to each director in fiscal 2021 were as follows:

		Committees				
	Board of Directors	Audit	Compensation	Nominating & Governance	Executive	
Name	Board Service (\$)	Committee Service (\$)	Committee Service (\$)	Committee Service (\$)	Committee Service (\$)	Total (\$)
Susan L. Decker	62,500	—	16,667	8,333		87,500
Nadia Rawlinson	62,500	—	8,333	—		70,833
John T. Redmond	62,500	12,500				75,000
Michele Romanow	62,500	—	8,333	—		70,833
Hilary A. Schneider	62,500		8,333			70,833
D. Bruce Sewell	95,833	12,500	_	12,500	8,333	129,166
John F. Sorte	62,500	20,833	8,333	8,333	8,333	108,332
Peter A. Vaughn	62,500	12,500				75,000

⁽³⁾ The amounts in this column represent the aggregate grant date fair value of RSUs granted during fiscal 2021 computed in accordance with Financial Accounting Standards Board ("FASB") Accounting Standards Codification ("ASC") Topic 718.

(4) All other compensation for fiscal 2021 includes the following:

Name	Charitable Donations (\$)(a)	Company-paid Lodging, Ski School Privileges and Discretionary Spending on Goods and Services (\$)(b)	Total (\$)
Susan L. Decker		—	—
Nadia Rawlinson	—	—	—
John T. Redmond	—	15,647	15,647
Michele Romanow		—	
Hilary A. Schneider	—	21,321	21,321
D. Bruce Sewell	—	—	_
John F. Sorte	3,829	18,065	21,894
Peter A. Vaughn	—	14,223	14,223

- (a) See below under "Limited Director Perquisites and Personal Benefits" for a description of this program.
- (b) Represents the amounts reported during fiscal 2021 that were used by a director towards lodging, ski school privileges and discretionary spending on services or goods at our properties for personal use. See below under "Limited Director Perquisites and Personal Benefits" for a description of this program. In accordance with SEC rules, the value of these benefits is measured on the basis of the estimated aggregate incremental cost to the Company for providing these benefits, and perquisites and personal benefits are not reported for any director for whom such amounts were less than \$10,000 in the aggregate for the fiscal year.
- (5) As of July 31, 2021, Ms. Decker held 922 unvested RSUs.
- (6) As of July 31, 2021, Ms. Rawlinson held 922 unvested RSUs.
- (7) As of July 31, 2021, Mr. Redmond held and 922 unvested RSUs.
- (8) As of July 31, 2021, Ms. Romanow held 922 unvested RSUs.
- (9) As of July 31, 2021, Ms. Schneider held 922 unvested RSUs.
- (10) As of July 31, 2021, Mr. Sewell held 922 unvested RSUs.
- (11) As of July 31, 2021, Mr. Sorte held 922 unvested RSUs.
- (12) As of July 31, 2021, Mr. Vaughn held 922 unvested RSUs.

DIRECTOR CASH COMPENSATION

All of our non-employee directors receive annual cash fees, payable in quarterly installments. The annual cash retainer for each Board member is \$75,000 and no additional per meeting fees are paid. In addition, the Lead Director of the Board receives an additional \$40,000 per year and the Chairperson of the Audit Committee receives an additional \$25,000 per year. Each other Audit Committee member receives an additional \$15,000 per year, the Chairperson of the Compensation Committee receives an additional \$20,000 per year, the Chairperson of the Nominating & Governance Committee receives an additional \$15,000 per year, and each other Compensation Committee member and Nominating & Governance Committee member receives an additional \$10,000 each per year. Members of the Executive Committee receive an additional \$10,000 per year. A non-executive Chairperson of the Board would receive an additional annual retainer of \$50,000, but our Chief Executive Officer is currently our Chairperson of the Board and he is not entitled to this retainer. Effective April 1, 2020, in response to the COVID-19 pandemic, the Board of Directors elected to forgo their cash compensation for a period of six months, and accordingly, did not receive cash compensation for the first two months of fiscal 2021.

All directors received reimbursement of their reasonable travel expenses in connection with their service.

DIRECTOR EQUITY COMPENSATION

The Company provides its non-employee directors with equity compensation as determined each year by the Compensation Committee, which for fiscal 2021, was \$207,690 for each non-employee director, consisting of 922 RSUs granted on September 25, 2020 that vested one year from the date of grant. The aggregate grant date fair value of these RSUs is set forth under the "Stock Awards" column of the Director Compensation Table and described in footnote 3 above.

LIMITED DIRECTOR PERQUISITES AND PERSONAL BENEFITS

Non-employee directors receive benefits consisting of lodging, ski school privileges and discretionary spending on services or goods at our resorts for personal use in accordance with the terms of the Company's Perquisite Fund Program. Each director is entitled to an annual \$40,000 allowance to be used at the Company's resorts in accordance with such program, under which directors may draw against the account to pay for services or goods at the market rate. Unused funds in each director's account at the end of each fiscal year are forfeited. In accordance with SEC rules, the value of these benefits is measured on the basis of the estimated aggregate incremental cost to the Company. For this purpose, perquisites do not include benefits generally available on a non-discriminatory basis to all of our employees, such as skiing privileges.

In addition, each year we allow each director to designate one charity as the recipient of a vacation package with a retail value of no more than \$4,000 and to include only the same array of services that are eligible under the Perquisite Fund Program. We also require that the package be given as part of a public event, dinner or auction and that the Company receive appropriate credit and marketing presence.

STOCK OWNERSHIP GUIDELINES FOR NON-EMPLOYEE DIRECTORS

Each non-employee director must own the greater of five times his or her annual cash retainer for Board service or \$375,000 in value within five years of the date such director is elected or appointed to the Board. Directors are not permitted to sell any shares of common stock (except to pay the exercise price of a particular equity grant, if any, or taxes generated as a result of equity grants) until such time as the ownership guidelines have been satisfied and then only to the extent that such sales do not reduce such director's ownership below the threshold requirement. Shares of common stock, stock owned in a directed retirement plan or IRA and the intrinsic value of vested equity grants count as stock ownership for purposes of these guidelines. All of our non-employee directors are in compliance with this policy.

TRANSACTIONS WITH RELATED PERSONS

RELATED PARTY TRANSACTIONS POLICY AND PROCEDURES

We have adopted a written Related Party Transactions Policy that sets forth the Company's policies and procedures regarding the identification, review, consideration and approval or ratification of "related party transactions." For purposes of our policy only, a "related party transaction" is a transaction, contract, agreement, understanding, loan, advance or guarantee (or any series of similar transactions or arrangements) in which the Company and any "related person" are participants involving an amount that exceeds \$120,000. Transactions involving compensation for services provided to the Company solely in their capacity as an officer or director by a related person are not covered by this policy. A related person is any executive officer, director, or more than 5% stockholder of the Company, or any immediate family member of an executive officer or director, including any entity in which such persons are an officer or 10% or greater equity holder.

Under the policy, where a transaction has been identified as a related party transaction, management must present information regarding the proposed related party transaction to the Chairperson of the Audit Committee, the full Audit Committee or the Board for consideration and approval or ratification, depending upon the size of the transaction involved. In considering related party transactions, the Audit Committee takes into account the fairness of the proposed transaction to the Company and whether the terms of such transaction are at least as favorable to the Company as it would receive or be likely to receive from an unrelated third party in a comparable or substantially comparable transaction.

To ensure that our existing procedures are successful in identifying related party transactions, the Company distributed questionnaires to its directors and executive officers shortly following the end of the fiscal year which included, among other things, inquiries about any transactions they have entered into with us.

During fiscal 2021 and through the date of this Proxy Statement, there were no related party transactions under the relevant standards described above.

EXECUTIVE COMPENSATION

COMPENSATION DISCUSSION AND ANALYSIS

This Compensation Discussion and Analysis, or CD&A, describes our executive compensation program, the various components of our program and the compensation-related decisions made for fiscal 2021 with respect to our named executive officers ("*NEOs*"). For purposes of this CD&A and the compensation tables and narratives that follow, the NEOs for fiscal 2021 were:

- Robert A. Katz, Chairman and Chief Executive Officer ("CEO")
- Michael Z. Barkin, Executive Vice President and Chief Financial Officer
- Patricia A. Campbell, former President Mountain Division; current Senior Advisor Mountain Division¹
- Kirsten A. Lynch, Executive Vice President and Chief Marketing Officer
- James C. O'Donnell, President Mountain Division¹
- David T. Shapiro, Executive Vice President, General Counsel and Secretary
 - As previously announced on April 12, 2021, effective June 7, 2021, Ms. Campbell transitioned into the role of Senior Advisor -Mountain Division, and Mr. O'Donnell was promoted into the role of President – Mountain Division.

Recent Developments Affecting Fiscal 2021

The ongoing COVID-19 pandemic significantly affected our business during fiscal 2021 due to travel restrictions, border closures, indoor capacity restrictions and periodic resorts closures that resulted in reduced visitation to our resorts. There continues to be uncertainty regarding the ultimate impact of COVID-19 on our business results in fiscal year 2022, including any response to changing COVID-19 guidance and regulations by the various governmental bodies that regulate our operations and resort communities, as well as changes in consumer behavior resulting from COVID-19, which could have a significant effect on our business and financial results.

Although COVID-19 impacted our fiscal 2021 results we had many significant accomplishments throughout the year, including (i) opening our North American destination mountain resorts and regional ski areas for the 2020/2021 ski season as well as the 2021 North American summer season, all of which were generally operational throughout the core of their respective seasons, (ii) navigating complex and rapidly changing public health orders in the various jurisdictions in which we operate, and (iii) preserving solid financial liquidity throughout the pandemic, including raising \$575 million through the issuance of convertible unsecured notes and implementing robust cost saving measures. Additionally, in March 2021, we announced a 20% reduction in pass product pricing for the upcoming 2021/2022 North American ski season, and we are very pleased with the strong results to date and guest enthusiasm for our pass products.

The Compensation Committee continues to believe that both our short-term and long-term success depends in large part on our ability to attract and retain highly qualified talent throughout all areas of operations, including our NEOs, who are motivated to serve with purpose on behalf of our Company, our team members and our stockholders. Accordingly, we have made various compensation-related decisions with respect to our employees, including (i) returning the vast majority of our furloughed employees to work, (ii) restoring base salaries that were reduced in April 2020 to their pre-reduction levels effective early October 2020, (iii) implementing a company-wide increase in minimum wages to hourly employees and increasing wages for those employees above minimum wage, and (iv) awarding one-time end of season bonuses to many seasonal employees. Additionally, for fiscal 2021, the following actions were taken for our NEOs:

- Base salaries were restored to their pre-reduction levels effective early October 2020, however, no merit increases were given for fiscal 2021 and no changes were made to our NEOs' target bonus;
- For Messrs. Katz and Barkin and Mmes. Campbell and Lynch, in light of the financial and other uncertainties surrounding our business and resort operations, these executives declined a cash award pursuant to the Company's Management Incentive Plan ("MIP") for fiscal 2021, and instead received a non-cash grant of SARs at a value equal to 90% of his or her target bonus amount, which fully vested in one-year and has an exercise price that is 10% greater than the closing price of our common stock on the date of grant.
- The other two NEOs, Messrs. Shapiro and O'Donnell, as well as other manager and above level employees of the Company, were entitled to participate in the Company's MIP for fiscal 2021. At the start of the fiscal year, due to the increased uncertainty surrounding COVID-19 and the financial impacts on our business, the Committee approved funding of the fiscal 2021 bonus pool at 90% of target, with earned amounts being subject to individual performance achievement. Considering the continued uncertainty and difficult financial environment, the

Committee wanted to provide some level of certainty for the Company's leaders, as well as recognize and retain talent throughout the organization. As a reminder, the fiscal 2020 bonus pool funding was 0%.

Fiscal 2022 Compensation Decisions

In August 2021, the Company announced that Mr. Katz would transition into the role of Executive Chairperson effective November 1, 2021. At that time, Kirsten Lynch, the Company's Chief Marketing Officer, will become CEO. In connection therewith, Ms. Lynch will receive the following compensation:

- Annual base salary of \$1,000,000;
- An incentive target cash bonus equal to 100% of her base salary, subject to the terms and conditions of the Company's Management Incentive Plan;
- Target annual equity awards under the Company's 2015 Omnibus Incentive Plan of approximately \$4,500,000 comprised of 50% restricted share units and 50% share appreciation rights at a 10% premium to market, which are expected to vest in three equal installments beginning on the first anniversary of the grant date;
- Participation in the Perquisite Fund Program with an annual allowance of \$70,000 per year to be used at the Company's owned or operated resorts; and
- Other customary benefits provided to senior executives of the Company.

As Executive Chair, Mr. Katz will receive a salary of \$1,000,000 per year and target equity awards under the Company's 2015 Omnibus Incentive Plan of approximately \$1,000,000, comprised of 50% restricted share units and 50% share appreciation rights, which are expected to vest in three equal installments beginning of the first anniversary of the grant date. Mr. Katz will no longer participate in the Company's Management Incentive Plan.

Executive Summary of our Compensation Program

Our executive compensation program, which is grounded in the principle of pay-for-performance, is intended to reward our executive officers for sustained, high-level performance over the short and long-term as demonstrated by measurable, companywide performance metrics and individual contributions that are consistent with our overall growth strategy and achievement of goals. We compensate our executive officers with a combination of cash compensation (in the form of base salary and cash incentive compensation) and equity awards, as well as a modest amount of benefits and perquisites. Our compensation program has been structured to enhance our ability to achieve our short-term and long-term strategic goals and to retain and motivate our executive officers and senior management to achieve such goals.

Our Executive Compensation Program Emphasizes Pay-for-Performance

The primary objective of our executive compensation program is to emphasize pay-for-performance by incentivizing our executive officers to drive superior results and generate stockholder value. We accomplish this objective in the following ways:

- Annual Incentive Awards. Our MIP, which provides for the award of annual cash incentive compensation, referred to in this CD&A as a "MIP award," is intended to focus our executive officers on the key corporate financial metrics that we believe drive our best results. As explained in more detail below, because Resort Reported EBITDA (earnings before interest, taxes, depreciation and amortization, as reported for our Mountain and Lodging segments combined) is typically the performance metric associated with the MIP for our NEOs, their annual cash incentive normally fluctuates with our performance and the achievement of our annual goals as established by the Compensation Committee. However, due to the significant financial uncertainties of fiscal 2021 as a result of COVID-19, instead of setting a Resort Reported EBITDA target, the Compensation Committee amended the MIP to provide for a 90% payout of target bonus awards, with any earned amounts subject to individual performance achievement. Only two NEOs participated in the fiscal 2021 MIP, however, the MIP also was applicable to all manager level and above employees of the Company.
- Long-Term Equity Awards. A significant portion of our NEOs' total annual compensation opportunity is in the form of long-term equity incentive compensation, including share appreciation rights ("SARs") and restricted share units ("RSUs"), which generally vest ratably over three years.
- High Percentage of Compensation is Variable or "At-Risk." A significant percentage of our NEOs' compensation is tied to incentives or appreciation in our stock price, and as executive officers attain greater levels of responsibility, the percentage of their total target compensation that is variable or "at-risk" increases, and the percentage that is fixed decreases. Accordingly, the NEO whose compensation is most heavily comprised of at-risk elements is our CEO. Our commitment to emphasizing performance-based compensation is illustrated by the following charts, which show the mix of our program's three primary direct compensation

components (fixed compensation, consisting of base salary; variable or at-risk compensation, consisting of target annual incentive compensation; and actual long-term equity incentive awards granted in the fiscal year) for our CEO and, on average, for our other NEOs for fiscal 2021:



• Performance-Based Stock Awards. In furtherance of our pay-for-performance philosophy and to further align the interests of our CEO with the interests of our stockholders, the Compensation Committee has determined that approximately 50% of the award value subject to long-term equity incentive awards granted to our CEO each fiscal year (not including RSUs granted in payment of his annual MIP award, which typically are already tied to the performance metrics set forth under the MIP – although adjusted for fiscal 2021, as discussed above) will be "performance-based" stock awards. These performance-based stock awards have been SARs subject to time-based vesting criteria, but with an exercise price that is greater than the closing price of our common stock on the date of grant ("*Premium SARs*"). For fiscal 2021, the Compensation Committee awarded Mr. Katz long-term equity incentive awards with approximately 50% of the award value in time-based vesting RSUs and approximately 50% of the award value in time-based vesting price of our common stock on the date of grant. Additionally for fiscal 2021, in light of the financial and other uncertainties surrounding our business and resort operations, in lieu of a MIP award, Messrs. Katz and Barkin and Mmes. Campbell and Lynch received a non-cash grant of SARs in value equal to 90% of his or her target bonus amount, with one-year vesting and an exercise price that is 10% greater than the closing price of grant.

Our Executive Compensation Program is Supported by Our Stockholders

At our annual meeting of stockholders held on December 3, 2020, approximately 97% of the votes cast on the proposal were voted in support of the advisory resolution to approve the compensation of our NEOs. After considering the results of this vote, the Compensation Committee concluded that there is strong stockholder support of our executive compensation program and its emphasis on pay-for-performance. As a result, the Compensation Committee determined to maintain the current executive compensation program for fiscal 2021, subject to certain changes to the MIP as a result of the uncertainties surrounding COVID-19. At our 2017 annual meeting, our stockholders expressed a preference that advisory votes on executive compensation occur every year, as recommended by our Board of Directors. Consistent with this preference, our Board of Directors has implemented an advisory vote on executive compensation every year.

Effective Corporate Governance Reinforces Our Executive Compensation Program

The following features of our executive compensation program are evidence of our commitment to good corporate governance practices:

WHAT WE DO:

Annual Advisory Vote to Approve Executive Compensation. We provide our stockholders with an annual opportunity to vote on an advisory basis to approve the compensation paid to our NEOs as disclosed in the proxy statement.

Independent Compensation Committee. Our executive compensation program is reviewed annually by the Compensation Committee, which consists solely of independent directors and makes all final determinations regarding the compensation of our NEOs.

Significant Portion of Executive Compensation Tied to **Performance.** A significant portion of our NEOs' compensation is comprised of elements of performancebased, incentive compensation that are tied to defined corporate and individual performance goals or stock price performance. In the last three fiscal years, approximately 71.5% of our CEO's total compensation and approximately 72.6% of our other NEOs' total compensation, as reported in the Summary Compensation Table, has on average been in the form of short and long-term incentive-based compensation (MIP award and equity awards). In addition, approximately 50% of the long-term equity incentives granted to our CEO each fiscal year consist of performance-based" awards in the form of Premium SARs, and for fiscal 2021, certain executive officers received Premium SARs in lieu of a MIP award.

Significant Portion of Executive Compensation Delivered in the Form of Long-Term Equity-Based Incentives. A significant portion of our NEOs' compensation is comprised of long-term equity incentive awards, consisting of SARs and RSUs, which generally vest over three years. In the last three fiscal years, approximately 68.5% of our CEO's and 67.4% other NEOs' total compensation as reported in the Summary Compensation Table, has on average been in the form of long-term equity-based incentives. Mr. Katz receives 50% of his annual MIP award in cash and the other 50% in RSUs that vest annually over a three-year period (included in the percentage above), meaning one-half of the MIP award earned on the basis of the Company's achievement of annual performance goals is subject to further time-based vesting and changes in the value of our common stock over that period.

Market Alignment of Compensation but with Greater Emphasis on At-Risk Compensation. To attract and retain talented executive officers, we align targeted compensation opportunity with comparable levels to our peer group, but we generally make at-risk compensation a more significant component.

Independent Compensation Consultant. The Compensation Committee periodically retains and receives advice from an independent compensation consultant.

WHAT WE DON'T DO:

No Excessive Perquisites. We provide our executive officers with limited perquisites, which are generally limited to credit at our owned and operated properties and which are designed to incentivize our executive officers to visit and use our resorts in order to make informed decisions regarding our business and the guest experience and provide relevant feedback concerning our properties and services.

No Tax Gross-Ups on Perquisites, Except for Standard Relocation Benefits. We do not pay tax gross-ups on the limited perquisites that our executive officers receive, except in the case of standard relocation benefits available to all similarly situated employees.

No Excise Tax Gross-Ups. We do not pay excise tax gross-ups in connection with the change in control arrangements provided to our executive officers.

No Automatic Salary Increases or Guaranteed

Bonuses. As with previous years, for fiscal 2021, we did not guarantee annual salary increases or bonuses for any NEO and no employment agreement with any NEO contains such provisions. In fact, as described below, no cash bonus was paid to any NEO for fiscal 2020, and no NEO received an annual salary increase for fiscal 2021. While a target funding of 90% was approved by the Committee for the fiscal 2021 MIP, award payments under the MIP were subject to individual performance.

No "Single Trigger" Automatic Cash Payments, Benefits or Equity Vesting Upon a Change in Control. The change in control arrangements provided to our executive officers require a termination event (including a termination by the executive for "good reason") following a change in control before any cash-based payments or benefits are triggered. Additionally, our CEO's potential cash severance is conservatively set at two times his base salary and bonus. For equity awards granted in fiscal 2021 and beyond, in the event of a change in control, equity will only have accelerated vesting if an award is not assumed or replaced or in the event of a termination without cause within 12 months of a change in control event.

No Hedging or Pledging. Under our Insider Trading Compliance Program, senior level employees, including our executive officers, as well as our directors, are prohibited from conducting short sales or using derivatives or other instruments designed to hedge against the risk of ownership of our securities or otherwise offset any decrease in the market value of our securities, including put and call options and collar transactions. The Insider Trading Compliance Program also prohibits directors and senior level employees, including our executive officers, from pledging shares of the Company's stock.

WHAT WE DO:

Clawback Policy. The Compensation Committee has adopted a clawback policy that, in the event of a financial restatement, allows us to recoup cash or equity-based incentive compensation from executive officers that was paid based on the misstated financial information.

Stock Ownership Guidelines. Our executive officers are subject to stock ownership guidelines, requiring that they hold a meaningful amount of our common stock, which helps to align their interests with those of our stockholders. Additionally, until the applicable guideline is achieved for an executive, he or she is required to retain at least 75% of the net shares received from vesting of RSUs or exercise of SARs. All of our NEOs are in compliance with this policy.

Use of Tally Sheets. The Compensation Committee uses tally sheets that provide information as to all compensation that is potentially available to our NEOs when evaluating executive compensation.

Annual Risk Assessment. The Compensation Committee, with the assistance of our independent compensation consultant, annually conducts a compensation risk assessment and, for fiscal 2021, determined that the Company's compensation policies and practices, or components thereof, do not create risks that are reasonably likely to have a material adverse effect on the Company.

WHAT WE DON'T DO:

No Equity Repricing. We expressly prohibit the repricing of underwater SARs without stockholder approval.

No Pension Plans or SERPs. We do not provide our executive officers with tax-qualified defined benefit pension plans or supplemental executive retirement plans.

Key Objectives of Our Executive Compensation Program

Our executive compensation program focuses on the following three key objectives:

- *Emphasizing Pay-for-Performance*. Emphasize pay-for-performance by tying annual and long-term compensation incentives to achievement of specified performance objectives or overall stock performance.
- *Attracting, Retaining and Motivating.* Attract, retain and motivate talented executives who will determine our long-term success. We have structured our executive compensation program to be competitive with compensation paid by companies in the same market for executive talent.
- *Rewarding Contributions and Creating Long-Term Value.* We have structured our compensation program to recognize and reward contributions of all employees, including executive officers, in achieving strategic goals and business objectives, while aligning the program with stockholder interests.

Compensation-Setting Process

Participants in Setting Executive Compensation

The Compensation Committee is responsible for determining the compensation of our executive officers, including our NEOs. In appropriate circumstances, such as when new market data supports a market adjustment, the Compensation Committee, in its sole discretion, considers the recommendations of our CEO in setting executive compensation, including the compensation of the other NEOs. The Compensation Committee, however, makes all final determinations regarding these awards (subject to any matters requiring approval by the Board of Directors and/or our stockholders), and no executive officer is involved in the deliberations or the determination with respect to his or her own compensation. The non-management directors' practice is to meet in executive session following the Board meeting in September of each year to review and ratify the Compensation Committee's annual review of the CEO.

Comparative Framework

To achieve our executive compensation objectives, the Compensation Committee periodically analyzes market data and evaluates individual executive performance with a goal of setting compensation at levels the Compensation Committee believes, based on their general business and industry knowledge and experience, are comparable with executives in other companies operating in the leisure, travel, gaming and hospitality industries, which we refer to as our "peer group." We face a

somewhat unique challenge in establishing a peer group because few publicly-traded companies participate in more than one of our operating segments. Thus, when evaluating executive compensation, the Compensation Committee includes in our peer group a variety of leisure, travel, gaming and hospitality companies with whom we may compete for executive talent and the discretionary travel dollars of our guests.

When performing its annual executive compensation review, the Compensation Committee has sole authority to engage an independent compensation consultant to assist in obtaining market data and analyzing the competitive nature of our compensation programs. In fiscal 2021, the Compensation Committee engaged Aon plc ("Aon") to conduct a risk assessment of the Company's executive compensation and to advise on compensation decisions. The Compensation Committee has assessed the independence of Aon as required by the NYSE listing rules. The Compensation Committee reviewed its relationship with Aon and considered all relevant factors, and concluded that there are no conflicts of interest raised by the work performed by Aon.

In fiscal 2020, the Compensation Committee engaged Aon to conduct a competitive market study of the Company's executive compensation program. The market study analyzed our executive compensation relative to Aon's proprietary survey data, which consisted of companies with comparable revenues, as well as to publicly-traded peer group companies recommended by Aon. Our Compensation Committee then confirmed a peer group based upon this data. The peer group used by the Compensation Committee for fiscal 2021 compensation decisions did not change from the peer group determined in fiscal 2020 and consisted of the following companies:

Boyd Gaming CorporationPenn National Gaming Inc.Caesars Entertainment Corp.Red Rock Resorts Inc.Cedar Fair, L.P.Six Flags Entertainment CorporationChurchill Downs Inc.Travel + Leisure Co. (formerly known asExtended Stay America, Inc.Wyndham Destinations, Inc.)Hyatt Hotels CorporationWyndham Hotels & Resorts, Inc.Norwegian Cruise Line Holdings Ltd.Wynn Resorts Ltd.

The Compensation Committee uses the proprietary survey data from Aon to set target pay levels for competitive and retention purposes. The Compensation Committee then uses peer group information generally to confirm target pay levels for our NEOs are comparable with companies in our peer group. However, as compared with companies in our peer group, we generally make at-risk compensation a more significant component of our NEOs' compensation in order to emphasize pay-for-performance. We believe that compensating our NEOs with a larger proportion of at-risk compensation elements (such as the MIP award, SARs and RSUs) in relation to more static compensation elements (such as base salary) and a larger proportion of long-term equity incentives (such as SARs and RSUs) in relation to short-term compensation elements (such as base salary and the MIP award), compared with the peer group, more closely aligns the interests of our NEOs with those of our stockholders.

The Compensation Committee intends to continue to seek advice from independent compensation consultants as it deems necessary to help ensure that our compensation programs remain appropriate and consistent with industry practices. Although the Compensation Committee believes that it is important to periodically review the compensation policies of its peer group and the survey data, the Compensation Committee also believes that our executive compensation program must further our business objectives and be consistent with our culture. Therefore, while the Compensation Committee reviews the peer group and survey data, including the total and type of compensation paid to executive officers at peer group companies to further validate that the compensation paid to our executive officers remains competitive, the Compensation Committee may not necessarily make any particular adjustments to the compensation paid to the executive officers based on the peer group or survey data.

Company-Specific Factors

In addition to considering market data with respect to executive compensation practices of companies within our peer group, the Compensation Committee takes into account individual performance, our retention needs, our relative performance and our own strategic goals. We also conduct an annual review of the aggregate level of our executive compensation program as part of our annual budget review and annual performance review processes, which include determining the operating metrics and non-financial elements used to measure our performance and to compensate our executive officers.

The Compensation Committee, in conjunction with data and recommendations provided by our independent compensation consultant in any given year, also annually analyzes tally sheets prepared for each NEO. These tally sheets present the dollar amount of each component of the NEO's compensation, including current cash compensation (base salary and the MIP award for the applicable fiscal year), perquisites and the value of equity awards previously granted to the NEO as of the applicable fiscal year end, as well as the amounts that would have been payable to the NEO if employment had been terminated under various scenarios as of the end of the most recently completed fiscal year. The Compensation Committee uses these tally sheets, which provide substantially the same information as is provided in the tables included in this proxy statement, together with peer group data, primarily for purposes of analyzing our NEOs' total compensation and determining whether it is

appropriate to adjust the compensation mix for our NEOs on a going-forward basis. In its most recent review of tally sheets, the Compensation Committee determined that total compensation amounts for our NEOs remained consistent with our executive compensation philosophy and objectives.

Elements of Compensation

Our executive compensation program consists of the following elements:

Compensation Element	Objective	Key Features
Base Salary	To attract and retain executives with a proven track record of performance	• Established based primarily on the scope of an executive officer's responsibilities, taking into account individual performance and experience, competitive market compensation for similar positions, as well as seniority of the individual, our ability to replace the individual, the impact the individual's loss would have on the Company, and other factors which may be deemed to be relevant by the Compensation Committee.
		• Reviewed annually by the Compensation Committee and may be adjusted to align salaries with market levels after taking into account various factors, including those listed in the bullet above.
		• No guaranteed increases to base salary.
Annual MIP Award	To incentivize achievement of annual financial, operational and strategic goals and achievement of individual annual performance objectives	• For each fiscal year, Company and individual performance elements drive two different aspects of the MIP: (1) the aggregate amount of funds available under the MIP (driven by Company performance), and (2) the specific allocation of awards to participants under the MIP (driven by Company performance for Mr. Katz and individual performance for the other NEOs).
		• Rob Katz, our current CEO, typically receives his annual MIP award 50% in cash and 50% in RSUs that vest annually over a three-year period (as further discussed under Equity Incentive Awards below). Our other executive officers typically receive annual MIP awards in cash only, but in fiscal 2021, and as discussed above in further detail, certain executives elected to receive their annual MIP award in the form of Premium SARs that vest over a one-year period.
Equity Incentive Awards	To increase long-term stockholder value by retaining our executive	• Current equity incentive awards are granted under our stockholder-approved 2015 Omnibus Incentive Plan, referred to in this proxy statement as the 2015 Plan.
	officers in a competitive business environment and aligning the interests of our executive officers with those of our stockholders by	• For fiscal 2021, we used grants of time-based vesting RSUs and SARs because RSUs and SARs provide both a high perceived value and strong retention value. The use of RSUs aligns the interests of our executive officers with that of our stockholders through stock ownership.
	encouraging stock ownership by such officers	• The Compensation Committee has adopted a long-term equity-based incentive grant practice for Mr. Katz, such that approximately 50% of his equity awards will be performance-based. For fiscal 2021, the Compensation Committee awarded Mr. Katz his long-term equity incentive awards as approximately 50% of the award value in RSUs and approximately 50% of the award value in Premium SARs, which consisted of 4,694 RSUs and 21,371 Premium SARs, each vesting annually over three years.
		• For equity awards granted in fiscal 2021 and beyond, in the event of a change in control, equity will only have accelerated vesting if an award is not assumed or replaced or in the event of a termination without cause within 12 months of a change in control event.
		• SARs are granted with an exercise price of no less than the closing price of our common stock on the date of grant (and in some cases as noted above with respect to Mr. Katz and certain executives with respect to their fiscal 2021 MIP award, with an exercise price that exceeds the fair market value on the date of grant), and as a result, executive officers realize value only to the extent the price of our common stock appreciates after the grant date.

the extent the price of our common stock appreciates after the grant date.

Compensation Element	Objective	Key Features
Deferred Compensation	To attract and retain executive officers with a proven track record of	• Executive officers can elect to defer up to 80% of their base salary and 100% of their annual MIP award.
	performance and to provide a tax-efficient means for such officers to save for retirement	• Executive officers can invest these amounts in pre-tax dollars in designated hypothetical investments for their accounts, which are credited with gains or losses in accordance with their selections.
Limited Perquisites	To incentivize executives to use the Company's services in order to help them in their performance by allowing them to evaluate our resorts and services based upon firsthand knowledge	• Also includes our Perquisite Fund Program, under which certain of our senior management, receive an annual allowance, based on executive level, to be used at the Company's owned or operated resorts. Executives may draw against the account to pay for services or goods, at the market rate for the applicable resort or services. Amounts used by executives are taxed as ordinary income, like other compensation. Unused funds at the end of each fiscal year are forfeited.

• All Company employees enjoy skiing privileges, including our executives.

2021 Compensation Decisions

As discussed above, the COVID-19 pandemic has significantly affected the global economy and strained the hospitality and leisure industries due to travel restrictions and stay-at-home directives that have resulted in cancellations and significantly reduced travel. Accordingly, on April 1, 2020, we announced additional measures taken to provide liquidity and preserve financial flexibility, which included, among other things, (i) implementing six month salary reductions for all salaried employees in the U.S., including our NEOs, (ii) CEO foregoing full salary and Board of Directors foregoing 100% of cash compensation for six months, and (iii) suspending our 401k match for six months. Full salaries were reinstated for all employees, including NEOs in early October 2020.

Base Salary. The Compensation Committee generally reviews and adjusts base salaries annually at its September committee meeting, with new salaries effective in mid-October. As a result of the uncertainties surrounding COVID-19 and in order to preserve liquidity, no annual merit increase was given to any NEO for fiscal 2021. The following table sets forth total annual base salaries for each of our NEOs as well as the actual salaries paid during fiscal 2021 taking into account the salary reduction that was in effect at the start of fiscal 2021 described above.

Name	iscal 2021 ase Salary	iscal 2021 tual Salary Paid
Robert A. Katz	\$ 1,002,079	\$ 809,372
Michael Z. Barkin	\$ 569,250	\$ 541,882
Patricia A. Campbell	\$ 569,250	\$ 541,882
Kirsten A. Lynch	\$ 569,250	\$ 541,882
James C. O'Donnell ¹	\$ 500,000	\$ 431,051
David T. Shapiro	\$ 517,500	\$ 497,596

1. Mr. O'Donnell was promoted to President- Mountain Division effective June 7, 2021 and the fiscal 2021 salary reflected in the table above reflects the promotion base salary.

Annual MIP Awards. All of our NEOs were eligible to receive an annual MIP award for fiscal 2021. For Messrs. Katz and Barkin and Mmes. Campbell and Lynch, in light of the financial and other uncertainties surrounding our business and resort operations, these executives were excluded from the cash MIP award for fiscal 2021, and instead received a non-cash grant of SARs in value equal to 90% of his or her target bonus amount, with one-year vesting and an exercise price that is 10% greater than the closing price of our common stock on the date of grant. Only two NEOs, Messrs. Shapiro and O'Donnell, participated in the Company's MIP, which for fiscal 2021, provided for a maximum 90% funding of target bonus awards, subject to increases or decreases based upon individual performance. Accordingly, the remainder of the discussion regarding the MIP only applies to Messrs. Shapiro and O'Donnell.

Fiscal 2021 Funding of the MIP. Annual funding of the MIP has typically been based upon our achievement of performance measures selected by the Compensation Committee, and the Compensation Committee in previous years has established Resort Reported EBITDA as the performance measure to determine funding of the MIP for our NEOs. For fiscal 2021, in light of the continued significant uncertainty surrounding COVID-19 on our business, the Compensation Committee did not establish Resort Reported EBITDA goals, but instead approved a maximum funding of the MIP at 90% of target, subject to achievement of individual performance criteria. At the end of fiscal 2021, the Committee recognized the significant accomplishments of our employees and all their hard work throughout the pandemic, including the NEOs. Significant accomplishments in fiscal 2021 supporting the Committee's decision to fund an aggregate pool of 90% of target bonuses included (i) strong pass sales results after announcing a historic price reduction, (ii) opening our North American resorts for the 2020/2021 ski season as well as the 2021 North American summer season, all of which were generally operational throughout the core of their respective seasons, (iii) navigating complex and rapidly changing public health orders in the various jurisdictions in which we operate, and (iv) preserving solid financial liquidity throughout the pandemic, including raising additional funds and implementing robust cost saving measures.

Target Annual MIP Awards. The differences between the NEOs' target MIP awards as a percentage of their base salaries was determined based upon the perceived ability each executive position has to influence our performance. Threshold, target and maximum awards payable under the MIP for fiscal 2021 are reported in the Grants of Plan-Based Awards Table. For fiscal 2021, each NEO was eligible for an annual MIP award based on a percentage of annual base salary as follows:

Name	2021 Target Annual MIP Award as Percentage of Base Salary
Robert A. Katz ¹	100%
Michael Z. Barkin ¹	75%
Patricia A. Campbell ¹	75%
Kirsten A. Lynch ¹	75%
James C. O'Donnell ²	75%
David T. Shapiro	50%

- 1. Although Messrs. Katz and Barkin and Mmes. Campbell and Lynch did not receive a cash MIP award for fiscal 2021, the amounts of each of their Premium SAR awards that were granted in lieu of a MIP award were based on 90% of his or her target annual MIP award set forth above.
- Mr. O'Donnell was promoted to President Mountain Division effective June 7, 2021, and the target MIP award as a
 percentage of base salary reflected above is the percentage at the promoted level. Mr. O'Donnell's actual total MIP award is
 prorated based on the time in each role throughout fiscal 2021, rounding to the nearest month of the effective date of the
 promotion.

Individual MIP Award Determination. Once funding was established for fiscal 2021, the actual MIP award paid to Messrs. O'Donnell and Shapiro as well as all other MIP participants was determined by individual performance achievements against their individual performance objectives. This structure reflects our objective to put more emphasis on individual performance oriented compensation, while at the same time requiring that overall Company performance standards are met before MIP funding can occur. Achievement of individual performance objectives can result in the NEO receiving a MIP award equal to 0%, 50%, 100%, 120% or 130% of the funded amount (subject to availability of funds under the MIP) and subject to further adjustments at the discretion of the Compensation Committee. Individual performance objectives vary depending upon our strategic plan and each NEO's individual responsibilities are established at the beginning of each fiscal year, with the expectation in fiscal 2021 that the target level of performance of these objectives would require significant effort and substantial progress toward the goals of our strategic plan in light of the current business environment. As a result, the Committee believed that each NEO's attainment of his or her performance objectives in fiscal 2021 would be moderately likely.

The final MIP awards to our NEOs were as follows:

Name	2021 MIP Award
Robert A. Katz ¹	\$901,871
Michael Z. Barkin ¹	\$384,244
Patricia A. Campbell ¹	\$384,244
Kirsten A. Lynch ¹	\$384,244
James C. O'Donnell	\$221,203
David T. Shapiro	\$232,875

1. For Messrs. Katz and Barkin and Mmes. Campbell and Lynch, the amounts set forth in the table above represent the amount of Premium SAR awards that were granted in lieu of a cash MIP award.

Long-Term Equity Incentives

Our long-term equity incentive award program is designed to promote long-term Company performance and align each executive's risk with stockholder interest, to reward the achievement of long-term goals, and to promote stability and corporate loyalty among our executives. The Compensation Committee bases awards of long-term equity compensation on a number of different factors, including competitive market practices as determined by our peer group analysis, the information provided by our independent compensation consultant, the amount of cash compensation that is currently paid to each NEO, each NEO's level of responsibility, our retention objectives and our pay-for-performance philosophy. In general, the Compensation Committee makes long-term equity award determinations for executive officers in September of each year and typically consults with our CEO in determining the size of grants to each NEO, other than himself, although the Compensation Committee makes all final determinations. The non-management directors' practice is to meet in executive session following the Board meeting in September of each year to review and ratify the Compensation Committee's annual review of the CEO. In fiscal 2021, the Compensation Committee granted long-term equity incentive awards under the stockholder-approved 2015 Plan, which were generally not increased as compared to the long-term equity incentive awards granted in fiscal 2020.

As noted above, the long-term equity values awarded to our NEOs are based on a number of different factors considered by the Compensation Committee. For fiscal 2021, the Compensation Committee awarded each NEO an equity value based on individual achievements and performance. As described elsewhere in this CD&A, for fiscal 2021, the Compensation Committee awarded Mr. Katz his long-term equity incentive awards as approximately 50% of the award value in RSUs and approximately 50% of the award value in Premium SARs (excluding the Premium SARs granted in lieu of fiscal 2021 cash MIP award, further discussed below), however, as discussed above, upon the recommendation of Mr. Katz, the value of his long-term incentive awards (RSUs and SARs) granted in September 2020 remained at the reduced amount of approximately \$2 million.

As in previous years, the long-term equity incentive awards granted to our NEOs in fiscal 2021 consisted of RSUs and SARs. In determining the mix of RSUs and SARs granted to each of our NEOs in fiscal 2021, the Compensation Committee considered that RSUs have a relatively greater retentive effect, but SARs have a relatively greater performance incentive impact. Accordingly, for fiscal 2021, the Compensation Committee awarded grants to the NEOs such that approximately 50% of the long-term equity incentive award value granted is attributed to RSUs and approximately 50% of the award value granted is attributed to SARs (and in the case of our CEO, Premium SARs). To further promote retention, the RSUs and SARs granted in fiscal 2021 vest in equal annual installments over a three year period commencing on the first anniversary date of the grant. As the awards are inherently tied to the performance of our common stock, we consider a vesting schedule based upon continued service appropriate to meet the desire for both retention and performance incentive.

The value of the equity awards granted to our NEOs in fiscal 2021 are reported in the Summary Compensation Table and are further described in the Grants of Plan-Based Awards Table.

Other Executive Compensation Policies and Practices

Clawback Policy

In line with corporate governance best practices, the Compensation Committee has adopted a clawback policy that allows the Company to seek repayment of incentive compensation that was paid based on financial statements that were subsequently restated. The policy provides that if the Board determines that there has been a material restatement of publicly issued financial results from those previously issued to the public, our Board will review all MIP awards and equity awards made to executive officers during the three-year period prior to the restatement on the basis of having met or exceeded specific performance targets. If such payments would have been lower had they been calculated based on such restated results, our Board will (to the extent permitted by governing law) seek to recoup the payments in excess of the amount that would have been paid based on the restated results.

Equity Grant Practices

We generally seek to make equity compensation grants in the first quarter following the completion of a given fiscal year. SARs are granted with an exercise price equal to or higher than the market price of our common stock on the date of grant, which is the date the Compensation Committee approves the award. We do not have any specific program, plan or practice related to timing equity compensation awards to executives; however, the Compensation Committee generally approves annual awards on the date of the regularly scheduled first fiscal quarter Board meeting in September, with the grant date being the first business day after the public release of earnings for the previous fiscal year. Other than grants made in connection with hiring, promotions or to replace certain new hire grants once they vest and/or are exercised, equity awards are granted to NEOs at the same time that equity awards are granted to all other employees who are eligible for such awards.

Stock Ownership Guidelines for Executives

Consistent with our objective of encouraging executive stock ownership to create long-term stockholder value by aligning the interests of our executives with our stockholders, the Company has adopted executive stock ownership guidelines. Under the guidelines, our executive officers are expected to hold shares of our common stock equal to multiples of their base salaries as follows:

Title	Multiple of Base Salary
Chief Executive Officer	6x
Chief Financial Officer	3x
Presidents	3x
Executive Vice Presidents	2x

Until an executive achieves the required level of ownership, he or she is required to retain at least 75% of the net shares received as a result of the vesting of RSUs or restricted stock or the exercise of SARs. Net shares are those that remain after shares are netted to pay any applicable exercise price and/or statutory tax withholdings. Shares of common stock, stock owned in a directed retirement plan or IRA and the intrinsic value of vested equity grants count as stock ownership for purposes of these guidelines. As of the date of this proxy statement, all NEOs who are subject to our stock ownership guidelines have met their required level of stock ownership.

Policy Prohibiting Hedging and Pledging Transactions

Our Insider Trading Compliance Program prohibits directors and senior level employees, including our executive officers, from engaging in hedging transactions designed to offset decreases in the market value of the Company's securities, including engaging in short sales or investing in other derivatives of the Company's securities, including put and call options and collar transactions. The Insider Trading Compliance Program also prohibits directors and senior level employees, including our executive officers, from pledging shares of the Company's stock.

Post-Termination Compensation

Pursuant to his employment agreement, Mr. Katz is entitled to receive severance payments and continuation of certain benefits upon certain terminations of employment, including certain resignations for "good reason" (as defined in his agreement). Pursuant to the Company's executive severance policy, Messrs. Barkin and Shapiro and Mmes. Campbell and Lynch are entitled to receive severance payments upon certain terminations of employment. In addition, each NEO is entitled to receive payments upon a termination occurring within a limited period of time following a change in control. We believe the change in control arrangements provide continuity of management in the event of an actual or threatened change in control. We also believe that our termination and severance provisions reflect both market practices and competitive factors. Our Board believed that these severance payments and benefit arrangements were necessary to attract and retain our executives when these agreements were entered into.

Tax Deductibility of Executive Compensation

Section 162(m) was amended under the Tax Cuts and Jobs Act and with limited exceptions, the performance-based exemption no longer applies. Compensation above \$1,000,000 is generally non-deductible for any person who was (i) the chief executive officer or chief financial officer at any time during the taxable year, (ii) one of the three highest compensated other executive officers for the taxable year or (iii) a covered employee under Section 162(m) for any taxable year beginning on or after January 1, 2017. Our Company's objectives are not always consistent with the requirements for full deductibility. Therefore, deductibility is not the sole factor used in setting the appropriate compensation levels paid by the Company and decisions leading to future compensation levels may not be fully deductible under Section 162(m). We believe this flexibility enables us to respond to changing business conditions or to an executive's exceptional individual performance.

SUMMARY COMPENSATION TABLE FOR FISCAL 2021

The following table summarizes the total compensation paid or earned by the NEOs for each of the last three fiscal years during which the officer was a NEO:

Name and Principal Position	Fiscal Year	Salary (\$) ⁽¹⁾	Bonus (\$)	Stock Awards (\$) ⁽²⁾		Option/Share Appreciation Right Awards (\$) ⁽³⁾		Non-Equity Incentive Plan Compensation (\$) ⁽⁴⁾		Change in Pension Value and Non- qualified Deferred Compensation Earnings (\$)	All Other Compensation (\$) ⁽⁵⁾	Total (\$)
Robert A. Katz	2021	809,372	—	1,034,933	(6)	1,936,862	(9)	— ((11)	—	33,622	3,814,789
Chairman and Chief Executive Officer	2020	688,534	—	1,034,942	(7)	1,034,976		— ((11)	—	31,445	2,789,897
Executive Officer	2019	961,896	—	1,315,920	(8)	999,961		316,115 ((11)	—	30,804	3,624,696
Michael Z. Barkin	2021	541,882	—	750,293		1,134,550	(10)	—		—	20,417	2,447,142
Executive Vice President and Chief Financial Officer	2020	522,500	—	750,159		750,371		—		—	7,626	2,030,656
Chief Financial Officer	2019	540,385	_	774,808		724,976		269,363		—	9,321	2,318,853
Patricia A. Campbell	2021	541,882	—	750,293		1,134,550	(10)	—		—	12,732	2,439,457
Former President - Mountain	2020	522,500	—	750,159		750,371		—		—	11,060	2,034,090
Division, current Senior Advisor - Mountain Division	2019	540,385	_	774,808		724,976		269,363		_	11,116	2,320,648
Kirsten A. Lynch	2021	541,882	_	750,293		1,134,550	(10)	_			33,046	2,459,771
Executive Vice President and	2020	522,500	_	750,159		750,371		_		—	8,235	2,031,265
Chief Marketing Officer	2019	540,385	_	774,808		724,976		269,363		—	11,099	2,320,631
James. C. O'Donnell (12)	2021	431,051		362,249		362,219		221,203		_	13,553	1,390,275
President - Mountain Division												
David T. Shapiro	2021	497,596	—	549,877		549,951		232,875		_	16,081	1,846,380
Executive Vice President,	2020	482,962	_	517,471		517,443		_		—	6,795	1,524,671
General Counsel and Secretary	2019	486,447	—	549,812		499,977		163,250		—	14,237	1,713,723

(1) Amounts shown reflect salary earned during the fiscal year, which differ from base salaries in that year based in part on the timing of previous year annual adjustments, mid-year promotions, service period and other adjustments in any given year.

(2) Awards consist of RSUs. The amounts represent the aggregate grant date fair value of RSUs granted during the applicable fiscal year computed in accordance with FASB ASC Topic 718, and do not represent cash payments made to individuals or amounts realized, or amounts that may be realized. Assumptions used in the calculation of these amounts are included in note 17 to our audited financial statements for fiscal 2021, which are included in our Annual Report.

- (3) Awards consist of SARs. The amounts represent the aggregate grant date fair value of SARs granted during the applicable fiscal year computed in accordance with FASB ASC Topic 718, and do not represent cash payments made to individuals or amounts realized, or amounts that may be realized. Assumptions used in the calculation of these amounts are included in note 17 to our audited financial statements for fiscal 2021, which are included in our Annual Report.
- (4) As described in the Compensation Discussion & Analysis section of this proxy statement, all of our NEOs were eligible to receive an annual MIP award for fiscal 2021. Messrs. Katz and Barkin and Mmes. Campbell and Lynch declined a cash MIP award for fiscal 2021, and instead received a non-cash grant of SARs in value equal to 90% of his or her target bonus amount, with one-year vesting and an exercise price that is 10% greater than the closing price of our common stock on the date of grant. Accordingly, only two NEOs, Messrs. Shapiro and O'Donnell, were entitled to participate in the Company's Management Incentive Plan, which for fiscal 2021, provided for a 90% payout of target bonus awards, subject to individual performance.
- (5) All other compensation for fiscal 2021 includes the following:

Name	Fiscal Year	Company Contributions Under 401(k) Savings Plan (\$) ^(a)	Company-paid Supplemental Life Insurance Premiums (\$) ^(b)	Company-paid Supplemental Disability Insurance Premiums (\$) ^(c)	Company-paid Lodging, Ski School Privileges and Discretionary Spending on Goods and Services (\$) ^(d)	Total (\$)
Robert A. Katz	2021	8,700	7,295	2,832	14,795	33,622
Michael Z. Barkin	2021	7,342	900	2,119	10,056	20,417
Patricia A. Campbell	2021	6,568	900	5,264	—	12,732
Kirsten A. Lynch	2021	8,700	900	2,944	20,502	33,046
James. C. O'Donnell	2021	7,856	900	4,797	—	13,553
David T. Shapiro	2021	8,501	900	6,680	—	16,081

- (a) Consists of Company contributions to the NEO's accounts in the Company's tax-qualified 401(k) plan.
- (b) Consists of premiums paid on behalf of the NEO for supplemental life insurance.
- (c) Consists of premiums paid on behalf of the NEO for supplemental disability insurance.
- (d) In fiscal 2021, our NEOs were entitled to participate in our Perquisite Fund Program, under which certain of the Company's officers receive an annual allowance based on officer level to be used at the Company's resorts. For fiscal 2021, annual allowances for NEOs were as follows: CEO —\$70,000; President—\$40,000; and Executive Vice President—\$30,000. Executives may draw against the account to pay for services or goods at the market rate. Amounts of the fund used by the NEO are taxed as ordinary income, like other compensation. The amounts reported include the amounts used by the NEO towards lodging, ski school privileges and discretionary spending on services or goods at our properties for personal use. In accordance with SEC rules, the value of these benefits is measured on the basis of the estimated aggregate incremental cost to the Company for providing these benefits, and perquisites and personal benefits are not reported for any NEO for whom such amounts were less than \$10,000 in the aggregate for the fiscal year. In fiscal 2021, the Company also provided each NEO with access to one or more of our private clubs through our quality assessment program, for which the Company incurred no incremental costs. NEOs are responsible for the payment of their individual, non-business related expenditures incurred at such clubs, although these expenses would qualify for reimbursement under the Perquisite Fund Program if within the NEO's allowance under that program.
- (6) The amount shown in the "Stock Awards" column for fiscal 2021 includes \$1,034,993 as part of his part of his long-term equity incentive award, which represents the aggregate grant date fair value of RSUs, based on 4,694 RSUs granted on September 25, 2020. Mr. Katz's received a MIP award in the form of Premium SARs for fiscal 2021.
- (7) The amount shown in the "Stock Awards" column for fiscal 2020 includes \$1,034,942 as part of his long-term equity incentive award, which represent the aggregate grant date fair value of RSUs, based on 4,768 RSUs granted on September 25, 2019. Mr. Katz's did not receive a MIP award for fiscal 2020.
- (8) The amount shown in the "Stock Awards" column for fiscal 2019 includes \$316,115 for 50% payment of Mr. Katz's total MIP award and \$999,805 as part of his long-term equity incentive award, which represent the aggregate grant date fair value of RSUs, based on the 1,456 and 3,706 RSUs granted on September 25, 2019 and September 27, 2018, respectively. Mr. Katz's MIP award is paid 50% in cash and 50% in RSUs that vest annually over a three year period.
- (9) Represents 19,156 shares in the form of Premium SARs for Mr. Katz's fiscal 2021 MIP award and 21,371 shares for Mr. Katz's fiscal 2021 long-term equity incentive award.
- (10) Represents 8,161 shares in the form of Premium SARs for Mr. Barkin and Mmes. Campbell and Lynch's fiscal 2021 MIP award and 13,765 shares for each of their fiscal 2021 long-term equity incentive awards.
- (11) Mr. Katz's MIP award is typically paid 50% in cash and 50% in RSUs that vest annually over a three year period. The amounts reported in the "Non-Equity Incentive Plan Compensation" column for fiscal 2021, 2020 and 2019 reflect only the cash amount paid to Mr. Katz for 50% of Mr. Katz's total MIP award for the applicable fiscal year.
- (12) Mr. O'Donnell became President Mountain Division and a NEO accordingly, on June 7, 2021.

GRANTS OF PLAN-BASED AWARDS IN FISCAL 2021

		Estimated Possible Payouts Under Non-Equity Incentive Plan Awards ⁽²⁾			All Other Stock Awards: Number of Shares of		All Other Option/SAR Awards: Number of Securities Underlying		Exercise or Base Price of Option/ SAR	Grant Date Fair Value of Stock
Name	Grant Date ⁽¹⁾	Threshold (\$)	Target (\$)	Maximum (\$)	Stock or Units(#)		Options/ SARs (#) ⁽³⁾		Awards (\$/Sh)	and Option Awards(\$) ⁽⁴⁾
Robert A. Katz	9/25/2020 9/25/2020 9/25/2020	_	_	_	4,694	(6)	 21,371 19,156	(7)		1,034,933 1,034,998 901,864
Michael Z. Barkin	9/25/2020 9/25/2020 9/25/2020	_	_	_	3,403	(6)	— 13,765 8,161	(7)	n/a 225.26 247.79	
Patricia A. Campbell	9/25/2020 9/25/2020 9/25/2020	_	—	_	3,403	(6)		(7)		
Kirsten A. Lynch	9/25/2020 9/25/2020 9/25/2020	_	—	_	3,403	(6)		(7)		750,293 750,330 384,220
James C. O'Donnell	9/25/2020 9/25/2020	_	245,781	(5) 287,564	1,643	(6)	6,645			 362,249 362,219
David T. Shapiro	9/25/2020 9/25/2020	—	258,750	302,738	 2,494	(6)	— 10,089			 549,877 549,951

The following table shows certain information regarding grants of plan-based awards to the NEOs during fiscal 2021:

(1) With respect to equity awards, such awards were approved by the Compensation Committee of the Board on September 23, 2020, with a grant date of September 25, 2020, which is the first business day after the public release of earnings for the previous fiscal year.

- (2) The estimated possible payouts are based on the parameters applicable to each NEO at the time the Compensation Committee established the relevant performance goals in writing at the beginning of fiscal 2021, as more fully described in the CD&A section of this proxy statement. The actual earned and subsequently paid amounts are reported in the Summary Compensation Table under the "Non-Equity Incentive Plan Compensation" column. As described in the Compensation Discussion & Analysis section of this proxy statement, Messrs. Katz and Barkin and Mmes. Campbell and Lynch declined a cash MIP award for fiscal 2021, and accordingly were not entitled to a payout under a non-equity incentive plan for fiscal 2021. Instead these executives received a non-cash grant of SARs in value equal to 90% of his or her target bonus amount, with one-year vesting and an exercise price that is 10% greater than the closing price of our common stock on the date of grant (see footnote 6). Only two NEOs, Messrs. Shapiro and O'Donnell, were entitled to participate in the Company's Management Incentive Plan, which for fiscal 2021, provided for a 90% payout of target bonus awards. The award can be adjusted based on achievement of individual performance objectives, which can result in the individual receiving an award equal to 0%, 50%, 100%, 120% or 130% of the amount.
- (3) Represents SARs that vest in three equal annual installments beginning on the first anniversary of the date of grant, except for the Premium SARs specifically noted in footnote 6 below. The exercise price of each SAR is equal to the closing price of our common stock on the date of grant, except in the case of the SARs award value granted to Mr. Katz for which the exercise price was 110% of the closing price of our common stock on the date of grant. Upon the exercise of a SAR, the actual number of shares the Company will issue to the NEO is equal the quotient of (i) the product of (x) the excess of the per share fair market value of our common stock on the date of exercise over the exercise price, multiplied by (y) the number of SARs exercised, divided by (ii) the per share fair market value of our common stock on the date of exercise, less any shares withheld to cover payment of applicable tax withholding obligations. The grants were made pursuant to the 2015 Plan.
- (4) The amounts shown represent the aggregate fair value of the award calculated as of the grant date in accordance with FASB ASC Topic 718. Assumptions used in the calculation of these amounts are included in note 17 to our audited financial statements for fiscal 2021, which are included in our Annual Report.
- (5) Mr. O'Donnell was promoted to President Mountain Division effective June 7, 2021, and his MIP award is pro-rated to reflect the change in position as follows: ten months at a 50% target bonus level (at a salary of \$439,875) and two months at a 75% bonus level (at a salary of \$500,000).
- (6) Represents RSUs that vest in three equal annual installments beginning on the first anniversary of the date of grant. The grants were made pursuant to the 2015 Plan.
- (7) As described in footnote 2, Messrs. Katz and Barkin and Mmes. Campbell and Lynch declined a cash MIP award for fiscal 2021, and instead received a non-cash grant of SARs in value equal to 90% of his or her target bonus amount if he or she had participated the MIP, which for Mr. Katz is 100% of his salary, or \$1,002,079, and for Mr. Barkin and Mmes. Campbell and Lynch, 75% of their salaries, which for each is \$569,250.

EMPLOYMENT AGREEMENTS

The Company has an employment agreement with Mr. Katz, which was approved by the Compensation Committee, and which the Company expects to amend in connection with his transition to Executive Chairperson of the Board. No other NEO had an employment agreement with the Company at fiscal year end.

Robert A. Katz, Chairman and Chief Executive Officer

The Company entered into an employment agreement with Mr. Katz on October 15, 2008, as amended on September 30, 2011 and April 11, 2013. The employment agreement had an initial term through October 15, 2011 and provides for automatic renewal for successive one year periods if neither party provides written notice of non-renewal to the other party not less than 60 days prior to the then-current scheduled expiration date. Under the employment agreement, the initial base salary was set at \$843,500, subject to annual adjustments by the Compensation Committee, though in no case may the base salary be reduced at any time below the then-current level. As part of the Company-wide wage reduction plan effective April 2, 2009, Mr. Katz waived this requirement and did not take any salary for a twelve month period. Effective April 1, 2010, Mr. Katz's salary was reinstated at 85% of his prior pre-wage reduction salary. Mr. Katz again waived this requirement as part of a Company-wide wage reduction in April 2020 as a result of COVID-19 and did not take any salary for approximately six months. In early October 2020, Mr. Katz's salary was reinstated in full. Pursuant to the employment agreement, Mr. Katz also participates in the Company's MIP, as more fully described in the CD&A. Under the employment agreement, if the Company achieves specified performance targets for the year under the MIP, Mr. Katz's "target opportunity" will be no less than 100% of his base salary. The employment agreement provides that Mr. Katz's MIP award is to be paid 50% in cash and 50% in RSUs that vest annually over a three year period. Mr. Katz receives other benefits and perquisites on the same terms as afforded to senior executives generally, including customary health, disability and insurance benefits, and participation in the Perquisite Fund Program. Mr. Katz is also provided access to one or more of the Company's private clubs through our quality assessment program.

The employment agreement also provides for certain payments in connection with the termination (including constructive termination) of Mr. Katz under certain circumstances, as more fully described under the heading "Potential Payments Upon Termination or Change in Control" below. The September 2011 amendment to his employment agreement eliminated his rights to (i) receive cash severance benefits upon his voluntary resignation within six months following a change in control, and (ii) be eligible to receive tax gross-up payments on severance and other benefits payable in connection with a change in control. The April 2013 amendment eliminated his rights to paid time off in connection with the Company's adoption of a flexible time off policy.

Mr. Katz's employment agreement contains standard provisions for non-competition and non-solicitation of the Company's managerial employees that become effective as of the date of Mr. Katz's termination of employment and that continue for two years thereafter. Mr. Katz is also subject to a permanent covenant to maintain confidentiality of the Company's confidential information.

OUTSTANDING EQUITY AWARDS AT FISCAL 2021 YEAR-END

The following table shows certain information regarding outstanding equity awards held by the NEOs as of July 31, 2021:

Nama	Number of Securities Underlying Unexercised Options / SARs Exercisable (#) ⁽¹⁾	Option Awards Number of Securities Underlying Unexercised Options / SARs Unexercisable (#) ⁽¹⁾⁽²⁾	Option / SAR Exercise Price (\$) ⁽³⁾	Option / SAR Expiration Date	Stock A Number of Shares or Units of Stock That Have Not Vested (#) ⁽⁴⁾⁽⁵⁾	Awards Market Value of Shares or Units of Stock That Have Not Vested (\$) ⁽⁶⁾
Name Robert A. Katz	81,340 (SARs) 81,340 (SARs) 21,611 (SARs) 49,063 (SARs) 18,527 (SARs) 42,385 (SARs) 45,528 (SARs) 14,814 (SARs) 7,818 (SARs) 7,609 (SARs)	3,909 (SARs) 15,218 (SARs) 21,371 (SARs) 19,156 (SARs)	68.98 86.23 87.18 108.98 107.42 134.28 200.70 285.05 357.66 295.19 247.79 247.79	9/26/2023 9/26/2023 9/23/2024 9/23/2024 9/25/2025 9/25/2025 9/23/2026 9/27/2027 9/27/2028 9/25/2029 9/25/2030 9/25/2030	1,494 4,150	455,969 1,266,580
Michael Z. Barkin	4,169 (SARs) 8,698 (SARs) 7,682 (SARs) 4,758 (SARs) 4,121 (SARs)	2,379 (SARs) 8,243 (SARs) 13,765 (SARs) 8,161 (SARs)	107.42 160.56 228.04 286.13 236.15 225.26 247.79	9/25/2025 9/23/2026 9/27/2027 9/27/2028 9/25/2029 9/25/2030 9/25/2030	4,694 957 2,304 3,403	1,432,609 292,076 703,181 1,038,596
Patricia A. Campbell	6,851 (SARs) 4,758 (SARs) 4,121 (SARs)	2,379 (SARs) 8,243 (SARs) 13,765 (SARs) 8,161 (SARs)	228.04 286.13 236.15 225.26 247.79	9/27/2027 9/27/2028 9/25/2029 9/25/2030 9/25/2030	957 2,304 3,403	292,076 703,181 1,038,596
Kirsten A. Lynch	13,169 (SARs) 7,458 (SARs) 6,851 (SARs) 4,758 (SARs) 4,121 (SARs)	2,379 (SARs) 8,243 (SARs) 13,765 (SARs) 8,161 (SARs)	107.42 160.56 228.04 286.13 236.15 225.26 247.79	9/25/2025 9/23/2026 9/27/2027 9/27/2028 9/25/2029 9/25/2030 9/25/2030	957 2,304 3,403	292,076 703,181 1,038,596
James C. O'Donnell	2,884 (SARs) 6,337 (SARs) 3,058 (SARs) 2,297 (SARs) 1,989 (SARs)	1,148 (SARs) 3,979 (SARs) 6,645 (SARs)	68.98 107.42 228.04 286.13 236.15 225.26	9/26/2023 9/25/2025 9/27/2027 9/27/2028 9/25/2029 9/25/2030	494 1,112 1,643	150,769 339,382 501,444
David T. Shapiro	8,440 (SARs) 4,360 (SARs) 3,281 (SARs) 2,842 (SARs)	1,641 (SARs) 5,684 (SARs) 10,089 (SARs)	107.42 228.04 286.13 236.15 225.26	9/25/2025 9/27/2027 9/27/2028 9/25/2029 9/25/2030	679 1,590 2,494	207,231 485,268 761,169

- (1) Represents exercisable or unexercisable SARs that vest in three equal annual installments beginning on the first anniversary of the date of grant, except for the Premium SARs granted to Messrs. Katz and Barkin and Mmes. Campbell and Lynch on September 25, 2020 which vest in full on the first anniversary of the date of grant. Upon the exercise of a SAR, the actual number of shares the Company will issue to the NEO is equal to the quotient of (i) the product of (x) the excess of the per share fair market value of our common stock on the date of exercise, less any shares withheld to cover payment of applicable tax withholding obligations.
- (2) The grant dates and vesting dates of each unexercisable SAR award as of July 31, 2021 are as follows:

Name	Number of Unexercisable SARs	Grant Date	Vesting Schedule of Original Total Grant	Vesting Date (date award is vested in full)
Robert A. Katz	3,909	September 27, 2018	Equal annual installments over a three-year period beginning on anniversary of the date of grant.	September 27, 2021
	15,218	September 25, 2019	Equal annual installments over a three-year period beginning on anniversary of the date of grant.	September 25, 2022
	21,371	September 25, 2020	Equal annual installments over a three-year period beginning on anniversary of the date of grant.	September 25, 2023
	19,156	September 25, 2020	Vests 100% over a one-year period	September 25, 2021
Michael Z. Barkin	2,379	September 27, 2018	Equal annual installments over a three-year period beginning on anniversary of the date of grant.	September 27, 2021
	8,243	September 25, 2019	Equal annual installments over a three-year period beginning on anniversary of the date of grant.	September 25, 2022
	13,765	September 25, 2020	Equal annual installments over a three-year period beginning on anniversary of the date of grant.	September 25, 2023
	8,161	September 25, 2020	Vests 100% over a one-year period	September 25, 2021
Patricia A. Campbell	2,379	September 27, 2018	Equal annual installments over a three-year period beginning on anniversary of the date of grant.	September 27, 2021
	8,243	September 25, 2019	Equal annual installments over a three-year period beginning on anniversary of the date of grant.	September 25, 2022
	13,765	September 25, 2020	Equal annual installments over a three-year period beginning on anniversary of the date of grant.	September 25, 2023
	8,161	September 25, 2020	Vests 100% over a one-year period	September 25, 2021
Kirsten A. Lynch	2,379	September 27, 2018	Equal annual installments over a three-year period beginning on anniversary of the date of grant.	September 27, 2021
	8,243	September 25, 2019	Equal annual installments over a three-year period beginning on anniversary of the date of grant.	September 25, 2022
	13,765	September 25, 2020	Equal annual installments over a three-year period beginning on anniversary of the date of grant.	September 25, 2023
	8,161	September 25, 2020	Vests 100% over a one-year period	September 25, 2021
James C. O'Donnell	1,148	September 27, 2018	Equal annual installments over a three-year period beginning on anniversary of the date of grant.	September 27, 2021
	3,979	September 25, 2019	Equal annual installments over a three-year period beginning on anniversary of the date of grant.	September 25, 2022
	6,645	September 25, 2020	Equal annual installments over a three-year period beginning on anniversary of the date of grant.	September 25, 2023
David T. Shapiro	1,641	September 27, 2018	Equal annual installments over a three-year period beginning on anniversary of the date of grant.	September 27, 2021
	5,684	September 25, 2019	Equal annual installments over a three-year period beginning on anniversary of the date of grant.	September 25, 2022
	10,089	September 25, 2020	Equal annual installments over a three-year period beginning on anniversary of the date of grant.	September 25, 2023

⁽³⁾ The exercise price of each SAR is equal to the closing price of our common stock on the date of grant, except for the Premium SARs granted to Mr. Katz with exercise prices of \$86.23, \$108.98, \$134.28, \$200.70, \$285.05, \$357.66, and \$295.19, which are equal to 125% of the closing price of our common stock on the date of grant, as well as the Premium SARs granted to Messrs. Katz and Barkin and Mmes. Campbell and Lynch on September 25, 2020, with an exercises price of \$247.79, which is equal to 110% of the closing price of our common stock on the date of grant.

(4) Represents unvested RSUs that, unless otherwise specifically noted in footnote 5 below, vest in three equal annual installments beginning on the first anniversary of the date of grant.

(5) The grant dates and vesting dates of RSUs that have not vested as of July 31, 2021 are as follows:

Name	Number of Unvested RSUs	Grant Date	Vesting Schedule of Original Total Grant	Vesting Date (date award is vested in full)
Robert A. Katz	1,494	September 27, 2018	Equal annual installments over a three-year period beginning on anniversary of the date of grant.	September 27, 2021
	4,150	September 25, 2019	Equal annual installments over a three-year period beginning on anniversary of the date of grant.	September 25, 2022
	4,694	September 25, 2020	Equal annual installments over a three-year period beginning on anniversary of the date of grant.	September 25, 2023
Michael Z. Barkin	957	September 27, 2018	Equal annual installments over a three-year period beginning on anniversary of the date of grant.	September 27, 2021
	2,304	September 25, 2019	Equal annual installments over a three-year period beginning on anniversary of the date of grant.	September 25, 2022
	3,403	September 25, 2020	Equal annual installments over a three-year period beginning on anniversary of the date of grant.	September 25, 2023
Patricia A. Campbell	957	September 27, 2018	Equal annual installments over a three-year period beginning on anniversary of the date of grant.	September 27, 2021
	2,304	September 25, 2019	Equal annual installments over a three-year period beginning on anniversary of the date of grant.	September 25, 2022
	3,403	September 25, 2020	Equal annual installments over a three-year period beginning on anniversary of the date of grant.	September 25, 2023
Kirsten A. Lynch	957	September 27, 2018	Equal annual installments over a three-year period beginning on anniversary of the date of grant.	September 27, 2021
	2,304	September 25, 2019	Equal annual installments over a three-year period beginning on anniversary of the date of grant.	September 25, 2022
	3,403	September 25, 2020	Equal annual installments over a three-year period beginning on anniversary of the date of grant.	September 25, 2023
James C. O'Donnell	494	September 27, 2018	Equal annual installments over a three-year period beginning on anniversary of the date of grant.	September 27, 2021
	1,112	September 25, 2019	Equal annual installments over a three-year period beginning on anniversary of the date of grant.	September 25, 2022
	1,643	September 25, 2020	Equal annual installments over a three-year period beginning on anniversary of the date of grant.	September 25, 2023
David T. Shapiro	679	September 27, 2018	Equal annual installments over a three-year period beginning on anniversary of the date of grant.	September 27, 2021
	1,590	September 25, 2019	Equal annual installments over a three-year period beginning on anniversary of the date of grant.	September 25, 2022
	2,494	September 25, 2020	Equal annual installments over a three-year period beginning on anniversary of the date of grant.	September 25, 2023

(6) The fair market value of these unvested RSU awards was determined based on the closing price of our common stock of \$305.20 per share on July 31, 2021, multiplied by the number of units.

OPTION EXERCISES AND STOCK VESTED IN FISCAL 2021

The following table shows for fiscal 2021 certain information regarding SAR exercises and stock vested during the last fiscal year with respect to the NEOs:

	Option Awa	rds	Stock Awards			
Name	Number of Shares Acquired on Exercise(#) ⁽¹⁾	Value Realized on Exercise(\$) ⁽²⁾	Number of Shares Acquired on Vesting(#) ⁽¹⁾	Value Realized on Vesting(\$) ⁽⁴⁾		
Robert A. Katz	201,166	52,124,122 (3)) 5,769	1,299,525		
Michael Z. Barkin	11,860	2,268,005	3,062	689,746		
Patricia A. Campbell	53,052	11,237,611	2,959	666,544		
Kirsten A. Lynch	32,326	6,521,640	2,959	666,544		
James C. O'Donnell	4,973	421,856	1,429	321,897		
David T. Shapiro		—	2,014	453,674		

⁽¹⁾ Represents the aggregate number of shares acquired on vesting or exercise, as applicable. The amounts shown do not reflect amounts withheld by the Company to satisfy tax withholding requirements or to satisfy the exercise price.

⁽²⁾ The aggregate dollar value realized upon the exercise of options/SARs was computed by multiplying the difference between the market price of the Company's common stock on the exercise date and the exercise price for the award by the number of awards exercised.

⁽³⁾ As stated in the Company's press release dated June 10, 2021, Mr. Katz exercised various SAR awards that were approaching their expiration date and donated the proceeds received from the sale of shares to his family's charitable trust and foundation, which amount represented the full after-tax proceeds Mr. Katz received from such exercises.

⁽⁴⁾ The aggregate dollar value realized on the vesting of RSUs was computed by multiplying the closing price of the Company's common stock on the vesting date by the number of shares vested.

PENSION BENEFITS

The Company does not provide pension benefits or a defined contribution plan to the NEOs other than the Company's tax-qualified 401(k) plan.

NONQUALIFIED DEFERRED COMPENSATION FOR FISCAL 2021

The following table shows for fiscal 2021 certain information regarding nonqualified deferred compensation benefits for the NEOs:

Name	Executive Contributions in Last FY(\$) ⁽¹⁾	Registrant Contributions in Last FY(\$)	Aggregate Earnings in Last FY(\$) ⁽²⁾	Aggregate Withdrawals/ Distributions(\$)	Aggregate Balance at Last FYE(\$) ⁽³⁾
Robert A. Katz	—	—	_	_	
Michael Z. Barkin					
Patricia A. Campbell	—		2,225	—	10,211
Kirsten A. Lynch	—			—	
James C. O'Donnell					
David T. Shapiro	—	—	—	—	—

 Represents amount deferred during fiscal 2021, if any, which is reported as compensation to the NEO in the Summary Compensation Table. Although no amounts were deferred during fiscal 2021 for any NEO, Ms. Campbell made contributions prior to fiscal 2021.

(2) None of the amounts set forth are reported in the Summary Compensation Table because above-market or preferential earnings are not available under the plan.

(3) This amount reflects actual amounts reported and does not include accumulated earnings, withdrawals or distributions.

On September 15, 2000, Vail Associates, Inc., an indirect wholly-owned subsidiary of the Company, which we refer to in this section of the proxy statement as the Employer, adopted a Deferred Compensation Plan, which we refer to as the Grandfathered Plan, for the benefit of a select group of management or highly compensated employees, or participants. The Grandfathered Plan is not tax qualified. Section 409A of the Internal Revenue Code, enacted as part of the American Jobs Creation Act of 2004, sets forth specific tax requirements related to nonqualified deferred compensation plans, including the Grandfathered Plan. Rules under Section 409A were effective for nonqualified deferrals of compensation after December 31, 2004. As a result, after December 31, 2004, no new contributions were accepted into the Grandfathered Plan.

Effective January 1, 2005, the Employer began operating a new nonqualified deferred compensation plan designed to comply with Section 409A, which we refer to as the Plan. The Plan provides for two classes of participants. Class 1 participants may contribute to the Plan up to 95% of their base pay and up to 95% of any Employer-paid bonus. Class 2 participants may defer only an amount of base pay equal to any 401(k) compliance test refund. Effective January 1, 2007, all participants became eligible to defer up to 80% of their base salary (including an amount of base pay equal to any 401(k) compliance test refund. Effective January 1, 2007, all participants became eligible to defer up to 80% of their base salary (including an amount of base pay equal to any 401(k) compliance test refund) and 100% of any Employer-paid bonus. Members of the Board may contribute up to 100% of their director fees. All contributions made by participants are 100% vested. The Employer may, on an annual basis, elect to make matching and/or discretionary employer contributions, although to date, the Employer has not made any such contributions. Matching and discretionary contributions vest as determined by the Employer or the Plan's administrative committee, which we refer to in this section of the proxy statement as the Plan Committee. The Employer or the Plan Committee may accelerate the vesting on matching and/or discretionary Employer contributions at any time, and accelerated vesting will generally occur automatically upon a change in control as defined in Section 409A.

Under the Plan, all contributions for a Plan year are allocated among the following two types of accounts at the election of the Participant: Separation from Service accounts and Scheduled Distribution accounts. Separation from Service accounts are generally payable in a lump sum or installments six months following the termination of a Participant's employment. Scheduled Distribution accounts are generally payable as a lump sum at a designated date at least three years from the year of deferral. Participants have limited rights to delay distributions from either type of account, provided that the election to delay a distribution (i) is made at least twelve months prior to the date the distribution would otherwise have been made, and (ii) delays the distribution for at least five years. All accounts are payable immediately upon the Participant's disability or death. Participants have the right to receive an early distribution from their accounts only upon an unforeseeable emergency. Participants have the right to designate hypothetical investments for their accounts, and their accounts are credited with gains or losses in accordance with the Participants' selections.

All contributions are placed in a rabbi trust which restricts the Employer's use of and access to the contributions. However, all money in the rabbi trust remains subject to the Employer's general creditors in the event of bankruptcy. The trustee, Wells Fargo Bank, N.A., is entitled to invest the trust fund in accordance with guidelines established by the Employer. Currently, all assets are invested in a Trust-Owned Life Insurance policy. To the extent that the funds in the trust are insufficient to pay Plan benefits, the Employer is required to fund the difference. The Plan Committee is charged with responsibility to select certain mutual funds, insurance company separate accounts, indexed rates or other methods, which we refer to as Measurement Funds, for purposes of crediting or debiting additional amounts to Participants' account balances. Participants may elect one or more of these Measurement Funds for purposes of crediting or debiting additional amounts to his or her account balance. As necessary, the Plan Committee may discontinue, substitute or add a Measurement Fund. Each such action will take effect as of the first day of the first calendar quarter that begins at least thirty days after the day on which the Plan Committee gives Participants advance written notice of such change. Participants can change their Measurement Fund allocations daily. The Measurement Funds are valued daily at their net asset values.

Using the weighted average return methodology, the rate of return for the Plan, as a weighted portfolio, for the prior twelve-month period ended July 31, 2021 was 22.95%. The rate of return of the S&P 500 for that same period was 40.79%. For this purpose, the weighted portfolio is a weighted average percentage allocation based on the Plan sponsor's liability holdings for a given point in time, and the weighted average returns are calculated based on the weights assigned using the returns of the underlying funds. Actual account cash balances were not used in calculating this performance. The Plan does not provide for the payment of interest based on above-market rates.

POTENTIAL PAYMENTS UPON TERMINATION OR CHANGE-IN-CONTROL

The employment agreement with Mr. Katz and the Company's executive severance policy, which applies to Messrs. Barkin, O'Donnell and Shapiro and Mmes. Campbell and Lynch, require us to provide certain compensation in the event of certain terminations of employment or upon a change in control of the Company. The employment agreement with Mr. Katz and the executive severance policy provide that the Company may terminate the executive at any time with or without cause. However, if the executive's employment is terminated without cause or terminated by the executive for good reason, then the executive shall be entitled, in exchange for a signed release, to receive compensation in the amounts and under the circumstances described below. In addition, the forms of equity award agreements used with all of our employees provide for the full acceleration of vesting of outstanding SARs, restricted stock and RSUs upon a change in control of the Company. In accordance with the employment agreement with Mr. Katz, if he breaches the post-employment non-competition or non-solicitation covenants to which he is subject under his employment agreement, then he must promptly reimburse the Company for any severance payments received from, or payable by, the Company.

The amounts shown in the tables below are estimates of the value of the payments and benefits each of our NEOs, except for Ms. Campbell, would have been entitled to receive had a termination event and/or a change in control of the Company occurred, effective as of July 31, 2021. With respect to Ms. Campbell, as of July 31, 2021, she is employed in the role of Senior Advisor - Mountain Division, and in such capacity is no longer serving as an executive officer of the Company. Further, as previously disclosed in our Current Report on Form 8-K filed with the SEC on April, 12, 2021, if her employment ends without cause prior to June 6, 2023, Ms. Campbell will be entitled to receive a severance payment in the amount of her base salary for a period of time which is the lesser of (i) the number of months from the date of termination until June 6, 2023, or (ii) one year.

Robert A. Katz, Chairman and Chief Executive Officer

Mr. Katz's employment agreement provides that upon (i) the giving of notice of non-renewal of the agreement by the Company or termination of employment by the Company without cause or (ii) termination of employment by Mr. Katz for good reason (as defined in the employment agreement), Mr. Katz is entitled to receive certain benefits (so long as he has executed a release in connection with his termination), including: (a) two years of then-current base salary payable in a lump sum; (b) a prorated MIP award (provided that performance targets are met) for the portion of the Company's fiscal year through the effective date of the termination or non-renewal, payable in lump sum; (c) one year of COBRA premiums for continuation of health and dental coverage, payable in a lump sum; and (d) full accelerated vesting of any RSUs, SARs or other equity awards held by Mr. Katz. If, within twelve months of the consummation of a change in connection with his termination): (a) two years of then-current base salary payable is employment for good reason, Mr. Katz is entitled to receive (so long as he has executed a release in connection with his termination): (a) two years of then-current base salary payable in a lump sum; (b) a prorated MIP award (provided that performance targets are met) for the portion of the Company's fiscal year through the effective date of the company's fiscal year through the effective date of the termination with his termination): (a) two years of then-current base salary payable in a lump sum; (b) a prorated MIP award (provided that performance targets are met) for the portion of the Company's fiscal year through the effective date of the termination or non-renewal, payable in lump sum; (c) an amount equal to the cash MIP award paid to Mr. Katz in the prior year, payable in lump sum; and (d) to the extent not already vested, full accelerated vesting of any RSUs, SARs or other equity awards held by Mr. Katz.

The following table describes the estimated potential compensation to Mr. Katz upon termination or a change in control of the Company:

Executive Benefits and Payments ⁽¹⁾	Termination without Cause or Resignation for Good Reason Change in Control		nge in Control	Termination followin Change in Control ⁽²⁾		
Base Salary	\$	2,004,158	\$	_	\$	2,004,158
SAR/RSU Acceleration		5,634,145		1,874,881		3,759,264
MIP Award		1,002,079				1,002,079
Health Insurance		30,038				
Total	\$	8,670,420	\$	1,874,881	\$	6,765,501

(1) Assumes the following: (a) base salary equal to \$1,002,079 is in effect as of the assumed termination or change in control date of July 31, 2021; (b) executive's unvested RSUs and SARs at July 31, 2021 would be subject to accelerated vesting on that date (when the closing price per share of our common stock was \$305.20) (see footnote 2); and (c) all Company targets under the MIP are met and executive's pro rata MIP award payable as of the termination date is the target amount indicated under Non-Equity Incentive Plan Awards in the Grants of Plan-Based Awards Table above.

- (2) Amounts represented are unvested SAR and RSU granted prior to fiscal 2021, which were granted pursuant to previous award agreements. For equity awards granted in fiscal 2021 and beyond, in the event of a change in control, equity will only have accelerated vesting if an award is not assumed or replaced or in the event of a termination without cause within 12 months of a change in control event.
- (3) Benefits triggered upon termination without cause or resignation for good reason would apply in the same manner following a change in control pursuant to the Company's executive severance policy when the new owners are bound by the terms of the executive severance policy, except that equity awards from fiscal years prior to fiscal 2021 would have already accelerated in full upon the change in control event.

Michael Z. Barkin, Executive Vice President and Chief Financial Officer

Pursuant to the Company's executive severance policy, Mr. Barkin is entitled to receive severance payments upon certain terminations of employment. In addition, Mr. Barkin is entitled to receive payments upon a termination occurring within a certain period of time following a change in control.

The following table describes the estimated potential compensation to Mr. Barkin upon termination or a change in control of the Company:

Executive Benefits and Payments ⁽¹⁾	Termination without Cause or Resignation for Good Reason		Change in Control ⁽²⁾		Termination following Change in Control ⁽³⁾	
Base Salary	\$	569,250	\$	_	\$	569,250
SAR/RSU Acceleration				1,609,804		2,607,493
MIP Award						—
Health Insurance				_		_
Total	\$	569,250	\$	1,609,804	\$	3,176,743

⁽¹⁾ Assumes the following: (a) base salary equal to \$569,250 is in effect as of the assumed termination or change in control date of July 31, 2021; (b) executive's unvested SARs and RSUs at July 31, 2021 would be subject to accelerated vesting on that date (when the closing price per share of our common stock was \$305.20) (see footnote 2); and (c) MIP award payable under the executive severance policy upon a termination following a change in control is equal to the most recent MIP award paid to the executive.

- (2) Amounts represented are unvested SAR and RSU granted prior to fiscal 2021, which were granted pursuant to previous award agreements. For equity awards granted in fiscal 2021 and beyond, in the event of a change in control, equity will only have accelerated vesting if an award is not assumed or replaced or in the event of a termination without cause within 12 months of a change in control event.
- (3) Benefits triggered upon termination without cause or resignation for good reason would apply in the same manner following a change in control pursuant to the Company's executive severance policy when the new owners are bound by the terms of the executive severance policy, except that equity awards from fiscal years prior to fiscal 2021 would have already accelerated in full upon the change in control event.

Kirsten A. Lynch, Executive Vice President and Chief Marketing Officer

Pursuant to the Company's executive severance policy, Ms. Lynch is entitled to receive severance payments upon certain terminations of employment. In addition, Ms. Lynch is entitled to receive payments upon a termination occurring within a certain period of time following a change in control.

The following table describes the estimated potential compensation to Ms. Lynch upon termination or a change in control of the Company:

Executive Benefits and Payments ⁽¹⁾	Termination without Cause or Resignation for Good Reason		nge in Control ⁽²⁾	Termination following Change in Control ⁽³⁾	
Base Salary	\$ 569,250	\$		\$	569,250
SAR/RSU Acceleration			1,609,781		2,607,493
MIP Award					
Health Insurance					
Total	\$ 569,250	\$	1,609,781	\$	3,176,743

- (1) Assumes the following: (a) base salary equal to \$569,250 is in effect as of the assumed termination or change in control date of July 31, 2021; (b) executive's unvested SARs and RSUs at July 31, 2021 would be subject to accelerated vesting on that date (when the closing price per share of our common stock was \$305.20) (see footnote 2); and (c) MIP award payable under the executive severance policy upon a termination following a change in control is equal to the most recent MIP award paid to the executive.
- (2) Amounts represented are unvested SAR and RSU granted prior to fiscal 2021, which were granted pursuant to previous award agreements. For equity awards granted in fiscal 2021 and beyond, in the event of a change in control, equity will only have accelerated vesting if an award is not assumed or replaced or in the event of a termination without cause within 12 months of a change in control event.
- (3) Benefits triggered upon termination without cause or resignation for good reason would apply in the same manner following a change in control pursuant to the Company's executive severance policy when the new owners are bound by the terms of the executive severance policy, except that equity awards from fiscal years prior to fiscal 2021 would have already accelerated in full upon the change in control event.

James C. O'Donnell, President - Mountain Division

Pursuant to the Company's executive severance policy, Mr. O'Donnell is entitled to receive severance payments upon certain terminations of employment. In addition, Mr. O'Donnell is entitled to receive payments upon a termination occurring within a certain period of time following a change in control.

The following table describes the estimated potential compensation to Mr. O'Donnell upon termination or a change in control of the Company:

Executive Benefits and Payments ⁽¹⁾	on without Cause or 1 for Good Reason	Chan	ge in Control ⁽²⁾	ination following ge in Control ⁽³⁾
Base Salary	\$ 500,000	\$	—	\$ 500,000
SAR/RSU Acceleration			786,794	1,032,645
MIP Award				221,203
Health Insurance				
Total	\$ 500,000	\$	786,794	\$ 1,753,848

⁽¹⁾ Assumes the following: (a) base salary equal to \$500,000 is in effect as of the assumed termination or change in control date of July 31, 2021; (b) executive's unvested SARs and RSUs at July 31, 2021 would be subject to accelerated vesting on that date (when the closing price per share of our common stock was \$305.20) (see footnote 2); and (c) MIP award payable under the executive severance policy upon a termination following a change in control is equal to the most recent MIP award paid to the executive.

(3) Benefits triggered upon termination without cause or resignation for good reason would apply in the same manner following a change in control pursuant to the Company's executive severance policy when the new owners are bound by the terms of the executive severance policy, except that equity awards from fiscal years prior to fiscal 2021 would have already accelerated in full upon the change in control event.

David T. Shapiro, Executive Vice President, General Counsel and Secretary

Pursuant to the Company's executive severance policy, Mr. Shapiro is entitled to receive severance payments upon certain terminations of employment. In addition, Mr. Shapiro is entitled to receive payments upon a termination occurring within a certain period of time following a change in control.

⁽²⁾ Amounts represented are unvested SAR and RSU granted prior to fiscal 2021, which were granted pursuant to previous award agreements. For equity awards granted in fiscal 2021 and beyond, in the event of a change in control, equity will only have accelerated vesting if an award is not assumed or replaced or in the event of a termination without cause within 12 months of a change in control event.

The following table describes the estimated potential compensation to Mr. Shapiro upon termination or a change in control of the Company:

Executive Benefits and Payments ⁽¹⁾	on without Cause or n for Good Reason	Chai	nge in Control ⁽²⁾	ination following ge in Control ⁽³⁾
Base Salary	\$ 517,500	\$		\$ 517,500
SAR/RSU Acceleration	_		1,116,267	1,567,683
MIP Award	_			232,875
Health Insurance	_			·
Total	\$ 517,500	\$	1,116,267	\$ 2,318,058

⁽¹⁾ Assumes the following: (a) base salary equal to \$517,500 is in effect as of the assumed termination or change in control date of July 31, 2021; (b) executive's unvested SARs and RSUs at July 31, 2021 would be subject to accelerated vesting on that date (when the closing price per share of our common stock was \$305.20) (see footnote 2); and (c) MIP award payable under the executive severance policy upon a termination following a change in control is equal to the most recent MIP award paid to the executive.

(3) Benefits triggered upon termination without cause or resignation for good reason would apply in the same manner following a change in control pursuant to the Company's executive severance policy when the new owners are bound by the terms of the executive severance policy, except that equity awards from fiscal years prior to fiscal 2021 would have already accelerated in full upon the change in control event.

SECURITIES AUTHORIZED FOR ISSUANCE UNDER EQUITY COMPENSATION PLANS

The following table summarizes the Company's equity compensation plans as of July 31, 2021:

Plan Category	(a) Number of securities to be issued upon exercise of outstanding options, warrants and rights ⁽¹⁾⁽²⁾ (in thousands)	ex outs	(b) ighted average ercise price of tanding options, ants and rights	(c) Number of securities remaining available for future issuance under equity compensation plans (excluding securities reflected in column (a)) (in thousands)
Equity compensation plans approved by security holders	1,016	\$	181.17	2,818
Equity compensation plans not approved by security holders Total	<u> </u>	\$		2.818
		-		

(1) Includes 143,000 RSUs that are not included in the calculation of the Weighted-Average Exercise Price in column (b).

(2) Includes the gross number of shares underlying outstanding SARs. Upon the exercise of a SAR, the actual number of shares we will issue to the participant is equal the quotient of (i) the product of (x) the excess of the per share fair market value of our common stock on the date of exercise over the exercise price, multiplied by (y) the number of SARs exercised, divided by (ii) the per share fair market value of our common stock on the date of exercise, less any shares withheld to cover payment of applicable tax withholding obligations.

⁽²⁾ Amounts represented are unvested SAR and RSU granted prior to fiscal 2021, which were granted pursuant to previous award agreements. For equity awards granted in fiscal 2021 and beyond, in the event of a change in control, equity will only have accelerated vesting if an award is not assumed or replaced or in the event of a termination without cause within 12 months of a change in control event.

PAY RATIO DISCLOSURE

As required by Section 953(b) of the Dodd-Frank Wall Street Reform and Consumer Protection Act and Item 402(u) of Regulation S-K (we refer to the statute and the regulation collectively as the "pay ratio rule"), we are providing the ratio of the annual total compensation of Mr. Katz, our Chief Executive Officer, to the annual total compensation of our median employee. The pay ratio included in this information is a reasonable estimate calculated in a manner consistent with the pay ratio rule.

To calculate the pay ratio, we determined our median employee as of July 31, 2021, which is the last day of our fiscal 2020. On July 31, 2021, we had 13,734 employees, 6,210 of which were year-round employees and 7,524 of which were seasonal employees.

To identify the "median employee" for the purposes of this disclosure, we analyzed, for all of the individuals employed by us as of July 31, 2021, or as of June 30, 2021 in the case of Australian employees, the compensation that we paid to each of those individuals for the 12-month period ending on that date. We considered each employee's "compensation" to consist of (i) the employee's total gross earnings for a 12-month period ending on July 31, 2021 or June 30, 2021 (in the case of Australia), plus (ii) the estimated amount of the Company's contributions for that period to the retirement plans in which the employee participates based upon the employee's deferral elections on the date identified. For our Canadian employees, the rate of pay was converted to U.S. Dollars using a conversion rate of US\$1.0000 to AUS\$0.7340. No cost-of-living adjustments were made.

Total Annual Compensation of our CEO in fiscal 2021 was \$3,814,789 and was based on the compensation reportable in the Summary Compensation Table according to applicable instructions and interpretations. When compared to the total annual compensation for our median employee of \$17,128, this results in a pay ratio of 223:1.

The nature of our operations requires the use of many seasonal and part-time employees who do not work year round, and accordingly, we are providing a supplemental disclosure annualizing the compensation of such employees. To identify the "median employee" for purposes of this supplemental disclosure, we analyzed, for all of the individuals employed by use as of July 31, 2021, or as of June 30, 2021 in the case of Australian employees, the compensation that we paid to each of those individuals for the 12-month period ending on that date. We considered each employee's "compensation" to consist of (i) the employee's total gross earnings for the 12-month period ending July 31, 2021 or June 30, 2021 (in the case of Australia), plus (ii) the estimated amount of the Company's contributions for that period to the retirement plans in which the employee participates. The compensation for seasonal or part-time employees who were not employed by us for the entire 12-month period was annualized to reflect compensation for a comparable period (or 2,080 hours worked during the year). The same Canadian and Australian dollar currency conversion rates as stated above were used for this supplemental disclosure. No cost-of-living adjustments were made.

Using the total annual compensation of our CEO in fiscal 2021 of \$3,814,789 as presented in the Summary Compensation Table, when compared to the total annualized compensation for our median employee as of July 31, 2021 of \$40,684, this results in a pay ratio of 94:1.

PROPOSAL 2. RATIFICATION OF THE SELECTION OF INDEPENDENT REGISTERED PUBLIC ACCOUNTING FIRM

SELECTION OF INDEPENDENT REGISTERED PUBLIC ACCOUNTING FIRM

The Audit Committee has selected, and the Board has ratified the selection of, PricewaterhouseCoopers LLP to serve as our independent registered public accounting firm for fiscal 2022, and has further directed that management submit the selection of independent auditors for ratification by the stockholders at the annual meeting. PricewaterhouseCoopers LLP has been the Company's independent registered public accounting firm since 2002. PricewaterhouseCoopers LLP expects to have a representative at the annual meeting who will have the opportunity to make a statement and who will be available to answer appropriate questions.

Neither the Company's Bylaws nor other governing documents or law require stockholder ratification of the selection of PricewaterhouseCoopers LLP as the Company's independent registered public accounting firm. However, the Audit Committee is submitting the selection of PricewaterhouseCoopers LLP to the stockholders for ratification as a matter of good corporate practice. If the stockholders fail to ratify the selection, the Audit Committee will reconsider whether or not to retain PricewaterhouseCoopers LLP. It is understood that even if the selection is ratified, the Audit Committee, in its discretion, may direct the appointment of a new independent accounting firm at any time during the year if the Audit Committee believes that such a change would be in the best interests of the Company and its stockholders.

FEES BILLED TO VAIL RESORTS BY PRICEWATERHOUSECOOPERS LLP DURING FISCAL 2021 AND FISCAL 2020

Audit Fees. Audit fees (including expenses) billed (or billable) to the Company by PricewaterhouseCoopers LLP for the audit of our annual financial statements included in our Form 10-K and the review of the financial statements included in our Forms 10-Q with respect to fiscal 2021 and fiscal 2020 were \$2,873,900 and \$2,896,000, respectively. For both fiscal years, such fees included fees for PricewaterhouseCoopers LLP's examination of the effectiveness of the Company's internal control over financial reporting.

Audit-Related Fees. There were no audit related fees billed by PricewaterhouseCoopers LLP with respect to fiscal 2021 and fiscal 2020.

Tax Fees. Tax fees billed or billable by PricewaterhouseCoopers LLP with respect to fiscal 2021 were \$135,000. In fiscal 2020, there were 178,400 of tax fees billed by PricewaterhouseCoopers LLP. Such fees for fiscal 2021 were related to tax services provided to the Company in connection with international tax compliance.

All Other Fees. All other fees (including expenses) billed by PricewaterhouseCoopers LLP with respect to fiscal 2021 and fiscal 2020 were \$9,000 and \$5,100, respectively. Such fees were related to software licensing fees for technical research tools.

The Audit Committee determined that the provision of services other than audit services by PricewaterhouseCoopers LLP was compatible with maintaining PricewaterhouseCoopers LLP's independence.

The Audit Committee has the sole authority to approve all audit engagement fees and terms and pre-approve all audit and permissible non-audit services provided by the Company's independent registered public accounting firm. The Audit Committee has delegated authority to the Chair of the Audit Committee to pre-approve services between Audit Committee meetings, which must be reported to the full Audit Committee at its next meeting. Fees for permissible non-audit services that are not pre-approved must be less than 5% of total fees paid. For fiscal 2021 and fiscal 2020, all of the fees included under the headings "Tax Fees" and "All Other Fees" above were pre-approved by the Audit Committee.

THE BOARD RECOMMENDS THAT YOU VOTE "FOR" THE RATIFICATION OF THE SELECTION OF PRICEWATERHOUSECOOPERS LLP AS THE COMPANY'S INDEPENDENT REGISTERED PUBLIC ACCOUNTING FIRM FOR THE FISCAL YEAR ENDING JULY 31, 2022.

PROPOSAL 3. ADVISORY VOTE TO APPROVE EXECUTIVE COMPENSATION

As required by Section 14A of the Exchange Act, we are asking stockholders to approve an advisory resolution, commonly referred to as a "say-on-pay" resolution, approving our executive compensation as reported in this proxy statement. As described in the CD&A section of this proxy statement, our executive compensation program is designed to incentivize achievement of short and long-term Company and individual performance. We believe this compensation approach aligns the interests of our executive officers with those of our stockholders.

The Compensation Committee has structured our executive compensation program to achieve the following key objectives:

- *Emphasizing Pay-for-Performance*. Emphasize pay-for-performance by tying annual and long-term compensation incentives to achievement of specified performance objectives or overall stock performance.
- *Attracting, Retaining and Motivating.* Attract, retain and motivate talented executives who will determine our long-term success through a program competitive with compensation paid by companies in the same market for executive talent.
- *Rewarding Contributions and Creating Long-Term Value.* Recognize and reward contributions of all employees, including executive officers, in achieving strategic goals and business objectives, while aligning the program with stockholder interests.

We encourage stockholders to read the CD&A (as well as the other tables and narrative disclosures included in this proxy statement), which describes in more detail how our executive compensation program operates and is designed to achieve our compensation objectives, including through the use of annual incentive awards, long-term equity awards, a high percentage of compensation that is variable or "at-risk" and performance-based stock awards for our CEO. The Compensation Committee and the Board believe that the policies and procedures articulated in the CD&A are effective in achieving our goals and that the compensation of our named executive officers reported in this proxy statement has supported and contributed to the Company's recent and long-term success and is aligned with the interests of our stockholders.

At the 2020 annual meeting, we submitted a "say-on-pay" resolution to our stockholders. Our stockholders approved this proposal with approximately 97% of the votes cast on the proposal voting in favor of the resolution. Because our Board views the annual advisory vote as a good corporate governance practice, and because at our 2017 annual meeting approximately 93% of the votes cast on the frequency proposal were in favor of an annual advisory vote, we are again asking stockholders to approve the compensation of our NEOs as disclosed in this proxy statement. The Board currently believes that holding an annual say-on-pay vote is the most appropriate policy for the Company, consistent with the overwhelming preference indicated by our stockholders at the 2017 annual meeting. Therefore we expect that the next say on pay vote will occur at the 2022 annual meeting of stockholders.

Accordingly, the Board unanimously recommends that stockholders approve the following advisory resolution at the annual meeting:

"RESOLVED, that the compensation paid to the named executive officers of Vail Resorts, Inc., as disclosed pursuant to the rules of the Securities and Exchange Commission, including the CD&A, compensation tables and related narrative discussion, is hereby APPROVED."

Although this vote is advisory and is not binding on the Company, the Compensation Committee will take into account the outcome of the vote when considering future executive compensation decisions.

THE BOARD RECOMMENDS THAT YOU VOTE "FOR" THE APPROVAL OF EXECUTIVE COMPENSATION.

THE ANNUAL MEETING AND VOTING – QUESTIONS AND ANSWERS

How can stockholders attend the annual meeting?

Due to the continued public health impact of the COVID-19 pandemic and to support the health and well-being of our stockholders, employees and directors, this year's annual meeting will be held entirely online. Only such stockholders as of the close of business on October 12, 2021, their proxy holders, and our invited guests may attend the Annual Meeting. To participate in the virtual annual meeting, visit *www.virtualshareholdermeeting.com/MTN2021* and log in using the 16-digit control number printed in the box marked by the arrow on your proxy card. If you encounter any difficulties accessing the virtual meeting during the check-in or course of the annual meeting, please call 844-986-0822 (U.S.) or 303-562-9302 (international) for assistance.

What is the agenda for the annual meeting?

The annual meeting will include a discussion of and voting on matters described in the Notice of 2021 Annual Meeting of Stockholders and Proxy Statement and a brief question and answer session. The question and answer session will be limited only to questions relating to the proposals set forth in the Notice and Proxy Statement. We will not be providing a business update or answering any business or company performance related questions at the annual meeting as we will be releasing our results for the first quarter of fiscal 2022 the following day and holding an investor call to discuss the results at such time. If you wish to submit a question relating to the proposals set forth in the Notice and Proxy Statement, immediately before or during the meeting, log into the virtual meeting platform at *www.virtualshareholdermeeting.com/MTN2021*, type your question into the "Ask a Question" field, and click "Submit."

What is the difference between a stockholder of record and a "street name" holder?

If your shares of the Company's common stock are registered directly in your name with the Company's transfer agent, EQ Shareowner Services, then you are a stockholder of record.

If your shares are not held in your name, but rather are held through an intermediary, such as in an account at a brokerage firm or by a bank, trustee or other nominee, then you are the beneficial owner of shares held in "street name." However, as a beneficial owner, you have the right to direct your broker or other nominee regarding how to vote the shares held in your account.

Who is entitled to vote at or attend the annual meeting?

Holders of record and street name holders (subject to the requirements below) of our common stock and the Exchangeable Shares (as defined below) as of the close of business on October 12, 2021, which we refer to as the record date, are entitled to vote. On the record date, we had 40,449,022 shares of common stock outstanding and 33,794 Exchangeable Shares outstanding. Each share, including each Exchangeable Share, is entitled to one vote on each item being voted on at the annual meeting. You are entitled to attend the annual meeting only if you were a stockholder, joint holder or holder of Exchangeable Shares as of the record date or you hold a valid proxy for the annual meeting.

If you are a stockholder of record:

If you are a stockholder of record, you may vote at the virtual meeting or vote by proxy. Whether or not you plan to attend the annual meeting, we urge you to vote by proxy in advance of the annual meeting over the telephone or on the Internet as instructed in the Notice of Internet Availability of Proxy Materials to ensure your vote is counted.

If you are a street name holder:

If you are a street name holder, you may not vote your shares at the virtual annual meeting unless you request and obtain a valid proxy from your broker or other nominee and follow the instructions on how to attend the virtual meeting. If you want to attend the virtual annual meeting, but not vote at the meeting, you must also follow the instructions of your broker or other nominee on how to attend the virtual meeting. Whether or not you plan to attend the annual meeting, we urge you to vote by proxy or otherwise instruct your nominee how to vote on your behalf in advance of the annual meeting in accordance with the instructions provided by your bank, broker, trustee or other nominee.

How do I vote my shares?

If you are a stockholder of record of our common shares:

By Telephone or the Internet

Stockholders of record can vote their shares via telephone or the Internet as instructed in the Notice of Internet Availability of Proxy Materials. The telephone and Internet procedures are designed to authenticate a stockholder's identity, to allow stockholders to vote their shares and confirm that their instructions have been properly recorded.

The telephone and Internet voting facilities will close at 11:59 p.m., Eastern Time, on December 7, 2021.

By Mail

Stockholders who elect to vote by mail should request a paper proxy card by telephone or Internet and should complete, sign and date their proxy cards and mail them in the pre-addressed envelopes that accompany the delivery of paper proxy cards. Proxy cards submitted by mail must be received by the time of the meeting in order for your shares to be voted.

By Participating in the Virtual Annual Meeting

Stockholders of record who wish to vote electronically at the virtual annual meeting may visit *www.virtualshareholdermeeting.com/MTN2021*, log in using the 16-digit control number printed in the box marked by the arrow on your proxy card, click on the vote button on the screen and follow the instructions provided.

If you are a street name holder of our common shares:

By Telephone or the Internet

If your broker or other nominee provides for a means to submit your voting instructions by telephone or the Internet, you will be provided with directions on doing so by your broker or other nominee.

By Mail

Street name holders may vote by mail by requesting a paper voting instruction card according to the instructions contained in the materials received from your broker or other nominee.

By Participating in the Virtual Annual Meeting

Street name holders who wish to vote electronically at the virtual annual meeting may visit *www.virtualshareholdermeeting.com/MTN2021*, log in using the 16-digit control number printed in the box marked by the arrow on your proxy card, click on the vote button on the screen and follow the instructions provided.

If you are a holder of record of the Whistler Blackcomb exchangeable shares:

Holders of exchangeable shares, which we refer to as the "Exchangeable Shares," issued by Whistler Blackcomb Holdings, Inc. (formerly known as 1068877 B.C. Ltd.), a Canadian subsidiary of ours ("*Exchangeco*"), are receiving these proxy materials in accordance with the provisions of the Exchangeable Shares and the Voting and Exchange Trust Agreement (the "*Trust Agreement*"), dated as of October 16, 2016, among the Company, 1089881 B.C. Ltd., Exchangeco and Computershare Trust Company of Canada (the "*Trustee*"). The Exchangeable Shares are exchangeable for shares of the Company's common stock on a one-for-one basis.

In accordance with the Trust Agreement, holders of Exchangeable Shares are effectively provided with voting rights for each Exchangeable Share that are nearly equivalent to the voting rights applicable to a share of the Company's common stock, and holders are entitled to instruct the Trustee as to how to vote their Exchangeable Shares. The Trustee holds one share of the Company's preferred stock designated as the "Special Voting Share." The Special Voting Share entitles the Trustee to vote on matters in which holders of the Company's common stock are entitled to vote. The Special Voting Share is entitled to a number of votes equal to the number of Exchangeable Shares outstanding on the record date for determining holders of the Company's common stock entitled to vote and for which the Trustee has received voting instructions from the holders of such Exchangeable Shares. The Special Voting Share shall vote together with the holders of the Company's common stock as a single class.

In accordance with the terms of the Trust Agreement, the Company has undertaken to perform the obligations of the Trustee and has authorized Broadridge Financial Solutions, Inc. (*"Broadridge"*) to collect and receive directly the votes from the holders of the Exchangeable Shares on its behalf. Based upon the foregoing, holders of Exchangeable shares are entitled to cast up to 33,794 votes at the annual meeting. However, Broadridge will receive and tabulate each vote attached to the

Exchangeable Shares only on the basis of instructions received from the holders of record of the Exchangeable Shares. In the absence of instructions from a holder as to voting, Broadridge will not include the Exchangeable Shares held by such holder in the vote.

If you are a holder of record of Exchangeable Shares, you can vote your Exchangeable Shares:

By Telephone or the Internet

Holders of Exchangeable Shares of record can vote their shares via telephone or the Internet as instructed in the Notice of Internet Availability of Proxy Materials. The telephone and Internet procedures are designed to authenticate a stockholder's identity, to allow stockholders to vote their shares and confirm that their instructions have been properly recorded.

The telephone and Internet voting facilities will close at 11:59 p.m., Eastern Time, on December 7, 2021.

By Mail

Holders of Exchangeable Shares who elect to vote by mail should request a paper proxy card by telephone or Internet and should complete, sign and date their proxy cards and mail them in the pre-addressed envelopes that accompany the delivery of paper proxy cards. Proxy cards submitted by mail must be received by the time of the meeting in order for your Exchangeable Shares to be voted.

By Participating in the Virtual Annual Meeting

Holders of Exchangeable Shares who wish to vote electronically at the virtual annual meeting may visit *www.virtualshareholdermeeting.com/MTN2021*, log in using the 16-digit control number printed in the box marked by the arrow on your proxy card, click on the vote button on the screen and follow the instructions provided. You may also instruct Broadridge to give a proxy to a designated representative of the Company to exercise such voting rights.

Only holders of Exchangeable Shares whose names appear on the records of Exchangeco as the registered holders of Exchangeable Shares on the record date are entitled to exercise voting rights in respect of their Exchangeable Shares at the annual meeting. If on the record date your Exchangeable Shares were held not in your name, but rather in the name of a nominee, then you are the beneficial owner of Exchangeable Shares held in "street name" and these proxy materials, if you have received them, are being forwarded to you by that nominee. The nominee holding your account is considered to be the stockholder of record for purposes of voting your Exchangeable Shares. As a beneficial owner, you have the right to direct your nominee on how to vote your Exchangeable Shares in accordance with the instructions provided by your nominee.

Can I change my vote?

If you are a stockholder of record of common stock, you may change your vote at any time prior to the vote at the annual meeting by:

- providing timely delivery of a later-dated proxy (including by telephone or Internet vote);
- providing timely written notice of revocation to our Secretary at 390 Interlocken Crescent, Broomfield, Colorado 80021; or
- attending the virtual annual meeting and voting electronically.

To be timely, later dated proxy cards and written notices if revocation is submitted by mail, must be received by the time of the annual meeting. In order to change your vote by telephone or Internet, you must do so before the telephone and Internet voting facilities close at 11:59 p.m., Eastern Time, on December 7, 2021.

If you are a street name holder of common stock, you may change your vote by timely submitting new voting instructions to your broker or other nominee following the instructions they provided, or, if you have obtained a valid proxy from your broker or other nominee giving you the right to vote your shares, by attending the virtual meeting and voting electronically.

If you are a holder of Exchangeable Shares, you may revoke your voting instructions to Broadridge in accordance with the voting direction provided by Broadridge.

How many shares must be present or represented to conduct business at the annual meeting?

The quorum requirement for holding the annual meeting and transacting business is that holders of a majority of the issued and outstanding common stock that is entitled to vote must be present virtually or represented by proxy. Both abstentions and broker non-votes described below are counted for the purpose of determining the presence of a quorum. If there is no quorum, the holders of a majority of shares present at the virtual meeting or represented by proxy may adjourn the annual meeting to another date.

How are abstentions treated?

Abstentions are counted for purposes of determining whether a quorum is present. For purposes of determining whether the stockholders have approved a matter, abstentions are not treated as votes cast affirmatively or negatively, and therefore do not have any effect on the outcome of a matter to be voted on at the annual meeting that requires an affirmative vote of a majority of the votes cast by holders of our common stock present virtually or by proxy at the annual meeting. A "majority of votes cast" means the number of "FOR" votes exceeds the number of "AGAINST" votes.

What are the voting requirements?

Proposal 1—Election of Directors

In the election of directors named in this proxy statement, you may vote "FOR" one or more of the nominees or your vote may be "AGAINST" one or more of the nominees. Alternatively, you may vote "ABSTAIN" with respect to one or more nominees. You may not cumulate your votes for the election of directors. To be elected, each director nominee requires a majority of the votes cast for his or her election, which means that each director nominee must receive more votes cast "FOR" than "AGAINST" that director nominee. Abstentions are not treated as voting on this proposal. If stockholders do not elect a nominee who is already serving as a director, Delaware law provides that the director would continue to serve on the Board as a "holdover director," rather than causing a vacancy, until a successor is duly elected or until the director resigns. Under our Corporate Governance Guidelines and as permitted by our Bylaws, each director has submitted an advance, contingent resignation that the Board may accept if stockholders do not elect the director. In that situation, our Nominating & Governance Committee would make a recommendation to the Board about whether to accept or reject the resignation, or whether to take other action. The Board will promptly publicly disclose its decision regarding the director's resignation.

Proposal 2—Ratification of Selection of PricewaterhouseCoopers LLP

In the ratification of the selection of PricewaterhouseCoopers LLP as the Company's independent registered public accounting firm for the fiscal year ending July 31, 2022, you may vote "FOR," "AGAINST" or "ABSTAIN." This proposal requires the affirmative vote of a majority of those shares present virtually or represented by proxy, entitled to vote, and actually voting on the proposal at the annual meeting. Abstentions are not treated as voting on this proposal.

Proposal 3—Advisory Vote to Approve Executive Compensation

In the advisory vote to approve executive compensation, you may vote "FOR," "AGAINST" or "ABSTAIN." This proposal requires the affirmative vote of a majority of those shares present virtually or represented by proxy, entitled to vote, and actually voting on the proposal at the annual meeting. Abstentions are not treated as voting on this proposal. The vote is advisory, and therefore not binding on the Company, the Compensation Committee or the Board. However, the Compensation Committee will review the voting results and take them into consideration when making future decisions regarding executive compensation as it deems appropriate.

What are "broker non-votes"?

If you hold shares in street name through a broker and do not provide your broker with voting instructions, your shares may constitute "broker non-votes." Generally, broker non-votes occur on a matter when a broker is not permitted to vote on that matter without instructions from the beneficial owner and instructions are not given by the beneficial owner. In tabulating the voting result for any particular proposal, shares that constitute broker non-votes are considered present for the purpose of determining a quorum but are not considered entitled to vote or votes cast on that proposal. Thus, a broker non-vote will make a quorum more readily attainable, but, broker non-votes will not affect the outcome of any matter being voted on at the annual meeting, assuming that a quorum is obtained.

If your shares are held in street name and you do not instruct your broker on how to vote your shares, your brokerage firm, in its discretion, may either leave your shares unvoted or vote your shares on "routine" matters. The proposal to ratify the selection of our independent registered public accounting firm for the current fiscal year (Proposal 2) is considered a routine matter. Under the rules of the New York Stock Exchange, or the NYSE, the election of directors (Proposal 1) and the advisory vote to approve executive compensation (Proposal 3) are not considered routine matters and, consequently, without your voting instructions, your broker cannot vote your uninstructed shares on these proposals.

Who will serve as inspector of elections?

The inspector of elections will be a representative from Broadridge Financial Solutions, Inc.

Who will bear the cost of soliciting votes for the annual meeting?

The Company is soliciting your proxy, and we will bear the cost of soliciting proxies. In addition to the original solicitation of proxies, proxies may be solicited personally, by telephone or other means of communication, by our directors and employees. Directors and employees will not be paid any additional compensation for soliciting proxies.

We may reimburse brokers holding common stock in their names or in the names of their nominees for their expenses in sending proxy material to the beneficial owners of such common stock.

What does it mean if I receive more than one Notice of Internet Availability of Proxy Materials?

If you receive more than one Notice of Internet Availability of Proxy Materials, it means that you have multiple accounts at the transfer agent or with brokers or other nominees. Please vote all of your shares as described herein, or follow the instructions received from each broker or other nominee, to ensure that all of your shares are voted.

What if I submit a proxy but do not make specific choices?

If a proxy is voted by telephone or Internet, or is signed and returned by mail without choices specified, in the absence of contrary instructions, the shares of common stock represented by such proxy will be voted as recommended by the Board, and will be voted in the proxy holders' discretion as to other matters that may properly come before the annual meeting.

How can I find out the results of the voting at the annual meeting?

Preliminary voting results will be announced at the annual meeting. Final voting results will be reported in a Form 8-K, which will be filed with the SEC following the annual meeting.

Annual Meeting Materials

The Notice of Internet Availability of Proxy Materials, Notice of Annual Meeting, this proxy statement and the Annual Report have been made available to all stockholders and holders of Exchangeable Shares entitled to Notice of Internet Availability of Proxy Materials and entitled to vote at the annual meeting. The Annual Report is not incorporated into this Proxy Statement and is not considered proxy-soliciting material.

STOCKHOLDER PROPOSALS FOR 2022 ANNUAL MEETING

The deadline for stockholders to submit proposals pursuant to Rule 14a-8 of the Exchange Act for inclusion in the Company's proxy statement and proxy for the 2022 annual meeting of stockholders is June 27, 2022. Such proposals must be received at the Company's principal executive offices no later than such date.

If you wish to nominate a director or submit a proposal for consideration at the Company's 2022 annual meeting of stockholders that is not to be included in next year's proxy materials, your proposal or nomination must be submitted in writing to the Secretary of the Company not later than September 9, 2022 nor earlier than August 10, 2022. You are also advised to review our Bylaws, which contain additional requirements about advance notice of stockholder proposals and director nominations. Such notices must be in accordance with the procedures described in our Bylaws. You can obtain a copy of our Bylaws by writing the Secretary at the address shown on the cover of this proxy statement.

HOUSEHOLDING OF PROXY MATERIALS

The SEC has adopted rules that permit companies and intermediaries, such as brokers, to satisfy the delivery requirements for proxy statements and annual reports with respect to two or more stockholders sharing the same address by delivering a single proxy statement addressed to those stockholders. This process, which is commonly referred to as "householding," potentially means extra convenience for stockholders and cost savings for companies.

This year, a number of brokers with account holders who are Company stockholders may be "householding" our proxy materials to the extent such stockholders have given their prior express or implied consent in accordance with SEC rules. A single Notice of Internet Availability of Proxy Materials, proxy statement and Annual Report (if you requested one) will be delivered to multiple stockholders sharing an address unless contrary instructions have been received from the affected stockholders. Once you have received notice from your broker that they will be "householding" communications to your address, "householding" will continue until you are notified otherwise or until you revoke your consent. If, at any time, you no longer wish to participate in householding and would prefer to receive a separate Notice of Internet Availability of Proxy Materials, proxy statement and Annual Report, please notify your broker to discontinue householding and direct your written request to receive a separate Notice of Internet Availability of Proxy Materials, proxy statement and Annual Report to the

Company at: Vail Resorts, Inc., Attention: Investor Relations, 390 Interlocken Crescent, Broomfield, Colorado, 80021, or by calling (303) 404-1800. Stockholders who currently receive multiple copies of the Notice of Internet Availability of Proxy Materials, proxy statement and Annual Report at their address and would like to request householding of their communications should contact their broker.

OTHER MATTERS

At the date of this proxy statement, the Board has no knowledge of any business other than that described herein which will be presented for consideration at the annual meeting. In the event any other business is presented at the annual meeting, the persons named in the enclosed proxy will vote such proxy thereon in accordance with their judgment in the best interests of the Company.

Daviel T.S.

David T. Shapiro Executive Vice President, General Counsel & Secretary

October 25, 2021

A copy of the Company's Annual Report on Form 10-K for the fiscal year ended July 31, 2021 is available without charge upon written request to: Secretary, Vail Resorts, Inc., 390 Interlocken Crescent, Broomfield, Colorado 80021.

UNITED STATES SECURITIES AND EXCHANGE COMMISSION

WASHINGTON, D.C. 20549

FORM 10-K

ANNUAL REPORT PURSUANT TO SECTION 13 OR 15(d) OF THE SECURITIES EXCHANGE ACT OF X 1934

For the fiscal year ended July 31, 2021

or

TRANSITION REPORT PURSUANT TO SECTION 13 OR 15(d) OF THE SECURITIES EXCHANGE ACT **OF 1934**

For the transition period from to

Commission File Number: 001-09614

VAILRESORTS

EXPERIENCE OF A LIFETIME[™]

Vail Resorts, Inc.

(Exact name of registrant as specified in its charter)

Delaware

(State or other jurisdiction of incorporation or organization)

390 Interlocken Crescent Broomfield, Colorado

(Address of principal executive offices)

(303) 404-1800

(Registrant's telephone number, including area code)

Securities registered pursuant to Section 12(b) of the Act:

Title of each class	Trading Symbol	Name of each exchange on which registered
Common Stock, \$0.01 par value	MTN	New York Stock Exchange

Securities registered pursuant to Section 12(g) of the Act:

None

(Title of class)

Indicate by check mark if the registrant is a well-known seasoned issuer, as defined in Rule 405 of the Securities Act. 🗷 Yes 🗆 No

Indicate by check mark if the registrant is not required to file reports pursuant to Section 13 or Section 15(d) of the Act. 🗆 Yes 🗷 No

80021

(Zip Code)

51-0291762

(I.R.S. Employer Identification No.)

Indicate by check mark whether the registrant (1) has filed all reports required to be filed by Section 13 or 15(d) of the Securities Exchange Act of 1934 during the preceding 12 months (or for such shorter period that the registrant was required to file such reports) and (2) has been subject to such filing requirements for the past 90 days. In Yes \Box No

Indicate by check mark whether the registrant has submitted electronically every Interactive Data File required to be submitted pursuant to Rule 405 of Regulation S-T (§ 232.405 of this chapter) during the preceding 12 months (or for such shorter period that the registrant was required to submit such files).

🗷 Yes 🗆 No

Indicate by check mark whether the registrant is a large accelerated filer, an accelerated filer, a non-accelerated filer, a smaller reporting company, or an emerging growth company. See the definitions of "large accelerated filer," "accelerated filer," "smaller reporting company," and "emerging growth company" in Rule 12b-2 of the Exchange Act.

Large accelerated filer	X	Accelerated filer	
Non-accelerated filer		Smaller reporting company	
		Emerging growth company	

If an emerging growth company, indicate by check mark if the registrant has elected not to use the extended transition period for complying with any new or revised financial accounting standards provided pursuant to Section 13(a) of the Exchange Act. \Box

Indicate by check mark whether the registrant has filed a report on and attestation to its management's assessment of the effectiveness of its internal control over financial reporting under Section 404(b) of the Sarbanes-Oxley Act (15 U.S.C. 7262(b)) by the registered public accounting firm that prepared or issued its audit report. \blacksquare

Indicate by check mark whether the registrant is a shell company (as defined in Rule 12b-2 of the Act). \Box Yes X No

The aggregate market value of the voting and non-voting common equity held by non-affiliates of the registrant, based on the closing price of \$265.96 per share as reported on the New York Stock Exchange Composite Tape on January 29, 2021 (the last business day of the registrant's most recently completed second fiscal quarter) was \$10,590,723,478.

As of September 20, 2021, 40,391,129 shares of the registrant's common stock were outstanding.

DOCUMENTS INCORPORATED BY REFERENCE

Portions of the registrant's definitive Proxy Statement for its 2021 Annual Meeting of Stockholders to be filed with the Securities and Exchange Commission within 120 days of July 31, 2021 are incorporated by reference herein into Part III, Items 10 through 14, of this Annual Report.

Table of Contents

	PART I	
Item 1.	Business	4
Item 1A.	Risk Factors	20
Item 1B.	Unresolved Staff Comments	33
Item 2.	Properties	33
Item 3.	Legal Proceedings	36
Item 4.	Mine Safety Disclosures	36
	PART II	
Item 5.	Market for Registrant's Common Equity, Related Stockholder Matters and Issuer Purchases of Equity Securities	37
Item 6.	Selected Financial Data	38
Item 7.	Management's Discussion and Analysis of Financial Condition and Results of Operations	41
Item 7A.	Quantitative and Qualitative Disclosures About Market Risk	64
Item 8.	Financial Statements and Supplementary Data	66
Item 9.	Changes in and Disagreements With Accountants on Accounting and Financial Disclosure	111
Item 9A.	Controls and Procedures	111
Item 9B.	Other Information	112
	PART III	
Item 10.	Directors, Executive Officers and Corporate Governance	112
Item 11.	Executive Compensation	112
Item 12.	Security Ownership of Certain Beneficial Owners and Management and Related Stockholder Matters	112
Item 13.	Certain Relationships and Related Transactions, and Director Independence	112
Item 14.	Principal Accounting Fees and Services	113
	PART IV	
Item 15.	Exhibits, Financial Statement Schedules	113
Item 16.	Form 10-K Summary	116

FORWARD-LOOKING STATEMENTS

Except for any historical information contained herein, the matters discussed or incorporated by reference in this Annual Report on Form 10-K (this "Form 10-K") contain certain forward-looking statements within the meaning of the federal securities laws. These statements relate to analyses and other information, available as of the date hereof which are based on forecasts of future results and estimates of amounts not yet determinable. These statements also relate to our contemplated future prospects, developments and business strategies.

These forward-looking statements are identified by their use of terms and phrases such as "anticipate," "believe," "could," "estimate," "expect," "intend," "may," "plan," "predict," "project," "will" and similar terms and phrases, including references to assumptions. Although we believe that our plans, intentions and expectations reflected in or suggested by such forward-looking statements are reasonable, we cannot assure you that such plans, intentions or expectations will be achieved. Important factors that could cause actual results to differ materially from our forward-looking statements include, but are not limited to:

- the ultimate duration of COVID-19 and its short-term and long-term impacts on consumer behaviors, the economy generally, and our business and results of operations, including the ultimate amount of refunds that we would be required to refund to our pass product holders for qualifying circumstances under our Epic Coverage program;
- the willingness of our guests to travel due to terrorism, the uncertainty of military conflicts or outbreaks of contagious diseases (such as the ongoing COVID-19 pandemic), and the cost and availability of travel options and changing consumer preferences or willingness to travel;
- prolonged weakness in general economic conditions, including adverse effects on the overall travel and leisure related industries;
- *unfavorable weather conditions or the impact of natural disasters;*
- risks related to interruptions or disruptions of our information technology systems, data security or cyberattacks;
- risks related to our reliance on information technology, including our failure to maintain the integrity of our customer or employee data and our ability to adapt to technological developments or industry trends;
- the seasonality of our business combined with adverse events that may occur during our peak operating periods;
- competition in our mountain and lodging businesses or with other recreational and leisure activities;
- the high fixed cost structure of our business;
- *our ability to fund resort capital expenditures;*
- risks related to a disruption in our water supply that would impact our snowmaking capabilities and operations;
- our reliance on government permits or approvals for our use of public land or to make operational and capital improvements;
- risks related to federal, state, local and foreign government laws, rules and regulations;
- risks related to changes in security and privacy laws and regulations which could increase our operating costs and adversely affect our ability to market our products, properties and services effectively;
- risks related to our workforce, including increased labor costs, loss of key personnel and our ability to hire and retain a sufficient seasonal workforce;
- *a deterioration in the quality or reputation of our brands, including our ability to protect our intellectual property and the risk of accidents at our mountain resorts;*
- our ability to successfully integrate acquired businesses, or that acquired businesses may fail to perform in accordance with expectations;
- risks associated with international operations;
- *fluctuations in foreign currency exchange rates where the Company has foreign currency exposure, primarily the Canadian and Australian dollars, as compared to the U.S. dollar;*
- changes in tax laws, regulations or interpretations, or adverse determinations by taxing authorities;
- risks related to our indebtedness and our ability to satisfy our debt service requirements under our outstanding debt including our unsecured senior notes, which could reduce our ability to use our cash flow to fund our operations, capital expenditures, future business opportunities and other purposes;
- a materially adverse change in our financial condition;
- adverse consequences of current or future legal claims;
- changes in accounting judgments and estimates, accounting principles, policies or guidelines; and
- other risks and uncertainties included under Part I, Item 1A. "Risk Factors" in this document.

All forward-looking statements attributable to us or any persons acting on our behalf are expressly qualified in their entirety by these cautionary statements.

If one or more of these risks or uncertainties materialize, or if underlying assumptions prove incorrect, our actual results may vary materially from those expected, estimated or projected. Given these uncertainties, users of the information included or incorporated by reference in this Form 10-K, including investors and prospective investors, are cautioned not to place undue reliance on such forward-looking statements. Actual results may differ materially from those suggested by the forward-looking statements that we make for a number of reasons including those described above and in Part I, Item 1A. "Risk Factors" of this Form 10-K. All forward-looking statements are made only as of the date hereof. Except as may be required by law, we do not intend to update these forward-looking statements, even if new information, future events or other circumstances have made them incorrect or misleading.

ITEM 1. BUSINESS

General

Vail Resorts, Inc., together with its subsidiaries, is referred to throughout this document as "we," "us," "our" or the "Company."

Vail Resorts, Inc., a Delaware corporation, was organized as a holding company in 1997 and operates through various subsidiaries. Our operations are grouped into three business segments: Mountain, Lodging and Real Estate, which represented approximately 89%, 11% and 0%, respectively, of our net revenue for our fiscal year ended July 31, 2021 ("Fiscal 2021").

As of July 31, 2021, our Mountain segment operates thirty-seven world-class destination mountain resorts and regional ski areas (collectively, our "Resorts"). Additionally, the Mountain segment includes ancillary services, primarily including ski school, dining and retail/rental operations.

In the Lodging segment, we own and/or manage a collection of luxury hotels and condominiums under our RockResorts brand; other strategic lodging properties and a large number of condominiums located in proximity to our North American mountain resorts; National Park Service ("NPS") concessionaire properties including the Grand Teton Lodge Company ("GTLC"), which operates destination resorts in Grand Teton National Park; a Colorado resort ground transportation company and mountain resort golf courses.

We refer to "Resort" as the combination of the Mountain and Lodging segments. Our Real Estate segment owns, develops and sells real estate in and around our resort communities.

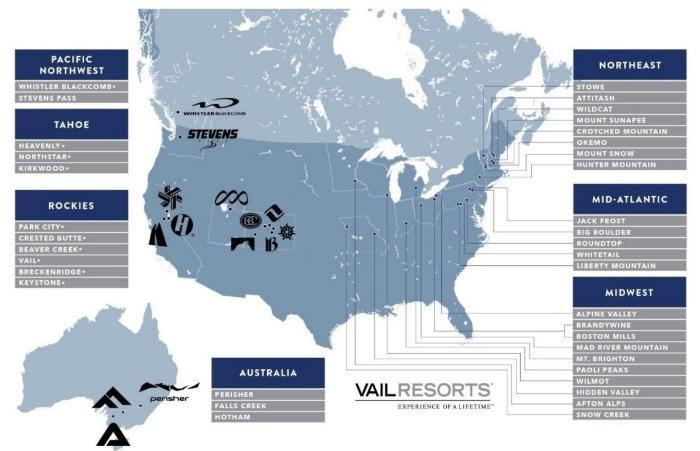
For financial information and other information about the Company's segments and geographic areas, see Item 7. "Management's Discussion and Analysis of Financial Condition and Results of Operations" and Item 8. "Financial Statements and Supplementary Data."

COVID-19 Impact

The ongoing impacts of COVID-19 resulted in reduced visitation and decreased spending for the 2020/2021 North American ski season compared to the prior year through March 14, 2021, the date that we closed our Resorts early for the 2019/2020 North American ski season due to the outbreak of COVID-19. These declines were primarily driven by reduced demand for out-of-state and international ("Destination") visitation at our western resorts and COVID-19 related capacity limitations. However, Destination visitation improved as the season progressed. Whistler Blackcomb's performance was negatively impacted due to the continued closure of the Canadian border to international guests, including guests from the U.S., and was further impacted by the resort closing earlier than expected on March 30, 2021 following a provincial health order issued by the government of British Columbia. Two of our Australian ski areas, Mount Hotham and Falls Creek, opened for their 2020 winter season on July 6, 2020, but we decided to close them four days later due to a "stay at home" order put in place by the Victorian government and specifically for the Melbourne metropolitan area, which represents the majority of visitors for Mount Hotham and Falls Creek, as a result of a reemergence of COVID-19 in the region. Our Australian ski areas were also impacted by "stay at home" orders and periodic resort closures during their 2021 ski seasons. The COVID-19 pandemic had a significant adverse impact on our results of operations for Fiscal 2021, and may continue to have a material, negative impact on our resorts for the fiscal 2022".

Mountain Segment

In the Mountain segment, the Company operates the following 37 destination mountain resorts and regional ski areas, including five resorts within the top ten most visited resorts in the United States for the 2020/2021 North American ski season:



*Denotes a destination mountain resort, which generally receives a meaningful portion of skier visits from long-distance travelers, as opposed to our regional ski areas, which tend to generate skier visits predominantly from their respective local markets.

Our Mountain segment derives revenue through the sale of lift tickets, including pass products, as well as a comprehensive offering of amenities available to guests, including ski and snowboard lessons, equipment rentals and retail merchandise sales, a variety of dining venues, private club operations and other winter and summer recreational activities. In addition to providing extensive guest amenities, we also lease some of our owned and leased commercial space to third party operators to add unique restaurants and retail stores to the mix of amenities at the base of our resorts.

Many of our destination mountain resorts are year-round mountain resorts that provide a comprehensive resort experience to a diverse clientele with an attractive demographic profile. We offer a broad complement of winter and summer recreational activities, including skiing, snowboarding, snowshoeing, snowtubing, sightseeing, mountain biking, guided hiking, zip lines, challenge ropes courses, alpine slides, mountain coasters, children's activities and other recreational activities. Collectively, our Resorts are located in close proximity to population centers totaling over 100 million people.

Destination Mountain Resorts

Rocky Mountains (Colorado and Utah Resorts)

- Breckenridge Ski Resort ("Breckenridge") the most visited mountain resort in the United States ("U.S.") for the 2020/2021 ski season with five interconnected peaks offering an expansive variety of terrain for every skill level, including access to above tree line intermediate and expert terrain, and progressive and award-winning terrain parks.
- Vail Mountain Resort ("Vail Mountain") the second most visited mountain resort in the U.S. for the 2020/2021 ski season. Vail Mountain offers some of the most expansive and varied terrain in North America with approximately 5,300 skiable acres including seven world renowned back bowls and the resort's rustic Blue Sky Basin.

- Park City Resort ("Park City") the third most visited mountain resort in the U.S. for the 2020/2021 ski season and the largest by acreage in the U.S. Park City offers 7,300 acres of skiable terrain for every type of skier and snowboarder and offers guests an outstanding ski experience with fine dining, ski school, retail and lodging.
- Keystone Resort ("Keystone") the fourth most visited mountain resort in the U.S. for the 2020/2021 ski season and home to the highly renowned A51 Terrain Park, as well as the largest area of night skiing in Colorado. Keystone also offers guests a unique skiing opportunity through guided snow cat ski tours accessing five bowls. Keystone is a premier destination for families with its "Kidtopia" program focused on providing activities for kids on and off the mountain.
- Beaver Creek Resort ("Beaver Creek") the tenth most visited mountain resort in the U.S. for the 2020/2021 ski season. Beaver Creek is a European-style resort with multiple villages and also includes a world renowned children's ski school program focused on providing a first-class experience with unique amenities such as a dedicated children's gondola.
- Crested Butte Mountain Resort ("Crested Butte") located in southwest Colorado and includes over 1,500 skiable acres and over 3,000 feet of vertical drop. Crested Butte is known for its historic town, iconic mountain peaks and legendary skiing and riding terrain.

Pacific Northwest (British Columbia, Canada)

• Whistler Blackcomb ("Whistler Blackcomb") - located in the Coast Mountains of British Columbia, Canada, approximately 85 miles from the Vancouver International Airport, Whistler Blackcomb is the largest year-round mountain resort in North America, with two mountains connected by the PEAK 2 PEAK gondola, which combined offer over 200 marked runs, over 8,000 acres of terrain, 14 alpine bowls, three glaciers and one of the longest ski seasons in North America. In the summer Whistler Blackcomb offers a variety of activities, including hiking trails, a bike park and sightseeing. Whistler Blackcomb is a popular destination for international visitors and was home to the 2010 Winter Olympics.

Lake Tahoe Resorts

- Heavenly Mountain Resort ("Heavenly") located near the South Shore of Lake Tahoe with over 4,800 skiable acres, Heavenly straddles the border of California and Nevada and offers unique and spectacular views of Lake Tahoe. Heavenly offers great nightlife, including its proximity to several casinos.
- Northstar Resort ("Northstar") located near the North Shore of Lake Tahoe, Northstar is the premier luxury mountain resort destination near Lake Tahoe which offers premium lodging, a vibrant base area and over 3,000 skiable acres. Northstar's village features high-end shops and restaurants, a conference center and a 9,000 square-foot skating rink.
- Kirkwood Mountain Resort ("Kirkwood") located about 35 miles southwest of South Lake Tahoe, offering a unique location atop the Sierra Crest, Kirkwood is recognized for offering some of the best high alpine advanced terrain in North America with 2,000 feet of vertical drop and over 2,300 acres of terrain.

Regional Ski Areas

Our ski resort network allows us to connect guests with drive-to access and destination resort access on a single pass product. Building a presence near major metropolitan areas with large populations enables us to drive advance commitment pass product sales among a broad array of guests.

<u>Northeast</u>

We own and operate eight regional ski areas in the Northeast that we believe provide a compelling regional and local connection to guests within driving distance from the New York, Boston and the greater New England markets. Stowe is the premier, high-end regional ski area in the Northeast offering outstanding skiing and an exceptional base area experience. Okemo and Mount Snow are compelling regional destinations serving guests in the New York metropolitan area and throughout New England. Hunter Mountain is a day-trip ski area primarily serving the New York metropolitan area. Additionally, we own four ski areas in New Hampshire serving guests throughout New England.

Mid-Atlantic (Pennsylvania)

We own and operate five ski areas in the Mid-Atlantic region serving guests in Philadelphia, Southern New Jersey, Baltimore and Washington D.C. Our presence in the region allows us to offer compelling local options and easy overnight weekend and holiday trips to our premium Northeast regional ski areas, which are within driving distance from these markets.

<u>Midwest</u>

We own and operate ten ski areas in the Midwest that draw guests from Chicago, Detroit, Minneapolis, St. Louis, Indianapolis, Cleveland, Columbus, Kansas City and Louisville. Located within close proximity to major metropolitan markets, these ski areas provide beginners with easy access to beginner ski programs and offer night skiing for young adults and families. Additionally, the proximity of these ski areas allows for regular usage by avid skiers.

Pacific Northwest (U.S.)

Stevens Pass Resort ("Stevens Pass') - acquired in August 2018, Stevens Pass is located less than 85 miles from Seattle and sits on the crest of Washington State's Cascade Range. Stevens Pass offers terrain for all levels across 1,125 acres of skiable terrain.

<u>Australia</u>

Australia is an important market for both domestic skiing during the Australian winter and as a source of international visitation to the Northern Hemisphere in the Australian off-season, with typically over one million estimated Australian skier visits annually to North America, Europe and Japan. We own three of the five largest ski areas in Australia, which we serve with the Epic Australia Pass, an Australian dollar denominated pass product marketed specifically to Australian guests. Perisher, located in New South Wales, is the largest ski resort in Australia and targets guests in the Sydney metropolitan area and the broader New South Wales market, while Falls Creek and Mount Hotham are two of the largest ski areas in Victoria and target guests in the Melbourne metropolitan area and the broader Victoria market.

Ski Industry/Competition

There are approximately 745 ski areas in North America with approximately 460 in the U.S., ranging from small ski area operations that service day skiers to large resorts that attract both day skiers and destination resort guests looking for a comprehensive vacation experience. During the 2020/2021 North American ski season, combined skier visits for all ski areas in North America were approximately 74.5 million, which was lower than historical levels due to the ongoing impacts of COVID-19, particularly with regard to Destination visitation. During the 2018/2019 North American ski season (the ski season immediately prior to the outbreak of COVID-19), combined skier visits for all ski areas in North America were approximately 79.7 million. Our North American Resorts had approximately 13.9 million skier visits during the 2020/2021 ski season, representing approximately 18.7% of North American skier visits.

There is limited opportunity for development of new destination ski resorts due to the limited private lands on which ski areas can be built, the difficulty in obtaining the appropriate governmental approvals to build on public lands and the significant capital needed to construct the necessary infrastructure. As such, there have been virtually no new destination ski resorts in North America for over 40 years, which has allowed and should continue to allow the best-positioned destination resorts to benefit from future industry growth. Our resorts compete with other major destination mountain resorts, including, among others, Aspen Snowmass, Copper Mountain, Mammoth, Deer Valley, Snowbird, Squaw Valley USA, Killington, Sierra at Tahoe, Steamboat, Jackson Hole and Winter Park, as well as other ski areas in Colorado, California, Nevada, Utah, the Pacific Northwest, the Northeast, Southwest and British Columbia, Canada, and other destination ski areas worldwide as well as non-ski related vacation options and destinations. Additionally, our pass products compete with other multi-resort frequency and pass products in North America, including the IKON Pass, the Mountain Collective Pass and various regional and local pass products.

The ski industry statistics stated in this section have been derived primarily from data published by Colorado Ski Country USA, Canadian Ski Council, Kottke National End of Season Surveys as well as other industry publications.

Our Competitive Strengths

Our premier resorts and business model differentiate our Company from the rest of the ski industry. We own and operate some of the most iconic, branded destination mountain resorts in geographically diverse and important ski destinations in Colorado, Utah, Lake Tahoe and the Pacific Northwest, including British Columbia, Canada. These resorts are complemented by regional ski areas in the Northeast, Pacific Northwest, Midwest and Mid-Atlantic regions, which are strategically positioned near key U.S. population centers, as well as three ski areas in Australia. Through our data-driven marketing analytics and personalized marketing capabilities, we target increased penetration of ski pass products, providing our guests with a strong value proposition in return for guests committing to ski at our resorts prior to, or very early into the ski season, which we believe attracts more guests to our resorts. We believe we invest in more capital improvements than our competitors and we create synergies by operating multiple resorts, which enhances our profitability by enabling customers to access our network of resorts with our pass products. Many of our destination mountain resorts located in the U.S. typically rank in the most visited ski

resorts in the U.S. (five of the top ten for the 2020/2021 U.S. ski season), and most of our destination mountain resorts consistently rank in the top ranked ski resorts in North America according to industry surveys, which we attribute to our ability to provide a high-quality experience.

We believe the following factors contribute directly to each Resort's success:

Exceptional Mountain Experience

• World-Class Mountain Resorts and Integrated Base Resort Areas

Our mountain resorts offer a multitude of skiing and snowboarding experiences for the beginner, intermediate, advanced and expert levels. Each mountain resort is fully integrated into expansive resort base areas offering a broad array of lodging, dining, retail, nightlife and other amenities, some of which we own or manage, to our guests.

Snow Conditions

Our Resorts in the Rocky Mountain region of Colorado and Utah, the Sierra Nevada Mountains in Lake Tahoe and the Coast Mountains in British Columbia, Canada receive average annual snowfall between 20 and 39 feet. Even in these areas which receive abundant snowfall, we have invested in significant snowmaking systems that help provide a more consistent experience, especially in the early season. During Fiscal 2020, we completed significant investments in our snowmaking systems in Colorado that transformed the early-season terrain experience at Vail, Keystone and Beaver Creek. Our other ski areas receive less snowfall than our western North American mountain resorts, but we have invested in snowmaking operations at these resorts in order to provide a consistent experience for our guests. Additionally, we provide several hundred acres of groomed terrain at each of our mountain resorts with extensive fleets of snow grooming equipment.

• Lift Service

We systematically upgrade our lifts and put in new lifts to increase uphill capacity and streamline skier traffic to maximize the guest experience. Discretionary expenditures expected for calendar year 2021 include, among other projects, several investments which were previously deferred from calendar year 2020 as a result of COVID-19, including:

- the 250-acre lift-served terrain expansion in the McCoy Park area of Beaver Creek;
- a new four-person high speed lift to serve Peak 7 at Breckenridge;
- replacing the four-person Peru lift at Keystone with a six-person high speed chairlift;
- replacing the Peachtree lift at Crested Butte with a new three-person fixed-grip lift; and
- an upgrade of the four-person Quantum lift at Okemo with a six-person high speed chairlift, relocating the existing four-person Quantum lift to replace the Green Ridge three-person fixed-grip chairlift.

In the past several years, we have installed or upgraded several high speed chairlifts and gondolas across our mountain resorts, including:

- upgrading the Daisy and Brooks fixed-grip lifts at Stevens Pass to four-person high-speed lifts;
- upgrading the Teocalli fixed-grip lift at Crested Butte to a four-person high-speed lift;
- installing a new four-person lift at Park City, Over and Out;
- replacing the Leichardt T-bar lift at Perisher with a new four-person lift;
- installing a new 10-person gondola running from the base to the top of Blackcomb Mountain, replacing the Wizard and Solar four person chairs with a single state-of-the-art gondola;
- upgrading the four-person Emerald express lift to a high speed six-person lift on Whistler Mountain;
- upgrading the three-person fixed grip Catskinner lift to a four-person high speed lift at Blackcomb Mountain;
- upgrading the fixed-grip High Meadow lift to a four-person high speed lift at the Canyons area of Park City; and
- replacing the Galaxy two-person lift with a three-person lift at Heavenly.
- Terrain Parks

We are committed to leading the industry in terrain park design, education and events for the growing segment of freestyle skiers and snowboarders. Each of our destination mountain resorts has multiple terrain parks that include

progressively-challenging features. These park structures, coupled with freestyle ski school programs, promote systematic learning from basic to professional skills.

Extraordinary Service and Amenities

• Commitment to the Guest Experience

Our focus is to provide quality service at every touch point of the guest journey. Prior to arrival at our mountain resorts, guests can receive personal assistance through our full-service, central reservations group and through our comprehensive websites to book desired lodging accommodations, lift tickets and pass products, ski school lessons, equipment rentals, activities and other resort services. Upon arrival, our resort staff serve as ambassadors to engage guests, answer questions and create a customer-focused environment. We offer EpicMix, an online and mobile application that, through radio frequency technology, captures a guest's activity on the mountain (e.g. number of ski days, vertical feet skied and chairlift activity); allows a guest to share his or her experience, photos and accomplishments with family and friends on social networks; allows guests to access real time lift line wait times; and allows our ski school instructors to certify the attainment of certain skills and ski levels. We also offer the world's first digital mountain assistant ("EMMA"), which uses artificial intelligence and natural language processing to offer information on everything from grooming, lift line wait times and parking, in addition to recommendations on rentals, lessons and dining options. We have also invested in lift ticket express fulfillment through new mobile technology by allowing lift ticket purchasers that buy online to bypass the ticket window. Additionally, we are focused on improving the guest ski/snowboard rental experience by eliminating the need for a guest to wait in several lines with the recent introduction of a new "pod" concept in several of our high-volume locations.

We also solicit guest feedback through a variety of surveys and results, which are used to ensure high levels of customer satisfaction, understand trends and develop future resort programs and amenities. We then utilize this guest feedback to help us focus our capital spending and operational efforts to the areas of the greatest need.

• Season Pass & Epic Day Pass Products

We offer a variety of pass products, primarily season pass and Epic Day Pass products, for all of our Resorts that are marketed towards both Destination guests as well as in-state and local ("Local") guests. These pass products are available for purchase prior to the start of the ski season, offering our guests a better value in exchange for their commitment to ski at our Resorts before the season begins. For the 2020/2021 North American ski season, we reduced the prices of our entire portfolio of pass products by 20%. Our pass program drives strong customer loyalty and mitigates exposure to more weather sensitive guests, leading to greater revenue stability and allowing us to capture valuable guest data. Additionally, our pass product customers typically ski more days each season than those guests who do not buy pass products, which leads to additional ancillary spending. In addition, our pass products attract new guests to our Resorts. Our pass products generated approximately 61% of our total lift revenue for Fiscal 2021, which includes the impact of approximately \$120.9 million of pass product revenue which was deferred from Fiscal 2020 and recognized primarily in Fiscal 2021 as a result of pass credits that we offered to 2019/2020 pass holders who renewed for the 2020/2021 ski season. Sales of pass products are a key component of our overall Mountain segment revenue and help create strong synergies among our Resorts. Our pass products range from providing access for a certain number of days to one or a combination of our Resorts to our Epic Pass, which provides unrestricted and unlimited access to all of our Resorts. The Epic Day Pass is a customizable one to seven day pass product purchased in advance of the season, for those skiers and riders who expect to ski a certain number of days during the season, and which is available in two tiers of resort offerings. All of our various pass product options can be found on our consumer website www.snow.com. Information on our websites does not constitute part of this document.

As part of our continued strategy to drive pass product sales and create a stronger connection between key skier markets and our iconic destination mountain resorts, we have continued to expand our portfolio of properties in recent years. In September 2019, we acquired Peak Resorts, Inc., which added 17 regional ski areas strategically located near key U.S. population centers in the Northeast, Mid-Atlantic and Midwest regions. In April 2019, we acquired Falls Creek and Hotham, located in Victoria, Australia, expanding our portfolio of Australian ski resorts to complement Perisher, which we acquired in June 2015. Stevens Pass in Washington State (acquired in August 2018) is located 85 miles from Seattle and 250 miles from Whistler Blackcomb, a world-renowned international skiing destination which typically receives more than two million skier visits each year. We have also made strategic acquisitions of mountain resorts located in the Northeast U.S. recently, including Okemo in Vermont (acquired in September 2018) and Mount Sunapee in New Hampshire (both acquired in September 2018). These ski areas are premier, high-end ski destinations for skiers and snowboarders on the East Coast, which draw visitors from New York City, Boston and the broader Northeast skier population. Additionally, we enter into strategic long-term season pass alliance agreements with third-

party mountain resorts including Telluride Ski Resort in Colorado, Sun Valley Resort in Idaho, Snowbasin Resort in Utah, Hakuba Valley and Rusutsu Resort in Japan, Resorts of the Canadian Rockies in Canada, Les 3 Vallées in France, 4 Vallées in Switzerland, Skirama Dolomiti in Italy and Ski Arlberg in Austria, which further increases the value proposition of our pass products.

For the 2020/2021 North American ski season, we introduced Epic Mountain Rewards, a program which provides pass product holders a discount of 20% off on-mountain food and beverage, lodging, group ski school lessons, equipment rentals and more at our North American owned and operated Resorts. Epic Mountain Rewards is available for everyone who purchases an Epic Pass, Epic Local Pass, Epic Day Pass, Epic Military Pass and most of our other pass products, regardless of whether guests plan to ski one day or every day of the season. Additionally, in April 2020 we introduced Epic Coverage, which is included with the purchase of all pass products for no additional charge. Epic Coverage provides refunds in the event of certain resort closures and certain travel restrictions (e.g. for COVID-19), giving pass holders a refund for any portion of the season that is lost due to qualifying circumstances. Additionally, Epic Coverage provides a refund for qualifying personal circumstances that were historically covered by our legacy pass insurance program, including eligible injuries, job losses and many other personal events.

• Premier Ski Schools

Our mountain resorts are home to some of the highest quality and most widely recognized ski schools in the industry. Through a combination of outstanding training and abundant work opportunities, our ski schools have become home to many of the most experienced and credentialed professionals in the business. We complement our instructor staff with state-of-the-art facilities and extensive learning terrain, all with a keen attention to guest needs. We offer a wide variety of adult and child group and private lesson options with a goal of creating lifelong skiers and riders and showcasing to our guests all the terrain our resorts have to offer.

Dining

Our Resorts provide a variety of quality on-mountain and base village dining venues, ranging from top-rated fine dining restaurants to trailside express food service outlets. For the 2020/2021 ski season, we operated approximately 260 dining venues at our Resorts, which were impacted by restrictions and limitations as a result of the impacts of COVID-19 and to ensure the safety of our guests and employees, including limited food options at quick-service restaurants, spacing of tables in seating areas to allow for physical distancing, and maintaining as much outdoor seating as possible.

• Retail/Rental

We have approximately 325 retail/rental locations specializing in sporting goods including ski, snowboard and cycling equipment. In addition to providing a major retail/rental presence at each of our Resorts, we also have retail/rental locations throughout the Colorado Front Range, the San Francisco Bay Area, Salt Lake City and Minneapolis. Many of our retail/rental locations near key population centers also offer prime venues for selling our pass products.

On-Mountain Activities

We are a ski industry leader in providing comprehensive destination vacation experiences, including on-mountain activities designed to appeal to a broad range of interests. During a normal winter season, in addition to our exceptional ski experiences, guests can choose from a variety of non-ski related activities such as snowtubing, snowshoeing, guided snowmobile and scenic snow cat tours, backcountry expeditions, horse-drawn sleigh rides and high altitude dining, although some of these activities were restricted or limited for the most recent winter season to ensure the safety of our guests and employees as a result of COVID-19. During a normal summer season, our mountain resorts offer non-ski related recreational activities and provide guests with a wide array of options including scenic chairlift and gondola rides, mountain biking, horseback riding, guided hiking, 4x4 Jeep tours, and our Epic Discovery program at Vail Mountain, Heavenly and Breckenridge, although some of these activities were restricted or limited for both the 2020 and 2021 summer seasons to ensure the safety of our guests as a result of COVID-19. The Epic Discovery program encourages "learn through play" by featuring extensive environmental educational elements interspersed between numerous activities, consisting of zip lines, children's activities, challenge ropes courses, tubing, mountain excursions, an alpine slide and alpine coasters.

• Lodging and Real Estate

High quality lodging options are an integral part of providing a complete resort experience. Our owned and managed hotels and resorts proximate to our mountain resorts, including six RockResorts branded properties and a significant inventory of managed condominium units, provide numerous accommodation options for our mountain resort guests. Our recent real estate efforts have primarily focused on the potential to expand our destination bed base and upgrade our resorts through the sale of land parcels to third-party developers, which in turn provides opportunity for the development of condominiums, luxury hotels, parking and commercial space for restaurants and retail shops. Our Lodging and Real Estate segments have and continue to invest in resort related assets and amenities or seek opportunities to expand and enhance the overall resort experience.

Lodging Segment

Our Lodging segment includes owned and managed lodging properties, including those under our luxury hotel management company, RockResorts; managed condominium units which are in and around our mountain resorts in Colorado, Lake Tahoe, Utah, Vermont, New York and British Columbia, Canada; two NPS concessionaire properties in and near Grand Teton National Park in Wyoming; a resort ground transportation company in Colorado; and company-owned and operated mountain resort golf courses, including five in Colorado; one in Wyoming; one in Lake Tahoe, California; and one in Park City, Utah. For additional property details, see Item 2. "Properties".

The Lodging segment currently includes approximately 5,500 owned and managed hotel rooms and condominium units. Our lodging strategy seeks to complement and enhance our mountain resort operations through our ownership or management of lodging properties and condominiums proximate to our mountain resorts and selective management of luxury resorts in premier destination locations.

In addition to our portfolio of owned and managed luxury resort hotels and other hotels and properties, our lodging business also features a Colorado ground transportation company, which represents the first point of contact with many of our guests when they arrive by air to Colorado. We offer year-round ground transportation from Denver International Airport and Eagle County Airport to the Vail Valley (locations in and around Vail, Beaver Creek, Avon and Edwards), Aspen (locations in and around Aspen and Snowmass) and Summit County (which includes Keystone, Breckenridge, Copper Mountain, Frisco and Silverthorne).

Lodging Industry/Market

Hotels are categorized by Smith Travel Research, a leading lodging industry research firm, as luxury, upper upscale, upscale, mid-price and economy. The service quality and level of accommodations of our RockResorts' hotels place them in the luxury segment, which represents hotels achieving the highest average daily rates ("ADR") in the industry, and includes such brands as the Four Seasons, Ritz-Carlton and Marriott's Luxury Collection hotels. Our other hotels are categorized in the upper upscale and upscale segments of the hotel market. The luxury and upper upscale segments consist of approximately 763,000 rooms at approximately 2,400 properties in the U.S. as of July 31, 2021. For Fiscal 2021, our owned hotels, which include a combination of certain RockResort hotels as well as other hotels in proximity to our Resorts, had an overall ADR of \$264.83, a paid occupancy rate of 46.2% and revenue per available room ("RevPAR") of \$122.45, as compared to the upper upscale segment's ADR of \$155.53, a paid occupancy rate of 37.8% and RevPAR of \$58.85. We believe that this comparison to the upper upscale segment is appropriate as our mix of owned hotels include those in the luxury and upper upscale segments, as well as certain of our hotels that fall in the upscale segment. The highly seasonal nature of our lodging properties typically results in lower average occupancy as compared to the upper upscale segment of the lodging industry as a whole, although this was not the case during Fiscal 2021 as a result of the significant impacts of COVID-19 on the broader lodging industry.

Competition

Competition in the hotel industry is generally based on quality and consistency of rooms, restaurants, meeting facilities and services, the attractiveness of locations, availability of a global distribution system and price. Our properties compete within their geographic markets with hotels and resorts that include locally-owned independent hotels, as well as facilities owned or managed by national and international chains, including such brands as Four Seasons, Hilton, Hyatt, Marriott, Ritz-Carlton and Westin. Our properties also compete for convention and conference business across the national market. We believe we are highly competitive in the resort hotel niche for the following reasons:

- all of our hotels are located in unique, highly desirable resort destinations;
- our hotel portfolio has achieved some of the most prestigious hotel designations in the world, including two properties in our portfolio that are currently rated as AAA 4-Diamond;

- many of our hotels (both owned and managed) are designed to provide a look that feels indigenous to their surroundings, enhancing the guest's vacation experience;
- each of our RockResorts hotels provides the same high level of quality and services, while still providing unique characteristics which distinguish the resorts from one another. This appeals to travelers looking for consistency in quality and service offerings together with an experience more unique than typically offered by larger luxury hotel chains;
- many of the hotels in our portfolio provide a wide array of amenities available to the guest such as access to world-class ski and golf resorts, spa and fitness facilities, water sports and a number of other outdoor activities, as well as highly acclaimed dining options;
- conference space with the latest technology is available at most of our hotels. In addition, guests at Keystone can use our company-owned Keystone Conference Center, the largest conference facility in the Colorado Rocky Mountain region with more than 100,000 square feet of meeting, exhibit and function space;
- we have a central reservations system that leverages off of our mountain resort reservations system and has an online planning and booking platform, offering our guests a seamless and useful way to make reservations at our resorts; and
- we actively upgrade the quality of the accommodations and amenities available at our hotels through capital improvements. Capital funding for third-party owned properties is provided by the owners of those properties to maintain standards required by our management contracts.

National Park Concessionaire Properties

We own GTLC, which is based in the Jackson Hole area in Wyoming and operates within Grand Teton National Park under a concessionaire agreement with the NPS with an initial term that would have expired on December 31, 2021. In June 2021, we agreed to an amendment to the agreement extending the term an additional two years, with an expiration date of December 31, 2023. We also own Flagg Ranch, located in Moran, Wyoming and centrally located between Yellowstone National Park and Grand Teton National Park on the John D. Rockefeller, Jr. Memorial Parkway (the "Parkway"). Flagg Ranch operates under a concessionaire agreement with the NPS that expires October 31, 2028. GTLC also owns Jackson Hole Golf & Tennis Club ("JHG&TC"), located outside Grand Teton National Park near Jackson, Wyoming. GTLC's operations within Grand Teton National Park and JHG&TC have operating seasons that generally run from June through the end of September.

We primarily compete with such companies as Aramark Parks & Resorts, Delaware North Companies Parks & Resorts, Forever Resorts and Xanterra Parks & Resorts in retaining and obtaining NPS concessionaire agreements. Four full-service concessionaires provide accommodations within Grand Teton National Park, including GTLC. In a normal operating season, GTLC offers three lodging options within Grand Teton National Park: Jackson Lake Lodge, a full-service, 385-room resort with 17,000 square feet of conference facilities; Jenny Lake Lodge, a small, rustically elegant retreat with 37 cabins; and Colter Bay Village, a facility with 166 log cabins, 66 tent cabins, 337 campsites and a 112-space recreational vehicle park. GTLC offers dining options as extensive as its lodging options, with cafeterias, casual eateries and fine dining establishments. GTLC's resorts provide a wide range of activities for guests to enjoy, including cruises on Jackson Lake, boat rentals, horseback riding, guided fishing, float trips, golf and guided Grand Teton National Park tours. As a result of the extensive amenities offered, as well as the tremendous popularity of the National Park System, GTLC's accommodations within Grand Teton National Park operate near full capacity during their operating season.

Real Estate Segment

We have extensive holdings of real property at our mountain resorts primarily throughout Summit and Eagle Counties in Colorado. Our real estate operations, through Vail Resorts Development Company ("VRDC"), a wholly-owned subsidiary, include planning, oversight, infrastructure improvement, development, marketing and sale of our real property holdings. In addition to the cash flow generated from real estate development sales, these development activities benefit our Mountain and Lodging segments by (1) creating additional resort lodging and other resort related facilities and venues (primarily restaurants, spas, commercial space, private mountain clubs, skier services facilities and parking structures) that provide us with the opportunity to create new sources of recurring revenue, enhance the guest experience and expand our destination bed base; (2) controlling the architectural themes of our resorts; and (3) expanding our property management and commercial leasing operations.

The principal activities of our Real Estate segment include the sale of land parcels to third-party developers and planning for future real estate development projects, including zoning and acquisition of applicable permits. We continue undertaking preliminary planning and design work on future projects and are pursuing opportunities with third-party developers rather than

undertaking our own significant vertical development projects. We believe that, due to the low carrying cost of our real estate land investments, we are well situated to promote future projects with third-party developers while limiting our financial risk.

Marketing and Sales

Our Mountain segment's marketing and sales efforts are focused on leveraging marketing analytics to drive targeted and personalized marketing to our existing and prospective guests. We capture guest data on the vast majority of guest transactions through sales of our pass products, our e-commerce platforms including mobile lift ticket sales, the EpicMix application and our lift ticket windows. We promote our Resorts using guest-centric omni-channel marketing campaigns leveraging email, direct mail, promotional programs, digital marketing (including social, search and display) and traditional media advertising where appropriate (e.g. targeted print, TV and radio). We also have marketing programs directed at attracting groups, corporate meetings and convention business. Most of our marketing efforts drive traffic to our websites, where we provide our guests with information regarding each of our Resorts, including services and amenities, reservations information, virtual tours and the opportunity to book/purchase our full suite of products (e.g. lift access, lodging, ski school, rentals, etc.) for their visits. We also enter into strategic alliances with companies to enhance the guest experience at our Resorts, as well as to create opportunities for cross-marketing.

For our Lodging segment, we promote our hotels and lodging properties through marketing and sales programs, which include marketing directly to many of our guests through our digital channels (search, social and display), promotional programs, and print media advertising, all of which are designed to drive traffic to our websites and central reservations call center. We also promote comprehensive vacation experiences through various package offerings and promotions (combining lodging, lift tickets, ski school lessons, ski rental equipment, transportation and dining). In addition, our hotels have active sales forces to generate conference and group business. We market our resort properties in conjunction with our mountain resort marketing efforts where appropriate, given the strong synergies across the two businesses.

Across both the Mountain and Lodging segments, sales made through our websites and call center allow us to transact directly with our guests, which further expands our customer base and enables analytics to deliver an increasingly guest-centric marketing experience.

Seasonality

Ski resort operations are highly seasonal in nature, with a typical ski season in North America generally beginning in mid-November and running through mid-April. In an effort to partially mitigate the concentration of our revenue in the winter months in North America, we offer several non-ski related activities in the summer months such as sightseeing, mountain biking, guided hiking, 4x4 Jeep tours, golf (included in the operations of the Lodging segment) and our Epic Discovery program. These activities also help attract destination conference and group business to our Resorts in our off-season. In addition, the operating results of our Australian Resorts, for which the ski season generally occurs from June through early October, partially counterbalances the concentration of our revenues during this seasonally lower period in North America.

Our lodging business is also highly seasonal in nature, with peak seasons primarily in the winter months (with the exception of GTLC, Flagg Ranch, certain managed properties and mountain resort golf operations). We actively promote our extensive conference facilities and have added more off-season activities to help offset the seasonality of our lodging business. Additionally, we operate several golf courses proximate to our Resorts, as described above.

Sustainability & Social Responsibility

Sustainability remains a core philosophy for us. As a company rooted in the great outdoors, we have a unique responsibility to protect and preserve the incredible environments in which we operate. Through our corporate sustainability and social responsibility program, EpicPromise, we focus on climate change mitigation, resource conservation, and building stronger local communities through contributions to local non-profit organizations. Our sustainability efforts are diverse and touch nearly every area of our operations. In 2017, we launched Commitment to Zero, our pledge to have a zero net operating footprint by 2030. This commitment includes (i) achieving zero net emissions by finding operational energy efficiencies, investing in renewable energy and investing in offsets and other emissions reduction projects, (ii) zero waste to landfill by diverting 100% of waste from our operations, and (iii) zero net operating impact to forests and habitat by restoring an acre of forest for every acre displaced by our operations.

As a result of this commitment, Vail Resorts was accepted as the first travel and tourism company into RE100, a collaborative initiative uniting more than 300 global and influential businesses committed to 100% renewable electricity. During Fiscal 2021, we continued to make progress toward our Commitment to Zero goals, despite operational adjustments made in response to COVID-19. Specifically, we focused on maintaining our robust composting and recycling diversion programs as much as

possible and started new composting programs at seven resorts. In Colorado and Utah, we drove a pilot project to recycle snack wrappers and worked with strategic partners to create picnic tables, Adirondack chairs and a terrain park feature made from recycled wrappers and bottles for participating resorts. The 82-turbine Plum Creek Wind project we enabled came online in June 2020, and in Fiscal 2021 we purchased approximately 281,000 megawatt hours (MWh) of wind energy, addressing an estimated 85% of the Company's current electricity use across its 34 North American destination mountain resorts and regional ski areas.

For over two years, Vail Resorts has worked with leaders from other ski companies to develop an industry-driven climate commitment. In June 2021 we, alongside Alterra Mountain Company, Boyne Resorts, and POWDR, announced the Climate Collaborative Charter - the ski industry's first unified effort to combat climate change. This partnership leverages our leadership in sustainability and is expected to accelerate our collective progress, leading the industry toward long-term transformational change.

In addition, during Fiscal 2021, we sponsored the reforestation of acreage in the White River National Forest in Colorado that was devastated in a 2017 wildfire, which addressed 100% of the forests impacted by our operations over the year. Through direct Epic Promise grants and contributions from our \$1 guest donation program, we partner with several local environmental organizations to fund restoration projects, including the National Forest Foundation, The Tahoe Fund, Grand Teton National Park Foundation, Mountain Trails Foundation in Park City and the EnviroFund at Whistler Blackcomb. We also encourage our employees to help protect the environment and support their local community by volunteering with various organizations.

For Fiscal 2021, our focus for the EpicPromise community impact grant program was on COVID-19 response in our resort communities, including housing assistance, food security, equal access to education and other basic needs and services. In addition, we hosted more than 3,000 youth across our resorts through multi-day programs focused on mentorship, leadership and the impact of outdoor time on mental health in this unprecedented time. Finally, our EpicPromise Employee Foundation (the "Foundation"), which was established in 2015, is a charitable foundation funded by annual contributions from the Company, its employees and its guests. The Foundation supports Vail Resorts' employees and their families via grants for emergency relief and scholarships. Annually more than \$1 million in grants and scholarships are provided to help employees in times of need or to pursue educational opportunities. For more information on both the Foundation and our environmental stewardship, visit www.EpicPromise.com. Information on our websites does not constitute part of this document.

Human Capital Management

At Vail Resorts, our Talent Philosophy focuses on fully achieving our mission and vision by ensuring we have the talent in place to deliver on our future growth plans. We are truly passionate about our people, and we are focused on hiring and developing the best talent and building the best teams around them. At fiscal year end, we employed approximately 6,100 year-round employees. Over the course of our Resorts' various winter and summer operating seasons in Fiscal 2021, we employed approximately 40,200 seasonal employees. In addition, we employed approximately 100 year-round employees and 100 seasonal employees on behalf of the owners of our managed hotel properties. We consider our employee relations to be positive.

Our talent philosophy recognizes that people are our most important asset in driving our business growth, and outlines the role that leaders play in attracting, developing, engaging and rewarding high performing, high potential talent, including supporting them to achieve their future career growth. Our talent management system enables leaders with programs and tools to effectively assess, develop and reward talent and includes regular Leadership Talent Review and Assessment processes to ensure that the caliber and capability of our talent aligns with the sophistication of our business strategies and processes. Our executive team reviews talent strategy and succession planning frequently, including with our Board of Directors, to assess current and future talent needs. We have a strong track record of hiring, developing and preparing high performing, high potential talent through performance management and talent upgrades. As a result, succession for our senior leadership roles, is primarily sourced through internal talent development and promotion, rather than external hires (72% internal fill rate). Over the past twelve months, we announced internal successors for some of the most senior roles in our Company, including Chief Executive Officer, Chief Marketing Officer, President of the Mountain Division, and Chief Operating Officer of Hospitality and Retail. All of our recent appointments of General Manager and Chief Operating Officers of our Resorts for the past three years came from internal succession.

To ensure we are building high performing teams, we encourage every employee at every level within the Company to continuously grow their leadership by participating in on-going leadership events that build leadership capability and drive aligned leadership expectations to enable business outcomes. We host an annual Leadership Summit that brings together our leaders at manager level and above to build understanding and alignment to business priorities, explore emerging leadership

topics and build connections across our growing global business and organization. We offer ongoing digital leadership series discussions led by our CEO for this same population throughout the year and equip leaders to share learnings and insights from these sessions in dialogue with their teams for the benefit of the entire organization. Our leadership philosophy has a very strong emphasis on emotional intelligence and a leader's ability to understand their own impact on others, and shape that impact to unlock the potential of their teams.

We offer a broad range of professionally designed leadership development programs for entry level seasonal employees to the most senior executives, with differentiated development for our highest performing, highest potential employees who make up our long-term leadership succession pipeline. We provide tools and resources for employees of all levels to learn and grow as leaders and reward this as part of our performance management process. The Lift, our learning management system, gives employees access to a library of online learning resources to help them succeed. We also provide access to development tools, like the Insights Discovery platform, a behavioral assessment that offers a framework for self-understanding and development. Finally, to help employees navigate unique challenges presented by COVID-19, we intentionally invested in building new scalable digital programs to provide leaders across the company real-time capability to drive a successful business recovery, including programs focusing on resilience, agility, change leadership, sustainable energy and mental health.

Early on in the COVID crisis, we implemented a continuous listening survey to measure and understand the impact of COVID and our response actions on employees, in order to make timely adjustments to maintain strong alignment and focus, and to care for the needs of our employees through a challenging and uncertain period. As the winter season progressed and we achieved a level of business and organization stability, we broadened our continuous listening survey objectives and approach to focus on the drivers of sustainable engagement.

Vail Resorts Culture

Core to our human capital management strategy is our mission – to create an *Experience of a Lifetime* for our employees so they can in turn create an *Experience of a Lifetime* for our guests. We have a values-based leadership culture that places a premium on leader transparency, vulnerability and authenticity. We look for people to join Vail Resorts who are brave, passionate and ambitious. As Vail Resorts employees, we hold ourselves accountable for living these seven foundational values every day in everything we do: Serve Others, Do Right, Do Good, Be Safe, Have Fun, Be Inclusive and Drive Value.

Diversity, Equity and Inclusion

We believe that diversity, equity and inclusion ("DEI") is core to both our company success and the future growth of our industry. At Vail Resorts, one of our core values is "Be Inclusive", which means that we expect everyone at our Company to be welcoming to others, including all races, gender identities, sexual orientations, abilities and other differences.

We have a long history of building gender diversity throughout the Company. Women represent 48% of our corporate senior leaders at the director level and above and over 50% of our corporate roles generally. Ten resorts in our portfolio are led by women, including three of our five largest resorts (Vail, Beaver Creek and Breckenridge). As of November 1, 2021, five of our ten directors will be women and two of our nine executive committee members are women, and our Chief Executive Officer, Kirsten Lynch, will be the only woman to head a Fortune 1000 company in travel and leisure. While women currently represent only approximately 20% of mountain operations senior leadership roles, we continue to strive to bring more gender diversity to these roles, which have historically been male-dominated. We have also developed Women in Leadership programs to foster an inclusive culture, and Forbes named us one of America's Best Employers for Women in both 2019 and 2020.

We are focused on improving racial diversity at Vail Resorts, as well as in our communities and our industry. To that end, we are working towards addressing barriers to attracting the best talent from BIPOC communities in order to fuel innovation and growth within our Company and industry. We are also incorporating more diverse representation in our marketing efforts, including more direct outreach to communities of color. Over this past year, we undertook extensive efforts around DEI, including company-wide virtual webinars bringing forward diverse voices, DEI dialogues with external thought leaders, and online DEI training modules aligned with our "Be Inclusive" value. As part of our commitment to driving sustainable change, we are listening and learning as a company, and the Company is part of CEO Action, Colorado Inclusive Economy and Civic Alliance.

We require our full-time, year-round employees, as well as certain seasonal employees, to complete annual training as part of our Code of Conduct. This annual requirement includes training on a variety of topics, including unconscious bias and antiharassment. In Fiscal 2021, the training was completed by 98% of this employee base. Our Code of Conduct states that every employee is entitled to work in a respectful environment that is free of harassment, bullying and discrimination.

Mountain Safety

The nature of our on-mountain operations comes with inherent safety risks, and the health and safety of our employees is a top priority. It is the shared responsibility of every employee to actively participate in creating a safe and secure environment and to minimize injuries. To that end, we routinely:

- Provide resources and education to promote safe operating environments at our resorts, including compliance with Occupational Safety and Health Administration standards, as well as to improve overall workplace safety and health. This includes regular and ongoing safety training and assessments as well as safety audits, and all employees are required to take annual slope safety training.
- Proactively assess risks to identify and mitigate unsafe conditions and integrate learnings from incidents to prevent future occurrences across our network of resorts.
- Hire and train a dedicated health and safety team that oversees resort operations as well as highly trained ski patrol professionals at each resort.

COVID-19 Safety

The safety of our employees, guests and resort communities has been of utmost importance to us amidst the COVID-19 pandemic. The vast majority of our corporate employees worked remotely during COVID-19, and we currently plan to re-open our corporate office in January 2022. Our mountain operations, retail, lodging and other employees need to be onsite to carry out their work, and as part of our commitment to safety for these employees, we took the following actions associated with COVID-19 safety protocols:

- All employees were required to wear face coverings at all times during the 2020/21 winter season, and we currently require face coverings to be worn by employees and guests in any of our indoor spaces.
- Employees undergo daily health screenings.
- Employees receive training to ensure compliance with additional health and safety protocols.
- Implemented on-site testing for employees.
- Implemented procedures to address actual and suspected COVID-19 cases and potential exposure.
- High-touch surfaces are frequently cleaned and disinfected with EPA-approved products for COVID.
- Enhanced cleaning and disinfecting.
- Hand sanitizing stations provided throughout resorts.
- Plexiglass barriers installed in areas where physical distancing measures are more difficult, including points of purchase.
- Provided mental health support and access.

We continue to monitor guidance from federal and local health authorities in evaluating the need for continued COVID-19 safety protocols with regard to ongoing operations and as we prepare for the 2021/2022 North American ski season.

Intellectual Property

The development of intellectual property is part of our overall business strategy, and we regard our intellectual property as an important element of our success. Accordingly, we protect our intellectual property rights and seek to protect against its unauthorized use through international, national and state laws and common law rights. We file applications for and obtain trademark registrations and have filed for patents to protect inventions and will continue to do so where appropriate. We also seek to maintain our trade secrets and confidential information by nondisclosure policies and through the use of appropriate confidentiality agreements and contractual provisions.

In the highly competitive industry in which we operate, trademarks, service marks, trade names and logos are very important in the sales and marketing of our pass products, destination mountain resorts and regional ski areas, lodging properties and services. We seek to register and protect our trademarks, service marks, trade names and logos and have obtained a significant number of registrations for those trademarks. We believe our brands have become synonymous in the travel and leisure industry with a reputation for excellence in service and authentic hospitality. Among other national and international trademark registrations, the Company owns U.S. federal registrations for *Epic[®]*, *Epic Pass[®]*, *Vail Resorts[®]*, *Vail[®]*, *Beaver Creek[®]*, *Breckenridge[®]*, *Keystone[®]* and *Heavenly[®]*. The Company also owns Canadian and U.S. trademark registrations for the *Whistler Blackcomb[®]* name and logo.

Environmental Compliance and other Laws and Regulations

Our operations are subject to federal, state and local laws and regulations governing the environment, including laws and regulations governing water and sewer discharges, water use, air emissions, soil and groundwater contamination, the

maintenance of underground and aboveground storage tanks, and the disposal of waste and hazardous materials. Examples of such laws and regulations in the U.S. include the National Environmental Policy Act (NEPA), the California Environmental Quality Act, and the Vermont Land Use and Development Act. Internationally, we are subject to the Forest and Range Practices Act and Watershed Sustainability Act in British Columbia as well as the Environmental Planning and Assessment Act 1979 (NSW, Australia) and the Environment Protection Act 1970 and the Environment Protection and Biodiversity Conservation Act 1999 (Victoria, Australia).

Various federal, state, local and provincial regulations also govern our resort operations, including liquor licensing and food safety regulations applicable to our food and beverage operations and safety standards relating to our lift operations and heli-ski operations at Whistler Blackcomb. In addition, each resort is subject to and must comply with state, county, regional and local government land use regulations and restrictions, including, for example, employee housing ordinances, zoning and density restrictions, noise ordinances, and wildlife, water and air quality regulations. We believe that we are in compliance, in all material respects, with environmental and other laws and regulations. Compliance with such provisions has not materially impacted our capital expenditures, earnings, or competitive position, and we do not anticipate that it will have a material impact in the future.

Contracts with Governmental Authorities for Resort Operations

U.S. Forest Service Resorts

The operations of Breckenridge, Vail Mountain, Keystone, Crested Butte, Stevens Pass, Heavenly, Kirkwood, Mount Snow, Attitash and portions of Beaver Creek and Wildcat are conducted on land under the jurisdiction of the U.S. Forest Service (collectively, the "Forest Service Resorts"). The 1986 Ski Area Permit Act (the "1986 Act") allows the Forest Service to grant Term Special Use Permits (each, a "SUP") for the operation of ski areas and construction of related facilities on National Forest lands. In November 2011, the 1986 Act was amended by the Ski Area Recreational Opportunity Enhancement Act (the "Enhancement Act") to clarify the Forest Service's authority to approve facilities primarily for year-round recreation. Under the 1986 Act, the Forest Service has the authority to review and approve the location, design and construction of improvements in the permit area and many operational matters.

Each individual national forest is required by the National Forest Management Act to develop and maintain a Land and Resource Management Plan (a "Forest Plan"), which establishes standards and guidelines for the Forest Service to follow and consider in reviewing and approving our proposed actions.

Each of the Forest Service Resorts operates under a SUP, and the acreage and expiration date information for each SUP is as follows:

Forest Service Resort	Acres	Expiration Date
Breckenridge	5,702	December 31, 2029
Vail Mountain	12,353	December 1, 2031
Keystone	8,376	December 31, 2032
Beaver Creek	3,849	November 8, 2039
Heavenly	7,050	May 1, 2042
Mount Snow	894	April 4, 2047
Attitash	279	April 4, 2047
Wildcat	953	November 18, 2050
Kirkwood	2,330	March 1, 2052
Stevens Pass	2,443	August 31, 2058
Crested Butte	4,350	September 27, 2058

We anticipate requesting a new SUP for each Forest Service Resort prior to its expiration date as provided by Forest Service regulations and the terms of each existing SUP. We are not aware of the Forest Service refusing to issue a new SUP to replace an expiring SUP for a ski resort in operation at the time of expiration. The Forest Service can also terminate a SUP if it determines that termination is required in the public interest. However, to our knowledge, no SUP has ever been terminated by the Forest Service over the opposition of the permit holder.

Each SUP contains a number of requirements, including indemnifying the Forest Service from third-party claims arising out of our operation under the SUP and compliance with applicable laws, such as those relating to water quality and endangered or threatened species. For use of the land authorized by the SUPs, we pay a fee to the Forest Service ranging from 1.5% to 4.0% of adjusted gross revenue for activities authorized by the SUPs. Included in the calculation are sales from, among other things, lift tickets, pass products, ski school lessons, food and beverage, certain summer activities, equipment rentals and retail merchandise.

The SUPs may be revised or amended to accommodate changes initiated by us or by the Forest Service to change the permit area or permitted uses. The Forest Service may amend a SUP if it determines that such amendment is in the public interest. While the Forest Service is required to seek the permit holder's consent to any amendment, an amendment can be finalized over a permit holder's objection. Permit amendments must be consistent with the Forest Plan and are subject to the provisions of the National Environmental Policy Act ("NEPA"), both of which are discussed below.

The 1986 Act requires a Master Development Plan ("MDP") for each ski area that is granted a SUP, and all improvements that we propose to make on National Forest System lands under any of our SUPs must be included in a MDP, which describes the existing and proposed facilities, developments and area of activity within the permit area. The MDPs are reviewed by the Forest Service for compliance with the Forest Plan and other applicable laws and, if found to be compliant, are accepted by the Forest Service. Notwithstanding acceptance by the Forest Service of the conceptual MDPs, individual projects still require separate applications and compliance with NEPA and other applicable laws before the Forest Service will approve such projects. We update or amend our MDPs for our Forest Service Resorts from time to time.

Whistler Blackcomb

Whistler Blackcomb is comprised of two mountains: Whistler Mountain and Blackcomb Mountain. Whistler Mountain and Blackcomb Mountain are located on Crown Land within the traditional territory of the Squamish and Lil'wat Nations. The relationship between Whistler Blackcomb and Her Majesty, the Queen in Right of British Columbia (the "Province") is largely governed by Master Development Agreements (the "MDAs") between the Province and Whistler Mountain Resort Limited Partnership ("Whistler LP") with respect to Whistler Mountain, and between the Province and Blackcomb Skiing Enterprises Limited Partnership ("Blackcomb LP") with respect to Blackcomb Mountain. Together, Whistler LP and Blackcomb LP are referred to as the "Partnerships."

The MDAs, which were entered into in February 2017, have a term of 60 years (expiring on February 23, 2077) and are replaceable for an additional 60 years by option exercisable by the Partnerships after the first 30 years of the initial term. In accordance with the MDAs, the Partnerships are obligated to pay annual fees to the Province at a percentage of gross revenues related to the operation of certain activities at Whistler Blackcomb.

The MDAs require that each of the mountains be developed, operated and maintained in accordance with its respective master plan, which contains requirements as to matters such as trail design and development, passenger lift development and environmental concerns. The MDAs grant a general license to use the Whistler Mountain lands and the Blackcomb Mountain lands for the operation and development of Whistler Blackcomb. The MDAs also provide for the granting of specific tenures of land owned by the Province to the Whistler LP or the Blackcomb LP, as applicable, by way of rights-of-way, leases or licenses. Each Partnership is permitted to develop new improvements to Whistler Mountain or Blackcomb Mountain, as the case may be, within standard municipal type development control conditions. We are obligated to indemnify the Province from third-party claims arising out of our operations under the MDAs.

Northeast Resorts

Stowe and Okemo operate partially on land that we own and partially on land we lease from the State of Vermont. With respect to Stowe, the land we own is on the Spruce Peak side of the resort while the land we lease from the State of Vermont is located on Mt. Mansfield in the Mt. Mansfield State Forest. The initial ten year term of the lease commenced in June 1967, and the lease provides for eight separate ten year extension options. The current term of the lease extends through June 2027, and there are three remaining ten year extension options. With respect to Okemo, we own the Jackson Gore base area land and lease most of the skiable terrain from the State of Vermont. The initial ten year term of the lease extends through December 1963, and the lease provides for eight separate ten year extension options. The current term of the lease extends through December 2023, and there are three remaining ten year extension options. Under both leases, the land can be used for the development and operation of a ski area including ski trails, ski lifts, warming shelters, restaurants and maintenance facilities. For use of the land under the leases, we pay a fee to the State of Vermont based on revenue for activities authorized by the lease, such as lift tickets, pass products, food and beverage, summer activities and retail merchandise. We are obligated to indemnify the State of Vermont from third-party claims arising out of our operations under the lease.

Mount Sunapee lies within the Mount Sunapee State Park and operates on land that we lease from the State of New Hampshire. The initial twenty year term of the lease commenced in July 1998, and the lease provides for three separate ten year extension options. The current term of the lease extends through June 2028, and there are two remaining ten year extension options. The land can be managed and operated as a ski area and summer recreational facility, including all of its support activities, to provide year-round outdoor recreation. For use of the land under the lease, we pay a fee to the State of New Hampshire that includes both a base fee and a fee based on revenue from activities authorized by the lease, such as lift tickets, pass products, food and beverage, summer activities and retail merchandise. We are obligated to indemnify the State of New Hampshire from third-party claims arising out of our operations under the lease.

Australian Resorts

Perisher is located in the Kosciuszko National Park, the largest national park in New South Wales, Australia. The resort includes four villages (Perisher Valley, Smiggin Holes, Guthega and Blue Cow) and their associated ski fields, as well as the site of the Skitube Alpine Railway at Bullock's Flat, which is accredited in accordance with the Rail Safety National Law (NSW) No. 82a. The Office of Environment and Heritage ("OEH"), an agency of the New South Wales government, which is part of the Department of Planning and Environment, is responsible for the protection and conservation of the Kosciuszko National Park. The National Parks and Wildlife Act 1974 (NSW) ("NPW Act") establishes the National Parks and Wildlife Service and is responsible for the control and management of the Kosciusko National Park.

The NPW Act requires the Kosciuszko National Park to be managed in accordance with the principles specified in that legislation, including the provision for sustainable visitor or tourist use and enjoyment that is compatible with the conservation of the national park's natural and cultural values. The legislation also authorizes the Minister for the Environment and the Minister for Heritage (the "Minister") to grant leases and licenses of land within the Kosciuszko National Park for various purposes, including for purposes related to sustainable visitor or tourist use and enjoyment. Under this power, the Minister has granted to Perisher a lease and a license of specified land within the Kosciusko National Park until June 30, 2048, with an option to renew for an additional period of 20 years. The Minister has also granted Perisher a lease of the parking lot at Perisher Valley that expires on December 31, 2025. Subject to certain conditions being met, the lease for the Perisher Valley parking lot can be extended until June 30, 2048, with an option to renew for a further 20 years. The lease and license provide for the payment of a minimum annual base rent with periodic increases in base rent over the term, turnover rent payments based on a percentage of certain gross revenue, remittance of park user fees and certain other charges, also subject to periodic increases over the term.

Falls Creek and Hotham are located in the Alpine National Park in Victoria, Australia. Falls Creek and Hotham both operate on Crown land permanently reserved under the *Crown Land (Reserves) Act 1978* (Vic), with the exception of three small parcels of freehold land within the Hotham resort area. Each resort is subject to the *Alpine Resorts (Management) Act 1997* (Vic) (the "ARM Act"), which is in place to manage the development, promotion, management and use of the resorts on a sustainable basis and in a manner that is compatible with the alpine environment. The ARM Act established the Alpine Resorts Commission to plan for the direction and sustainable growth of Victoria's five alpine resorts (including Falls Creek and Hotham). This includes review and coordination of the implementation of an Alpine Resorts Strategic Plan to which Falls Creek and Hotham are subject.

The ARM Act also established each of the Falls Creek Resort Management Board and Hotham Resort Management Board (the "RMBs"), each of which is appointed by, and responsible to, the Minister for Energy, Environment and Climate Change (the "Minister"). The RMBs are responsible for the management and collection of fees for entrance into the Alpine National Park and from Falls Creek and Hotham ski resorts. The ARM Act authorizes the RMBs to grant leases subject to Ministerial approval, and under this power, the entities operating the Hotham and Falls Creek resorts have each been leased land within the Alpine National Park under various long-term leases with differing expiration dates. The main lease for the ski field at Falls Creek expires December 31, 2040, while the main lease for the ski field at Hotham expires December 31, 2057. The key ski field leases provide for the payment of rent with both a fixed and variable component, a community service charge payable to the ARCC and a ski patrol contribution payable to RMBs. At Hotham, we also lease land known as 'Dinner Plain' within the Alpine National Park which expires on June 30, 2031, with an option to extend for a further 10 years.

The *Alpine Resorts (Management) Regulations 2009* (Vic) gives the RMBs the power to declare the snow season, temporarily close the resort to entry if there is a significant danger to public safety, determine parts of a resort to which entry is prohibited, set aside areas of the resort for public use, parking, driving of vehicles, or landing of aircraft, and determine the areas for cross country ski trails, skiing, snowboarding and other snow play activities.

Concessionaire Agreements

GTLC operates three lodging properties, food and beverage services, retail, camping and other services within the Grand Teton National Park under a concessionaire agreement with the NPS. Our concessionaire agreement with the NPS for GTLC, which had an initial term expiration date of December 31, 2021, was amended in June 2021 to extend the term to December 31, 2023. We pay a fee to the NPS of a percentage of the majority of our sales occurring in Grand Teton National Park.

Flagg Ranch Company, a wholly-owned subsidiary, provides lodging, food and beverage services, retail, service station, recreation and other services on the Parkway located between Grand Teton National Park and Yellowstone National Park. Our concession contract with the NPS for the Parkway expires on October 31, 2028, and we pay a fee to the NPS of a percentage of the majority of our sales occurring in the Parkway.

Prior to expiration of these concession contracts, we will have the opportunity to bid against other prospective concessionaires for award of a new contract. The NPS may suspend operations under the concession contract at any time if the NPS determines it is necessary to protect visitors or resources within the Grand Teton National Park or during a Federal Government shutdown. The NPS may also terminate the concession contract for breach, following notice and a 15 day cure period or if it believes termination is necessary to protect visitors or resources within the Grand Teton National Park.

Available Information

We file with or furnish to the Securities and Exchange Commission ("SEC") reports, including our annual report on Form 10-K, quarterly reports on Form 10-Q, current reports on Form 8-K and amendments to those reports pursuant to Section 13(a) or 15(d) of the Securities Exchange Act of 1934, as amended (the "Exchange Act"). These reports, proxy statements and other information are available free of charge on our corporate website <u>www.vailresorts.com</u> as soon as reasonably practicable after they are electronically filed with or furnished to the SEC. Information on our websites does not constitute part of this document. Materials filed with or furnished to the SEC are also made available on its website at <u>www.sec.gov</u>. Copies of any materials we file with the SEC can be obtained at <u>www.sec.gov</u> or at the SEC's public reference room at 100 F Street, N.E., Washington, D.C. 20549. Information on the operation of the public reference room is available by calling the SEC at 1-800-SEC-0330.

ITEM 1A. RISK FACTORS.

Our operations and financial results are subject to various risks and uncertainties that could adversely affect our financial position, results of operations and cash flows. The risks described below should carefully be considered together with the other information contained in this report.

Risks Related to Our Business

The ongoing COVID-19 pandemic has had, and could continue to have, a significant negative impact on our financial condition and operations. Further, the spread of COVID-19 has caused severe disruptions in the U.S. and global economies and financial markets and could potentially create widespread business continuity issues of an as yet unknown magnitude and duration. Any future outbreak of any COVID-19 variants or any other highly infectious or contagious disease could have a similar impact.

The outbreak and continuing spread of COVID-19 has disrupted our business, and has had and could continue to have a significant negative impact on our business, financial performance and condition, operating results, liquidity and cash flows. Governmental authorities have issued and continue to issue a variety of mandates in an effort to slow the spread of COVID-19, including travel restrictions, border closures, restrictions on public gatherings, occupancy limits, "shelter at home" orders and advisories, and quarantine requirements. The outbreak of COVID-19 has impacted global economic activity and caused significant volatility in financial markets, with particular risk to the travel and leisure industry, which is disproportionately impacted by travel restrictions and other public health restrictions.

In response to the continued challenges associated with the spread of COVID-19, we have had to close certain Resorts at various times. For example, on March 30, 2021, towards the end of the North American operating season and following an order from the government of British Columbia as a result of an increase in COVID-19 cases in the region, we closed Whistler Blackcomb. Our other North American Resorts were generally operational throughout the 2020/2021 ski season, after closing early in the 2019/2020 season, and were open for 2021 summer activities. Our Australian Resorts were open for their 2021 winter season, however there were border closures, travel restrictions and public health orders in place throughout the country that impacted visitation to our Australian ski areas and caused periodic Resort closures. We are also monitoring public health orders and regulations that affect or may affect our winter operations for the 2021/2022 North American ski season.

Our operations continue to be negatively impacted by COVID-19 and associated government mandated restrictions, including capacity limitations, border closures and travel restrictions, and mask and social distancing requirements. Additionally, we may impose our own COVID-19 related restrictions in addition to what is required by state and local governments in the interest of safety for our guests, employees and resort communities. Factors that could negatively impact our ability to successfully operate during the current COVID-19 pandemic or another pandemic include:

- our ability to open and keep open our Resorts during their respective ski seasons, including our North American Resorts for their upcoming winter season;
- our ability to attract and retain guests given the risks, or perceived risks, of gathering in public places;
- changes in consumer preferences during the pandemic;
- the willingness of guests to travel or purchase advance commitment products, such as our portfolio of pass products;
- existing or future restrictions imposed by governmental authorities, including quarantines, capacity limitations, vaccination mandates for visitors from certain areas, and indoor dining or other restrictions that may affect our operations or the ability of our guests to return to our Resorts;
- actual or perceived deterioration or weakness in economic conditions, unemployment levels, the job or housing markets, consumer debt levels or consumer confidence, as well as other adverse economic or market conditions due to COVID-19 or otherwise, and their collective impacts on demand for travel and leisure;
- our ability to incentivize and retain our current employees, and hire sufficient future seasonal employees;
- the risk of lawsuits related to COVID-19 or another pandemic;
- our ability to access debt and equity capital on attractive terms, or at all; and
- the impact of disruption and instability in the global financial markets or deterioration in credit and financing conditions on our access to capital necessary to fund operating costs, including maintenance capital spending, or to address maturing liabilities.

The extent and duration of the impact of COVID-19 on our business, consolidated results of operations, consolidated financial position and consolidated cash flows, will depend largely on future developments, including the duration of the virus (including any variants, which may be more contagious and/or impact the effectiveness of approved vaccines), vaccination rates in areas where our Resorts are located or our guests reside, any continuing or newly imposed travel restrictions or vaccination requirements in connection with travel, the related impact on factors affecting guest behavior, including consumer confidence and spending, and when we will be able to resume normal operations, all of which are highly uncertain and cannot be predicted.

COVID-19 continues to present material uncertainty and risk with respect to our business, financial performance and condition, operating results, liquidity and cash flows. To the extent the COVID-19 pandemic adversely affects our business and financial results, it may also have the effect of heightening many of the other risks described in the Risk Factors presented in this Annual Report on Form 10-K, and our subsequent filings with the SEC. Any future outbreak of any other highly infectious or contagious disease could have a similar impact.

Our Epic Coverage program may require us to provide significant refunds to our pass product holders, which would result in reduced revenue and also exposes us to the risk of customer complaints and negative perception about our pass products.

In April 2020, the Company introduced Epic Coverage, which is included with the purchase of all pass products for no additional charge. Epic Coverage offers refunds to pass product holders if certain qualifying personal or Resort closure events occur before or during the ski season, subject to express terms and conditions. Accordingly, to the extent that any of our Resorts need to be closed for all or specified portions of the ski season (including due to COVID-19), we could be required to provide a significant amount of refunds to our pass product holders, subject to express terms and conditions, which could have a material negative impact on our financial performance and condition.

The estimated amount of refunds reduce the amount of pass product revenue recognized by the Company. To estimate the amount of refunds under Epic Coverage, the Company considers (i) historical claims data for personal events, (ii) provincial, state, county and local COVID-19 regulations and public health orders, and (iii) the Company's operating plans for its Resorts. The Company believes the estimates of refunds are reasonable; however, the program is relatively new and there continues to be uncertainty surrounding COVID-19, and therefore actual results could vary materially from such estimates, and the Company could be required to refund significantly higher amounts than estimated.

Epic Coverage has also resulted in customer complaints and negative perception by customers who believe they are entitled to a refund for events that do not qualify under the express terms and conditions of the program. Any complaints posted by customers on social media platforms, even if inaccurate, may harm our reputation, and may divert management's time and attention away from other business matters.

Leisure travel is particularly susceptible to various factors outside of our control, including terrorism, the uncertainty of military conflicts, the cost and availability of travel options and changing consumer preferences or willingness to travel.

Our business is sensitive to the willingness of our guests to travel. Acts of terrorism, pandemics, political events and developments in military conflicts in areas of the world from which we draw our guests could depress the public's propensity to travel and cause severe disruptions in both domestic and international air travel and consumer discretionary spending, which could reduce the number of visitors to our Resorts and have an adverse effect on our results of operations. Many of our guests travel by air and the impact of higher prices for commercial airline services, availability of air services and willingness of guests to travel by air could cause a decrease in visitation by Destination guests to our Resorts. A significant portion of our guests also travel by vehicle and higher gasoline prices or willingness of guests to travel generally due to safety or traffic concerns could cause a decrease in visitation by guests who would typically drive to our Resorts. Higher cost of travel may also affect the amount that guests are willing to spend at our Resorts and could negatively impact our revenue particularly for lodging, ski school, dining and retail/rental.

Additionally, our success depends on our ability to attract visitors to our Resorts. Changes in consumer tastes and preferences, particularly those affecting the popularity of skiing and snowboarding, and other social and demographic trends could adversely affect the number of skier visits during a ski season. A significant decline in skier visits compared to historical levels would have a material adverse effect on our business, prospects, financial condition, results of operations and cash flows.

We are subject to the risk of prolonged weakness in general economic conditions including adverse effects on the overall travel and leisure related industries.

Skiing, travel and tourism are discretionary recreational activities that can entail a relatively high cost of participation and may be adversely affected by economic slowdown or recession. Economic conditions in North America, Europe and parts of the rest of the world, including high unemployment, erosion of consumer confidence, sovereign debt issues and financial instability in the global markets, could have negative effects on the travel and leisure industry and on our results of operations. See "Risks Related to Our Business-The ongoing COVID-19 pandemic has had, and could continue to have, a significant negative impact on our financial condition and operations. Further, the spread of COVID-19 has caused severe disruptions in the U.S. and global economies and financial markets and could potentially create widespread business continuity issues of an as yet unknown magnitude and duration. Any future outbreak of any COVID-19 variants or other highly infectious or contagious disease could have a similar impact." As a result of these and other economic uncertainties, we have experienced and may continue to experience in the future, a change in booking trends including where guest reservations are made much closer to the actual date of stay, a decrease in the length of stay, a decrease in consumer spending and/or a decrease in group bookings. We cannot predict what further impact these uncertainties may continue to have on overall travel and leisure or more specifically, on our guest visitation, guest spending or other related trends and the ultimate impact it will have on our results of operations. Additionally, the actual or perceived fear of weakness in the economy could also lead to decreased spending by our guests. This could be further exacerbated by the fact that we charge some of the highest prices for single day lift tickets and ancillary services in the ski industry; however, we offer pass products, including the Epic Day Pass, that are available at a discount to the single day lift ticket prices. In the event of a decrease in visitation and overall guest spending we may decide we need to offer a higher amount of discounts and incentives than we have historically, which would adversely impact our operating results. Our Resorts also serve as a destination for international guests. To the extent there are material changes in exchange rates relative to the U.S. dollar or travel restrictions in place due to COVID-19, it could impact the volume of international visitation, which could have a significant impact on our operating results.

We are vulnerable to unfavorable weather conditions and the impact of natural disasters.

Our ability to attract guests to our Resorts is influenced by weather conditions and by the amount and timing of snowfall during the ski season. Unfavorable weather conditions can adversely affect skier visits and our revenue and profits. Unseasonably warm weather may result in inadequate natural snowfall and reduce skiable terrain, which increases the cost of snowmaking and could render snowmaking, wholly or partially, ineffective in maintaining quality skiing conditions, including in areas which are not accessible by snowmaking equipment. On the other hand, excessive natural snowfall may significantly increase the costs incurred to groom trails and may make it difficult for guests to access our mountain Resorts.

There can be no assurance that our Resorts will receive seasonal snowfalls near their historical averages. As an example of weather variability, during the 2017/2018 North American ski season, we experienced historically low snowfall across our western U.S. Resorts for the first half of the ski season, with snowfall in Vail, Beaver Creek and Park City through January 31, 2018 at the lowest levels recorded in over 30 years while Tahoe was more than 50% below the 20-year average. Conversely, during the 2018/2019 North American ski season, our western U.S. Resorts experienced above-average snowfall while through December 31, 2019 for the 2019/2020 North American ski season, our Pacific Northwest Resorts (Whistler Blackcomb and

Stevens Pass) experienced the lowest snowfall in over 30 years. During the 2020/2021 North American ski season, snowfall levels were well below average at our Colorado, Utah and Tahoe Resorts through the holiday season. Past snowfall levels or consistency of snow conditions can impact sales of pass products or other advanced bookings. Additionally, the early season snow conditions and skier perceptions of early season snow conditions can influence the momentum and success of the overall ski season. Unfavorable weather conditions can adversely affect our Resorts and lodging properties as guests tend to delay or postpone vacations if conditions differ from those that are typical at such Resorts for a given season. Although we have created geographic diversification to help mitigate the impact of weather variability, there is no way for us to predict future weather patterns or the impact that weather patterns may have on our results of operations or visitation.

A severe natural disaster, such as a forest fire, may interrupt our operations, damage our properties, reduce the number of guests who visit our Resorts in affected areas and negatively impact our revenue and profitability. Damage to our properties could take a long time to repair and there is no guarantee that we would have adequate insurance to cover the costs of repair and recoup lost profits. Furthermore, such a disaster may interrupt or impede access to our affected properties or require evacuations and may cause visits to our affected properties to decrease for an indefinite period. The ability to attract visitors to our Resorts is also influenced by the aesthetics and natural beauty of the outdoor environment where our Resorts are located. A severe forest fire or other severe impacts from naturally occurring events could negatively impact the natural beauty of our Resorts and have a long-term negative impact on our overall guest visitation as it would take several years for the environment to recover.

Additionally, there is scientific research that emissions of greenhouse gases continue to alter the composition of the global atmosphere in ways that are affecting and are expected to continue affecting the global climate. The effect of climate change, including any impact of global warming, could have a material adverse effect on our results of operations as a result of increased weather variability and/or warmer overall temperatures, which would likely adversely affect skier visits and our revenue and profits.

Cyberattacks or other interruptions to or disruption of our information technology systems and services could disrupt our business.

Our business relies on the continuous operation of information technology systems and services. Despite our efforts, our information networks and systems are vulnerable to service interruptions or to security breaches from inadvertent or intentional actions by our employees or vendors, natural disasters, system or equipment malfunctions, power outages, computer viruses or intentional attacks by malicious third parties, which could persist undetected for an extended period of time. Any interruption to these systems and services could adversely impact our business, including lost revenue, customer claims, damage to reputation, litigation, and/or denial or interruption to our processing of transactions and/or the services we provide to customers. We also provide information to third party service providers and rely on third party service providers for the provision of information technology services. There is a risk that the information held by third parties could be disclosed, otherwise compromised, or disrupted. We carry insurance for many of these adverse events, including cyber security insurance, but our insurance coverage may not always be sufficient to meet all of our liabilities.

There has been a rise in the number of sophisticated cyberattacks on network and information systems, including ransomware attacks that prevent the target from accessing its own data and/or systems until a ransom is paid. As a result, the risks associated with such an event continue to increase. We have experienced cybersecurity threats and incidents, none of which has been material to us to date. We have taken, and continue to take, steps to address these concerns by implementing security and internal controls. However, there can be no assurance that a system interruption, security breach or unauthorized access will not occur. Cyber threats and attacks are constantly evolving and becoming more sophisticated, which increases the difficulty and cost of detecting and defending against them. Cyber threats and attacks can have cascading impacts across networks, systems and operations. Any such interruption, breach or unauthorized access to our network or systems, or the networks or systems of our vendors, could adversely affect our business operations and result in the loss of critical or sensitive confidential information or intellectual property, as well as impact our ability to meet regulatory or compliance obligations, and could result in financial, legal, business and reputational harm to us. These events also could result in large expenditures to repair or replace the damaged properties, products, services, networks or information systems to protect them from similar events in the future.

Failure to maintain the integrity and security of our internal, employee or guest data could result in damages to our reputation and subject us to costs, fines or lawsuits.

Our business relies on the use of large volumes of data. We collect and retain guest data, including credit card numbers and other sensitive personal information, for various business purposes, such as processing transactions, marketing and other promotional purposes. We also maintain personal information about our employees. We could make faulty decisions if data is inaccurate or incomplete. Maintaining the integrity and security of data can be costly and is critical to our business, and our guests and employees have a high expectation that we will adequately protect their personal information. A significant theft,

loss, loss of access to, or fraudulent use of customer, employee, or company data held by us or our service providers could adversely impact our reputation, and could result in significant remedial and other expenses, fines, and/or litigation.

Our business is highly seasonal.

Our mountain and lodging operations are highly seasonal in nature. Peak operating season for our North American Resorts is from late November to mid-April, and accordingly, revenue and profits from our mountain and most of our lodging operations are substantially lower and historically result in losses from late spring to late fall. Conversely, peak operating seasons for our Australian Resorts, GTLC and Flagg Ranch, mountain summer activities (including our Epic Discovery program), sightseeing and our golf courses generally occur from June to the end of September. Revenue and profits generated by our Australian Resorts, GTLC and Flagg Ranch, mountain summer activities/sightseeing and golf peak season operations are not nearly sufficient to fully offset our off-season losses from our other mountain and lodging operations. For Fiscal 2021, approximately 82% of total combined Mountain and Lodging segment net revenue (excluding Lodging segment revenue associated with reimbursement of payroll costs) was earned during our second and third fiscal quarters. This seasonality is partially mitigated by the sale of pass products (which for Fiscal 2021 accounted for approximately 61% of the total lift revenue) predominately occurring during the period prior to the start of the ski season as the cash from those sales is collected in advance and revenue is mostly recognized in the second and third quarters. In addition, the timing of major holidays and school breaks can impact vacation patterns and therefore visitation at our destination mountain Resorts and regional ski areas. If we were to experience an adverse event or realize a significant deterioration in our operating results during our peak periods (our fiscal second and third quarters) we would be unable to fully recover any significant declines due to the seasonality of our business (for example, the outbreak of the COVID-19 pandemic which has resulted in Resort closures). See "Risks Related to Our Business-The ongoing COVID-19 pandemic has had, and could continue to have, a significant negative impact on our financial condition and operations. Further, the spread of COVID-19 has caused severe disruptions in the U.S. and global economies and financial markets and could potentially create widespread business continuity issues of an as yet unknown magnitude and duration. Any future outbreak of any COVID-19 variant or other highly infectious or contagious disease could have a similar impact.". Operating results for any three-month period are not necessarily indicative of the results that may be achieved for any subsequent quarter or for a full fiscal year (see Notes to Consolidated Financial Statements).

We face significant competition.

The ski Resort and lodging industries are highly competitive. There are approximately 745 ski areas in North America, including approximately 460 in the U.S. that serve local and destination guests, and these ski areas can be more or less impacted by weather conditions based on their location and snowmaking capabilities. The factors that we believe are important to customers include:

- proximity to population centers;
- availability and cost of transportation to ski areas;
- availability and quality of lodging options in resort areas;
- ease of travel to ski areas (including direct flights by major airlines);
- pricing of lift tickets and/or pass products;
- the magnitude, quality and price of related ancillary services (ski school, dining and retail/rental), amenities and lodging;
- snowmaking facilities;
- type and quality of skiing and snowboarding offered;
- duration of the ski season;
- weather conditions; and
- reputation.

There are many competing options for our guests, including other major resorts in Colorado, Utah, California, Nevada, the Pacific Northwest, Northeast, Southwest and British Columbia, Canada, and other major destination ski areas worldwide. Our guests can choose from any of these alternatives, as well as non-skiing vacation options and destinations around the world. In addition, other forms of leisure such as sporting events and participation in other competing indoor and outdoor recreational activities are available to potential guests.

RockResorts hotels, our other hotels and our property management business compete with numerous other hotel and property management companies that may have greater financial resources than we do and they may be able to adapt more quickly to changes in customer requirements or devote greater resources to promotion of their offerings than us.

The high fixed cost structure of mountain resort operations can result in significantly lower margins if revenues decline.

The cost structure of our mountain Resort operations has a significant fixed component with variable expenses including, but not limited to, land use permit or lease fees and other resort related fees; credit card fees; retail/rental cost of sales; labor; and resort, dining and ski school operations. Any material declines in the economy, elevated geopolitical uncertainties and/or significant changes in historical snowfall patterns, as well as other risk factors discussed herein, could adversely affect revenue. See "Risks Related to Our Business—The ongoing COVID-19 pandemic has had, and could continue to have, a significant negative impact on our financial condition and operations. Further, the spread of COVID-19 has caused severe disruptions in the U.S. and global economies and financial markets and could potentially create widespread business continuity issues of an as yet unknown magnitude and duration. Any future outbreak of any COVID-19 variant or other highly infectious or contagious disease could have a similar impact." As such, our margins, profits and cash flows may be materially reduced due to declines in revenue given our relatively high fixed cost structure. In addition, increases in expenses as a result of inflation or other economic factors may adversely impact wages and other labor costs, energy, healthcare, insurance, transportation and fuel, cost of goods, property taxes, minimum lease payments and other expenses included in our fixed cost structure, which may also reduce our margin, profits and cash flows.

We may not be able to fund resort capital expenditures.

We regularly expend capital to construct, maintain and renovate our mountain Resorts and properties in order to remain competitive, maintain the value and brand standards of our mountain Resorts and properties and comply with applicable laws and regulations. We cannot always predict where capital will need to be expended in a given fiscal year and capital expenditures can increase due to circumstances beyond our control. In March 2021, we announced our full capital plan for calendar year 2021, pursuant to which we anticipated we would spend approximately \$135 million to \$140 million, including one-time items associated with integrations of \$5 million and approximately \$12 million of reimbursable investments.

Our ability to fund capital expenditures will depend on our ability to generate sufficient cash flow from operations and/or to borrow from third parties in the debt or equity markets. We cannot provide assurances that our operations will be able to generate sufficient cash flow to fund such capital expenditures, or that we will be able to obtain sufficient financing on adequate terms, or at all. Our ability to generate cash flow and to obtain third-party financing will depend upon many factors, including:

- our future operating performance;
- general economic conditions and economic conditions affecting the resort industry, the ski industry and the capital markets;
- competition; and
- legislative and regulatory matters affecting our operations and business;

Any inability to generate sufficient cash flows from operations or to obtain adequate third-party financing could cause us to delay or abandon certain projects and/or plans.

A disruption in our water supply would impact our snowmaking capabilities and operations.

Our operations are heavily dependent upon our access to adequate supplies of water for snowmaking and to otherwise conduct our operations. Our mountain Resorts are subject to federal, state, provincial and local laws and regulations relating to water rights. Changes in these laws and regulations may adversely affect our operations. In addition, a severe and prolonged drought may adversely affect our water supply and increase the cost of snowmaking. A significant change in law or policy, impact from climate change or any other interference with our access to adequate supplies of water to support our current operations or an expansion of our operations would have a material adverse effect on our business, prospects, financial position, results of operations and cash flows.

We rely on various government permits and landlord approvals at our U.S. resorts.

Our U.S. Resort operations require permits and approvals from certain federal, state and local authorities, including the Forest Service, U.S. Army Corps of Engineers, the States of Vermont and New Hampshire and the NPS. Virtually all of our ski trails and related activities, including our summer activities, at Vail Mountain, Breckenridge, Keystone, Crested Butte, Stevens Pass, Heavenly, Kirkwood, Mount Snow, Wildcat, a majority of Beaver Creek and portions of Attitash are located on National Forest land. The Forest Service has granted us permits to use these lands, but maintains the right to review and approve many operational matters, as well as the location, design and construction of improvements in these areas. The expiration dates for our permits are set forth in the Business section of this Form 10-K under the heading "Contracts with Governmental Authorities for Resort Operations".

The Forest Service can terminate or amend these permits if, in its opinion, such termination is required in the public interest. A termination or amendment of any of our permits could have a materially adverse effect on our business and operations. In order to undertake improvements and new development, we must apply for permits and other approvals. These efforts, if unsuccessful, could impact our expansion efforts. Furthermore, Congress may materially increase the fees we pay to the Forest Service for use of these National Forest lands.

Stowe and Okemo are partially located on land we lease from the State of Vermont, and Mount Sunapee is located on land we lease from the State of New Hampshire. We are required to seek approval from such states for certain developments and improvements made to the resort. Certain other resorts are operated on land under long term leases with third parties. For example, operations at our Northstar, Park City and Mad River Mountain Resorts are conducted pursuant to long-term leases with third parties who require us to operate the Resorts in accordance with the terms of the leases and seek certain approvals from the respective landlords for improvements made to the Resorts. The initial lease term for Northstar with affiliates of EPR Properties expires in January 2027 and allows for three 10-year renewal options. We entered into a transaction agreement, master lease agreement and ancillary transaction documents with affiliate companies of Talisker Corporation ("Talisker"), and the initial lease term for our Park City resort with Talisker expires in May 2063 with six 50-year renewal options. Additionally, GTLC and Flagg Ranch operate under concessionaire agreements with the NPS that expire on December 31, 2023 and October 31, 2028, respectively. There is no guarantee that at the end of the lease/license or agreements under which we operate our Resorts we will renew or, if desired, be able to negotiate new terms that are favorable to us. Additionally, our Resorts that operate on privately-owned land are subject to local land use regulation and oversight by county and/or town governments, and we may not be able to obtain the requisite approvals needed for resort improvements or expansions. Failure to comply with the provisions, obligations and terms (including renewal requirements and deadlines) of our material permits and leases could adversely impact our operating results.

We rely on foreign government leases and landlord approvals, and are subject to certain related laws and regulations, at our international resorts.

Our international Resort operations require permits and approvals from certain foreign authorities, including the Province of British Columbia and the New South Wales and Victoria, Australia governments. Our operations at Whistler Blackcomb are located on Crown Land within the traditional territory of the Squamish and Lil'wat Nations, and the operations and future development of both Whistler Mountain and Blackcomb Mountain are governed by Master Development Agreements, which expire on February 23, 2077. We have a lease and a license for Perisher within the Kosciusko National Park which expires in June 2048, with an option to renew for an additional period of 20 years. Perisher relies on a suite of planning approvals (and existing use rights) granted under the Australian EPA Act to operate the resort. Strategic planning documents have been adopted to provide a framework for the assessment and approval of future development at the resort. Perisher also holds a number of environmental approvals to regulate its operations, including an environment protection license and a suite of dangerous goods licenses related to the storage of diesel, heating oil and propane in storage tanks across the resort. Each of Falls Creek and a majority of Hotham is located in the Alpine National Park in Victoria, Australia that is permanently reserved under the Crown Land Act and subject to the ARM Act. The ARM Act established the Falls Creek RMB and the Hotham RMB, which is responsible for the management and collection of fees from Falls Creek and Hotham, respectively, and the ARM Regulations give each of the Falls Creek RMB and the Hotham RMB certain discretion over the operations of Falls Creek and Hotham, respectively, including the authority to (i) declare the snow season, (ii) temporarily close the applicable resort if entry would be a significant danger to public safety, and (iii) determine which portions of the applicable resort are open to the public and the activities that are permitted on those portions of such resort. There is no guarantee that at the end of the initial lease/ license or agreements under which we operate our Resorts we will renew or, if desired, be able to negotiate new terms that are favorable to us. Failure to comply with the provisions, obligations and terms (including renewal requirements and deadlines) of our material permits and leases could adversely impact our operating results.

We are subject to extensive environmental and health and safety laws and regulations in the ordinary course of business.

Our operations are subject to a variety of federal, state, local and foreign environmental laws and regulations including those relating to air emissions, discharges to water, storage, treatment and disposal of wastes and other liquids, land use, remediation of contaminated sites, protection of natural resources such as wetlands and sustainable visitor or tourist use and enjoyment. For example, future expansions of certain of our mountain facilities must comply with applicable forest plans approved under the National Forest Management Act, federal, state and foreign wildlife protection laws or local zoning requirements, and in Vermont, our operations must comply with Act 250, which regulates the impacts of development to, among other things, waterways, air, wildlife and earth resources, and any projects must be completed pursuant to a Master Plan. In addition, most projects to improve, upgrade or expand our ski areas are subject to environmental review under the NEPA, FRPA, Act 250, the CEQA, the Australian NPW Act, the Australian EPA Act or the Australian EP Act, as applicable. Our ski area improvement proposals may not be approved or may be approved with modifications that substantially increase the cost or decrease the

desirability of implementing the project. From time to time our operations are subject to inspections by environmental regulators or other regulatory agencies. We are also subject to worker health and safety requirements as well as various state and local public health laws, rules, regulations and orders related to COVID-19, including mask and social distancing requirements. We believe our operations are in substantial compliance with applicable material environmental, health and safety requirements. However, our efforts to comply do not eliminate the risk that we may be held liable, incur fines or be subject to claims for damages, and that the amount of any liability, fines, damages or remediation costs may be material for, among other things, the presence or release of regulated materials at, on or emanating from properties we now or formerly owned or operated, newly discovered environmental impacts or contamination at or from any of our properties, or changes in environmental laws and regulations or their enforcement.

Changes in security and privacy laws and regulations could increase our operating costs, increase our exposure to fines and litigation, and adversely affect our ability to market our products, properties and services effectively.

The information, security, and privacy requirements imposed by applicable laws and governmental regulation and the payment card industry are increasingly demanding in the U.S. and other jurisdictions where we operate. Maintaining compliance with applicable security and privacy regulations may increase our operating costs or our exposure to potential fines and litigation in connection with the enforcement of such regulations, or otherwise impact our ability to market our products, properties and services to our guests. Any future changes or restrictions in U.S. or international privacy laws could also adversely affect our operating, including our ability to transfer guest data. Changes in U.S. or international law affecting marketing, solicitation or privacy, could adversely affect our marketing activities and force changes in our marketing strategy or increase the costs of marketing. If access to lists of potential customers from travel service providers or other companies with whom we have relationships was prohibited or otherwise restricted, our ability to develop new customers and introduce them to our products could be impaired.

We rely on information technology to operate our businesses and maintain our competitiveness, and any failure to adapt to technological developments or industry trends could harm our business or competitive position.

We depend on the use of sophisticated information technology and systems for central reservations, point of sale, marketing, customer relationship management and communication, procurement, maintaining the privacy of guest and employee data, administration and technologies we make available to our guests. We must continuously improve and upgrade our systems and infrastructure to offer enhanced products, services, features and functionality, while maintaining the reliability and integrity of our systems, network security and infrastructure. We may not be able to maintain our existing systems or replace or introduce new technologies and systems as quickly as we would like or in a cost-effective manner, which may keep us from achieving the desired results in a timely manner, to the extent anticipated, or at all. Also, we may be unable to devote adequate financial resources to new technologies and systems in the future. If any of these events occur, our business and financial performance could suffer.

We may not be able to hire, train, reward and retain adequate team members and determine and maintain adequate staffing, including our seasonal workforce, which may impact our ability to achieve our operating, growth and financial objectives.

Our long-term growth and profitability depend partially on our ability to recruit and retain high-quality employees to work in and manage our Resorts. Adequate staffing and retention of qualified employees is a critical factor affecting our guests' experiences in our Resorts. Maintaining adequate staffing requires precise workforce planning which has been complicated and is unpredictable due the impacts of the COVID-19 pandemic on guest preferences and on labor markets. The market for the most qualified talent continues to be competitive and we must provide competitive wages, benefits and workplace conditions to attract and retain our most qualified employees. Year round employees may seek other employment and seasonal employees may decline to return, to be re-hired, or to be hired for the first time. Personal or public health concerns related to COVID-19 might make some employees and potential candidates reluctant to work in enclosed environments such as our hotels, restaurants and retail/rental stores. Resort-area housing could be even more limited than usual, making it difficult for employees to obtain available, affordable housing.

Our mountain and lodging operations are highly dependent on a large seasonal workforce. We recruit year-round to fill thousands of seasonal staffing needs each season and work to manage seasonal wages and the timing of the hiring process to ensure the appropriate workforce is in place. Furthermore, we cannot guarantee that we will be able to recruit and hire adequate seasonal personnel as the business requires. Changes in immigration laws could also impact our workforce because we recruit and hire foreign nationals as part of our seasonal workforce. For example, as a result of a 2020 executive order in the United States suspending the issuance of several visas for foreign workers, we were unable to hire foreign nationals for the 2020/2021 North America ski season. A shortage of international workers based on immigration and cultural exchange limitations, failure to recruit and retain new domestic employees in a timely manner, higher than expected attrition levels, or increased wages all

could affect our ability to open and operate parts of our Resorts, deliver guest service at traditional margins or achieve our labor cost objectives.

We are subject to risks associated with our workforce, including increased labor costs.

We are subject to various federal, state and foreign laws governing matters such as minimum wage requirements, sick leave pay, overtime compensation and other working conditions, work authorization requirements, discrimination and family and medical leave. Cost of labor and labor-related benefits are primary components in the cost of our operations. Labor shortages, affordable employee housing shortages and increased employee turnover and health care mandates could also increase our labor costs and labor-related benefits. As minimum wage rates increase, including further potential federal and state legislative changes to the minimum wage rate, we may need to increase not only the wages of our minimum wage employees but also the wages paid to employees at wage rates that are above the minimum wage. During Fiscal 2021, we announced a substantial investment in our employees by increasing the minimum wage to \$15 at our Resorts across Colorado, California, Utah, Washington, New York and Vermont, as well as other increases at our Resorts in the eastern U.S. From time to time, we have also experienced non-union employees attempting to unionize. While only a very small portion of our employees are unionized at present, we may experience additional union activity in the future, which could lead to disruptions in our business, increases in our operating costs and/or constraints on our operating flexibility. These potential labor impacts could adversely impact our results of operations.

If we do not retain our key personnel, our business may suffer.

The success of our business is heavily dependent on the leadership of key management personnel, including our senior executive officers. If any of these persons were to leave, it could be difficult to replace them, and our business could be harmed. We do not maintain "key-man" life insurance on any of our employees.

Our business depends on the quality and reputation of our brands, and any deterioration in the quality or reputation of these brands, including as a result of misappropriation of our intellectual property or the risk of accidents occurring at our mountain resorts or competing mountain resorts, may reduce visitation and negatively impact our operations.

A negative public image or other adverse events could affect the reputation of one or more of our mountain Resorts, other destination resorts, hotel properties and other businesses or more generally impact the reputation of our brands. Any resulting harm on our business may be immediate without affording us an opportunity for redress or correction. Our ability to attract and retain guests depends, in part, upon the external perceptions of the Company, the quality and safety of our Resorts, services and activities, including summer activities, and our corporate and management integrity. While we maintain and promote an on-mountain safety program, there are inherent risks associated with our Resort activities. From time to time in the past, accidents and other injuries have occurred on Resort property. An accident or an injury at any of our Resorts or at resorts operated by competitors, particularly an accident or injury involving the safety of guests and employees that receives media attention, could negatively impact our brand or reputation, cause loss of consumer confidence in us, reduce visitation at our Resorts, and negatively impact our results of operations.

The considerable expansion in the use of social media over recent years has compounded the impact of negative publicity. Information posted on social media platforms at any time may be adverse to our interests or may be inaccurate, each of which may harm our reputation or business. If the reputation or perceived quality of our brands declines, our market share, reputation, business, financial condition or results of operations could be adversely impacted. Additionally, our intellectual property, including our trademarks, domain names and other proprietary rights, constitutes a significant part of our value. Any misappropriation, infringement or violation of our intellectual property rights could also diminish the value of our brands and their market acceptance, competitive advantages or goodwill, which could adversely affect our business.

Our acquisitions might not be successful.

In recent years, we have completed numerous acquisitions and may continue to acquire certain mountain resorts, hotel properties and other businesses complementary to our own, as well as developable land in proximity to our Resorts. Acquisitions are complex to evaluate, execute and integrate. We cannot ensure that we will be able to accurately evaluate or successfully integrate and manage acquired mountain resorts, properties and businesses and increase our profits from these operations. We continually evaluate potential acquisitions both domestically and internationally and intend to actively pursue acquisition opportunities, some of which could be significant. As a result, we face various risks from acquisitions, including:

- our evaluation of the synergies and/or long-term benefits of an acquired business;
- our inability to integrate acquired businesses into our operations as planned;
- diversion of our management's attention;

- increased expenditures (including legal, accounting and due diligence expenses, higher administrative costs to support the acquired entities, information technology, personnel and other integration expenses);
- potential increased debt leverage;
- potential issuance of dilutive equity securities;
- litigation arising from acquisition activity;
- potential impairment of goodwill, intangible or tangible assets; and
- unanticipated problems or liabilities.

In addition, we run the risk that any new acquisitions may fail to perform in accordance with expectations, and that estimates of the costs of improvements and integration for such properties may prove inaccurate.

Our international operations subject us to additional risks.

As a result of the acquisitions of Whistler Blackcomb in Canada and Perisher, Hotham and Falls Creek in Australia, and potential future international acquisitions, we have and may continue to increase our operations outside of the United States. We are accordingly subject to a number of risks relating to doing business internationally, any of which could significantly harm our business. These risks include:

- restriction on the transfer of funds to and from foreign countries, including potentially negative tax consequences;
- currency exchange rates;
- increased exposure to general market and economic conditions outside the United States;
- additional political risk;
- compliance with international laws and regulations (including anti-corruption regulations, such as the U.S. Foreign Corrupt Practices Act);
- data security, including requirements that local customer data be stored locally and not transferred to other jurisdictions; and
- foreign tax treaties and policies.

Exchange rate fluctuations could result in significant foreign currency gains and losses and affect our business results.

We are exposed to currency translation risk because the local currency utilized in the operations of Whistler Blackcomb, Perisher, Hotham and Falls Creek are different than our functional currency, the U.S. dollar. As a result, changes in foreign exchange rates, in particular between the Canadian dollar, Australian dollar and the U.S. dollar, affect the amounts we record for our foreign assets, liabilities, revenues and expenses, and could have a negative effect on our financial results. We currently do not enter into hedging arrangements to minimize the impact of foreign currency fluctuations. We expect that our exposure to foreign currency exchange rate fluctuations will increase as our international operations grow and if we acquire additional international resorts.

We are subject to tax laws and regulations in multiple jurisdictions, and changes to those laws and regulations or interpretations thereof or adverse determinations by tax authorities may adversely affect us.

We are subject to income and other taxes in the United States and in multiple foreign jurisdictions. Due to economic and political conditions, tax rates in various jurisdictions may be subject to significant change. Our effective tax rates could be affected by changes in the mix of earnings in countries with differing statutory tax rates, changes in the valuation of deferred tax assets and liabilities, or changes in tax laws or their interpretation.

We are also subject to the examination of tax returns and other tax matters by the Internal Revenue Service ("IRS") and other tax authorities and governmental bodies. We regularly assess the likelihood of an adverse outcome resulting from these examinations to determine the adequacy of our provision for taxes. There can be no assurance as to the outcome of these examinations. If our effective tax rates were to increase or if the ultimate determination of our taxes owed is for an amount in excess of amounts previously accrued, our financial condition, operating results and cash flows could be adversely affected.

Risks Relating to Our Capital Structure

Our stock price is highly volatile.

The market price of our stock is highly volatile and subject to wide fluctuations in response to factors such as the following, some of which are beyond our control:

- quarterly variations in our operating results;
- operating results that vary from the expectations of securities analysts and investors;

- change in valuations, including our real estate held for sale;
- · changes in the overall travel, gaming, hospitality and leisure industries;
- changes in expectations as to our future financial performance, including financial estimates by securities analysts and investors or such guidance provided by us;
- announcements by us or companies in the travel, gaming, hospitality and leisure industries of significant contracts, acquisitions, dispositions, strategic partnerships, joint ventures, capital commitments, plans, prospects, service offerings or operating results;
- additions or departures of key personnel;
- future sales of our securities;
- trading and volume fluctuations;
- other risk factors as discussed herein; and
- other unforeseen events.

Stock markets in the U.S. have often experienced extreme price and volume fluctuations that are unrelated to the performance of any specific company or industry. Market fluctuations, as well as general political and economic conditions including acts of terrorism, military conflicts, outbreak of a contagious disease, prolonged economic uncertainty, a recession or interest rate or currency rate fluctuations, could adversely affect the market price of our stock.

We cannot provide assurance that we will pay dividends, or if paid, that dividend payments will be consistent with historical levels.

We have generally paid quarterly dividends since fiscal 2011, which are funded through cash flow from operations, available cash on hand and borrowings under our Credit Facilities. The declaration of dividends is subject to the discretion of our Board of Directors, and is limited by applicable state law concepts of available funds for distribution, as well as contractual restrictions. As a result, the amount, if any, of the dividends to be paid in the future will depend upon a number of factors, including our available cash on hand, anticipated cash needs, overall financial condition, restrictions contained in our Eighth Amended and Restated Credit Agreement (the "Vail Holdings Credit Agreement"), any future contractual restrictions, future prospects for earnings and cash flows, as well as other factors considered relevant by our Board of Directors. In addition, our Board of Directors may also suspend the payment of dividends at any time if it deems such action to be in the best interests of the Company and its stockholders. For example, on April 1, 2020, in response to actions taken in response to COVID-19, we announced that our Board of Directors suspended our quarterly dividend for at least two quarters, which such suspension continued throughout Fiscal 2021. Additionally, during the period that we are subject to the Financial Covenants Temporary Waiver Period (See "Risks Relating to Our Capital Structure-Restrictions imposed by the terms of our indebtedness may prevent or limit our future business plans."), we are prohibited from paying any dividends or making share repurchases, unless (x) no default or potential default exists under the Vail Holdings Credit Agreement and (y) we have liquidity of at least \$300.0 million, and the aggregate amount of dividends paid and share repurchases made by us during the Financial Covenants Temporary Waiver Period may not exceed \$38.2 million in any fiscal quarter. If we do not pay dividends, the price of our common stock must appreciate for investors to realize a gain on their investment in Vail Resorts, Inc. This appreciation may not occur and our stock may in fact depreciate in value. On September 22, 2021, our Board of Directors approved a cash dividend of \$0.88 per share payable on October 22, 2021 to stockholders of record as of October 5, 2021. Additionally, a Canadian dollar equivalent dividend on the Exchangeco Shares will be payable on October 22, 2021 to the shareholders of record as of October 5, 2021. We expect to fund the dividend with available cash on hand and will do so pursuant to the restrictions under the Financial Covenants Temporary Waiver Period.

Our indebtedness could adversely affect our financial condition and our ability to operate our business, to react to changes in the economy or our industry, to fulfill our obligations under our various notes, to pay our other debts, and could divert our cash flow from operations for debt payments.

We have a substantial amount of debt, which requires significant interest and principal payments. As of July 31, 2021, we had \$2.9 billion in total indebtedness outstanding. This amount includes (i) \$575.0 million in aggregate principal amount of 0.0% convertible notes due 2026 (the "0.0% Convertible Notes"), (ii) \$600.0 million aggregate principal amount of our unsecured senior notes issued on May 4, 2020 (the "6.25% Notes"), (iii) \$1.1 billion of indebtedness pursuant to the term loan facility under the Vail Holdings Credit Agreement, (iv) \$44.9 million of indebtedness under our credit agreement at Whistler Blackcomb (the "Whistler Credit Agreement"), (v) \$351.8 million with respect to our obligation associated with the Canyons long-term lease, (vi) \$114.2 million with respect to the EPR Secured Notes under the master credit and security agreements and other related agreements with EPT Ski Properties, Inc. and its affiliates ("EPR"), as amended (collectively, the "EPR Agreements," and together with the Vail Holdings Credit Agreement and the Whistler Credit Agreement, the "Credit Agreements," and such facilities, the "Credit Facilities") and (vii) \$51.5 million with respect to the EB-5 development notes under the U.S. EB-5 Program. Our borrowings under the Vail Holdings Credit Agreement are subject to interest rate changes substantially increasing our risk to changes in interest rates. Borrowings under the Vail Holdings Credit Agreement, including

the term loan facility, currently bear interest annually at a rate of LIBOR plus 2.50% and, for amounts in excess of \$400.0 million, LIBOR is subject to a floor of 0.25% (during the Financial Covenants Temporary Waiver Period, as defined below). Subsequent to the expiration of the Financial Covenants Temporary Waiver Period (as defined below), interest rate margins may fluctuate based upon the ratio of our Net Funded Debt to Adjusted EBITDA on a trailing four-quarter basis. We also have, on a cumulative basis, minimum lease payment obligations under operating leases of approximately \$297.8 million as of July 31, 2021. Our level of indebtedness and minimum lease payment obligations could have important consequences. For example, it could:

- make it more difficult for us to satisfy our obligations under our outstanding debt;
- increase our vulnerability to general adverse economic and industry conditions;
- require us to dedicate a substantial portion of our cash flow from operations to payments on our indebtedness, including the annual payments under the Canyons lease, thereby reducing the availability of our cash flow to fund working capital, capital expenditures, real estate developments, marketing efforts and other general corporate purposes;
- limit our flexibility in planning for, or reacting to, changes in our business and the industry in which we operate;
- place us at a competitive disadvantage compared to our competitors that have less debt;
- limit our ability to borrow additional funds, refinance debt, or obtain additional financing for working capital, capital expenditures, debt service requirements, acquisitions or other general corporate purposes;
- make it difficult for us to satisfy our obligations, including debt service requirements under our outstanding debt; and
- cause potential or existing customers to not contract with us due to concerns over our ability to meet our financial obligations, such as insuring against our professional liability risks, under such contracts.

Furthermore, our debt under our Credit Facilities bears interest at variable rates, which may be impacted by potential future changes in interest rates due to reference rate reform. We may be able to incur additional indebtedness in the future. The terms of our Credit Facilities, the 0.0% Convertible Notes and the 6.25% Notes do not fully prohibit us from doing so. If we incur additional debt, the related risks that we face could intensify.

Restrictions imposed by the terms of our indebtedness may prevent us from capitalizing on business opportunities.

The operating and financial restrictions and covenants in our Credit Facilities and the indenture governing the 6.25% Notes may adversely affect our ability to finance future operations or capital needs or to engage in other business activities and strategic initiatives that may be in our long-term best interests.

Our Credit Facilities impose significant operating and financial restrictions on us. These restrictions limit our ability and the ability of our subsidiaries to, among other things:

- incur or guarantee additional debt or issue capital stock;
- pay dividends and make other distributions on, or redeem or repurchase, capital stock;
- make certain investments;
- incur certain liens;
- enter into transactions with affiliates;
- merge or consolidate;
- enter into agreements that restrict the ability of subsidiaries to make dividends, distributions or other payments to us or the guarantors;
- designate restricted subsidiaries as unrestricted subsidiaries; and
- transfer or sell assets.

On April 28, 2020 and most recently amended on December 18, 2020, we entered into an amendment to the Vail Holdings Credit Agreement, pursuant to which we are exempt from complying with the agreement's maximum leverage ratio and minimum interest coverage ratio financial maintenance covenants for each of the fiscal quarters ending July 31, 2020 through January 31, 2022 (unless we make a one-time irrevocable election to terminate such exemption period prior to such date) (such period, the "Financial Covenants Temporary Waiver Period"), after which we will again be required to comply with such covenants starting with the fiscal quarter ending April 30, 2022 (or such earlier fiscal quarter as elected by us). Additionally, pursuant to this amendment, we are required to comply with a monthly minimum liquidity test (defined as unrestricted cash and temporary cash investments of Vail Resorts, Inc. and its restricted subsidiaries and available commitments under our revolving credit facility) of not less than \$150.0 million until such date that Vail Holdings, Inc. delivers a compliance certificate for the Company and its subsidiaries' first fiscal quarter following the end of the Financial Covenants Temporary Waiver Period.

During the Financial Covenants Temporary Waiver Period, we are prohibited from taking the following actions (unless majority approval of the lenders is obtained under the Vail Holdings Credit Agreement):

- paying any dividends or making share repurchases, unless (x) no default or potential default exists under the Vail Holdings Credit Agreement and (y) the Company has liquidity of at least \$300.0 million, and the aggregate amount of dividends paid and share repurchases made by the Company during the Financial Covenants Temporary Waiver Period may not exceed \$38.2 million in any fiscal quarter;
- incurring any indebtedness secured by the collateral under the Vail Holdings Credit Agreement other than pursuant to the existing revolving commitments under the Vail Holdings Credit Agreement; and
- making certain non-ordinary course investments in similar businesses, joint ventures and unrestricted subsidiaries unless the Company has liquidity of at least \$300.0 million.

The indenture governing the 6.25% Notes contains a number of significant restrictions and covenants that limit our ability to:

- grant or permit liens;
- engage in sale/leaseback transactions; and
- engage in a consolidation or merger, or sell, transfer or otherwise dispose of all or substantially all of our assets.

In addition, the Whistler Credit Agreement contains restrictions on the ability of Whistler Mountain Resort Limited Partnership and Blackcomb Skiing Enterprises Limited Partnership (together "The WB Partnerships") and their respective subsidiaries, and the EPR Agreements contain restrictions on the ability of Peak Resorts and its subsidiaries, to make dividends, distributions or other payments to us or the guarantors. We and our subsidiaries are subject to other covenants, representations and warranties in respect of our Credit Facilities, including financial covenants as defined in the Credit Agreements. Events beyond our control, including the impact of the ongoing COVID-19 pandemic, may affect our ability to comply with these covenants.

As a result of these restrictions, we will be limited as to how we conduct our business and we may be unable to raise additional debt or equity financing to compete effectively or to take advantage of new business opportunities. The terms of any future indebtedness we may incur could include more restrictive covenants. We may not be able to maintain compliance with our financial covenants in the future and, if we fail to do so, we may not be able to obtain waivers from the lenders and/or amend the covenants.

There can be no assurance that we will meet the financial covenants contained in our Credit Facilities, when in effect. If we breach any of these restrictions or covenants, or suffer a material adverse change which restricts our borrowing ability under our Credit Facilities, we would not be able to borrow funds thereunder without a waiver. Any inability to borrow could have an adverse effect on our business, financial condition and results of operations. In addition, a breach, if uncured, could cause a default under the applicable agreement(s) governing our indebtedness, in which case such we may be required to repay these borrowings before their due date. We may not have or be able to obtain sufficient funds to make these accelerated payments. If we are forced to refinance these borrowings on less favorable terms or cannot refinance these borrowings, our results of operations and financial condition could be adversely affected.

We may not continue to repurchase our common stock pursuant to our share repurchase program, and any such repurchases may not enhance long-term stockholder value. Share repurchases could also increase the volatility of the price of our common stock and could diminish our cash reserves.

In March 2006, our Board of Directors approved a share repurchase program, authorizing the Company to repurchase up to 3,000,000 shares of common stock. In July 2008, the Board of Directors increased the authorization by an additional 3,000,000 shares, and in December 2015, the Board increased the authorization by an additional 1,500,000 shares for a total authorization to repurchase up to 7,500,000 shares. Since inception of its share repurchase program through July 31, 2021, the Company has repurchased 6,161,141 shares at a cost of approximately \$404.4 million. As of July 31, 2021, 1,338,859 shares remained available to repurchase under the existing share repurchase program which has no expiration date.

Although our Board of Directors has approved a share repurchase program, the share repurchase program does not obligate us to repurchase any specific dollar amount or to acquire any specific number of shares. The timing and amount of repurchases, if any, will depend upon several factors, including market and business conditions, our liquidity and capital resources, the trading price of our common stock and the nature of other investment opportunities. The repurchase program may be limited, suspended or discontinued at any time without prior notice. In addition, repurchases of our common stock pursuant to our share repurchase program could cause our stock price to be higher than it would be in the absence of such a program and could potentially reduce the market liquidity for our stock. Additionally, our share repurchase program could diminish our cash reserves, which may impact our ability to finance future growth and to pursue possible future strategic opportunities and acquisitions. There can be no assurance that any share repurchases will enhance stockholder value because the market price of

our common stock may decline below levels at which we repurchased shares of stock. Although our share repurchase program is intended to enhance long-term stockholder value, there is no assurance that it will do so and short-term stock price fluctuations could reduce the program's effectiveness.

General Risk Factors

We are subject to litigation in the ordinary course of business.

We are, from time to time, subject to various asserted or unasserted legal proceedings and claims. Any such proceedings or claims, regardless of merit, could be time consuming and expensive to defend and could divert management's attention and resources. While we believe we have adequate insurance coverage and/or accrue for loss contingencies for all known matters that are probable and can be reasonably estimated, we cannot provide any assurance that the outcome of all current or future litigation proceedings and claims will not have a material adverse effect on us and our results of operations.

We are subject to complex and evolving accounting regulations and use certain estimates and judgments that may differ significantly from actual results.

Implementation of existing and future legislation, rulings, standards and interpretations from the Financial Accounting Standards Board or other regulatory bodies could affect the presentation of our financial statements and related disclosures. Future regulatory requirements could significantly change our current accounting practices and disclosures. Such changes in the presentation of our financial statements and related disclosures could change an investor's interpretation or perception of our financial position and results of operations.

We use many methods, estimates and judgments in applying our accounting policies (see "Critical Accounting Policies" in Item 7 of this Form 10-K). Such methods, estimates and judgments are, by their nature, subject to substantial risks, uncertainties and assumptions, and factors may arise over time that lead us to change our methods, estimates and judgments. Changes in those methods, estimates and judgments could significantly affect our results of operations.

Anti-takeover provisions affecting us could prevent or delay a change of control that is beneficial to our stockholders.

Provisions of our certificate of incorporation and bylaws, provisions of our debt instruments and other agreements and provisions of applicable Delaware law and applicable federal and state regulations may discourage, delay or prevent a merger or other change of control that holders of our securities may consider favorable. These provisions could:

- delay, defer or prevent a change in control of our Company;
- discourage bids for our securities at a premium over the market price;
- adversely affect the market price of, and the voting and other rights of the holders of our securities; or
- impede the ability of the holders of our securities to change our management.

ITEM 1B. UNRESOLVED STAFF COMMENTS.

None.

ITEM 2. PROPERTIES.

The following table sets forth the principal properties that we own or lease for use in our operations:

Location	Ownership	Use
Afton Alps, MN	Owned	Ski resort operations, including ski lifts, ski trails, clubhouse, buildings, commercial space and other improvements
Alpine Valley Resort, OH	Owned	Ski resort operations, including ski lifts, ski trails, golf course, clubhouse, buildings, commercial space and other improvements
Arrowhead Mountain, CO	Owned	Ski resort operations, including ski lifts, ski trails, buildings and other improvements, property management and commercial space
Attitash Mountain, NH (279 acres)	SUP	Ski trails, ski lifts, buildings and other improvements
BC Housing RiverEdge, CO	26% Owned	Employee housing facilities

Location	Ownership	Use
Bachelor Gulch Village, CO	Owned	Ski resort operations, including ski lifts, ski trails, buildings and other improvements, property management and commercial space
Beaver Creek Resort, CO	Owned	Ski resort operations, including ski lifts, ski trails, buildings and other improvements, property management, commercial space and real estate held for sale or development
Beaver Creek Mountain, CO (3,849 acres)	SUP	Ski trails, ski lifts, buildings and other improvements
Beaver Creek Mountain Resort, CO	Owned	Golf course, clubhouse, commercial space and residential condominium units
Big Boulder Mountain, PA	Owned	Ski trails, ski lifts, buildings and other improvements
Boston Mills/Brandywine, OH	Owned	Ski trails, ski lifts, buildings and other improvements
Breckenridge Ski Resort, CO	Owned	Ski resort operations, including ski lifts, ski trails, buildings and other improvements, property management, commercial space and real estate held for sale or development
Breckenridge Mountain, CO (5,702 acres)	SUP	Ski trails, ski lifts, buildings and other improvements
Breckenridge Terrace, CO	50% Owned	Employee housing facilities
Broomfield, CO	Leased	Corporate offices
Colter Bay Village, WY	Concessionaire contract	Lodging and dining facilities
Crested Butte Mountain Resort, CO	Owned	Buildings, other improvements and land used for operation of Crested Butte Mountain Resort
Crested Butte Mountain Resort, CO (4,350 acres)	SUP	Ski trails, ski lifts, buildings and other improvements
Crotched Mountain, NH	Owned	Ski trails, ski lifts, buildings and other improvements
Double Tree by Hilton Breckenridge, CO	Owned	Lodging, dining and conference facilities
Eagle-Vail, CO	Owned	Warehouse facility
Edwards, CO	Leased	Administrative offices
Falls Creek Alpine Resort, Victoria, Australia (1,112 acres)	Leased	Ski resort operations, including ski lifts, ski trails, buildings and other improvements
Headwaters Lodge & Cabins at Flagg Ranch, WY	Concessionaire contract	Lodging and dining facilities
Heavenly Mountain Resort, CA & NV	Owned	Ski resort operations, including ski lifts, ski trails, buildings and other improvements and commercial space
Heavenly Mountain, CA & NV (7,050 acres)	SUP	Ski trails, ski lifts, buildings and other improvements
Hidden Valley Resort, MO	Owned	Ski trails, ski lifts, buildings and other improvements
Hotham Alpine Resort, Victoria, Australia (791 acres)	Leased	Ski resort operations, including ski lifts, ski trails, buildings and other improvements
Hotham Airport, Victoria, Australia	Owned	Regional airport
Hunter Mountain, NY	Owned	Ski resort operations, including ski lifts, ski trails, golf course, clubhouse, buildings, commercial space and other improvements.
Jack Frost Ski Resort, PA	Owned	Ski trails, ski lifts, buildings and other improvements
Jackson Hole Golf & Tennis Club, WY	Owned	Golf course, clubhouse, tennis and dining facilities
Jackson Lake Lodge, WY	Concessionaire contract	Lodging, dining and conference facilities
Jenny Lake Lodge, WY	Concessionaire contract	Lodging and dining facilities
Keystone Conference Center, CO	Owned	Conference facility
Keystone Lodge, CO	Owned	Lodging, spa, dining and conference facilities

Location	Ownership	Use
Keystone Resort, CO	Owned	Ski resort operations, including ski lifts, ski trails, buildings and other improvements, commercial space, property management, dining and real estate held for sale or development
Keystone Mountain, CO (8,376 acres)	SUP	Ski trails, ski lifts, buildings and other improvements
Keystone Ranch, CO	Owned	Golf course, clubhouse and dining facilities
Kirkwood Mountain Resort, CA	Owned	Ski resort operations, including ski lifts, ski trails, buildings and other improvements, property management and commercial space
Kirkwood Mountain, CA (2,330 acres)	SUP	Ski trails, ski lifts, buildings and other improvements
Liberty Mountain Resort, PA	Owned	Ski resort operations, including ski lifts, ski trails, golf course, clubhouse, buildings, and other improvements
Mad River Mountain, OH	Leased	Ski trails, ski lifts, buildings and other improvements
Mount Snow, VT (894 acres)	SUP	Ski resort operations, including ski lifts, ski trails, golf course, clubhouse, buildings, commercial space and other improvements.
Mount Sunapee Resort, NH (850 acres)	Leased	Ski resort operations, including ski lifts, ski trails, buildings and other improvements and commercial space
Mt. Brighton, MI	Owned	Ski resort operations, including ski lifts, ski trails, buildings, commercial space and other improvements
Mt. Mansfield, VT (approximately 1,400 acres)	Leased	Ski trails, ski lifts, buildings and other improvements used for operation of Stowe Mountain Resort
Northstar California Resort, CA (7,200 acres)	Leased	Ski trails, ski lifts, golf course, commercial space, dining facilities, buildings and other improvements
Northstar Village, CA	Leased	Commercial space, ski resort operations, dining facilities, buildings, property management and other improvements
Okemo Mountain Resort, VT	Owned	Ski resort operations, including ski lifts, ski trails, buildings and other improvements, property management and commercial space
Okemo Mountain, VT (1,223 acres)	Leased	Ski resort operations, including ski lifts, ski trails, dining facilities, buildings and other improvements
Paoli Peaks, IN	Owned/Leased	Ski trails, ski lifts, buildings and other improvements
Park City Mountain, UT (8,900 acres)	Leased	Ski resort operations including ski lifts, ski trails, buildings, commercial space, dining facilities, property management, conference facilities and other improvements (including areas previously referred to as Canyons Resort, UT)
Park City Mountain, UT (220 acres)	Owned	Ski trails, ski lifts, dining facilities, commercial space, buildings, real estate held for sale or development and other improvements
Perisher Ski Resort, NSW, Australia (3,335 acres)	Owned/Leased/ Licensed	Ski trails, ski lifts, dining facilities, commercial space, railway, buildings, lodging, conference facilities and other improvements
Red Cliffs Lodge, CA	Leased	Dining facilities, ski resort operations, commercial space, administrative offices
Red Sky Ranch, CO	Owned	Golf courses, clubhouses, dining facilities and real estate held for sale or development
River Course at Keystone, CO	Owned	Golf course and clubhouse
Roundtop Mountain Resort, PA	Owned	Ski resort operations, including ski lifts, ski trails, buildings, commercial space and other improvements
Seasons at Avon, CO	Leased/50% Owned	Administrative offices and commercial space
Snow Creek, MO	Owned	Ski trails, ski lifts, buildings and other improvements
SSI Venture, LLC ("VRR") Properties; CO, CA, NV, UT, MN & BC, Canada	Owned/Leased	Approximately 265 rental and retail stores (of which approximately 120 stores are currently held under lease) for recreational products, and 5 leased warehouses
Ski Tip Lodge, CO	Owned	Lodging and dining facilities
Stevens Pass, WA	Owned	Employee housing and guest parking facilities

Location	Ownership	Use
Stevens Pass Mountain, WA (2,443 acres)	SUP	Ski trails, ski lifts, buildings and other improvements
Stevens Pass Ski Resort, WA	Owned	Ski resort operations, including ski lifts, ski trails, buildings and other improvements and commercial space
Stowe Mountain Resort, VT	Owned	Ski resort operations, including ski lifts, ski trails, buildings and other improvements and commercial space
The Arrabelle at Vail Square, CO	Owned	Lodging, spa, dining and conference facilities
The Lodge at Vail, CO	Owned	Lodging, spa, dining and conference facilities
The Osprey at Beaver Creek, CO	Owned	Lodging, dining and conference facilities
The Tarnes at Beaver Creek, CO	31% Owned	Employee housing facilities
Tenderfoot Housing, CO	50% Owned	Employee housing facilities
The Pines Lodge at Beaver Creek, CO	Owned	Lodging, dining and conference facilities
Vail Mountain, CO	Owned	Ski resort operations, including ski lifts, ski trails, buildings and other improvements, property management, commercial space and real estate held for sale or development
Vail Mountain, CO (12,353 acres)	SUP	Ski trails, ski lifts, buildings and other improvements
Whistler Blackcomb Resort, BC, Canada	75% Owned	Ski resort operations, including ski lifts, ski trails, buildings and other improvements, property management, commercial space and real estate held for sale or development
Whistler Mountain and Blackcomb Mountain, BC, Canada	MDA	Ski resort operations, including ski lifts, ski trails, buildings and other improvements
Whistler Blackcomb Resort, BC, Canada	Leased	Employee housing facilities
Whitetail Resort, PA	Owned	Ski resort operations, including ski lifts, ski trails, golf course, buildings, commercial space and other improvements
Wildcat Mountain, NH	SUP/Owned	Ski trails, ski lifts, buildings and other improvements
Wilmot Mountain, WI	Owned	Ski trails, ski lifts, buildings and other improvements

Many of our properties are used across all segments in complementary and interdependent ways.

ITEM 3. LEGAL PROCEEDINGS.

We are a party to various lawsuits arising in the ordinary course of business. We believe that we have adequate insurance coverage and/or have accrued for all loss contingencies for asserted and unasserted matters and that, although the ultimate outcome of such claims cannot be ascertained, current pending and threatened claims are not expected, individually or in the aggregate, to have a material adverse impact on our financial position, results of operations and cash flows.

ITEM 4. MINE SAFETY DISCLOSURES.

Not applicable.

PART II

ITEM 5. MARKET FOR REGISTRANT'S COMMON EQUITY, RELATED STOCKHOLDER MATTERS AND ISSUER PURCHASES OF EQUITY SECURITIES.

Market and Stockholders

Our common stock is traded on the New York Stock Exchange ("NYSE") under the symbol "MTN." As of September 20, 2021, 40,391,129 shares of common stock were outstanding, held by approximately 258 holders of record.

Dividend Policy

In fiscal 2011, our Board of Directors approved the commencement of a regular quarterly cash dividend on our common stock, subject to quarterly declaration, which has typically been increased on an annual basis. We announced on April 1, 2020 that we would be suspending the declaration of our quarterly dividend in response to the impacts of the COVID-19 pandemic, which such suspension has continued throughout the year ended July 31, 2021 ("Fiscal 2021"). Additionally, pursuant to the Fourth Amendment of the Vail Holdings Credit Agreement (as defined below), we are prohibited from paying any dividends during the Financial Covenants Temporary Waiver Period (as defined below) unless (x) no default or potential default exists under the Vail Holdings Credit Agreement and (y) the Company has liquidity (as defined below) of at least \$300.0 million, and the aggregate amount of dividends paid and share repurchases made by the Company during the Financial Covenants Temporary Waiver Period may not exceed \$38.2 million in any fiscal quarter. The amount, if any, of dividends to be paid in the future will depend on our available cash on hand, anticipated cash needs, overall financial condition, restrictions contained in our Vail Holdings Credit Agreement, future prospects for earnings and cash flows, as well as other factors considered relevant by our Board of Directors. On September 22, 2021, our Board of Directors approved a cash dividend of \$0.88 per share payable on October 22, 2021 to stockholders of record as of October 5, 2021. Additionally, a Canadian dollar equivalent dividend on the Exchangeco Shares will be payable on October 22, 2021 to the shareholders of record as of October 5, 2021. We expect to fund the dividend with available cash on hand and will do so pursuant to the restrictions under the Financial Covenants Temporary Waiver Period.

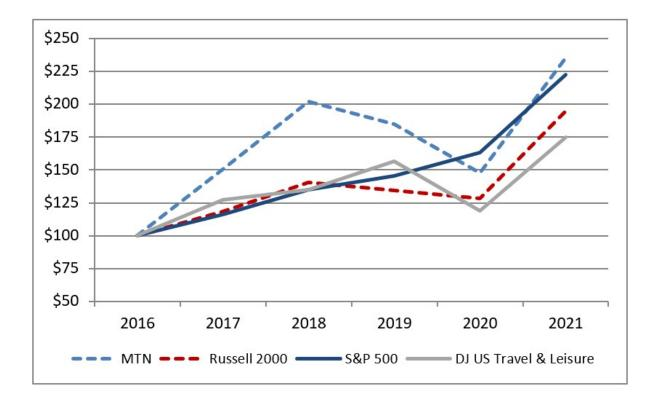
Repurchase of Equity Securities

The Company did not repurchase any shares of common stock during the fourth quarter of Fiscal 2021. The share repurchase program is conducted under authorizations made from time to time by our Board of Directors. On March 9, 2006, the Company's Board of Directors approved a share repurchase program, authorizing the Company to repurchase up to 3,000,000 shares of common stock. On July 16, 2008, the Company's Board of Directors increased the authorization by an additional 3,000,000 shares, and on December 4, 2015, the Company's Board of Directors increased the authorization by an additional 1,500,000 shares for a total authorization to repurchase shares of up to 7,500,000 shares. Since inception of this stock repurchase program through July 31, 2021, the Company has repurchased 6,161,141 shares at a cost of approximately \$404.4 million. As of July 31, 2021, 1,338,859 shares remained available to repurchase under the existing repurchase authorization. Repurchases under these authorizations may be made from time to time at prevailing prices as permitted by applicable laws, and subject to market conditions and other factors. The timing as well as the number of Vail Shares that may be repurchased under the program will depend on several factors, including our future financial performance, our available cash resources and competing uses for cash that may arise in the future, the restrictions in our Vail Holdings Credit Agreement, prevailing prices of Vail Shares that become available for sale at prices that we believe are attractive. These authorizations have no expiration date.

Performance Graph

The total return graph below is presented for the period from the beginning of our fiscal year ended July 31, 2017 through the end of Fiscal 2021. The comparison assumes that \$100 was invested at the beginning of the period in our common stock ("MTN"), The Russell 2000 Stock Index, The Standard & Poor's 500 Stock Index and the Dow Jones U.S. Travel and Leisure Stock Index, with dividends reinvested where applicable. We include the Dow Jones U.S. Travel and Leisure Index as we believe we compete in the travel and leisure industry.

The performance graph is not deemed filed with the Securities and Exchange Commission ("SEC") and is not to be incorporated by reference into any of our filings under the Securities Act of 1933 or the Exchange Act, unless such filings specifically incorporate the performance graph by reference therein.



	As of July 31,								
		2016	2017	2018		2019	2020	2021	
Vail Resorts, Inc.	\$	100.00 \$	150.40 \$	201.87	\$	185.01 \$	147.98 \$	235.20	
Russell 2000	\$	100.00 \$	118.43 \$	140.61	\$	134.34 \$	128.15 \$	194.71	
Standard & Poor's 500	\$	100.00 \$	116.03 \$	134.87	\$	145.63 \$	163.02 \$	222.40	
Dow Jones U.S. Travel and Leisure	\$	100.00 \$	127.25 \$	134.84	\$	156.47 \$	119.00 \$	174.84	

ITEM 6. SELECTED FINANCIAL DATA.

The following table presents selected historical consolidated financial data derived from our Consolidated Financial Statements for the periods indicated. The financial data for our fiscal years ended and as of July 31, 2017 through July 31, 2021 should be read in conjunction with those Consolidated Financial Statements, related notes thereto and Management's Discussion and Analysis of Financial Condition and Results of Operations. The table presented below is unaudited. The data presented below is in thousands, except for diluted net income per share attributable to Vail Resorts, Inc., cash dividends declared per share, effective ticket price ("ETP"), average daily rate ("ADR") and revenue per available room ("RevPAR") amounts.

	Year ended July 31,									
	2021 ⁽¹⁾⁽²⁾ 2020 ⁽¹⁾⁽²⁾⁽³⁾ 2019 ⁽¹⁾ 2018 ⁽¹⁾							2017 ⁽¹⁾		
Statement of Operations Data:										
Total net revenue	\$	1,909,710	\$	1,963,704	\$	2,271,575	\$	2,011,553	\$	1,907,218
Total segment operating expense		1,376,658		1,466,380		1,571,738		1,396,023		1,322,841
Other operating expense, net		(272,036)		(273,935)		(223,568)		(206,713)		(205,121)
Other expense, net		(135,833)		(106,956)		(77,304)		(68,725)		(30,807)
Income before (provision) benefit from income taxes	\$	125,183	\$	116,433	\$	398,965	\$	340,092	\$	348,449
Net Income and Dividends:										
Net income ⁽⁴⁾	\$	124,457	\$	109,055	\$	323,493	\$	401,320	\$	231,718
Net income attributable to Vail Resorts, Inc. (4)	\$	127,850	\$	98,833	\$	301,163	\$	379,898	\$	210,553
Diluted net income per share attributable to Vail										
Resorts, Inc. ⁽⁴⁾	\$	3.13	\$	2.42	\$	7.32	\$	9.13	\$	5.22
Cash dividends declared per share	\$	—	\$	5.28	\$	6.46	\$	5.046	\$	3.726
Other Segment Data:										
Mountain										
Skier visits ⁽⁵⁾		14,852		13,483		14,998		12,345		12,047
ETP ⁽⁶⁾	\$	72.49	\$	67.72	\$	68.89	\$	71.31	\$	67.93
Lodging										
ADR ⁽⁷⁾	\$	322.15	\$	310.76	\$	300.47	\$	300.90	\$	302.80
RevPAR ⁽⁸⁾	\$	85.99	\$	90.37	\$	121.81	\$	131.08	\$	127.95
Real Estate										
Real estate held for sale or investment ⁽⁹⁾	\$	95,615	\$	96,844	\$	101,021	\$	99,385	\$	103,405
Other Balance Sheet Data:										
Cash and cash equivalents (10)	\$	1,243,962	\$	390,980	\$	108,850	\$	178,145	\$	117,389
Total assets ⁽¹¹⁾	\$	6,251,056	\$	5,244,232	\$	4,426,077	\$	4,064,984	\$	4,110,718
Long-term debt, net (including long-term debt due										
within one year)		2,850,292		2,450,799		1,576,260		1,272,732		1,272,421
Net Debt ⁽¹²⁾	\$	1,606,330	\$	2,059,819	\$	1,467,410	\$	1,094,587	\$	1,155,032
Total Vail Resorts, Inc. stockholders' equity	\$	1,594,599	\$	1,316,742	\$	1,500,627	\$	1,589,434	\$	1,571,156

(1) We have completed several acquisitions of destination mountain resorts and regional ski areas during the past five years, which impacts comparability between years, including Peak Resorts (acquired September 2019); Falls Creek and Hotham (acquired April 2019); Crested Butte, Mount Sunapee and Okemo (acquired September 2018); Stevens Pass (acquired August 2018); Stowe (acquired June 2017); and Whistler Blackcomb (acquired October 2016).

(2) Financial results for the years ended July 31, 2021 and 2020 were impacted by the deferral of approximately \$120.9 million of season pass revenue, as well as approximately \$2.9 million of related deferred costs, that would have been recognized during the year ended July 31, 2020 but were deferred and recognized primarily in the year ended July 31, 2021 as a result of credits that were offered to customers who had purchased 2019/2020 North American pass products and who purchased 2020/2021 North American pass products.

(3) Financial results for the year ended July 31, 2020 were impacted by an asset impairment of approximately \$28.4 million as a result of the effects of the COVID-19 pandemic on our Colorado resort ground transportation company.

(4) Net income, net income attributable to Vail Resorts, Inc. and diluted net income per share attributable to Vail Resorts, Inc. were positively impacted during the year ended July 31, 2018 as a result of one-time tax benefits related to comprehensive U.S. tax legislation, which also resulted in a decreased federal U.S. corporate tax rate prospectively from January 1, 2018, and excess tax benefits from employee share award exercises, as discussed subsequently in this document.

(5) A skier visit represents a person purchasing a ticket or utilizing a pass to access a destination mountain resort or regional ski area for any part of one day during a winter ski season and includes complimentary access.

(6) ETP is calculated by dividing lift revenue by total skier visits during the respective periods.

(7) ADR is calculated by dividing total room revenue (includes both owned room and managed condominium unit revenue) by the number of occupied rooms during the respective periods.

(8) RevPAR is calculated by dividing total room revenue (includes both owned room and managed condominium unit revenue) by the number of rooms that are available to guests during the respective periods.

(9) Real estate held for sale or investment includes all land, development costs and other improvements associated with real estate held for sale or investment.

(10) Cash and cash equivalents exclude restricted cash.

(11) We adopted a new lease accounting standard on August 1, 2019 using a modified retrospective transition method, in which reporting periods beginning on August 1, 2019 are presented under the new standard, while prior periods were not adjusted and continue to be reported in accordance with the previously applicable accounting guidance. As a result of adopting the new lease accounting standard, the Company recorded \$221.8 million of right-of-use ("ROU") assets and \$254.2 million of related total operating lease liabilities in the Consolidated Balance Sheet as of August 1, 2019.

(12) Net Debt, a non-GAAP financial measure, is defined as long-term debt, net plus long-term debt due within one year less cash and cash equivalents. Refer to the end of the Results of Operations section of Item 7. "Management's Discussion and Analysis of Financial Condition and Results of Operations" for a reconciliation of long-term debt, net to Net Debt.

ITEM 7. MANAGEMENT'S DISCUSSION AND ANALYSIS OF FINANCIAL CONDITION AND RESULTS OF OPERATIONS.

The following Management's Discussion and Analysis of Financial Condition and Results of Operations ("MD&A") should be read in conjunction with the Consolidated Financial Statements and notes related thereto included in this Form 10-K. To the extent that the following MD&A contains statements which are not of a historical nature, such statements are forward-looking statements which involve risks and uncertainties. These risks include, but are not limited to, those discussed in Item 1A. "Risk Factors" in this Form 10-K. The following discussion and analysis should be read in conjunction with the Forward-Looking Statements section and Item 1A. "Risk Factors" each included in this Form 10-K.

The MD&A includes discussion of financial performance within each of our three segments. We have chosen to specifically include segment Reported EBITDA (defined as segment net revenue less segment operating expense, plus or minus segment equity investment income or loss and for the Real Estate segment, plus gain or loss on sale of real property) in the following discussion because we consider this measurement to be a significant indication of our financial performance. We utilize segment Reported EBITDA in evaluating our performance and in allocating resources to our segments. Net Debt (defined as long-term debt, net plus long-term debt due within one year less cash and cash equivalents) is included in the following discussion because we consider this measurement to be a significant indication of our available capital resources. We also believe that Net Debt is an important measurement as it is an indicator of our ability to obtain additional capital resources for our future cash needs. Resort Reported EBITDA (which is Resort Reported EBITDA plus segment Reported EBITDA from our Real Estate segment) and Net Debt are not measures of financial performance or liquidity defined under accounting principles generally accepted in the United States ("GAAP"). Refer to the end of the Results of Operations section for a reconciliation of net income attributable to Vail Resorts, Inc. to Total Reported EBITDA and long-term debt, net to Net Debt.

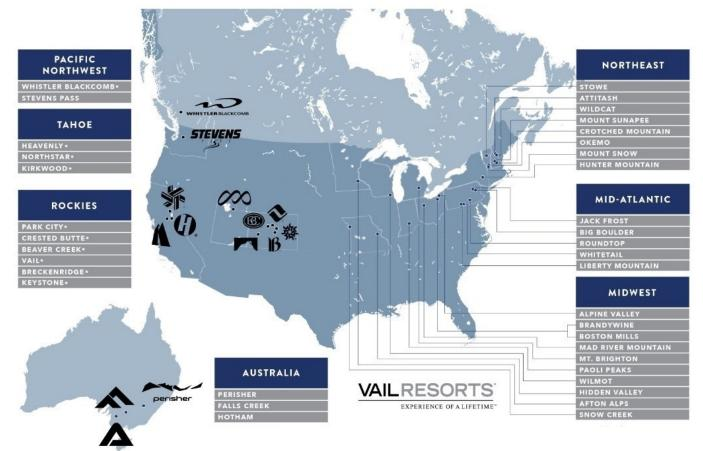
Items excluded from Reported EBITDA and Net Debt are significant components in understanding and assessing financial performance or liquidity. Reported EBITDA and Net Debt should not be considered in isolation or as an alternative to, or substitute for, net income, net change in cash and cash equivalents or other financial statement data presented in the Consolidated Financial Statements as indicators of financial performance or liquidity. Because Resort Reported EBITDA, Total Reported EBITDA and Net Debt are not measurements determined in accordance with GAAP and are thus susceptible to varying calculations, Resort Reported EBITDA, Total Reported EBITDA and Net Debt, as presented herein, may not be comparable to other similarly titled measures of other companies. In addition, our segment Reported EBITDA (i.e. Mountain, Lodging and Real Estate), the measure of segment profit or loss required to be disclosed in accordance with GAAP, may not be comparable to other similarly titled measures of other companies.

Overview

Our operations are grouped into three integrated and interdependent segments: Mountain, Lodging and Real Estate. We refer to "Resort" as the combination of the Mountain and Lodging segments. The Mountain, Lodging and Real Estate segments represented approximately 89%, 11% and 0%, respectively, of our net revenue for Fiscal 2021.

Mountain Segment

In the Mountain segment, the Company operates the following 37 destination mountain resorts and regional ski areas:



*Denotes a destination mountain resort, which generally receives a meaningful portion of skier visits from long-distance travelers, as opposed to our regional ski areas, which tend to generate skier visits predominantly from their respective local markets.

Additionally, we operate ancillary services, including ski school, dining and retail/rental operations, and for our Australian ski areas, including lodging and transportation operations. Mountain segment revenue is seasonal, with the majority of revenue earned from our North American destination mountain resorts and regional ski areas (collectively, our "Resorts") occurring in our second and third fiscal quarters and the majority of revenue earned from our Australian ski areas occurring in our first and fourth fiscal quarters. Our North American Resorts are typically open for business from mid-November through mid-April, which is the peak operating season for the Mountain segment, and our Australian ski areas are typically open for business from June to early October. Our single largest source of Mountain segment revenue is the sale of lift tickets (including pass products), which represented approximately 64%, 53% and 53% of Mountain segment net revenue for Fiscal 2021, the fiscal year ended July 31, 2020 ("Fiscal 2020") and the fiscal year ended July 31, 2019 ("Fiscal 2019"), respectively.

Lift revenue is driven by volume and pricing. Pricing is impacted by both absolute pricing, as well as the demographic mix of guests, which impacts the price points at which various products are purchased. The demographic mix of guests that visit our North American mountain resorts is divided into two primary categories: (1) out-of-state and international ("Destination") guests and (2) in-state and local ("Local") guests. For the 2020/2021 North American ski season, Destination guests comprised approximately 52% of our North American destination mountain resort skier visits (excluding complimentary access), while Local guests comprised approximately 48%, which compares to approximately 58% and 42%, respectively, for the 2019/2020 North American ski season and approximately 57% and 43%, respectively, for the 2018/2019 North American ski season. Skier visitation at our regional ski areas is largely comprised of Local guests. Destination guests generally purchase our higher-priced lift tickets (including pass products) and utilize more ancillary services such as ski school, dining and retail/rental, as well as lodging at or around our mountain resorts. The impacts of COVID-19, including travel restrictions, had a disproportionately adverse impact on Destination visitation, particularly international guests, as demand for long-distance travel was lower than normal throughout the 2020/2021 North American ski season. Additionally, Destination guest visitation is less likely to be impacted by changes in the weather during the current ski season, but may be more impacted by adverse economic conditions, the global geopolitical climate or weather conditions in the immediately preceding ski season. Local guests tend to be more value-oriented and weather sensitive.

We offer a variety of pass products for all of our Resorts marketed towards both Destination and Local guests. Our pass product offerings range from providing access to one or a combination of our Resorts for a certain number of days to our Epic Pass, which allows pass holders unlimited and unrestricted access to all of our Resorts. The Epic Day Pass is a customizable one to seven day pass product purchased in advance of the season, for those skiers and riders who expect to ski a certain number of days during the season, and which is available in two tiers of resort access offerings. For the 2021/2022 North American ski season, we reduced prices of our entire portfolio of pass products by 20%. Our pass program provides a compelling value proposition to our guests, which in turn assists us in developing a loyal base of customers who commit to ski at our Resorts generally in advance of the ski season and typically ski more days each season at our Resorts than those guests who do not buy pass products. Additionally, we have entered into strategic long-term season pass alliance agreements with third-party mountain resorts including Telluride Ski Resort in Colorado, Sun Valley Resort in Idaho, Snowbasin Resort in Utah, Hakuba Valley and Rusutsu Resort in Japan, Resorts of the Canadian Rockies in Canada, Les 3 Vallées in France, 4 Vallées in Switzerland, Skirama Dolomiti in Italy and Ski Arlberg in Austria, which further increases the value proposition of our pass products. As such, our pass program drives strong customer loyalty, mitigates exposure to more weather sensitive guests, generates additional ancillary spending and provides cash flow in advance of winter season operations. In addition, our pass program attracts new guests to our Resorts. All of our pass products, including the Epic Pass and Epic Day Pass, are predominately sold prior to the start of the ski season. Pass product revenue, although primarily collected prior to the ski season, is recognized in the Consolidated Statements of Operations throughout the ski season primarily based on historical visitation (excluding visitation data for Fiscal 2020, which we do not believe is indicative of future visitation due to the early resort closures associated with COVID-19 in March 2020).

Lift revenue consists of pass product lift revenue ("pass revenue") and non-pass product lift revenue ("non-pass revenue"). Approximately 61%, 51% and 47% of total lift revenue was derived from pass revenue for Fiscal 2021, Fiscal 2020 and Fiscal 2019, respectively (including the impact of the deferral of pass product revenue from Fiscal 2020 to Fiscal 2021 as a result of the Credit Offer, as defined below). Additionally, lift revenue for Fiscal 2021 was impacted by the Company only allowing pass product holders to access the Resorts during the early portion of the 2020/2021 North American ski season, as well as the Company utilizing a reservation system, which limited capacity for both pass product holders and non-pass lift tickets.

The cost structure of our mountain resort operations has a significant fixed component with variable expenses including, but not limited to, land use permit or lease fees, credit card fees, retail/rental cost of sales and labor, ski school labor and expenses associated with dining operations. As such, profit margins can fluctuate greatly based on the level of revenues associated with visitation.

Lodging Segment

Operations within the Lodging segment include (i) ownership/management of a group of luxury hotels through the RockResorts brand proximate to our Colorado and Utah mountain resorts; (ii) ownership/management of non-RockResorts branded hotels and condominiums proximate to our North American Resorts; (iii) National Park Service ("NPS") concessionaire properties including Grand Teton Lodge Company ("GTLC"); (iv) a Colorado resort ground transportation company; and (v) mountain resort golf courses.

The performance of our lodging properties (including managed condominium units and our Colorado resort ground transportation company) proximate to our mountain resorts is closely aligned with the performance of the Mountain segment and generally experiences similar seasonal trends, particularly with respect to visitation by Destination guests. Revenues from

such properties represented approximately 64%, 73% and 70% of Lodging segment net revenue (excluding Lodging segment revenue associated with reimbursement of payroll costs) for Fiscal 2021, Fiscal 2020 and Fiscal 2019, respectively. Management primarily focuses on Lodging net revenue excluding payroll cost reimbursements and Lodging operating expense excluding reimbursed payroll costs (which are not measures of financial performance under GAAP) as the reimbursements are made based upon the costs incurred with no added margin; as such, the revenue and corresponding expense have no effect on our Lodging Reported EBITDA, which we use to evaluate Lodging segment performance. Revenue of the Lodging segment during our first and fourth fiscal quarters is generated primarily by the operations of our NPS concessionaire properties (as their operating season generally occurs from June to the end of September); mountain resort golf operations and seasonally lower volume from our other owned and managed properties and businesses.

Real Estate Segment

The principal activities of our Real Estate segment include the sale of land parcels to third-party developers and planning for future real estate development projects, including zoning and acquisition of applicable permits. We continue undertaking preliminary planning and design work on future projects and are pursuing opportunities with third-party developers rather than undertaking our own significant vertical development projects. Additionally, real estate development projects by third-party developers most often result in the creation of certain resort assets that provide additional benefit to the Mountain segment. We believe that, due to our low carrying cost of real estate land investments, we are well situated to promote future projects by third-party developers while limiting our financial risk. Our revenue from the Real Estate segment and associated expense can fluctuate significantly based upon the timing of closings and the type of real estate being sold, causing volatility in the Real Estate segment's operating results from period.

Recent Trends, Risks and Uncertainties

We have identified the following significant factors (as well as uncertainties associated with such factors) that could impact our future financial performance:

- COVID-19 has led to travel restrictions and other adverse economic impacts including reduced consumer confidence, an increase in unemployment rates and volatility in global and local economies. Our operations continue to be negatively impacted by COVID-19 and associated government mandated restrictions, including capacity limitations, travel restrictions, and mask and social distancing requirements. Additionally, we may impose our own COVID-19 related restrictions in addition to what is required by state and local governments in the interest of safety for our guests, employees and resort communities. Although we are uncertain as to the ultimate severity and duration of the COVID-19 pandemic as well as the related global or other travel restrictions and other adverse impacts, we have seen a significant negative change in performance and our future performance could also be negatively impacted. In addition, the North American economy may be impacted by economic challenges in North America or declining or slowing growth in economies outside of North America, accompanied by devaluation of currencies, rising inflation, trade tariffs and lower commodity prices. We cannot predict the ultimate impact that the global economic uncertainty as a result of COVID-19 will have on overall travel and leisure spending or more specifically, on our guest visitation, guest spending or other related trends for the upcoming 2021/2022 North American ski season.
- In the prior year, we announced the early closure of the 2019/2020 North American ski season for our Resorts, lodging properties and retail stores beginning on March 15, 2020. These actions (the "Resort Closures") had a significant adverse impact on our results of operations for the year ended July 31, 2020. Additionally, on April 27, 2020, we announced that we would offer credits to customers who had purchased 2019/2020 North American pass products and who purchased 2020/2021 North American pass products on or before September 17, 2020 (the "Credit Offer"). The Credit Offer discounts ranged from a minimum of 20% to a maximum of 80% for season pass holders, depending on the number of days the pass holder used their pass product during the 2019/2020 season and a credit, with no minimum, but up to 80% for multi-day pass products, such as the Epic Day Pass, based on total unused days. As a result of the Credit Offer to 2019/2020 pass product holders, we delayed the recognition of approximately \$120.9 million of season pass deferred revenue, as well as approximately \$2.9 million of related deferred costs, that would have been recognized in Fiscal 2020 and which was instead primarily recognized in the second and third quarters of Fiscal 2021.
- The ongoing impacts of the COVID-19 pandemic resulted in reduced visitation and decreased spending for the 2020/2021 North American ski season compared to the prior year through March 14, 2021, the equivalent date that we closed our Resorts early for the 2019/2020 North American ski season due to the outbreak of COVID-19. These declines were primarily driven by reduced demand for Destination visitation at our western resorts and COVID-19 related capacity limitations, which were further impacted by snowfall levels that were well below average at our Colorado, Utah and Tahoe resorts from the early season throughout the holiday season. Visitation and spending was also particularly

impacted in regions where heightened COVID-19 restrictions were in place, including Whistler Blackcomb, Tahoe and Vermont. However, results continued to improve as the season progressed, primarily as a result of stronger Destination visitation at our Colorado and Utah resorts, including improved lift ticket purchases. Whistler Blackcomb's results were disproportionately impacted as compared to our broader Mountain segment as a result of the Canadian travel restrictions and border closures, and were further impacted by the early closure of Whistler Blackcomb on March 30, 2021 following a provincial health order issued by the government of British Columbia due to an increase in COVID-19 cases in the region. Our Fiscal 2021 first quarter results were negatively impacted by Mount Hotham and Falls Creek, which opened for the 2020 Australian ski season on July 6, 2020, but we decided to close them four days later due to a "stay at home" order put in place by the Victorian government and specifically for the Melbourne metropolitan area, which represents the majority of visitors for Mount Hotham and Falls Creek, as a result of a reemergence of COVID-19 in the region. Additionally, our Australian ski areas were also impacted by "stay at home" orders and periodic resort closures during the 2021 ski season, which had a negative impact on our Fiscal 2021 fourth quarter results. The ongoing impacts of COVID-19 also resulted in reduced occupancy at our lodging properties during the 2019/2020 North American ski season following our early closure in March 2020, as well as during the 2020/2021 North American ski season. We closed our GTLC facilities including Jackson Lake Lodge and Jenny Lake Lodge during the summer of 2020, implemented restrictions on guided activities and in-restaurant dining, and temporarily closed many other facilities, which negatively impacted results for the first quarter of Fiscal 2021. These actions, trends, and the COVID-19 pandemic in general, had a significant adverse impact on our results of operations for the Fiscal 2020 and Fiscal 2021, and may continue to have a material, negative impact on our resorts and lodging properties for the fiscal year ending July 31, 2022 ("Fiscal 2022").

- The timing and amount of snowfall can have an impact on Mountain and Lodging revenue, particularly with regard to skier visits and the duration and frequency of guest visitation. To help mitigate this impact, we sell a variety of pass products prior to the beginning of the ski season which results in a more stabilized stream of lift revenue. In March 2021, we began our pass product sales program for the 2021/2022 North American ski season, which included a 20% reduction in price for all pass products. Pass product sales through September 17, 2021 for the upcoming 2021/2022 North American ski season increased approximately 42% in units and approximately 17% in sales dollars as compared to the period in the prior year through September 18, 2020, without deducting for the value of any redeemed credits provided to certain North American pass product sales through September 17, 2021 increased approximately 67% in units and approximately 45% in sales dollars as compared to the period through September 20, 2019, with pass product sales adjusted to include Peak Resorts pass sales in both periods. Pass product sales are adjusted to eliminate the impact of foreign currency by applying an exchange rate of \$0.79 between the Canadian dollar and U.S. dollar in all periods for Whistler Blackcomb. We cannot predict if this favorable trend will continue through the fall 2021 North American pass sales campaign or the overall impact that pass sales will have on lift revenue for the 2021/2022 North American ski season.
- Prior to the 2020/2021 North American ski season, we introduced Epic Coverage, which is included with the purchase of all pass products for no additional charge. Epic Coverage provides refunds in the event of certain resort closures and certain qualifying travel restrictions (e.g. for COVID-19), giving pass product holders a refund for any portion of the season that is lost due to qualifying circumstances. Additionally, Epic Coverage provides a refund for qualifying personal circumstances that were historically covered by our pass insurance program, including for eligible injuries, job losses and many other personal events. The estimated amount of refunds reduces the amount of pass product revenue recognized. We believe our estimate of refund amounts are reasonable; however, actual results could vary materially from such estimates, and we could be required to refund significantly higher amounts than estimated.

Additionally, for the 2020/2021 North American ski season, we introduced Epic Mountain Rewards, a program which provides pass product holders a discount of 20% off on-mountain food and beverage, lodging, group ski school lessons, equipment rentals and more at our North American owned and operated Resorts. Epic Mountain Rewards constitutes an option to our guests to purchase additional products and services from us at a discount and as a result, we allocate a portion of the pass product transaction price to these other lines of business.

• As of July 31, 2021, we had \$1,244.0 million of cash and cash equivalents as well as \$417.7 million available under the revolver component of our Eighth Amended and Restated Credit Agreement, dated as of August 15, 2018 and as amended most recently on December 18, 2020 (the "Vail Holdings Credit Agreement"), which represents the total commitment of \$500.0 million less certain letters of credit outstanding of \$82.3 million. Additionally, we have a credit facility which supports the liquidity needs of Whistler Blackcomb (the "Whistler Credit Agreement"). As of July 31, 2021, we had C\$243.1 million (\$194.9 million) available under the revolver component of the Whistler Credit

Agreement (which represents the total commitment of C\$300.0 million (\$240.5 million) less outstanding borrowings of C\$56.0 million (\$44.9 million) and a letter of credit outstanding of C\$0.9 million (\$0.7 million)).

On December 18, 2020, we entered into the Fourth Amendment to our Vail Holdings Credit Agreement (the "Fourth Amendment"). Pursuant to the Fourth Amendment, among other terms, we are exempt from complying with the Vail Holdings Credit Agreement's leverage ratio, senior secured leverage ratio, and interest coverage ratio financial maintenance covenants for each of the fiscal quarters ending through January 31, 2022 (unless we make a one-time irrevocable election to terminate such exemption prior to such date) (such period, the "Financial Covenants Temporary Waiver Period"), after which we will again be required to comply with such covenants starting with the fiscal quarter ending April 30, 2022 (or such earlier fiscal quarter as elected by us). During the Financial Covenants Temporary Waiver Period, we are subject to other restrictions which will limit our ability to make future acquisitions, investments, distributions to stockholders, share repurchases or incur additional debt. Additionally, on December 18, 2020, we completed an offering of \$575.0 million in aggregate principal amount of 0.0% convertible senior notes due 2026 (the "0.0% Convertible Notes") in a private placement conducted pursuant to Rule 144A under the Securities Act of 1933, as amended (the "Securities Act"). The 0.0% Convertible Notes are senior, unsecured obligations that do not bear regular interest, and the principal amount of the 0.00% Convertible Notes does not accrete. The notes will mature on January 1, 2026, unless earlier repurchased, redeemed or converted. See Liquidity and Capital Resources for additional information.

We believe that our existing cash and cash equivalents, availability under our credit agreements and the expected positive cash flow from operating activities of our Mountain and Lodging segments less resort capital expenditures will continue to provide us with sufficient liquidity to fund our operations.

Results of Operations

Summary

Shown below is a summary of operating results for Fiscal 2021, Fiscal 2020 and Fiscal 2019 (in thousands):

	Year ended July 31,							
		2021	2020	2019				
Net income attributable to Vail Resorts, Inc.	\$	127,850 \$	98,833 \$	301,163				
Income before provision for income taxes	\$	125,183 \$	116,433 \$	398,965				
Mountain Reported EBITDA	\$	550,389 \$	500,080 \$	678,594				
Lodging Reported EBITDA		(5,733)	3,269	28,100				
Resort Reported EBITDA	\$	544,656 \$	503,349 \$	706,694				
Real Estate Reported EBITDA	\$	(4,582) \$	(4,128) \$	(4,317)				

A discussion of segment results, including reconciliations of net income attributable to Vail Resorts, Inc. to Total Reported EBITDA, and other items can be found below. The consolidated results of operations, including any consolidated financial metrics pertaining thereto, include the operations of Peak Resorts (acquired September 24, 2019), Falls Creek and Hotham (acquired April 4, 2019), Triple Peaks (acquired September 27, 2018) and Stevens Pass (acquired August 15, 2018), prospectively from their respective dates of acquisition.

The Resort Closures had a significant adverse impact on our results of operations for Fiscal 2020. Additionally, COVID-19 continued to have an adverse impact on our results of operations for Fiscal 2021, as further described below in our segment results of operations.

The sections titled "Fiscal 2021 compared to Fiscal 2020" and "Fiscal 2020 compared to Fiscal 2019" in each of the Mountain and Lodging segment discussions below provide comparisons of financial and operating performance for Fiscal 2021 to Fiscal 2020 and Fiscal 2020 to Fiscal 2019, respectively, unless otherwise noted.

Mountain Segment

Mountain segment operating results for Fiscal 2021, Fiscal 2020 and Fiscal 2019 are presented by category as follows (in thousands, except ETP):

						Percent	age
		Yea	r ended July 31	,		Increase/(De	ecrease)
	2021		2020		2019	2021/2020	2020/2019
Mountain net revenue:							
Lift	\$ 1,076,578	\$	913,091	\$	1,033,234	17.9 %	(11.6)%
Ski school	144,227		189,131		215,060	(23.7)%	(12.1)%
Dining	90,329		160,763		181,837	(43.8)%	(11.6)%
Retail/rental	227,993		270,299		320,267	(15.7)%	(15.6)%
Other	150,751		177,159		205,803	(14.9)%	(13.9)%
Total Mountain net revenue	1,689,878		1,710,443		1,956,201	(1.2)%	(12.6)%
Mountain operating expense:							
Labor and labor-related benefits	452,352		473,365		507,811	(4.4)%	(6.8)%
Retail cost of sales	76,565		96,497		121,442	(20.7)%	(20.5)%
Resort related fees	69,768		75,044		96,240	(7.0)%	(22.0)%
General and administrative	253,279		239,412		233,159	5.8 %	2.7 %
Other	294,223		327,735		320,915	(10.2)%	2.1 %
Total Mountain operating expense	1,146,187		1,212,053		1,279,567	(5.4)%	(5.3)%
Mountain equity investment income, net	6,698		1,690		1,960	296.3 %	(13.8)%
Mountain Reported EBITDA	\$ 550,389	\$	500,080	\$	678,594	10.1 %	(26.3)%
Total skier visits	14,852		13,483		14,998	10.2 %	(10.1)%
ETP	\$ 72.49	\$	67.72	\$	68.89	7.0 %	(1.7)%

Mountain Reported EBITDA includes \$20.3 million, \$17.4 million and \$16.5 million of stock-based compensation expense for Fiscal 2021, Fiscal 2020 and Fiscal 2019, respectively.

Fiscal 2021 compared to Fiscal 2020

Mountain Reported EBITDA increased \$50.3 million, or 10.1%, primarily due to the impact of the prior year Resort Closures, including the deferral of \$120.9 million of pass product revenue from Fiscal 2020 to Fiscal 2021 as a result of the Credit Offer to 2019/2020 North American pass product holders, as well as cost discipline efforts in the current year associated with lower levels of operations. These increases were partially offset by limitations and restrictions on our North American winter operations and closures, limitations and restrictions at Perisher, Falls Creek and Hotham during both the 2020 and 2021 Australian ski seasons. Additionally, Whistler Blackcomb's performance was negatively impacted in the current year due to the continued closure of the Canadian border to international guests and was further impacted by the resort closing earlier than expected on March 30, 2021 following a provincial health order issued by the government of British Columbia. Mountain segment results also include \$1.0 million and \$13.6 million of acquisition and integration related expenses for Fiscal 2021 and Fiscal 2020, respectively, which are recorded within Mountain other operating expense. Additionally, operating results from Whistler Blackcomb, which are translated from Canadian dollars to U.S. dollars, were favorably affected by increases in the Canadian dollar exchange rate relative to the U.S. dollar as compared to the prior year, resulting in an increase in Mountain Reported EBITDA of approximately \$2 million, which the Company calculated by applying current period foreign exchange rates to the prior period results.

Lift revenue increased \$163.5 million, or 17.9%, primarily due to the Company operating for the full U.S. ski season in the current year as compared to the shortened operating season in the prior year as a result of the Resort Closures, including the deferral impact of the Credit Offer from Fiscal 2020 to Fiscal 2021, partially offset by limitations and restrictions on our North American winter operations in the current year due to the ongoing impacts of COVID-19, which resulted in a decrease in non-pass visitation. Pass product revenue increased 40.6%, primarily as a result of strong North American pass sales growth for the 2020/2021 ski season, including the deferral impact of the Credit Offer which was recognized primarily during Fiscal 2021. Non-pass revenue decreased 5.7% due to reduced non-pass visitation to our Resorts, which were adversely impacted by COVID-19 related capacity limitations and snowfall levels that were well below average at our Colorado, Utah and Tahoe

resorts through the holiday season, partially offset by an increase in non-pass ETP of 10.1% in the current year. Visitation was particularly impacted in regions where heightened COVID-19 related restrictions were in place, including Whistler Blackcomb, Tahoe and Vermont. Additionally, Whistler Blackcomb's results were disproportionately impacted as compared to our broader Mountain segment performance in the current year due to the continued closure of the Canadian border to international guests, and was further impacted by the resort closing earlier than expected on March 30, 2021 following a provincial health order issued by the government of British Columbia.

Ski school revenue, dining revenue and retail/rental revenue each decreased in Fiscal 2021 compared to Fiscal 2020 primarily due to the limitations and restrictions on our North American operations during Fiscal 2021 as a result of the impacts of COVID-19 on our business.

Other revenue mainly consists of summer visitation and mountain activities revenue, employee housing revenue, guest services revenue, commercial leasing revenue, marketing and internet advertising revenue, private club revenue (which includes both club dues and amortization of initiation fees), municipal services revenue and other recreation activity revenue. Other revenue is also comprised of Australian ski area lodging and transportation revenue. For Fiscal 2021, other revenue decreased \$26.4 million, or 14.9%, primarily due to decreased mountain activities and mountain services revenue as a result of limitations and restrictions on our business in Fiscal 2021 due to COVID-19, as well as a reduction in ski pass insurance revenue as a result of the replacement of our previous ski pass insurance program with Epic Coverage for the 2020/2021 North American ski season, which is free to all pass product holders.

Operating expense decreased \$65.9 million, or 5.4%, which was primarily attributable to cost discipline efforts in the current year associated with lower levels of operations and limitations, restrictions and closures of Resort operations resulting from COVID-19. Additionally, operating expense includes \$1.0 million and \$13.6 million of acquisition and integration related expenses for Fiscal 2021 and Fiscal 2020, respectively.

Labor and labor-related benefits decreased 4.4%, primarily due to cost discipline efforts in the current year associated with limitations, restrictions and closures of our Resort operations as a result of COVID-19, as well as incremental tax credits of approximately \$10.3 million primarily associated with COVID-19 related legislation passed in Canada, partially offset by an increase in variable compensation. Retail cost of sales decreased 20.7% compared to a decrease in retail sales of 23.5%, reflecting a higher mix of aged retail products sold at reduced margins. Resort related fees decreased 7.0% primarily due to decreases in revenue on which those fees are based. General and administrative expense increased 5.8%, primarily due to a \$13.2 million charge recorded during the fourth quarter of Fiscal 2021 for a contingent obligation with respect to employment-related litigation, as well as an increase in variable compensation accruals, partially offset by incremental tax credits of approximately \$2.7 million primarily associated with COVID-19 related legislation passed in Canada and Australia. Other expense decreased 10.2% primarily due to decreases in variable operating expenses associated with reduced revenues, as well as a decrease in acquisition and integration related expenses of \$12.6 million.

Mountain equity investment income, net primarily includes our share of income from the operations of a real estate brokerage joint venture. Mountain equity investment income from the real estate brokerage company increased \$5.0 million (296.3%) for Fiscal 2021 compared to Fiscal 2020 due to a significant increase in both the number of real estate sales and the average price of those sales.

Fiscal 2020 compared to Fiscal 2019

Mountain Reported EBITDA decreased \$178.5 million, or 26.3%, primarily due to the impact of the deferral of \$120.9 million of pass product revenue during Fiscal 2020 as a result of the Credit Offer to 2019/2020 North American pass product holders from the Resort Closures and the overall impacts of the COVID-19 pandemic, which resulted in significantly reduced visitation and operations at our Resorts and retail stores for the 2019/2020 North American ski season, the 2020 Australian ski season and our 2020 North American summer operations. These decreases were partially offset by the incremental operations of Peak Resorts, Falls Creek and Hotham. Mountain segment results include \$13.6 million and \$16.4 million of acquisition and integration related expenses for Fiscal 2020 and Fiscal 2019, respectively, which are recorded within Mountain other operating expense.

Lift revenue decreased \$120.1 million, or 11.6%, primarily due to a 3.4% decrease in pass product revenue and an 18.8% decrease in non-pass revenue. Pass product revenue decreased primarily as a result of the deferral of approximately \$120.9 million of pass product revenue associated with the Credit Offer to 2019/2020 North American pass product holders, which would have been recognized during Fiscal 2020 and which was instead recognized primarily in the second and third quarters of Fiscal 2021, partially offset by a combination of an increase in pricing and units sold and increased pass sales to Destination guests, as well as the introduction of the Epic Day Pass. Non-pass revenue decreased primarily due to significantly

reduced skier visitation as a result of the Resort Closures, partially offset by an increase in non-pass ETP (excluding Peak Resorts, Falls Creek and Hotham) of 6.2% and incremental revenue from Peak Resorts, Falls Creek and Hotham of approximately \$61.4 million. Total non-pass ETP, including the impact of Peak Resorts, Falls Creek and Hotham decreased 7.3%.

Ski school revenue, dining revenue and retail/rental revenue in Fiscal 2020 all decreased compared to Fiscal 2019 due to the Resort Closures. These decreases were partially offset by incremental revenue from our acquisitions of Peak Resorts, Falls Creek and Hotham of \$18.0 million of ski school revenue, \$23.8 million of dining revenue and \$26.8 million of retail/rental revenue.

Other revenue mainly consists of summer visitation and mountain activities revenue, employee housing revenue, guest services revenue, commercial leasing revenue, marketing and internet advertising revenue, private club revenue (which includes both club dues and amortization of initiation fees), municipal services revenue and other recreation activity revenue. Other revenue is also comprised of Australian ski area lodging and transportation revenue. For Fiscal 2020, other revenue decreased as a result of the Resort Closures, partially offset by incremental revenue from Peak Resorts of approximately \$12.6 million.

Resort Closures and the associated actions taken by the Company to reduce costs resulted in a decrease in our operating expense of \$67.5 million, or 5.3%, which includes incremental operating expenses from Peak Resorts, Falls Creek and Hotham of approximately \$121.4 million, as well as \$13.6 million and \$16.4 million of acquisition and integration related expenses for Fiscal 2020 and Fiscal 2019, respectively.

Labor and labor-related benefits decreased 6.8%, which primarily resulted from cost actions associated with the Resort Closures, including decreased staffing, employee furloughs, salary reductions and reduced variable compensation accruals, as well as tax credits of approximately \$12.0 million associated with COVID-19 related legislation passed in the U.S., Canada and Australia, partially offset by incremental expenses from Peak Resorts, Falls Creek and Hotham of approximately \$50.7 million. Retail cost of sales decreased 20.5% compared to a decrease in retail sales of 20.1%. Resort related fees decreased 22.0% primarily due to decreases in revenue on which those fees are based, partially offset by incremental expenses from Peak Resorts of approximately \$4.3 million. General and administrative expense increased 2.7% primarily due to incremental expenses from Peak Resorts, Falls Creek and Hotham of approximately \$18.9 million, partially offset by a decrease in allocated corporate overhead costs, a decrease in variable compensation accruals primarily as a result of the Resort Closures and tax credits of approximately \$3.3 million associated with COVID-19 related legislation passed in the U.S., Canada and Australia. Other expense increased 2.1% primarily due to incremental operating expenses from Peak Resorts, Falls Creek and Hotham of approximately \$4.2 million, partially offset by decreases in variable compensation accruals primarily as a result of the Resort Closures and tax credits of approximately \$4.2 million, partially offset by decreases in variable operating expenses from Peak Resorts, Falls Creek and Hotham of approximately \$4.2 million, partially offset by decreases in variable operating expenses associated with the Resort Closures, as well as a decrease in acquisition and integration related expenses.

Mountain equity investment income, net primarily includes our share of income from the operations of a real estate brokerage joint venture.

Lodging Segment

Lodging segment operating results for Fiscal 2021, Fiscal 2020 and Fiscal 2019 are presented by category as follows (in thousands, except ADR and RevPAR):

							Percent	age
			Year	ended July 31,	,		Increase/(D	ecrease)
		2021		2020		2019	2021/2020	2020/2019
Lodging net revenue:								
Owned hotel rooms	\$	47,509	\$	44,992	\$	64,826	5.6 %	(30.6)%
Managed condominium rooms		72,217		76,480		86,236	(5.6)%	(11.3)%
Dining		19,068		38,252		53,730	(50.2)%	(28.8)%
Transportation		9,271		15,796		21,275	(41.3)%	(25.8)%
Golf		20,437		17,412		19,648	17.4 %	(11.4)%
Other		43,007		44,933		54,617	(4.3)%	(17.7)%
Lodging net revenue (excluding payroll cost reimbursements)		211,509		237,865		300,332	(11.1)%	(20.8)%
Payroll cost reimbursements		6,553		10,549		14,330	(37.9)%	(26.4)%
Total Lodging net revenue		218,062		248,414		314,662	(12.2)%	(21.1)%
Lodging operating expense:								
Labor and labor-related benefits		101,582		114,279		135,940	(11.1)%	(15.9)%
General and administrative		43,714		39,283		41,256	11.3 %	(4.8)%
Other		71,946		81,034		95,036	(11.2)%	(14.7)%
Lodging operating expense (excluding reimbursed payroll costs)		217,242		234,596		272,232	(7.4)%	(13.8)%
Reimbursed payroll costs		6,553		10,549		14,330	(37.9)%	(26.4)%
Total Lodging operating expense		223,795		245,145		286,562	(8.7)%	(14.5)%
Lodging Reported EBITDA	\$	(5,733)	\$	3,269	\$	28,100	(275.4)%	(88.4)%
Owned hotel statistics ⁽¹⁾								
ADR	\$	264.83	\$	266.43	\$	256.50	(0.6)%	3.9 %
RevPar	\$	122.45	\$	122.34	\$	175.45	0.1 %	(30.3)%
Managed condominium statistics ⁽¹⁾	•		•		•			()
ADR	\$	349.08	\$	328.98	\$	324.34	6.1 %	1.4 %
RevPar	\$	77.74	\$	83.10	\$	107.67	(6.5)%	(22.8)%
Owned hotel and managed condominium statistics (combined) ⁽¹⁾								
ADR	\$	322.15	\$	310.76	\$	300.47	3.7 %	3.4 %
RevPar	\$	85.99	\$	90.37	\$	121.81	(4.8)%	(25.8)%

(1) RevPAR for Fiscal 2021 and Fiscal 2020 declined from Fiscal 2019 primarily due to limitations and restrictions on our North American operations resulting from COVID-19, as well as the impact of the Resort Closures.

Lodging Reported EBITDA includes \$3.8 million, \$3.4 million and \$3.2 million of stock-based compensation expense for Fiscal 2021, Fiscal 2020 and Fiscal 2019, respectively.

Fiscal 2021 compared to Fiscal 2020

Lodging Reported EBITDA for Fiscal 2021 decreased \$9.0 million, or 275.4%, primarily as a result of limitations and restrictions on our North American operations in the current year as a result of the impacts of COVID-19, which resulted in reduced occupancy and capacity-related restrictions at our lodging properties compared to the prior year.

Revenue from managed condominium rooms, dining, transportation, and other revenue each decreased primarily as a result of the impacts of COVID-19. These decreases were partially offset by increases in revenue from golf, primarily due to strong

summer demand in Fiscal 2021, and owned hotel rooms, primarily as a result of increased revenue from GTLC and partially offset by decreases at our other lodging properties as a result of the impacts of COVID-19.

Operating expense (excluding reimbursed payroll costs) decreased 7.4%. Labor and labor related benefits decreased 11.1% primarily due to decreased staffing associated with COVID-19. General and administrative expense increased 11.3% due to an increase in allocated corporate overhead costs across all functions, including variable compensation accruals, primarily as a result of lower costs in the prior year associated with the Resort Closures. Other expense decreased 11.2% related to lower variable expenses associated with reduced revenue as a result of COVID-19.

Revenue from payroll cost reimbursement and the corresponding reimbursed payroll costs relate to payroll costs at managed hotel properties where we are the employer and all payroll costs are reimbursed by the owners of the properties under contractual arrangements. Since the reimbursements are made based upon the costs incurred with no added margin, the revenue and corresponding expense have no effect on our Lodging Reported EBITDA.

Fiscal 2020 compared to Fiscal 2019

Lodging Reported EBITDA for Fiscal 2020 decreased \$24.8 million, or 88.4%, primarily due to the impacts of the COVID-19 pandemic and the associated Resort Closures.

Primarily as a result of the Resort Closures, revenue from owned hotel rooms, managed condominium rooms, dining, transportation, golf and other revenue each decreased. The decreases resulting from the Resort Closures were partially offset by \$13.7 million of incremental revenue from Peak Resorts and Triple Peaks.

Operating expense (excluding reimbursed payroll costs) decreased 13.8%. Labor and labor related benefits decreased 15.9% primarily due to cost actions associated with the Resort Closures, including decreased staffing, employee furloughs, salary reductions and reduced variable compensation accruals, as well as tax credits of approximately \$2.2 million associated with recent COVID-19 related legislation passed in the U.S., Canada and Australia, partially offset by \$6.4 million of incremental expenses from Peak Resorts and Triple Peaks. General and administrative expense decreased 4.8% due to lower allocated corporate overhead costs primarily associated with a reduction in variable compensation accruals, as well as tax credits of approximately \$0.5 million associated with recent COVID-19 related legislation passed in the U.S., Canada and Australia. Other expenses decreased 14.7% primarily related to lower variable expenses associated with the impact of the Resort Closures, partially offset by \$4.7 million of incremental expenses from Peak Resorts and Triple Peaks.

Revenue from payroll cost reimbursement and the corresponding reimbursed payroll costs relate to payroll costs at managed hotel properties where we are the employer and all payroll costs are reimbursed by the owners of the properties under contractual arrangements. Since the reimbursements are made based upon the costs incurred with no added margin, the revenue and corresponding expense have no effect on our Lodging Reported EBITDA.

Real Estate Segment

Our Real Estate net revenue is primarily determined by the timing of closings and the mix of real estate sold in any given period. Different types of projects have different revenue and profit margins; therefore, as the real estate inventory mix changes, it can greatly impact Real Estate segment net revenue, operating expense, gain on sale of real property and Real Estate Reported EBITDA.

Real Estate segment operating results for Fiscal 2021, Fiscal 2020 and Fiscal 2019 are presented by category as follows (in thousands):

						Percent	age
		Year	ended July 31,		Increase/(Decrease)		
	2021		2020		2019	2021/2020	2020/2019
Total Real Estate net revenue	\$ 1,770	\$	4,847	\$	712	(63.5)%	580.8 %
Real Estate operating expense:							
Cost of sales (including sales commissions)	1,294		3,932		13	(67.1)%	30,146.2 %
Other	5,382		5,250		5,596	2.5 %	(6.2)%
Total Real Estate operating expense	6,676		9,182		5,609	(27.3)%	63.7 %
Gain on sale of real property	324		207		580	56.5 %	(64.3)%
Real Estate Reported EBITDA	\$ (4,582)	\$	(4,128)	\$	(4,317)	(11.0)%	4.4 %

Fiscal 2021

We did not close on any significant real estate transactions during Fiscal 2021. Other operating expense of \$5.4 million was primarily comprised of general and administrative costs, such as labor and labor-related benefits, professional services and allocated corporate overhead costs.

Fiscal 2020

During Fiscal 2020, we closed on the sale of a development land parcel for \$4.1 million which was recorded within Real Estate net revenue, with a corresponding cost of sale (including sales commission) of \$3.9 million.

Other operating expense of \$5.3 million was primarily comprised of general and administrative costs, such as labor and labor-related benefits, professional services and allocated corporate overhead costs.

Fiscal 2019

We closed on two land sales during the third quarter of Fiscal 2019 with third party developers at Keystone (One River Run site) and Breckenridge (East Peak 8 site) for proceeds of approximately \$16.0 million, including \$4.8 million associated with the sale of density for the Breckenridge property. The land parcel sales were accounted for as financing arrangements as a result of the Company's continuing involvement with the underlying assets that were sold, including but not limited to, the obligation to repurchase finished commercial space from the development projects upon completion. As a result, the estimated gain of \$3.6 million associated with the East Peak 8 site and the estimated loss of \$3.2 million associated with the One River Run site will be deferred until the Company no longer maintains continuing involvement. Additionally, the Company's future obligation to repurchase finished commercial space in the two completed projects, as well as other related capital spending, will result in total estimated capital expenditures of up to approximately \$9.5 million in future fiscal years.

Other operating expense of \$5.6 million was primarily comprised of general and administrative costs, such as labor and laborrelated benefits, professional services and allocated corporate overhead costs. Real Estate Reported EBITDA also included a gain on sale of real property of \$0.6 million for the sale of land parcels.

Other Items

In addition to segment operating results, the following items contributed to our overall financial position and results of operations (in thousands).

	Year ended July 31,						Percentage Increase/(Decrease)		
		2021		2020		2019	2021/2020	2020/2019	
Depreciation and amortization	\$ (252,585)	\$ (249,572)	\$	(218,117)	1.2 %	14.4 %	
Asset impairments	\$		\$	(28,372)	\$		(100.0)%	nm	
Change in fair value of contingent consideration	\$	(14,402)	\$	2,964	\$	(5,367)	(585.9)%	155.2 %	
Interest expense, net	\$(151,399)	\$ (106,721)	\$	(79,496)	41.9 %	34.2 %	
Foreign currency gain (loss) on intercompany loans	\$	8,282	\$	(3,230)	\$	(2,854)	356.4 %	(13.2)%	
Provision for income taxes	\$	(726)	\$	(7,378)	\$	(75,472)	(90.2)%	(90.2)%	
Effective tax rate		(0.6)%		(6.3)%		(18.9)%	(5.7 pts)	(12.6 pts)	

Depreciation and amortization. Depreciation and amortization expense for Fiscal 2021 and Fiscal 2020 increased over Fiscal 2019 primarily due to assets acquired in the Peak Resorts acquisition (incremental impact of \$24.3 million in Fiscal 2020 relative to Fiscal 2019), as well as discretionary capital projects completed at our resorts in each fiscal year.

Asset impairments. We recorded an asset impairment of approximately \$28.4 million during Fiscal 2020 as a result of the effects of COVID-19 on our Colorado resort ground transportation company, with corresponding reductions to goodwill, net of \$25.7 million and intangible assets, net and property, plant and equipment, net of \$2.7 million. See Notes to the Consolidated Financial Statements for additional information.

Change in fair value of contingent consideration. We recorded a loss of \$14.4 million during Fiscal 2021 primarily related to improved performance compared to estimated results for Park City in Fiscal 2021, resulting in an increase in the expected payment for the year, as well as accretion resulting from the passage of time. We recorded a gain of \$3.0 million during Fiscal 2020 primarily related to a decrease in the estimated Contingent Consideration payments for Fiscal 2020 and Fiscal 2021 as a result of a decrease in expected results due to the anticipated impacts of COVID-19. We recorded a loss of \$5.4 million during Fiscal 2019 primarily related to the estimated Contingent Consideration payment for Fiscal 2019. The estimated fair value of contingent consideration is based on assumptions for EBITDA of Park City in future periods, as calculated under the lease on which participating payments are determined, and was \$29.6 million and \$17.8 million as of July 31, 2021 and 2020, respectively.

Interest expense, net. Interest expense, net for Fiscal 2021 increased compared to Fiscal 2020 primarily due to borrowings under our 6.25% unsecured bond offering, which was completed on May 4, 2020 (the "6.25% Notes") and generated approximately \$28.3 million of incremental interest expense in Fiscal 2021, and \$12.5 million of non-cash interest expense associated with amortization of the debt discount for the 0.0% Convertible Notes, which were issued in December 2020. Interest expense, net for Fiscal 2020 increased compared to Fiscal 2019 primarily due to debt obligations assumed in the Peak Resorts acquisition; borrowings under our 6.25% unsecured bond offering which was completed on May 4, 2020; incremental term loan borrowings under the Vail Holdings Credit Agreement of \$335.6 million, which were used to fund the Peak Resorts acquisition in September 2019; and incremental borrowings under the revolver components of our Vail Holdings Credit Agreement and Whistler Credit Agreement, which were almost entirely drawn on during Fiscal 2020 as a precautionary measure in order to increase our cash position and financial flexibility in light of the financial market conditions resulting from the COVID-19 pandemic and were subsequently paid down, partially offset by a decrease in variable interest rates.

Foreign currency gain (loss) on intercompany loans. Foreign currency gain (loss) on intercompany loans for Fiscal 2021 increased as compared to Fiscal 2020 and decreased for Fiscal 2020 as compared to Fiscal 2019 as a result of the Canadian dollar fluctuating relative to the U.S. dollar, and was associated with an intercompany loan from Vail Holdings, Inc. to Whistler Blackcomb in the original amount of \$210.0 million that was funded, effective as of November 1, 2016, in connection with the acquisition of Whistler Blackcomb. This intercompany loan, which had an outstanding balance of approximately \$97.2 million as of July 31, 2021, requires foreign currency remeasurement to Canadian dollars, the functional currency for Whistler Blackcomb. As a result, foreign currency fluctuations associated with the loan are recorded within our results of operations.

Provision for income taxes. The effective tax rate was (0.6)%, (6.3)% and (18.9)% in Fiscal 2021, Fiscal 2020 and Fiscal 2019, respectively. The decrease in the effective tax rate provision during Fiscal 2021 compared to Fiscal 2020 was primarily driven by an increase in excess tax benefits from employee share awards that were exercised (stock appreciation rights) and that vested (restricted stock awards). The decrease in the effective tax rate during Fiscal 2020 compared to Fiscal 2019 was primarily due to lower full year pre-tax net income, as well as a one-time, provisional \$3.8 million benefit related to the net operating loss carryback provision of the Coronavirus Aid, Relief, and Economic Security Act, partially offset by a decrease in excess tax benefits from employee share awards (stock appreciation rights) and that vested (restricted stock awards).

Reconciliation of Segment Earnings

The following table reconciles net income attributable to Vail Resorts, Inc. to Total Reported EBITDA for Fiscal 2021, Fiscal 2020 and Fiscal 2019 (in thousands):

	Year ended July 31,				
		2021	2020	2019	
Net income attributable to Vail Resorts, Inc.	\$	127,850 \$	98,833 \$	301,163	
Net (loss) income attributable to noncontrolling interests		(3,393)	10,222	22,330	
Net income		124,457	109,055	323,493	
Provision for income taxes		726	7,378	75,472	
Income before provision for income taxes		125,183	116,433	398,965	
Depreciation and amortization		252,585	249,572	218,117	
Asset impairments			28,372		
Loss (gain) on disposal of fixed assets and other, net		5,373	(838)	664	
Change in fair value of contingent consideration		14,402	(2,964)	5,367	
Investment income and other, net		(586)	(1,305)	(3,086)	
Foreign currency (gain) loss on intercompany loans		(8,282)	3,230	2,854	
Interest expense, net		151,399	106,721	79,496	
Total Reported EBITDA	\$	540,074 \$	499,221 \$	702,377	
Mountain Reported EBITDA	\$	550,389 \$	500,080 \$	678,594	
Lodging Reported EBITDA		(5,733)	3,269	28,100	
Resort Reported EBITDA		544,656	503,349	706,694	
Real Estate Reported EBITDA		(4,582)	(4,128)	(4,317)	
Total Reported EBITDA	\$	540,074 \$	499,221 \$	702,377	

The following table reconciles long-term debt, net to Net Debt (defined as long-term debt, net plus long-term debt due within one year less cash and cash equivalents) (in thousands):

	 Year end	ed July	y 3 1,
	2021		2020
Long-term debt, net	\$ 2,736,175	\$	2,387,122
Long-term debt due within one year	114,117		63,677
Total debt	2,850,292		2,450,799
Less: cash and cash equivalents	1,243,962		390,980
Net Debt	\$ 1,606,330	\$	2,059,819

Liquidity and Capital Resources

Changes in significant sources and uses of cash for Fiscal 2021, Fiscal 2020 and Fiscal 2019 are presented by categories as follows (in thousands):

	 Year ended July 31,						
	2021	2020	2019				
Net cash provided by operating activities	\$ 525,250 \$	394,950 \$	634,231				
Net cash used in investing activities	\$ (103,329) \$	(492,739) \$	(596,034)				
Net cash provided by (used in) financing activities	\$ 434,662 \$	376,233 \$	(99,558)				

Historically, we have lower cash available at the end of each first and fourth fiscal quarter-end as compared to our second and third fiscal quarter-ends, primarily due to the seasonality of our Mountain segment operations, although our available cash balances as of July 31, 2021 and 2020 were higher than our historical July 31 balance as a result of the various debt offerings we completed in Fiscal 2021 and Fiscal 2020, and our suspension of dividend payments.

Fiscal 2021 compared to Fiscal 2020

We generated \$525.3 million of cash from operating activities during Fiscal 2021, an increase of \$130.3 million when compared to \$395.0 million of cash generated during Fiscal 2020. The increase in operating cash flows was primarily a result of (i) an increase in accounts payable and accrued liabilities (excluding accounts payable and accrued liabilities assumed through acquisitions) primarily due to an increase in accrued trade payables, salaries and wages in the current year due to a return to more normal operations, as compared to significantly lower accruals in the prior year due to the Resort Closures; (ii) an increase in pass product sales and collections as compared to the prior year, primarily as a result of the impacts of COVID-19, including the extended pass product sales deadline in the prior year and the impact of the Credit Offer; and (iii) a decrease in inventories (excluding inventories assumed through acquisitions) as of July 31, 2021 as compared to the beginning of the fiscal year relative to an increase in the prior year period. These increases were partially offset by an increase in cash interest payments of \$37.3 million in Fiscal 2021 as compared to the prior year, primarily due to incremental cash interest payments on the 6.25% Notes issued in May 2020, for which the first interest payments were made during Fiscal 2021.

Cash used in investing activities for Fiscal 2021 decreased by \$389.4 million, primarily due to cash payments of \$327.6 million, net of cash acquired, related to the acquisition of Peak Resorts during Fiscal 2020. Additionally, capital expenditures decreased by \$57.2 million primarily as a result of the deferral of a significant amount of discretionary capital projects related to the Company's decision during the outbreak of COVID-19 to prioritize near-term liquidity.

Cash provided by financing activities increased by \$58.4 million during Fiscal 2021 compared to Fiscal 2020, primarily due to (i) proceeds of \$575.0 million from the issuance of our 0.0% Convertible Notes during the Fiscal 2021; (ii) a decrease in dividends paid of \$212.7 million; (iii) a decrease in net payments of \$208.0 million under the revolver component of our Vail Holdings Credit Agreement; and (iv) a decrease in repurchases of common stock of \$46.4 million. These increases were partially offset by (i) proceeds of \$600.0 million related to the issuance of our 6.25% Notes during Fiscal 2020; (ii) proceeds of \$335.6 million from incremental borrowings under the term loan portion of our Vail Holdings Credit Agreement during Fiscal 2020, which were used to fund the Peak Resorts acquisition; (iii) an increase in net payments under the revolver component of our Whistler Credit Agreement of \$23.5 million; and (iv) an increase in employee taxes paid for equity award exercises of \$19.6 million.

Fiscal 2020 compared to Fiscal 2019

We generated \$395.0 million of cash from operating activities during Fiscal 2020, a decrease of \$239.3 million when compared to \$634.2 million of cash generated during Fiscal 2019. The decrease in operating cash flows was primarily a result of decreased Mountain and Lodging segment operating results in Fiscal 2020, primarily due to the Resort Closures; a decrease in accounts payable and accrued liabilities due to declines associated with the Resort Closures (excluding accounts payable and accrued liabilities assumed through acquisitions) and an increase in cash interest payments of approximately \$17.5 million primarily associated with debt assumed in the Peak Resorts acquisition and incremental term loan and revolver borrowings under our Vail Holdings Credit Agreement. These decreases were partially offset by increased North American pass product sales and receivable collections for the 2019/2020 North American ski season as compared to the prior year and a decrease in estimated tax payments of \$23.1 million. Additionally we generated approximately \$4.4 million of proceeds from real estate development land parcel sales in Fiscal 2020 compared to \$0.1 million in proceeds from real estate development project closings that occurred in the prior year.

Cash used in investing activities for Fiscal 2020 decreased by \$103.3 million, primarily due to cash payments of \$327.6 million, net of cash acquired, related to the acquisition of Peak Resorts during Fiscal 2020, as compared to cash payments of \$419.0 million, net of cash acquired, related to the acquisitions of Triple Peaks, Stevens Pass, Falls Creek and Hotham during Fiscal 2019. Additionally, capital expenditures decreased by \$19.7 million primarily as a result of actions associated with the deferral of discretionary capital projects related to the Company's decision to prioritize near-term liquidity.

Cash provided by financing activities increased by \$475.8 million during Fiscal 2020 compared to Fiscal 2019, primarily due to (i) the \$600.0 million issuance of the 6.25% Notes in Fiscal 2020; (ii) an increase in proceeds from incremental borrowings under the term loan portion of our Vail Holdings Credit Agreement from \$265.5 million during Fiscal 2019, which were used to fund the Triple Peaks and Stevens Pass acquisitions, to \$335.6 million during Fiscal 2020, which were used to fund the Peak Resorts acquisition; (iii) an increase in net borrowings under the revolver component of our Whistler Credit Agreement of \$24.1 million, primarily relating to funds which were drawn as a precautionary measure in order to increase our cash position and financial flexibility in light of the financial market conditions resulting from the COVID-19 pandemic; (iv) a decrease in repurchases of common stock of \$38.6 million; and (v) a decrease in dividend payments of \$47.8 million associated with the Company's decision to prioritize near-term liquidity. These increases in cash provided by financing activities were partially offset by (i) an increase in net payments on borrowings under the revolver component of our Vail Holdings Credit Agreement of \$286.0 million; (ii) an increase in financing cost payments of \$8.8 million, primarily associated with the issuance of the 6.25% Notes; and (iii) a payment for contingent consideration with regard to our lease for Park City.

Significant Sources of Cash

We had \$1,244.0 million of cash and cash equivalents as of July 31, 2021, compared to \$391.0 million as of July 31, 2020. Although we cannot predict the future impact associated with the COVID-19 pandemic on our business, we currently anticipate that our Mountain and Lodging segment operating results will continue to provide a significant source of future operating cash flows (primarily generated in our second and third fiscal quarters).

In addition to our \$1,244.0 million of cash and cash equivalents at July 31, 2021, we had \$417.7 million available under the revolver component of our Vail Holdings Credit Agreement as of July 31, 2021 (which represents the total commitment of \$500.0 million less certain letters of credit outstanding of \$82.3 million). Also, to further support the liquidity needs of Whistler Blackcomb, we had C\$243.1 million (\$194.9 million) available under the revolver component of our Whistler Credit Agreement (which represents the total commitment of C\$300.0 million (\$240.5 million) less outstanding borrowings of C\$56.0 million (\$44.9 million) and a letter of credit outstanding of C\$0.9 million (\$0.7 million)). We expect that our liquidity needs in the near term will be met by continued use of our existing cash and cash equivalents, operating cash flows and borrowings under both the Vail Holdings Credit Agreement and Whistler Credit Agreement, if needed. The Vail Holdings Credit Agreement provide adequate flexibility and are priced favorably with any new borrowings currently priced at LIBOR plus 2.5% and Bankers Acceptance Rate plus 2.0%, respectively.

Significant Uses of Cash

Capital Expenditures

We have historically invested significant amounts of cash in capital expenditures for our resort operations, and we expect to continue to do so, subject to operating performance particularly as it relates to discretionary projects. In addition, we may incur capital expenditures for retained ownership interests associated with third-party real estate development projects. Currently planned capital expenditures primarily include investments that will allow us to maintain our high-quality standards, as well as certain incremental discretionary improvements at our Resorts, throughout our owned hotels and in technology that can impact the full network. We evaluate additional discretionary capital improvements based on an expected level of return on investment.

We currently anticipate we will spend approximately \$115 million to \$120 million on resort capital expenditures during calendar year 2021, excluding one-time items associated with integrations of \$5 million and \$12 million of reimbursable investments, as well as real estate related capital. Including these one-time items, we expect that our total capital plan will be approximately \$135 million to \$140 million. Included in these estimated capital expenditures are approximately \$75 million to \$80 million of maintenance capital expenditures, which are necessary to maintain appearance and level of service appropriate to our resort operations. Discretionary expenditures expected for calendar year 2021 include, among other projects, several investments which were previously deferred from calendar year 2020 as a result of COVID-19, including the 250-acre lift-served terrain expansion in the McCoy Park area of Beaver Creek; a new four-person high speed lift to serve Peak 7 at Breckenridge; replacing the Peru lift at Keystone with a six-person high speed chairlift; replacing the Peachtree lift at Crested Butte with a new three-person fixed-grip lift; and an upgrade of the four-person Quantum lift at Okemo with a six-person high speed chairlift, relocating the existing four-person Quantum lift to replace the Green Ridge three-person fixed-grip chairlift. We will also continue to invest in company-wide technology enhancements to support our data driven approach, guest experience

and corporate infrastructure which improve our scalability and efficiency as we work to optimize our processes, business analytics and cost discipline across the network, as well as upgrades to the infrastructure of our guest contact centers. We currently plan to utilize cash on hand, borrowings available under our credit agreements and/or cash flow generated from future operations to provide the cash necessary to complete our capital plans.

Approximately \$48 million was spent for capital expenditures in calendar year 2021 as of July 31, 2021, leaving approximately \$87 million to \$92 million to spend in the remainder of calendar year 2021.

<u>Debt</u>

As of July 31, 2021, principal payments on the majority of our long-term debt (\$2.7 billion of the total \$2.9 billion debt outstanding as of July 31, 2021) are not due until fiscal year 2025 and beyond. As of July 31, 2021 and 2020, total long-term debt, net (including long-term debt due within one year) was \$2,850.3 million and \$2,450.8 million, respectively. Net Debt (defined as long-term debt, net plus long-term debt due within one year less cash and cash equivalents) decreased from \$2,059.8 million as of July 31, 2020 to \$1,606.3 million as of July 31, 2021, primarily as a result of cash provided by operating activities, as discussed above. See Notes to the Consolidated Financial Statements for additional information.

On December 18, 2020, we entered into the Fourth Amendment to the Vail Holdings Credit Agreement. Pursuant to the Fourth Amendment, among other terms, we are exempt from complying with the Vail Holdings Credit Agreement's maximum leverage ratio, maximum senior secured leverage ratio and minimum interest coverage ratio financial maintenance covenants for each of the fiscal quarters ending through January 31, 2022 (unless we make a one-time irrevocable election to terminate such exemption period prior to such date), after which we will again be required to comply with such covenants starting with the fiscal quarter ending April 30, 2022 (or such earlier fiscal quarter as elected by us). After the expiration of the Financial Covenants Temporary Waiver Period:

- the maximum ratio permitted under the maximum leverage ratio financial maintenance covenant shall be 6.25 to 1.00;
- the maximum ratio permitted under the senior secured leverage ratio financial maintenance covenant shall be 4.00 to 1.00; and
- the minimum ratio permitted under the minimum interest coverage ratio financial maintenance covenant will be 2.00 to 1.00.

We are also prohibited from the following activities during the Financial Covenants Temporary Waiver Period (unless approval is obtained by a majority of the lenders under the Vail Holdings Credit Agreement):

- paying any dividends or making share repurchases, unless (x) no default or potential default exists under the Vail Holdings Credit Agreement and (y) we have liquidity (as defined below) of at least \$300.0 million, and the aggregate amount of dividends paid and share repurchases made by the Company during the Financial Covenants Temporary Waiver Period may not exceed \$38.2 million in any fiscal quarter;
- incurring indebtedness secured by the collateral under the Vail Holdings Credit Agreement in an amount in excess of \$1.75 billion; and
- making certain non-ordinary course investments in similar businesses, joint ventures and unrestricted subsidiaries unless the Company has liquidity (as defined below) of at least \$300.0 million.

The Fourth Amendment also removed certain restrictions under the Financial Covenants Temporary Waiver Period, including (i) removing the restriction on acquisitions so long as we have liquidity (as defined below) of at least \$300.0 million and (ii) removing the \$200.0 million annual limit on capital expenditures.

We are required to comply with a monthly minimum liquidity test (liquidity is defined as unrestricted cash and temporary cash investments of VRI and its restricted subsidiaries and available commitments under the Vail Holdings Credit Agreement revolver) of not less than \$150.0 million, during the period that began July 31, 2020 and ending on the date we deliver a compliance certificate for the Company and its subsidiaries' first fiscal quarter following the end of the Financial Covenants Temporary Waiver Period.

During the Financial Covenants Temporary Waiver Period, borrowings under the Vail Holdings Credit Agreement, including the term loan facility, bear interest annually at LIBOR plus 2.50% and, for amounts in excess of \$400.0 million, LIBOR is subject to a floor of 0.25% (which has decreased from the floor of 0.75% that was in effect prior to the Fourth Amendment).

On December 18, 2020, we completed our offering of \$575.0 million in aggregate principal amount of 0.0% Convertible Notes due 2026 in a private placement conducted pursuant to Rule 144A of the Securities Act. The 0.0% Convertible Notes were issued under an Indenture dated December 18, 2020 (the "Indenture") between us and U.S. Bank National Association, as Trustee. The 0.0% Convertible Notes do not bear regular interest and the principal amount does not accrete. The 0.0% Convertible Notes mature on January 1, 2026, unless earlier repurchased, redeemed or converted.

The 0.0% Convertible Notes are our general senior unsecured obligations. The 0.0% Convertible Notes rank senior in right of payment to any future debt that is expressly subordinated, equal in right of payment with our existing and future liabilities that are not so subordinated, and are subordinated to all of our existing and future secured debt to the extent of the value of the assets securing such debt. The 0.0% Convertible Notes will also be structurally subordinated to all of the existing and future liabilities and obligations of our subsidiaries, including such subsidiaries' guarantees of the 6.25% Notes.

The initial conversion rate was 2.4560 shares per \$1,000 principal amount of notes (the "Conversion Rate"), which represents an initial conversion price of approximately \$407.17 per share (the "Conversion Price"), and is subject to adjustment upon the occurrence of certain specified events as described in the Indenture. The principal amount of the 0.0% Convertible Notes is required to be settled in cash. We will settle conversions by paying cash, delivering shares of our common stock, or a combination of the two, at our option.

Holders may convert their notes, at their option, only under the following circumstances:

- during any calendar quarter commencing after the calendar quarter ending on March 31, 2021 if the last reported sale price per share of our common stock exceeds 130% of the Conversion Price for each of at least 20 trading days (whether or not consecutive) during the 30 consecutive trading days ending on, and including, the last trading day of the immediately preceding calendar quarter;
- during the five consecutive business days immediately after any 10 consecutive trading day period (such 10 consecutive trading day period, the "Measurement Period") in which the trading price per \$1,000 principal amount of notes for each trading day of the Measurement Period was less than 98% of the product of the last reported sale price per share of our common stock on such trading day and the Conversion Rate on such trading day;
- upon the occurrence of certain corporate events or distributions on our common stock, as described in the Indenture;
- if we call the 0.0% Convertible Notes for redemption; or
- at any time from, and including, July 1, 2025 until the close of business on the scheduled trading day immediately before the maturity date.

The 0.0% Convertible Notes will be redeemable, in whole or in part, at our option at any time, and from time to time, on or after January 1, 2024 and on or before the 25th scheduled trading day immediately before the maturity date, at a cash redemption price equal to the principal amount of the notes to be redeemed, plus accrued and unpaid special and additional interest, if any, to, but excluding, the redemption date, but only if the last reported sale price per share of our common stock exceeds 130% of the Conversion Price for a specified period of time. If we elect to redeem less than all of the 0.0% Convertible Notes, at least \$50.0 million aggregate principal amount of notes must be outstanding and not subject to redemption as of the relevant redemption notice date. Calling any 0.0% Convertible Notes for redemption will constitute a make-whole fundamental change with respect to such notes, in which case the Conversion Rate applicable to the conversion of such notes will be increased in certain circumstances if such notes are converted after they are called for redemption.

In addition, upon the occurrence of a fundamental change (as defined in the Indenture), holders of the 0.0% Convertible Notes may require us to repurchase all or a portion of their notes at a cash repurchase price equal to the principal amount of the notes to be repurchased, plus any accrued and unpaid special and additional interest, if any, to, but excluding, the applicable repurchase date. If certain fundamental changes referred to as make-whole fundamental changes (as defined in the Indenture) occur, the Conversion Rate for the 0.0% Convertible Notes may be increased for a specified period of time.

The Indenture includes customary events of default, including failure to make payment, failure to comply with the obligations set forth in the Indenture, certain defaults on certain other indebtedness, and certain events of bankruptcy, insolvency or reorganization. We may elect, at our option, that the sole remedy for an event of default relating to certain failures by the Company to comply with certain reporting covenants in the Indenture will consist exclusively of the right of the holders of the 0.0% Convertible Notes to receive additional interest on the notes for up to 360 days following such failure.

As of July 31, 2021, the Vail Holdings Credit Agreement provides for (i) a revolving loan facility in an aggregate principal amount of \$500.0 million and (ii) a term loan facility of \$1.1 billion. We expect that our liquidity needs in the near term will be

met by continued use of our existing cash and cash equivalents, operating cash flows and borrowings under the Vail Holdings Credit Agreement and the Whistler Credit Agreement, if needed.

Our debt service requirements can be impacted by changing interest rates as we had approximately \$0.8 billion of net variablerate debt outstanding as of July 31, 2021, after consideration of \$400.0 million in interest rate swaps which convert variable-rate debt to fixed-rate debt. A 100-basis point change in LIBOR would cause our annual interest payments on our net variable-rate debt to change by approximately \$8.4 million. Additionally, the annual payments associated with the financing of the Canyons transaction increase by the greater of CPI less 1%, or 2%. The fluctuation in our debt service requirements, in addition to interest rate and inflation changes, may be impacted by future borrowings under our credit agreements or other alternative financing arrangements we may enter into. Our long term liquidity needs depend upon operating results that impact the borrowing capacity under our credit agreements, which can be mitigated by adjustments to capital expenditures, the flexibility of investment activities and the ability to obtain favorable future financing. We can respond to liquidity impacts of changes in the business and economic environment, including the COVID-19 pandemic, by managing our capital expenditures, variable operating expenses, the timing of new real estate development activity and the payment of cash dividends on our common stock.

Share Repurchase Program

Our share repurchase program is conducted under authorizations made from time to time by our Board of Directors. On March 6, 2006, our Board of Directors initially authorized the repurchase of up to 3,000,000 shares of Vail Resorts common stock ("Vail Shares") and later authorized additional repurchases of up to 3,000,000 additional Vail Shares (July 16, 2008) and 1,500,000 Vail Shares (December 4, 2015), for a total authorization to repurchase shares of up to 7,500,000 Vail Shares. During Fiscal 2021, we did not repurchase any Vail Shares. Since the inception of this stock repurchase program through July 31, 2021, we have repurchased 6,161,141 Vail Shares at a cost of approximately \$404.4 million. As of July 31, 2021, 1,338,859 Vail Shares remained available to repurchase under the existing repurchase authorization. Pursuant to the Third Amendment and as discussed above, we are prohibited from repurchasing shares of common stock during the Financial Covenants Temporary Waiver Period unless (x) no default or potential default exists under the Vail Holdings Credit Agreement and (y) the Company has liquidity (as defined above) of at least \$300.0 million, and the aggregate amount of dividends paid and share repurchases made by the Company during the Financial Covenants Temporary Waiver Period may not exceed \$38.2 million in any fiscal quarter. Vail Shares purchased pursuant to the repurchase program will be held as treasury shares and may be used for the issuance of shares under the Company's share award plan. Repurchases under the program may be made from time to time at prevailing prices as permitted by applicable laws, and subject to market conditions and other factors. The timing, as well as the number of Vail Shares that may be repurchased under the program, will depend on several factors, including our future financial performance, our available cash resources and competing uses for cash that may arise in the future, the restrictions in our Vail Holdings Credit Agreement, prevailing prices of Vail Shares and the number of Vail Shares that become available for sale at prices that we believe are attractive. The share repurchase program has no expiration date.

Dividend Payments

We announced on April 1, 2020 that we would be suspending the declaration of our quarterly dividend in response to the COVID-19 pandemic. Additionally, pursuant to the Fourth Amendment, we are prohibited from paying any dividends during the Financial Covenants Temporary Waiver Period unless (x) no default or potential default exists under the Vail Holdings Credit Agreement and (y) the Company has liquidity (as defined above) of at least \$300.0 million, and the aggregate amount of dividends paid and share repurchases made by the Company during the Financial Covenants Temporary Waiver Period may not exceed \$38.2 million in any fiscal quarter. During Fiscal 2021, we did not pay cash dividends. On September 22, 2021, our Board of Directors approved a cash dividend of \$0.88 per share payable on October 22, 2021 to stockholders of record as of October 5, 2021. Additionally, a Canadian dollar equivalent dividend on the Exchangeco Shares will be payable on October 22, 2021 to the shareholders of record as of October 5, 2021. We expect to fund the dividend with available cash on hand and will do so pursuant to the restrictions under the Financial Covenants Temporary Waiver Period. The amount, if any, of dividends to be paid in the future will depend on our available cash on hand, anticipated cash needs, overall financial condition, restrictions contained in our Vail Holdings Credit Agreement, future prospects for earnings and cash flows, as well as other factors considered relevant by our Board of Directors.

Covenants and Limitations

We must abide by certain restrictive financial covenants under our credit agreements. The most restrictive of those covenants include the following: for the Vail Holdings Credit Agreement, Net Funded Debt to Adjusted EBITDA ratio, Secured Net Funded Debt to Adjusted EBITDA ratio and the Interest Coverage ratio (each as defined in the Vail Holdings Credit Agreement); for the Whistler Credit Agreement, Consolidated Total Leverage Ratio and Consolidated Interest Coverage Ratio (each as defined in the Whistler Credit Agreement); and for the EPR Secured Notes, Maximum Leverage Ratio and Consolidated Fixed Charge Ratio (each as defined in the EPR Agreements). In addition, our financing arrangements limit our ability to make certain restricted payments, pay dividends on or redeem or repurchase stock, make certain investments, make certain indebtedness. Our borrowing availability under the Vail Holdings Credit Agreement is primarily determined by the Net Funded Debt to Adjusted EBITDA ratio, which is based on our segment operating performance, as defined in the Vail Holdings Credit Agreement. Our borrowing availability under the Whistler Credit Agreement is primarily determined based on the commitment size of the credit facility and our compliance with the terms of the Whistler Credit Agreement.

Pursuant to the Fourth Amendment and as discussed above in further detail, we are exempt from complying with the restrictive financial covenants of the Vail Holdings Credit Agreement during the Financial Covenants Temporary Waiver Period, but are required to comply with a monthly minimum liquidity test during such period (as discussed above).

We were in compliance with all restrictive financial covenants in our debt instruments as of July 31, 2021. We expect that we will continue to meet all applicable financial maintenance covenants in effect in our credit agreements throughout the year ending July 31, 2022; however, there can be no assurance that we will continue to meet such financial covenants. If such covenants are not met, we would be required to seek a waiver or amendment from the banks participating in our credit agreements. There can be no assurance that such waiver or amendment would be granted, which could have a material adverse impact on our liquidity.

Contractual Obligations

As part of our ongoing operations, we enter into arrangements that obligate us to make future payments under contracts such as debt agreements, lease agreements and construction agreements in conjunction with our resort capital expenditures. Debt obligations, which totaled \$2.9 billion as of July 31, 2021, are recognized as liabilities in our Consolidated Balance Sheet. Obligations under construction contracts and other purchase commitments are not recognized as liabilities in our Consolidated Balance Sheet allow and/or goods are received which is in accordance with GAAP. A summary of our contractual obligations as of July 31, 2021 is presented below (in thousands):

		 Payments Due by Period						
		 Fiscal		2-3		4-5		More than
Contractual Obligations	Total	2022		years		years		5 years
Long-Term Debt (Outstanding Principal) ⁽¹⁾ \$	2,948,514	\$ 121,345	\$	127,538	\$	2,174,189	\$	525,442
Fixed Rate Interest ⁽¹⁾	350,352	56,388		112,873		57,790		123,301
Canyons Obligation ⁽²⁾	1,543,186	30,093		62,003		64,508		1,386,582
Operating Leases and Service Contracts (3)	321,653	68,273		79,521		64,796		109,063
Purchase Obligations and Other ⁽⁴⁾	538,284	434,269		80,903		12		23,100
Total Contractual Cash Obligations \$	5,701,989	\$ 710,368	\$	462,838	\$	2,361,295	\$	2,167,488

(1) The fixed-rate interest payments (including payments that are required under interest rate swaps that we have entered into) as well as long-term debt payments, included in the table above, assume that all debt outstanding as of July 31, 2020 will be held to maturity. Interest payments associated with variable-rate debt have not been included in the table. Assuming that our approximately \$0.8 billion of variable-rate long-term debt as of July 31, 2021 is held to maturity and utilizing interest rates in effect at July 31, 2021, our annual interest payments (including commitment fees and letter of credit fees) on variable rate long-term debt as of July 31, 2021 is anticipated to be approximately \$23.6 million for Fiscal 2022, approximately \$21.9 million for fiscal year 2023 and approximately \$10.4 million for at least each of the next three years subsequent to fiscal year 2023. The future annual interest obligations noted herein are estimated only in relation to debt outstanding as of July 31, 2021 and do not reflect interest obligations on potential future debt.

Included in Long-Term Debt (Outstanding Principal) are \$11.7 million of proceeds resulting from real estate transactions accounted for as a financing arrangements. Fiscal 2022 payments shown above include approximately \$6.2 million of proceeds, which are expected to be recognized on the Company's Statement of Operations during Fiscal 2022 as a result of

the anticipated resolution of continuing involvement, with no associated cash outflow (see Notes to Consolidated Financial Statements for additional information).

(2) Reflects interest expense payments associated with the remaining lease term of the Canyons obligation, initially 50 years, assuming a 2% per annum (floor) increase in payments. Any potential increases to the annual fixed payment above the 2% floor due to inflation linked index of CPI less 1% have been excluded.

(3) The payments under noncancelable operating leases included in the table above reflect the applicable minimum lease payments and exclude any potential contingent rent payments.

(4) Purchase obligations and other primarily include amounts which are classified as trade payables (\$98.3 million), accrued payroll and benefits (\$101.7 million), accrued fees and assessments (\$21.2 million), contingent consideration liability (\$29.6 million), and accrued taxes (including taxes for uncertain tax positions) (\$123.6 million) on our Consolidated Balance Sheet as of July 31, 2021; and, other commitments for goods and services not yet received, including construction contracts and minimum commitments under season pass alliance agreements, not included on our Consolidated Balance Sheet as of July 31, 2021 in accordance with GAAP.

Off Balance Sheet Arrangements

We do not have off balance sheet transactions that are expected to have a material effect on our financial condition, revenue, expenses, results of operations, liquidity, capital expenditures or capital resources.

Critical Accounting Policies

The preparation of Consolidated Financial Statements in conformity with GAAP requires us to select appropriate accounting policies and to make judgments and estimates affecting the application of those accounting policies. In applying our accounting policies, different business conditions or the use of different assumptions may result in materially different amounts reported in the Consolidated Financial Statements.

We have identified the most critical accounting policies which were determined by considering accounting policies that involve the most complex or subjective decisions or assessments. We also have other policies considered key accounting policies; however, these policies do not meet the definition of critical accounting policies because they do not generally require us to make estimates or judgments that are complex or subjective. We have reviewed these critical accounting policies and related disclosures with our Audit Committee of the Board of Directors.

Goodwill and Intangible Assets

Description

The carrying value of goodwill and indefinite-lived intangible assets are evaluated for possible impairment on an annual basis or between annual tests if an event occurs or circumstances change that would more likely than not reduce the estimated fair value of a reporting unit or indefinite-lived intangible asset below its carrying value. Other intangible assets are evaluated for impairment only when there is evidence that events or changes in circumstances indicate that the carrying amount of these assets may not be recoverable.

Judgments and Uncertainties

Application of the goodwill and indefinite-lived intangible asset impairment test requires judgment, including the identification of reporting units, assignment of assets and liabilities to reporting units, assignment of goodwill to reporting units and determination of the estimated fair value of reporting units and indefinite-lived intangible assets. We perform a qualitative analysis to determine whether it is more likely than not that the fair value of a reporting unit or indefinite-lived intangible asset exceeds the carrying amount. If it is determined, based on qualitative factors, that the fair value of the reporting unit or indefinite-lived intangible asset may be more likely than not less than carrying amount, or if significant changes to macro-economic factors related to the reporting unit or intangible asset have occurred that could materially impact fair value since the previous quantitative analysis was performed, a quantitative impairment test would be required, in which we would determine the estimated fair value of our reporting units using a discounted cash flow analysis and determine the estimated fair value of indefinite-lived intangible assets primarily using the income approach based upon estimated future revenue streams. These analyses require significant judgments, including estimation of future cash flows, which is dependent on internal forecasts, available industry/market data (to the extent available), estimation of the long-term rate of growth for our business including expectations and assumptions regarding the impact of general economic conditions on our business, estimation of the useful life over which cash flows will occur (including terminal multiples), determination of the respective weighted average cost of

capital and market participant assumptions. Changes in these estimates and assumptions could materially affect the determination of estimated fair value and impairment for each reporting unit or indefinite-lived intangible asset.

Effect if Actual Results Differ From Assumptions

Goodwill and indefinite-lived intangible assets are tested for impairment at least annually as of May 1. Our testing for goodwill and indefinite-lived intangible asset impairment consists of a comparison of the estimated fair value of those assets with their net carrying values. If the net carrying value of the assets exceed their estimated fair value, an impairment will be recognized for indefinite-lived intangible assets, including goodwill, in an amount equal to that excess; otherwise, no impairment loss is recognized. During Fiscal 2021, we performed quantitative analyses of our reporting units and indefinite-lived intangible assets significantly exceeded their respective carrying values.

Fair value determinations require considerable judgment and are sensitive to changes in underlying assumptions and factors. As a result, there can be no assurance that the estimates and assumptions made for purposes of the annual goodwill impairment test will prove to be an accurate prediction of the future. Examples of events or circumstances that could reasonably be expected to negatively affect the underlying key assumptions and ultimately impact the estimated fair value of our reporting units may include such items as: (1) prolonged adverse weather conditions resulting in a sustained decline in guest visitation; (2) a prolonged weakness in the general economic conditions in which guest visitation and spending is adversely impacted (particularly with regard to the ongoing COVID-19 pandemic); and (3) volatility in the equity and debt markets which could result in a higher discount rate.

While historical performance and current expectations have generally resulted in estimated fair values of our reporting units in excess of carrying values, if our assumptions are not realized, it is possible that an impairment charge may need to be recorded in the future. However, it is not possible at this time to determine if an impairment charge would result or if such a charge would be material. As of July 31, 2021, we had \$1,781.0 million of goodwill and \$256.6 million of indefinite-lived intangible assets recorded on our Consolidated Balance Sheet. There can be no assurance that the estimates and assumptions made for purposes of the annual goodwill and indefinite-lived intangible asset impairment tests will prove to be an accurate prediction of the future.

Tax Contingencies

Description

We must make certain estimates and judgments in determining income tax expense for financial statement purposes. These estimates and judgments occur in the calculation of tax credits and deductions and in the calculation of certain tax assets and liabilities, which arise from differences in the timing of recognition of revenue and expense for tax and financial statement purposes, as well as the interest and penalties relating to uncertain tax positions. The calculation of our tax liabilities involves dealing with uncertainties in the application of complex tax regulations. We recognize liabilities for uncertain tax positions based on a two-step process. The first step is to evaluate the tax position for recognition by determining if the weight of available evidence indicates that it is more likely than not that the position will be sustained on audit, including resolution of related appeals or litigation processes, if any. The second step requires us to estimate and measure the largest tax benefit that is cumulatively greater than 50% likely of being realized upon ultimate settlement. It is inherently difficult and subjective to estimate such amounts, as this requires us to determine the probability of various possible outcomes. This evaluation is based on factors including, but not limited to, changes in facts or circumstances, changes in tax law, interpretation of tax law, effectively settled issues under audit and new audit activity. A significant amount of time may pass before a particular matter, for which we may have established a reserve, is audited and fully resolved.

Judgments and Uncertainties

The estimates of our tax contingencies reserve contain uncertainty because management must use judgment to estimate the potential exposure associated with our various filing positions.

Effect if Actual Results Differ From Assumptions

We believe the estimates and judgments discussed herein are reasonable and we have adequate reserves for our tax contingencies for uncertain tax positions. Our reserves for uncertain tax positions, including any income tax related interest and penalties (\$74.8 million as of July 31, 2021), relate to the treatment of the Canyons lease payments obligation as payments of debt obligations and that the tax basis in Canyons goodwill is deductible. Actual results could differ and we may be exposed to increases or decreases in those reserves and tax provisions that could be material.

An unfavorable tax settlement could require the use of cash and could possibly result in increased tax expense and effective tax rate and/or adjustments to our deferred tax assets and deferred tax liabilities in the year of resolution. A favorable tax settlement could possibly result in a reduction in our tax expense, effective tax rate, income taxes payable, other long-term liabilities and/ or adjustments to our deferred tax assets and deferred tax liabilities in the year of settlement or in future years.

Depreciable Lives of Assets

Description

Mountain and lodging operational assets, furniture and fixtures, computer equipment, software, vehicles and leasehold improvements are primarily depreciated using the straight-line method over the estimated useful life of the asset. Assets may become obsolete or require replacement before the end of their useful life in which the remaining book value would be written-off or we could incur costs to remove or dispose of assets no longer in use.

Judgments and Uncertainties

The estimates of our useful lives of the assets contain uncertainty because management must use judgment to estimate the useful life of the asset.

Effect if Actual Results Differ From Assumptions

Although we believe the estimates and judgments discussed herein are reasonable, actual results could differ, and we may be exposed to increased expense related to depreciable assets disposed of, removed or taken out of service prior to its originally estimated useful life, which may be material. A 10% decrease in the estimated useful lives of depreciable assets would have increased depreciation expense by approximately \$24.0 million for Fiscal 2021.

Business Combinations

Description

A component of our growth strategy has been to acquire and integrate businesses that complement our existing operations. We account for business combinations in accordance with the guidance for business combinations and related literature. Accordingly, we allocate the purchase price of acquired businesses to the identifiable tangible and intangible assets acquired and liabilities assumed based upon their estimated fair values at the date of acquisition. The difference between the purchase price and the estimated fair value of the net assets acquired or the excess of the aggregate estimated fair values of assets acquired and liabilities assumed is recorded as goodwill. In determining the estimated fair values of assets acquired and liabilities assumed in a business combination, we use various recognized valuation methods including present value modeling and referenced market values (where available). Valuations are performed by management or independent valuation specialists under management's supervision, where appropriate.

Judgments and Uncertainties

Accounting for business combinations requires our management to make significant estimates and assumptions, especially at the acquisition date, including our estimates for intangible assets, contractual obligations assumed and contingent consideration, where applicable. Although we believe the assumptions and estimates we have made in the past have been reasonable and appropriate, they are based in part on historical experience and information obtained from the management of the acquired companies and are inherently uncertain. Examples of critical estimates in valuing certain of the intangible assets we have acquired include but are not limited to determination of weighted average cost of capital, market participant assumptions, royalty rates, terminal multiples and estimates of future cash flows to be generated by the acquired assets. In addition to the estimates and assumptions applied to valuing intangible assets acquired, the determination of the estimated fair value of contingent consideration, including estimating the likelihood and timing of achieving the relevant thresholds for contingent consideration payments, requires the use of subjective judgments. We estimate the fair value of the Park City contingent consideration payments using an option pricing valuation model which incorporates, among other factors, projected achievement of specified financial performance measures, discounts rates and volatility for the respective business.

Effect if Actual Results Differ From Assumptions

We believe that the estimated fair values assigned to the assets acquired and liabilities assumed are based on reasonable assumptions that a marketplace participant would use. While we use our best estimates and assumptions to accurately value assets acquired and liabilities assumed at the acquisition date, our estimates are inherently uncertain and subject to refinement. As a result, during the measurement period, which may be up to one year from the acquisition date, we may record adjustments to the assets acquired and liabilities assumed with the corresponding offset to goodwill. Upon the conclusion of the measurement period or final determination of the estimated fair values of assets acquired or liabilities assumed, whichever comes first, any subsequent adjustments would be recorded in our Consolidated Statements of Operations.

We recognize the fair value of contingent consideration at the date of acquisition as part of the consideration transferred to acquire a business. The liability associated with contingent consideration is remeasured to fair value at each reporting period subsequent to the date of acquisition taking into consideration changes in financial projections and long-term growth rates, among other factors, that may impact the timing and amount of contingent consideration payments until the term of the agreement has expired or the contingency is resolved. Increases in the fair value of contingent consideration are recorded as losses in our Consolidated Statements of Operations, while decreases in fair value are recorded as gains.

New Accounting Standards

Refer to the Summary of Significant Accounting Policies within the Notes to Consolidated Financial Statements for a discussion of new accounting standards.

Seasonality and Quarterly Results

Our mountain and lodging operations are seasonal in nature. In particular, revenue and profits for our North America mountain and most of our lodging operations are substantially lower and historically result in losses from late spring to late fall. Conversely, peak operating seasons for our NPS concessionaire properties, our mountain resort golf courses and our Australian resorts' ski season generally occur during the North American summer months while the North American winter months result in operating losses. Revenue and profits generated by NPS concessionaire properties summer operations, golf operations and Australian resorts' ski operations are not sufficient to fully offset our off-season losses from our North American mountain and other lodging operations. During Fiscal 2021, approximately 82% of total combined Mountain and Lodging segment net revenue (excluding Lodging segment revenue associated with reimbursement of payroll costs) was earned during the second and third fiscal quarters. Therefore, the operating results for any three-month period are not necessarily indicative of the results that may be achieved for any subsequent quarter or for a full year (see Notes to Consolidated Financial Statements).

ITEM 7A. QUANTITATIVE AND QUALITATIVE DISCLOSURES ABOUT MARKET RISK.

Interest Rate Risk. Our exposure to market risk is limited primarily to the fluctuating interest rates associated with variable rate indebtedness. At July 31, 2021, we had approximately \$0.8 billion of net variable rate indebtedness (after taking into consideration \$400.0 million in interest rate swaps which converts variable-rate debt to fixed-rate debt), representing approximately 28% of our total debt outstanding, at an average interest rate during Fiscal 2021 of approximately 2.8%. Based on variable-rate borrowings outstanding as of July 31, 2021, a 100-basis point (or 1.0%) change in LIBOR would result in our annual interest payments on our net variable-rate debt changing by \$8.4 million. Our market risk exposure fluctuates based on changes in underlying interest rates.

Foreign Currency Exchange Rate Risk. We are exposed to currency translation risk because the results of our international entities are reported in local currency, which we then translate to U.S. dollars for inclusion in our Consolidated Financial Statements. As a result, changes between the foreign exchange rates, in particular the Canadian dollar and Australian dollar compared to the U.S. dollar, affect the amounts we record for our foreign assets, liabilities, revenues and expenses, and could have a negative effect on our financial results. Additionally, we have foreign currency transaction exposure from an intercompany loan to Whistler Blackcomb that is not deemed to be permanently invested, which has and could materially change due to fluctuations in the Canadian dollar exchange rate. The results of Whistler Blackcomb and our Australian ski areas are reported in Canadian dollars and Australian dollars respectively, which we then translate to U.S. dollars for inclusion in our Consolidated Financial Statements. We do not currently enter into hedging arrangements to minimize the impact of foreign currency fluctuations on our operations.

The following table summarizes the amounts of foreign currency translation adjustments, representing gains (losses), and foreign currency gain (loss) on intercompany loans recognized in comprehensive income (in thousands):

	 Year ended July 31,							
	2021		2020	2019				
Foreign currency translation adjustments	\$ 100,019	\$	(9,075) \$	(34,287)				
Foreign currency gain (loss) on intercompany loans	\$ 8,282	\$	(3,230) \$	(2,854)				

ITEM 8. FINANCIAL STATEMENTS AND SUPPLEMENTARY DATA.

Vail Resorts, Inc.

Consolidated Financial Statements for the Years Ended July 31, 2021, 2020 and 2019

Management's Report on Internal Control Over Financial Reporting	67
Report of Independent Registered Public Accounting Firm	68
Consolidated Financial Statements	
Consolidated Balance Sheets	70
Consolidated Statements of Operations	71
Consolidated Statements of Comprehensive Income	72
Consolidated Statements of Stockholders' Equity	73
Consolidated Statements of Cash Flows	74
Notes to Consolidated Financial Statements	75

Management's Report on Internal Control over Financial Reporting

Management of Vail Resorts, Inc. (the "Company") is responsible for establishing and maintaining adequate internal control over financial reporting, as such term is defined in Rules 13a-15(f) and 15d-15(f) of the Securities Exchange Act of 1934. The Company's internal control over financial reporting is designed to provide reasonable assurance regarding the reliability of financial reporting and the preparation of financial statements for external purposes in accordance with generally accepted accounting principles in the United States of America.

Because of its inherent limitations, internal control over financial reporting may not prevent or detect misstatements. Also, projections of any evaluation of the effectiveness of internal control over financial reporting to future periods are subject to the risk that the controls may become inadequate because of changes in conditions, or that the degree of compliance with the policies or procedures may deteriorate.

Management, including the Company's Chief Executive Officer and Chief Financial Officer, assessed the effectiveness of the Company's internal control over financial reporting as of July 31, 2021. In making this assessment, management used the criteria established in *Internal Control-Integrated Framework* issued by the Committee of Sponsoring Organizations of the Treadway Commission in 2013. Based on this assessment, management concluded that, as of July 31, 2021, the Company's internal control over financial reporting was effective.

The Company's independent registered public accounting firm, PricewaterhouseCoopers LLP, has issued an attestation report on the effectiveness of the Company's internal control over financial reporting as of July 31, 2021, as stated in the Report of Independent Registered Public Accounting Firm on the following page.

Report of Independent Registered Public Accounting Firm

To the Board of Directors and Stockholders of Vail Resorts, Inc.

Opinions on the Financial Statements and Internal Control over Financial Reporting

We have audited the accompanying consolidated balance sheets of Vail Resorts, Inc. and its subsidiaries (the "Company") as of July 31, 2021 and 2020, and the related consolidated statements of operations, of comprehensive income, of stockholders' equity and of cash flows for each of the three years in the period ended July 31, 2021, including the related notes (collectively referred to as the "consolidated financial statements"). We also have audited the Company's internal control over financial reporting as of July 31, 2021, based on criteria established in *Internal Control - Integrated Framework* (2013) issued by the Committee of Sponsoring Organizations of the Treadway Commission (COSO).

In our opinion, the consolidated financial statements referred to above present fairly, in all material respects, the financial position of the Company as of July 31, 2021 and 2020, and the results of its operations and its cash flows for each of the three years in the period ended July 31, 2021 in conformity with accounting principles generally accepted in the United States of America. Also in our opinion, the Company maintained, in all material respects, effective internal control over financial reporting as of July 31, 2021, based on criteria established in *Internal Control - Integrated Framework* (2013) issued by the COSO.

Change in Accounting Principle

As discussed in Note 2 to the consolidated financial statements, the Company changed the manner in which it accounts for leases as of August 1, 2019.

Basis for Opinions

The Company's management is responsible for these consolidated financial statements, for maintaining effective internal control over financial reporting, and for its assessment of the effectiveness of internal control over financial reporting, included in the accompanying Management's Report on Internal Control over Financial Reporting. Our responsibility is to express opinions on the Company's consolidated financial statements and on the Company's internal control over financial reporting based on our audits. We are a public accounting firm registered with the Public Company Accounting Oversight Board (United States) (PCAOB) and are required to be independent with respect to the Company in accordance with the U.S. federal securities laws and the applicable rules and regulations of the Securities and Exchange Commission and the PCAOB.

We conducted our audits in accordance with the standards of the PCAOB. Those standards require that we plan and perform the audits to obtain reasonable assurance about whether the consolidated financial statements are free of material misstatement, whether due to error or fraud, and whether effective internal control over financial reporting was maintained in all material respects.

Our audits of the consolidated financial statements included performing procedures to assess the risks of material misstatement of the consolidated financial statements, whether due to error or fraud, and performing procedures that respond to those risks. Such procedures included examining, on a test basis, evidence regarding the amounts and disclosures in the consolidated financial statements. Our audits also included evaluating the accounting principles used and significant estimates made by management, as well as evaluating the overall presentation of the consolidated financial statements. Our audit of internal control over financial reporting included obtaining an understanding of internal control over financial reporting, assessing the risk that a material weakness exists, and testing and evaluating the design and operating effectiveness of internal control based on the assessed risk. Our audits also included performing such other procedures as we considered necessary in the circumstances. We believe that our audits provide a reasonable basis for our opinions.

Definition and Limitations of Internal Control over Financial Reporting

A company's internal control over financial reporting is a process designed to provide reasonable assurance regarding the reliability of financial reporting and the preparation of financial statements for external purposes in accordance with generally accepted accounting principles. A company's internal control over financial reporting includes those policies and procedures that (i) pertain to the maintenance of records that, in reasonable detail, accurately and fairly reflect the transactions and dispositions of the assets of the company; (ii) provide reasonable assurance that transactions are recorded as necessary to permit preparation of financial statements in accordance with generally accepted accounting principles, and that receipts and expenditures of the company are being made only in accordance with authorizations of management and directors of the

company; and (iii) provide reasonable assurance regarding prevention or timely detection of unauthorized acquisition, use, or disposition of the company's assets that could have a material effect on the financial statements.

Because of its inherent limitations, internal control over financial reporting may not prevent or detect misstatements. Also, projections of any evaluation of effectiveness to future periods are subject to the risk that controls may become inadequate because of changes in conditions, or that the degree of compliance with the policies or procedures may deteriorate.

Critical Audit Matters

The critical audit matter communicated below is a matter arising from the current period audit of the consolidated financial statements that was communicated or required to be communicated to the audit committee and that (i) relates to accounts or disclosures that are material to the consolidated financial statements and (ii) involved our especially challenging, subjective, or complex judgments. The communication of critical audit matters does not alter in any way our opinion on the consolidated financial statements, taken as a whole, and we are not, by communicating the critical audit matter below, providing a separate opinion on the critical audit matter or on the accounts or disclosures to which it relates.

Fair Value Measurement of the Contingent Consideration

As described in Note 10 to the consolidated financial statements, the Company has established a liability of \$29.6 million as of July 31, 2021 for additional amounts that management believes are likely to be paid to the previous owner of Park City (the "Contingent Consideration"). The Company remeasures the Contingent Consideration to fair value at each reporting date until the contingency is resolved. The estimated fair value of Contingent Consideration includes the future period resort operations of Park City in the calculation of EBITDA on which participating contingent payments are made, which is determined on the basis of estimated subsequent year performance, escalated by an assumed long-term growth factor and discounted to net present value. Fair value is estimated using an option pricing valuation model. As described by management, key assumptions in determining the fair value under this model included future period Park City EBITDA, discount rate and volatility.

The principal considerations for our determination that performing procedures relating to the fair value measurement of the Contingent Consideration is a critical audit matter are (i) the significant judgment by management when developing the fair value measurement, which in turn led to a high degree of auditor judgment, subjectivity, and effort in performing procedures and evaluating audit evidence related to management's significant assumptions for the future period Park City EBITDA, discount rate, and volatility; and (ii) the audit effort involved the use of professionals with specialized skill and knowledge.

Addressing the matter involved performing procedures and evaluating audit evidence in connection with forming our overall opinion on the consolidated financial statements. These procedures included testing the effectiveness of controls relating to management's fair value measurement of the Contingent Consideration including controls over the Company's significant assumptions. The procedures also included, among others, testing management's process for developing the fair value measurement and evaluating the significant assumptions used by management, related to the future period Park City EBITDA, discount rate, and volatility. Evaluating management's assumptions used by management were reasonable considering (i) the current and past period EBITDA performance of Park City; (ii) the consistency with external market data; and (iii) whether these assumptions were consistent with evidence obtained in other areas of the audit. Professionals with specialized skill and knowledge were used to assist in the evaluation of the Company's discount rate and volatility assumptions.

/s/ PricewaterhouseCoopers LLP Denver, Colorado September 23, 2021

We have served as the Company's auditor since 2002.

Vail Resorts, Inc. Consolidated Balance Sheets (In thousands, except per share amounts)

2021 2029 Assets Cash and cash equivalents \$ 1,243,962 \$ 390,980 Restricted cash 14,612 11,106 106,664 Inventories, net of reserves of \$2,601 and \$2,484, respectively 80,316 100,856 Other current assets 61,288 54,482 Total current assets 1,745,586 665,888 Property, plant and equipment, net (Note 8) 2,067,876 2,192,679 Real estate held for sale or investment 95,615 96,844 Goodwill, net (Note 8) 319,110 314,776 Operating right-of-use assets (Note 4) 204,716 225,744 Deferred charges and other assets 37,106 40,081 Total assets \$ 6,251,056 \$ 5,244,232 Habilities and Stockholders' Equity 2 49,018 106,081 106,081 114,117 63,677 Total assets \$ 9,154,712 \$ 499,108 106,064 24,043 20,21,255 \$ Incorue taxes payable 114,117		July 31,			
Current assets: 5 1,243,962 \$ 390,980 Restricted cash and cash equivalents 14,612 11,106 Accounts receivable, net of allowances of \$7,621 and \$2,484, respectively 345,408 106,664 Inventories, net of reserves of \$2,601 and \$4,447, respectively 80,316 101,855 Other current assets 61,288 54,482 Total current assets 1,745,586 665,088 Property, plant and equipment, net (Note 8) 2,067,876 2,192,679 Real estate held for sale or investment 95,615 96,844 Goodwill, net (Note 8) 319,110 314,776 Operating right-of-use assets (Note 4) 204,716 225,744 Defered charges and other assets 37,106 40,081 Total assets 5 6,251,055 5,244,232 Liabilities 349,010 84,812 40,680 Long-term dabt due within one year (Note 6) 114,117 63,675 Contral payable and accrued liabilities (Note 8) \$ 815,472 \$ 499,108 Long-term debt due within one year (Note 6) 2,736,175 2,387,122 <th></th> <th></th> <th>2021</th> <th>2020</th>			2021	2020	
Cash and cash equivalents \$ 1,243,962 \$ 390,980 Restricted cash 11,106 Accounts receivable, net of allowances of \$7,621 and \$2,484, respectively 345,408 106,664 Inventories, net of reserves of \$2,601 and \$4,447, respectively 80,316 101,856 Other current assets 1,745,586 665,088 Total current assets 1,745,586 665,088 Property, plant and equipment, net (Note \$) 2,067,876 2,192,679 Real estate held for sale or investment 95,615 96,844 Goodwill, net (Note \$) 1,781,047 1,709,020 Intangible assets, net (Note \$) 319,110 314,776 Operating right-of-use assets (Note 4) 204,716 225,744 Deferred charges and other assets 6,210,056 \$ 5,244,232 Itabilities 300,806 106,814,812 40,680 Income taxes payable 48,812 40,680 Long-term debt, net (Note 6) 2,736,175 2,387,122 Operating right-of-use asset (Note 4) 190,561 217,542 Other curent liabilitities 978,401 603,					
Restricted cash 14,612 11,106 Accounts receivable, net of allowances of \$7,621 and \$2,484, respectively 345,408 1006,664 Inventories, net of reserves of \$2,601 and \$4,447, respectively 363,303 101,856 Other current assets 61,288 54,482 Total current assets 1,745,586 665,088 Property, plant and equipment, net (Note 8) 2,067,876 2,192,679 Real estate held for sale or investment 95,615 96,844 Goodwill, net (Note 8) 319,110 314,776 Operating right-of-use assets (Note 4) 204,716 225,734 Deferred charges and other assets 37,106 40,081 Total assets \$ 6,251,056 \$ 5,244,232 Liabilities 37,106 40,081 Total assets \$ 6,251,056 \$ 5,244,232 Liabilities 48,812 40,680 Long-term dabilities (Note 8) \$ 815,472 \$ 499,108 Income taxes payable and accrued liabilities (Note 8) \$ 815,472 \$ 499,108 Long-term liabilities 978,401 603,465 2,036,175 2,					
Accounts receivable, net of allowances of \$7,621 and \$2,484, respectively 345,408 106,664 Inventories, net of reserves of \$2,601 and \$4,447, respectively 80,316 101,856 Other current assets 61,288 54,482 Total current assets 1,745,586 665,088 Property, plant and equipment, net (Note 8) 2,067,876 2,192,679 Real estate held for sale or investment 95,615 96,844 Goodwill, net (Note 8) 1,781,047 1,709,020 Intangible assets, net (Note 8) 319,110 314,776 Operating right-of-use assets (Note 4) 204,716 225,744 Deferred charges and other assets 37,106 40,081 Total assets \$ 6,251,056 \$ 5,244,232 Liabilities and Stockholders' Equity 204,716 225,744 Current liabilities: \$ 6,251,056 \$ 5,244,232 Liabilities and Stockholders' Equity 204,715 20,245 Current liabilities: \$ 48,812 40,680 Long-term debt due within one year (Note 6) 114,117 63,677 Total current liabilities \$ 24,034		\$			
Inventories, net of reserves of \$2,601 and \$4,447, respectively 80,316 101,856 Other current assets 61,288 54,482 Total current assets 1,745,586 665,088 Property, plant and equipment, net (Note 8) 2,067,876 2,192,679 Real estate held for sale or investment 95,615 96,844 Goodwill, net (Note 8) 1,781,047 1,709,020 Intangible assets, net (Note 8) 319,110 314,776 Operating right-of-use assets (Note 4) 204,716 225,744 Deferred charges and other assets 37,106 40,081 Total assets \$ 6,251,056 \$ 5,244,232 Liabilities and Stockcholders' Equity 2 499,108 Income taxes payable and accred liabilities (Note 8) \$ 815,472 \$ 499,108 Income taxes payable and accred Note 6) 114,117 63,677 Total current liabilities 978,401 603,465 Long-term debt due within one year (Note 6) 217,442 20,2387,122 Operating right-of-use assets 3,712,565 2,387,122 Operating lease liabilities (Note 4) 109,0561			14,612	11,106	
Other current assets 61,288 54,482 Total current assets 1,745,586 665,088 Property, plant and equipment, net (Note 8) 2,067,876 2,192,679 Real estate held for sale or investment 95,615 96,844 Goodwill, net (Note 8) 1,781,047 1,709,020 Intagible assets, net (Note 8) 319,110 314,776 Operating right-of-use assets (Note 4) 204,716 225,744 Deferred charges and other assets 37,106 40,081 Total assets \$ 6,251,056 \$ 5,244,232 Liabilities and Stockholders' Equity 40,680 Current liabilities: 48,812 40,680 Long-term debt dew within one year (Note 6) 114,117 63,677 Total current liabilities 978,401 603,465 Long-term debt, net (Note 6) 2,736,175 2,387,122 Operating lease liabilities (Note 4) 190,561 217,542 Other long-term liabilities 264,034 270,245 Deferred income taxes, net (Note 11) 252,817 234,191 Total liabili			345,408	106,664	
Total current assets 1,743,586 665,088 Property, plant and equipment, net (Note 8) 2,067,876 2,192,679 Real estate held for sale or investment 95,615 96,844 Goodwill, net (Note 8) 1,781,1047 1,709,020 Intangible assets, net (Note 8) 319,110 314,776 Operating right-of-use assets (Note 4) 204,716 225,744 Deferred charges and other assets 37,106 40,081 Total assets 5 6,221,056 \$ 5,244,232 Liabilities and Stockholders' Equity 40,680 Long-term liabilities 9,78,401 603,465 Long-term debt due within one year (Note 6) 114,117 63,677 Total current liabilities 978,401 603,465 Long-term debt, net (Note 6) 2,736,175 2,387,122 Operating lease liabilities (Note 4) 190,561 217,542 Other long-term liabilities 264,034 270,245 Deferred income taxes, net (Note 13) 466 464 Stockholders' equity: Preferred stock, S0,01 par value, 25,000 shares authorized, no shares issued and o			80,316	101,856	
Property, plant and equipment, net (Note 8) 2,067,876 2,192,679 Real estate held for sale or investment 95,615 96,844 Goodwill, net (Note 8) 1,781,047 1,709,020 Intangible assets, net (Note 8) 319,110 314,776 Operating right-of-use assets (Note 4) 204,716 225,744 Deferred charges and other assets 37,106 40,081 Total assets \$ 6,251,056 \$ 5,244,232 Liabilities and Stockholders' Equity Current liabilities: 448,812 406,680 Long-term debt due within one year (Note 6) 114,117 63,677 \$ 2,387,122 Operating lease liabilities (Note 4) 190,561 217,542 \$ 499,108 Long-term debt, net (Note 6) 2,736,175 2,387,122 Operating lease liabilities 190,561 217,542 Other long-term liabilities 264,034 270,245 E 244,034 270,245 Deferred income taxes, net (Note 11) 252,817 234,191 Total asset 3,712,555 Commitments and contingencies (Note 13) 55 Common stock,	Other current assets		61,288	54,482	
Real estate held for sale or investment 95,615 96,844 Goodwill, net (Note 8) 1,781,047 1,709,020 Intangible assets, net (Note 8) 319,110 314,776 Operating right-of-use assets (Note 4) 204,716 225,744 Deferred charges and other assets 37,106 40,081 Total assets \$ 6,251,056 \$ 5,244,232 Liabilities and Stockholders' Equity 499,108 499,108 Current liabilities: 48,812 40,680 Long-term debt due within one year (Note 6) 114,117 63,677 Total current liabilities 978,401 603,465 Long-term debt, net (Note 6) 2,736,175 2,387,122 Operating lease liabilities (Note 4) 190,561 217,542 Other long-term liabilities 264,034 270,245 Deferred income taxes, net (Note 1) 252,817 234,191 Total liabilities 4,421,988 3,712,565 Comminenta and contingencies (Note 13) 5 466 464 Exochangeable shares, S0,01 par value, 25,000 shares auth	Total current assets		1,745,586	665,088	
Goodwill, net (Note 8) 1,781,047 1,709,020 Intangible assets, net (Note 8) 319,110 314,776 Operating right-of-use assets (Note 4) 204,716 225,744 Deferred charges and other assets 37,106 40,081 Total assets \$ 6,251,056 \$ 5,244,232 Liabilities and Stockholders' Equity 449,108 1 40,680 Long-term liabilities: - - 46,0680 - 6,367,75 2,387,122 99,108 Income taxes payable 48,812 40,680 - 463,677 -	Property, plant and equipment, net (Note 8)		2,067,876	2,192,679	
Intangible assets, net (Note 8) 319,110 314,776 Operating right-of-use assets (Note 4) 204,716 225,744 Deferred charges and other assets 37,106 40,081 Total assets \$6,251,056 \$5,244,232 Liabilities and Stockholders' Equity Current liabilities Accounts payable and accrued liabilities (Note 8) \$815,472 \$499,108 Income taxes payable 48,812 40,680 Long-term debt due within one year (Note 6) 114,117 63,677 Total current liabilities 978,401 603,465 Long-term debt, net (Note 6) 2,736,175 2,387,122 Operating lease liabilities (Note 4) 190,561 217,542 Other long-term liabilities 264,034 270,245 Deferred income taxes, net (Note 11) 252,817 234,191 Total liabilities 4,421,988 3,712,565 Commitments and contigencies (Note 13) 5 466 Stockholders' equity: Preferred stock, \$0.01 par value, 25,000 shares authorized and 46,552 and 46,350 466 464 Exchangeable shares, S0.01	Real estate held for sale or investment		95,615	96,844	
Operating right-of-use assets (Note 4) 204,716 225,744 Deferred charges and other assets 37,106 40,081 Total assets \$ 6,251,056 \$ 5,244,232 Liabilities and Stockholders' Equity Uurrent liabilities: 499,108 Accounts payable and accrued liabilities (Note 8) \$ 815,472 \$ 499,108 Income taxes payable 48,812 40,680 48,812 40,680 Long-term debt due within one year (Note 6) 114,117 63,677 Total current liabilities 978,401 603,465 Long-term debt, net (Note 6) 2,736,175 2,387,122 Operating lease liabilities (Note 4) 190,561 217,542 Other long-term liabilities (Note 6) 252,817 234,191 Total liabilities (Note 11) 252,817 234,191 Total liabilities (Note 13) Stockholders' equity: - - Preferred stock, \$0.01 par value, 25,000 shares authorized and 46,552 and 46,350 466 464 Exchangeable shares, \$0.01 par value, 34 and 36 shares issued and outstanding, respectively (Note 5) -	Goodwill, net (Note 8)		1,781,047	1,709,020	
Deferred charges and other assets 37,106 40,081 Total assets \$ 6,251,056 \$ 5,244,232 Liabilities and Stockholders' Equity Current liabilities: Accounts payable and accrued liabilities (Note 8) \$ 815,472 \$ 499,108 Income taxes payable 48,812 40,680 Long-term debt due within one year (Note 6) 114,117 63,677 Total current liabilities 978,401 603,465 Long-term debt, net (Note 6) 2,736,175 2,387,122 Operating lease liabilities (Note 4) 190,561 217,542 Other long-term liabilities 264,034 270,245 Deferred income taxes, net (Note 11) 252,817 234,191 Total liabilities 4,421,988 3,712,565 Commitments and contingencies (Note 13) 5tockholders' equity: - Preferred stock, S0.01 par value, 25,000 shares authorized, no shares issued and outstanding, respectively (Note 5)	Intangible assets, net (Note 8)		319,110	314,776	
Total assets \$ 6,251,056 \$ 5,244,232 Liabilities and Stockholders' Equity Current liabilities: 499,108 Income taxes payable and accrued liabilities (Note 8) \$ 815,472 \$ 499,108 Income taxes payable 48,812 40,680 48,812 40,680 Long-term debt due within one year (Note 6) 114,117 63,677 7,384,01 603,465 Long-term debt, net (Note 6) 2,736,175 2,387,122 Operating lease liabilities (Note 4) 190,561 217,542 Other long-term liabilities 264,034 270,245 264,034 270,245 Deferred income taxes, net (Note 11) 252,817 234,191 Total liabilities 4,421,988 3,712,565 Commitments and contingencies (Note 13) Stockholders' equity: Preferred stock, \$0.01 par value, 25,000 shares authorized and 46,552 and 46,350 466 464 Exchangeable shares, \$0.01 par value, 34 and 36 shares issued and outstanding, respectively (Note 5) — — — Additional paid-in capital 1,196,993 1,131,624 Accumulated other comprehensive income (loss)	Operating right-of-use assets (Note 4)		204,716	225,744	
Liabilities and Stockholders' EquityCurrent liabilities:Accounts payable and accrued liabilities (Note 8)\$ 815,472 \$ 499,108Income taxes payable48,812Long-term debt due within one year (Note 6)114,117Total current liabilities978,401Long-term debt, net (Note 6)2,736,175Qperating lease liabilities (Note 4)190,561Qoprating lease liabilities264,034Z70,245264,034Deferred income taxes, net (Note 11)252,817Total liabilities4,421,988Stockholders' equity:9Preferred stock, \$0.01 par value, 25,000 shares authorized, no shares issued and outstanding, respectively (Note 5)—Common stock, \$0.01 par value, 100,000 shares authorized and 46,552 and 46,350shares issued, respectively1,196,993Litalication comprehensive income (loss)27,799Cotagarding—Treasury stock, at cost; 6,161 and 6,161 shares, respectively (Note 16)(404,411)Total Vail Resorts, Inc. stockholders' equity1,594,599Treasury stock, no. stockholders' equity1,594,599Total Vail Resorts, Inc. stockholders' equity1,594,599Total Vail Resorts, Inc. stockholders' equity1,592,598Total Vail Resorts, Inc. stockholders' equity1,592,698Total stockholders' equity1,592,698Treasury stock, at cost; 6,161 and 6,161 shares, respectively (Note 16)(404,411)You and the rests234,469Zat,469214,925Total stockholders' equity1,582,908 <td>Deferred charges and other assets</td> <td></td> <td>37,106</td> <td>40,081</td>	Deferred charges and other assets		37,106	40,081	
Current liabilities: Accounts payable and accrued liabilities (Note 8)§ $815,472$ § $499,108$ Income taxes payable48,81240,680Long-term debt due within one year (Note 6)114,117 $63,677$ Total current liabilities978,401 $603,465$ Long-term debt, net (Note 6) $2,736,175$ $2,387,122$ Operating lease liabilities (Note 4)190,561 $217,542$ Other long-term liabilities $264,034$ $270,245$ Deferred income taxes, net (Note 11) $252,817$ $234,191$ Total liabilities $4,421,988$ $3,712,565$ Commitments and contingencies (Note 13) 5 $$ Stockholders' equity: $$ $$ Preferred stock, $\$0.01$ par value, 25,000 shares authorized and $46,552$ and $46,350$ $$ Shares issued, respectively 466 464 Exchangeable shares, $\$0.01$ par value, 34 and 36 shares issued and outstanding, respectively (Note 5) $$ Additional paid-in capital $1,196,993$ $1,131,624$ Accumulated other comprehensive income (loss) $27,799$ $(56,837)$ Retained earnings $773,752$ $645,902$ Treasury stock, at cost; $6,161$ and $6,161$ shares, respectively (Note 16) $(404,411)$ Total Vail Resorts, Inc. stockholders' equity $1,594,599$ $1,316,742$ Noncontrolling interests $234,469$ $214,925$ Total stockholders' equity $1,829,068$ $1,531,667$	Total assets	\$	6,251,056 \$	5,244,232	
Accounts payable and accrued liabilities (Note 8)\$ $815,472$ \$ $499,108$ Income taxes payable $48,812$ $40,680$ Long-term debt due within one year (Note 6) $114,117$ $63,677$ Total current liabilities $978,401$ $603,465$ Long-term debt, net (Note 6) $2,736,175$ $2,387,122$ Operating lease liabilities (Note 4) $190,561$ $217,542$ Other long-term liabilities $264,034$ $270,245$ Deferred income taxes, net (Note 11) $252,817$ $234,191$ Total liabilities $4,421,988$ $3,712,565$ Common taxes, s0.01 par value, 25,000 shares authorized, no shares issued and outstanding outstanding—Preferred stock, \$0.01 par value, 25,000 shares authorized and $46,552$ and $46,350$ shares issued, respectively—Additional paid-in capital $1,196,993$ $1,131,624$ Accumulated other comprehensive income (loss) $27,799$ $(56,837)$ Retained earnings $773,752$ $645,902$ Treasury stock, at cost; $6,161$ and $6,161$ shares, respectively (Note 16) $(404,411)$ $(404,411)$ Total Vail Resorts, Inc. stockholders' equity $1,594,599$ $1,31,624$ Noncontrolling interests $234,469$ $214,925$ Total stockholders' equity $1,594,599$ $1,31,667$	Liabilities and Stockholders' Equity				
Income taxes payable48,81240,680Long-term debt due within one year (Note 6)114,11763,677Total current liabilities978,401603,465Long-term debt, net (Note 6)2,736,1752,387,122Operating lease liabilities (Note 4)190,561217,542Other long-term liabilities264,034270,245Deferred income taxes, net (Note 11)252,817234,191Total liabilities4,421,9883,712,565Commitments and contingencies (Note 13)5-Stockholders' equity:Preferred stock, \$0.01 par value, 25,000 shares authorized, no shares issued and outstanding shares issued, respectivelyCommon stock, \$0.01 par value, 100,000 shares authorized and 46,552 and 46,350 shares issued, respectivelyAdditional paid-in capital1,196,9931,131,624Accumulated other comprehensive income (loss)27,799(56,837)Retained earnings773,752645,902Treasury stock, at cost; 6,161 and 6,161 shares, respectively (Note 16)(404,411)(404,411)Total Vail Resorts, Inc. stockholders' equity1,594,5991,316,742Noncontrolling interests234,469214,925214,925Total stockholders' equity1,829,0681,531,667	Current liabilities:				
Long-term debt due within one year (Note 6) $114,117$ $63,677$ Total current liabilities978,401 $603,465$ Long-term debt, net (Note 6) $2,736,175$ $2,387,122$ Operating lease liabilities (Note 4)190,561 $217,542$ Other long-term liabilities $264,034$ $270,245$ Deferred income taxes, net (Note 11) $252,817$ $234,191$ Total liabilities $4,421,988$ $3,712,565$ Commitments and contingencies (Note 13) $4421,988$ $3,712,565$ Stockholders' equity: $ -$ Preferred stock, \$0.01 par value, 25,000 shares authorized, no shares issued and outstanding $ -$ Common stock, \$0.01 par value, 100,000 shares authorized and 46,552 and 46,350 466 464 Exchangeable shares, \$0.01 par value, 34 and 36 shares issued and outstanding, respectively (Note 5) $ -$ Additional paid-in capital $1,196,993$ $1,131,624$ Accumulated other comprehensive income (loss) $27,799$ $(56,837)$ Retained earnings $773,752$ $645,902$ Treasury stock, at cost; 6,161 and 6,161 shares, respectively (Note 16) $(404,411)$ $(404,411)$ Total Vail Resorts, Inc. stockholders' equity $1,594,599$ $1,316,742$ Noncontrolling interests $234,469$ $214,925$ Total stockholders' equity $1,829,068$ $1,531,667$	Accounts payable and accrued liabilities (Note 8)	\$	815,472 \$	499,108	
Total current liabilities978,401603,465Long-term debt, net (Note 6)2,736,1752,387,122Operating lease liabilities (Note 4)190,561217,542Other long-term liabilities264,034270,245Deferred income taxes, net (Note 11)252,817234,191Total liabilities4,421,9883,712,565Commitments and contingencies (Note 13)5tockholders' equity:-Preferred stock, \$0.01 par value, 25,000 shares authorized, no shares issued and outstandingCommon stock, \$0.01 par value, 100,000 shares authorized and 46,552 and 46,350466464Exchangeable shares, \$0.01 par value, 34 and 36 shares issued and outstanding, respectively (Note 5)Additional paid-in capital1,196,9931,131,624Accumulated other comprehensive income (loss)27,799(56,837)Retained earnings773,752645,902Treasury stock, at cost; 6,161 and 6,161 shares, respectively (Note 16)(404,411)(404,411)Total Vail Resorts, Inc. stockholders' equity1,594,5991,316,742Noncontrolling interests234,469214,925214,925Total stockholders' equity1,829,0681,531,667	Income taxes payable		48,812	40,680	
Long-term debt, net (Note 6)2,736,1752,387,122Operating lease liabilities (Note 4)190,561217,542Other long-term liabilities264,034270,245Deferred income taxes, net (Note 11)252,817234,191Total liabilities4,421,9883,712,565Commitments and contingencies (Note 13)5 $-$ Stockholders' equity: $ -$ Preferred stock, \$0.01 par value, 25,000 shares authorized, no shares issued and outstanding $ -$ Common stock, \$0.01 par value, 100,000 shares authorized and 46,552 and 46,350466464Exchangeable shares, \$0.01 par value, 34 and 36 shares issued and outstanding, respectively (Note 5) $ -$ Additional paid-in capital1,196,9931,131,624 $ -$ Accumulated other comprehensive income (loss)27,799(56,837) $ -$ Retained earnings773,752645,902 $ -$ Treasury stock, at cost; 6,161 and 6,161 shares, respectively (Note 16)(404,411)(404,411)Total Vail Resorts, Inc. stockholders' equity1,594,5991,316,742Noncontrolling interests234,469214,925 $-$ Total stockholders' equity1,829,0681,531,667	Long-term debt due within one year (Note 6)		114,117	63,677	
Operating lease liabilities (Note 4)190,561217,542Other long-term liabilities264,034270,245Deferred income taxes, net (Note 11)252,817234,191Total liabilities4,421,9883,712,565Commitments and contingencies (Note 13)4,421,9883,712,565Stockholders' equity:Preferred stock, \$0.01 par value, 25,000 shares authorized, no shares issued and outstanding——Common stock, \$0.01 par value, 100,000 shares authorized and 46,552 and 46,350 shares issued, respectively466464Exchangeable shares, \$0.01 par value, 34 and 36 shares issued and outstanding, respectively (Note 5)——Additional paid-in capital1,196,9931,131,624Accumulated other comprehensive income (loss)27,799(56,837)Retained earnings773,752645,902Treasury stock, at cost; 6,161 and 6,161 shares, respectively (Note 16)(404,411)(404,411)Total Vail Resorts, Inc. stockholders' equity1,594,5991,316,742Noncontrolling interests234,469214,925Total stockholders' equity1,829,0681,531,667	Total current liabilities		978,401	603,465	
Other long-term liabilities $264,034$ $270,245$ Deferred income taxes, net (Note 11) $252,817$ $234,191$ Total liabilities $4,421,988$ $3,712,565$ Commitments and contingencies (Note 13) $ -$ Stockholders' equity: $ -$ Preferred stock, \$0.01 par value, 25,000 shares authorized, no shares issued and outstanding $ -$ Common stock, \$0.01 par value, 100,000 shares authorized and 46,552 and 46,350 $ -$ Shares issued, respectively 466 464 Exchangeable shares, \$0.01 par value, 34 and 36 shares issued and outstanding, respectively (Note 5) $ -$ Additional paid-in capital $1,196,993$ $1,131,624$ Accumulated other comprehensive income (loss) $27,799$ $(56,837)$ Retained earnings $773,752$ $645,902$ Treasury stock, at cost; $6,161$ and $6,161$ shares, respectively (Note 16) $(404,411)$ $(404,411)$ Total Vail Resorts, Inc. stockholders' equity $1,594,599$ $1,316,742$ Noncontrolling interests $234,469$ $214,925$ $70tal stockholders' equity1,829,0681,531,667$	Long-term debt, net (Note 6)		2,736,175	2,387,122	
Deferred income taxes, net (Note 11)252,817234,191Total liabilities4,421,9883,712,565Commitments and contingencies (Note 13)5Stockholders' equity:Preferred stock, \$0.01 par value, 25,000 shares authorized, no shares issued and outstanding—Preferred stock, \$0.01 par value, 100,000 shares authorized and 46,552 and 46,350 shares issued, respectively466464Exchangeable shares, \$0.01 par value, 34 and 36 shares issued and outstanding, respectively (Note 5)—Additional paid-in capital1,196,9931,131,624Accumulated other comprehensive income (loss)27,799(56,837)Retained earnings773,752645,902Treasury stock, at cost; 6,161 and 6,161 shares, respectively (Note 16)(404,411)(404,411)Total Vail Resorts, Inc. stockholders' equity1,594,5991,316,742Noncontrolling interests234,469214,925234,469214,925Total stockholders' equity1,829,0681,531,667	Operating lease liabilities (Note 4)		190,561	217,542	
Total liabilities4,421,9883,712,565Commitments and contingencies (Note 13)Stockholders' equity:Preferred stock, \$0.01 par value, 25,000 shares authorized, no shares issued and outstanding	Other long-term liabilities		264,034	270,245	
CommitmentI, 12, 900S, 12, 900S, 12, 900Commitments and contingencies (Note 13)Stockholders' equity:Preferred stock, \$0.01 par value, 25,000 shares authorized, no shares issued and outstanding——Common stock, \$0.01 par value, 100,000 shares authorized and 46,552 and 46,350 shares issued, respectively466464Exchangeable shares, \$0.01 par value, 34 and 36 shares issued and outstanding, respectively (Note 5)——Additional paid-in capital1,196,9931,131,624Accumulated other comprehensive income (loss)27,799(56,837)Retained earnings773,752645,902Treasury stock, at cost; 6,161 and 6,161 shares, respectively (Note 16)(404,411)(404,411)Total Vail Resorts, Inc. stockholders' equity1,594,5991,316,742Noncontrolling interests234,469214,925214,925Total stockholders' equity1,829,0681,531,667	Deferred income taxes, net (Note 11)		252,817	234,191	
Stockholders' equity:Preferred stock, \$0.01 par value, 25,000 shares authorized, no shares issued and outstanding——Common stock, \$0.01 par value, 100,000 shares authorized and 46,552 and 46,350 shares issued, respectively466464Exchangeable shares, \$0.01 par value, 34 and 36 shares issued and outstanding, respectively (Note 5)——Additional paid-in capital1,196,9931,131,624Accumulated other comprehensive income (loss)27,799(56,837)Retained earnings773,752645,902Treasury stock, at cost; 6,161 and 6,161 shares, respectively (Note 16)(404,411)(404,411)Total Vail Resorts, Inc. stockholders' equity1,594,5991,316,742Noncontrolling interests234,469214,925Total stockholders' equity1,829,0681,531,667	Total liabilities		4,421,988	3,712,565	
Preferred stock, \$0.01 par value, 25,000 shares authorized, no shares issued and outstanding	Commitments and contingencies (Note 13)				
outstanding——Common stock, \$0.01 par value, 100,000 shares authorized and 46,552 and 46,350 shares issued, respectively466464Exchangeable shares, \$0.01 par value, 34 and 36 shares issued and outstanding, respectively (Note 5)——Additional paid-in capital1,196,9931,131,624Accumulated other comprehensive income (loss)27,799(56,837)Retained earnings773,752645,902Treasury stock, at cost; 6,161 and 6,161 shares, respectively (Note 16)(404,411)(404,411)Total Vail Resorts, Inc. stockholders' equity1,594,5991,316,742Noncontrolling interests234,469214,925Total stockholders' equity1,829,0681,531,667	Stockholders' equity:				
shares issued, respectively466464Exchangeable shares, \$0.01 par value, 34 and 36 shares issued and outstanding, respectively (Note 5)——Additional paid-in capital1,196,9931,131,624Accumulated other comprehensive income (loss)27,799(56,837)Retained earnings773,752645,902Treasury stock, at cost; 6,161 and 6,161 shares, respectively (Note 16)(404,411)(404,411)Total Vail Resorts, Inc. stockholders' equity1,594,5991,316,742Noncontrolling interests234,469214,925Total stockholders' equity1,829,0681,531,667			_	_	
respectively (Note 5)			466	464	
Accumulated other comprehensive income (loss) 27,799 (56,837) Retained earnings 773,752 645,902 Treasury stock, at cost; 6,161 and 6,161 shares, respectively (Note 16) (404,411) (404,411) Total Vail Resorts, Inc. stockholders' equity 1,594,599 1,316,742 Noncontrolling interests 234,469 214,925 Total stockholders' equity 1,829,068 1,531,667	Exchangeable shares, \$0.01 par value, 34 and 36 shares issued and outstanding, respectively (Note 5)		_		
Retained earnings 773,752 645,902 Treasury stock, at cost; 6,161 and 6,161 shares, respectively (Note 16) (404,411) (404,411) Total Vail Resorts, Inc. stockholders' equity 1,594,599 1,316,742 Noncontrolling interests 234,469 214,925 Total stockholders' equity 1,829,068 1,531,667	Additional paid-in capital		1,196,993	1,131,624	
Retained earnings 773,752 645,902 Treasury stock, at cost; 6,161 and 6,161 shares, respectively (Note 16) (404,411) (404,411) Total Vail Resorts, Inc. stockholders' equity 1,594,599 1,316,742 Noncontrolling interests 234,469 214,925 Total stockholders' equity 1,829,068 1,531,667	Accumulated other comprehensive income (loss)				
Treasury stock, at cost; 6,161 and 6,161 shares, respectively (Note 16) (404,411) Total Vail Resorts, Inc. stockholders' equity 1,594,599 1,316,742 Noncontrolling interests 234,469 214,925 Total stockholders' equity 1,829,068 1,531,667	Retained earnings		773,752	· · · · · ·	
Total Vail Resorts, Inc. stockholders' equity 1,594,599 1,316,742 Noncontrolling interests 234,469 214,925 Total stockholders' equity 1,829,068 1,531,667	Treasury stock, at cost; 6,161 and 6,161 shares, respectively (Note 16)		,	(404,411)	
Noncontrolling interests 234,469 214,925 Total stockholders' equity 1,829,068 1,531,667	Total Vail Resorts, Inc. stockholders' equity		N 1 1		
Total stockholders' equity 1,829,068 1,531,667	Noncontrolling interests				
			· · · · ·		
	· ·	\$			

Vail Resorts, Inc. Consolidated Statements of Operations (In thousands, except per share amounts)

	Year Ended July 31,			
		2021	2020	2019
Net revenue:				
Mountain and Lodging services and other	\$	1,650,055 \$	1,578,463 \$	1,807,930
Mountain and Lodging retail and dining		257,885	380,394	462,933
Resort net revenue		1,907,940	1,958,857	2,270,863
Real Estate		1,770	4,847	712
Total net revenue		1,909,710	1,963,704	2,271,575
Operating expense (exclusive of depreciation and amortization shown separately below):				
Mountain and Lodging operating expense		960,453	1,019,437	1,101,670
Mountain and Lodging retail and dining cost of products sold		112,536	159,066	190,044
General and administrative		296,993	278,695	274,415
Resort operating expense		1,369,982	1,457,198	1,566,129
Real Estate		6,676	9,182	5,609
Total segment operating expense		1,376,658	1,466,380	1,571,738
Other operating (expense) income:				
Depreciation and amortization		(252,585)	(249,572)	(218,117)
Gain on sale of real property		324	207	580
Asset impairments (Notes 2 & 8)		—	(28,372)	
Change in fair value of contingent consideration (Note 10)		(14,402)	2,964	(5,367)
(Loss) gain on disposal of fixed assets and other, net		(5,373)	838	(664)
Income from operations		261,016	223,389	476,269
Interest expense, net		(151,399)	(106,721)	(79,496)
Mountain equity investment income, net		6,698	1,690	1,960
Investment income and other, net		586	1,305	3,086
Foreign currency gain (loss) on intercompany loans (Note 6)		8,282	(3,230)	(2,854)
Income before provision for income taxes		125,183	116,433	398,965
Provision for income taxes (Note 11)		(726)	(7,378)	(75,472)
Net income		124,457	109,055	323,493
Net loss (income) attributable to noncontrolling interests		3,393	(10,222)	(22,330)
Net income attributable to Vail Resorts, Inc.	\$	127,850 \$	98,833 \$	301,163
Per share amounts (Note 5):				
Basic net income per share attributable to Vail Resorts, Inc.	\$	3.17 \$	2.45 \$	7.46
Diluted net income per share attributable to Vail Resorts, Inc.	\$	3.13 \$	2.42 \$	7.32
Cash dividends declared per share	\$	— \$	5.28 \$	6.46

Vail Resorts, Inc. Consolidated Statements of Comprehensive Income (In thousands)

	 Year Ended July 31,				
	2021	2020	2019		
Net income	\$ 124,457 \$	109,055 \$	323,493		
Foreign currency translation adjustments	100,019	(9,075)	(34,287)		
Change in estimated fair value of hedging instruments, net of tax	12,817	(22,510)			
Comprehensive income	237,293	77,470	289,206		
Comprehensive income attributable to noncontrolling interests	(24,807)	(3,744)	(17,546)		
Comprehensive income attributable to Vail Resorts, Inc.	\$ 212,486 \$	73,726 \$	271,660		

Vail Resorts, Inc. Consolidated Statements of Stockholders' Equity (In thousands, except share amounts)

	Comm	ion Stock		Additional Paid in Capital	Accumulated Other Comprehensive (Loss) Income	Retained Earnings	Treasury Stock	Total Vail Resorts, Inc. Stockholders' Equity	Noncontrolling Interests	Total Stockholders' Equity
	Vail Resorts	Exchangea	ble							
Balance, July 31, 2018	\$ 460	\$	1	\$1,137,467	\$ (2,227)	\$ 726,722	\$(272,989) \$	5 1,589,434	\$ 222,229	\$ 1,811,663
Comprehensive income:										
Net income	_		—	_	—	301,163	_	301,163	22,330	323,493
Foreign currency translation adjustments	_		—	—	(29,503)	—	—	(29,503)	(4,784)	(34,287)
Total comprehensive income								271,660	17,546	289,206
Stock-based compensation expense (Note 17)	_		—	19,856	—	—		19,856	—	19,856
Cumulative effect for adoption of revenue standard	_		—	_	—	(7,517)	_	(7,517)	—	(7,517)
Issuance of shares under share award plan, net of shares withheld for employee taxes (Note 17)	1		—	(27,240)	_	—	—	(27,239)	—	(27,239)
Repurchases of common stock (Note 16)	_		—	_	—	_	(85,000)	(85,000)	—	(85,000)
Dividends (Note 5)			—	_	—	(260,567)		(260,567)	—	(260,567)
Distributions to noncontrolling interests, net	_		—	_	—	_	_	—	(13,562)	(13,562)
Balance, July 31, 2019	461		1	1,130,083	(31,730)	759,801	(357,989)	1,500,627	226,213	1,726,840
Comprehensive income:										
Net income			—	_	—	98,833		98,833	10,222	109,055
Foreign currency translation adjustments	_		—	—	(2,597)	—	—	(2,597)	(6,478)	(9,075)
Change in estimated fair value of hedging instruments, net of tax	_		—	_	(22,510)	—	—	(22,510)	—	(22,510)
Total comprehensive income								73,726	3,744	77,470
Stock-based compensation expense (Note 17)	_		—	21,021	—	—		21,021	—	21,021
Issuance of shares under share award plan, net of shares withheld for employee taxes (Note 17)	2		—	(19,480)	—	—	—	(19,478)	—	(19,478)
Exchangeable share transfers	1		(1)	—	—	—		—	—	—
Repurchases of common stock (Note 16)	_		—	_	—	—	(46,422)	(46,422)	—	(46,422)
Dividends (Note 5)	_		—	_	—	(212,732)	—	(212,732)	—	(212,732)
Distributions to noncontrolling interests, net	_		—	_	—	—	—	—	(15,032)	(15,032)
Balance, July 31, 2020	464		—	1,131,624	(56,837)	645,902	(404,411)	1,316,742	214,925	1,531,667
Comprehensive income:										
Net income (loss)	_		—	—	—	127,850		127,850	(3,393)	124,457
Foreign currency translation adjustments	_		—	_	71,819	—	_	71,819	28,200	100,019
Change in estimated fair value of hedging instruments, net of tax	_		—	_	12,817	—	—	12,817	—	12,817
Total comprehensive income								212,486	24,807	237,293
Equity component of 0.0% Convertible Notes, net (Note 6)	_		—	80,066	—	—		80,066	—	80,066
Stock-based compensation expense (Note 17)	_		—	24,395	—	—	—	24,395	—	24,395
Issuance of shares under share award plan, net of shares withheld for employee taxes (Note 17)	2		_	(39,092)		_	_	(39,090)	_	(39,090)
Distributions to noncontrolling interests, net			_						(5,263)	(5,263)
Balance, July 31, 2021	\$ 466	\$		\$1,196,993	\$ 27,799	\$ 773,752	\$(404,411) \$	5 1,594,599	\$ 234,469 \$	\$ 1,829,068

Vail Resorts, Inc. Consolidated Statements of Cash Flows (In thousands)

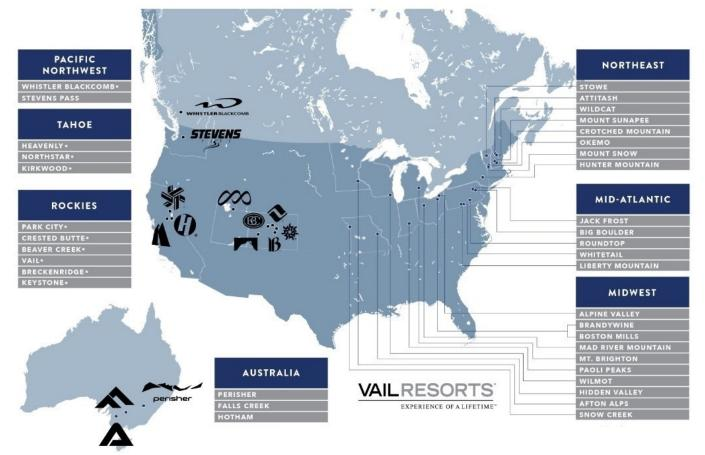
	Year Ended July 31,				
		2021	2020	2019	
Cash flows from operating activities:					
Net income	\$	124,457 \$	109,055 \$	323,493	
Adjustments to reconcile net income to net cash provided by operating activities:					
Depreciation and amortization		252,585	249,572	218,117	
Asset impairments		—	28,372	—	
Cost of real estate sales		—	3,684	—	
Stock-based compensation expense		24,395	21,021	19,856	
Deferred income taxes, net		(16,136)	17,435	22,419	
Other non-cash expense (income), net		12,544	(10,842)	(482)	
Changes in assets and liabilities, net of effects of acquisitions:					
Accounts receivable, net		(237,188)	167,347	(35,406)	
Inventories, net		22,781	(1,924)	(7,274)	
Accounts payable and accrued liabilities		118,979	(82,394)	23,296	
Deferred revenue		199,410	(98,003)	35,628	
Income taxes payable - excess tax benefit from share award plans		(18,096)	(8,236)	(12,932)	
Income taxes payable - other		29,946	(4,951)	38,773	
Other assets and liabilities, net		11,573	4,814	8,743	
Net cash provided by operating activities		525,250	394,950	634,231	
Cash flows from investing activities:					
Capital expenditures		(115,097)	(172,334)	(192,035)	
Acquisition of businesses, net of cash acquired		—	(327,555)	(419,044)	
Other investing activities, net		11,768	7,150	15,045	
Net cash used in investing activities		(103,329)	(492,739)	(596,034)	
Cash flows from financing activities:					
Proceeds from borrowings under Vail Holdings Credit Agreement			892,625	543,625	
Proceeds from borrowings under Whistler Credit Agreement		27,775	209,634	26,518	
Proceeds from borrowings under 0.0% Convertible Notes		575,000	—	—	
Proceeds from borrowings under 6.25% Notes		—	600,000	—	
Repayments of borrowings under Vail Holdings Credit Agreement		(62,500)	(811,875)	(235,625)	
Repayments of borrowings under Whistler Credit Agreement		(45,657)	(204,032)	(45,060)	
Employee taxes paid for share award exercises		(39,090)	(19,478)	(27,239)	
Repurchases of common stock		—	(46,422)	(85,000)	
Dividends paid			(212,732)	(260,567)	
Other financing activities, net		(20,866)	(31,487)	(16,210)	
Net cash provided by (used in) financing activities		434,662	376,233	(99,558)	
Effect of exchange rate changes on cash, cash equivalents and restricted					
cash		(95)	5,253	(5,290)	
Net increase (decrease) in cash and cash equivalents		856,488	283,697	(66,651)	
Cash, cash equivalents and restricted cash:					
Beginning of period	\$	402,086 \$	118,389 \$	185,040	
End of period	\$	1,258,574 \$	402,086 \$	118,389	
Cash paid for interest	\$	125,667 \$	88,398 \$	70,888	
Taxes paid, net	\$	5,011 \$	4,134 \$	27,212	
Non-cash investing activities:					
Accrued capital expenditures	\$	5,158 \$	15,046 \$	18,420	

Notes to Consolidated Financial Statements

1. Organization and Business

Vail Resorts, Inc. ("Vail Resorts") is organized as a holding company and operates through various subsidiaries. Vail Resorts and its subsidiaries (collectively, the "Company") operate in three business segments: Mountain, Lodging and Real Estate. The Company refers to "Resort" as the combination of the Mountain and Lodging segments.

In the Mountain segment, the Company operates the following 37 destination mountain resorts and regional ski areas:



*Denotes a destination mountain resort, which generally receives a meaningful portion of skier visits from long-distance travelers, as opposed to the Company's regional ski areas, which tend to generate skier visits predominantly from their respective local markets.

Additionally, the Mountain segment includes ancillary services, primarily including ski school, dining and retail/rental operations, and for the Company's Australian ski areas, including lodging and transportation operations. Several of the resorts located in the United States ("U.S.") operate primarily on federal land under the terms of Special Use Permits granted by the U.S. Department of Agriculture Forest Service. The operations of Whistler Blackcomb are conducted on land owned by the government of the Province of British Columbia, Canada within the traditional territory of the Squamish and Lil'wat Nations. The operations of the Company's Australian ski areas are conducted pursuant to long-term leases and licenses on land owned by the governments of New South Wales and Victoria, Australia. Okemo, Mount Sunapee and Stowe operate on land leased from the respective states in which the resorts are located and on land owned by the Company.

In the Lodging segment, the Company owns and/or manages a collection of luxury hotels and condominiums under its RockResorts brand; other strategic lodging properties and a large number of condominiums located in proximity to the Company's North American mountain resorts; National Park Service ("NPS") concessionaire properties including the Grand Teton Lodge Company ("GTLC"), which operates destination resorts in Grand Teton National Park; a Colorado resort ground transportation company and mountain resort golf courses.

Vail Resorts Development Company ("VRDC"), a wholly-owned subsidiary, conducts the operations of the Company's Real Estate segment, which owns, develops and sells real estate in and around the Company's resort communities.

The Company's mountain business and its lodging properties at or around the Company's mountain resorts are seasonal in nature with peak operating seasons primarily from mid-November through mid-April in North America. The peak operating season at the Company's Australian resorts, NPS concessionaire properties and golf courses generally occurs from June to early October.

2. Summary of Significant Accounting Policies

Principles of Consolidation — The accompanying Consolidated Financial Statements include the accounts of the Company and its consolidated subsidiaries for which the Company has a controlling financial interest. Investments in which the Company does not have a controlling financial interest, but has significant influence, are accounted for under the equity method. All significant intercompany transactions have been eliminated in consolidation.

Cash and Cash Equivalents — The Company considers all highly liquid investments with maturities of three months or less at the date of purchase to be cash equivalents.

Restricted Cash — The Company considers cash to be restricted when withdrawal or general use is legally restricted.

Accounts receivable — The Company records trade accounts receivable in the normal course of business related to the sale of products or services. The allowance for doubtful accounts is based on a specific reserve analysis and on a percentage of accounts receivable and takes into consideration such factors as historical write-offs, the economic climate and other factors that could affect collectability. Write-offs are evaluated on a case by case basis.

Inventories — The Company's inventories consist primarily of purchased retail goods, food and beverage items and spare parts. Inventories are stated at the lower of cost or net realizable value, determined using primarily an average weighted cost method. The Company records a reserve for estimated shrinkage and obsolete or unusable inventory.

Property, Plant and Equipment — Property, plant and equipment is carried at cost net of accumulated depreciation. Repairs and maintenance are expensed as incurred. Expenditures that improve the functionality of the related asset or extend the useful life are capitalized. When property, plant and equipment is retired or otherwise disposed of, the related gain or loss is included in income from operations. Leasehold improvements are amortized on the straight-line method over the shorter of the remaining lease term or estimated useful life of the asset. Depreciation is calculated on the straight-line method, including property, plant and equipment under finance leases, generally based on the following useful lives:

	Estimated Life in Years
Land improvements	10-35
Buildings and building improvements	7-30
Machinery and equipment	2-30
Furniture and fixtures	3-10
Software	3
Vehicles	3-10

Real Estate Held for Sale or Investment — The Company capitalizes as real estate held for sale or investment the original land acquisition cost, direct construction and development costs, property taxes, interest recorded on costs related to real estate under development and other related costs. Sales and marketing expenses are charged against income in the period incurred.

Deferred Financing Costs — Certain costs incurred with the issuance of debt and debt securities are capitalized and included as a reduction in the net carrying value of long-term debt, net of accumulated amortization, with the exception of costs incurred related to line-of-credit arrangements, which are included in deferred charges and other assets, net of accumulated amortization. Amortization of such deferred financing costs are recorded to interest expense, net on the Company's Consolidated Statements of Operations over the respective term of the applicable debt instruments. When debt is extinguished prior to its maturity date, the amortization of the remaining unamortized deferred financing costs, or pro-rata portion thereof, is charged to loss on extinguishment of debt.

Goodwill and Intangible Assets — The Company has classified as goodwill the cost in excess of estimated fair value of the net assets of businesses acquired in purchase transactions. The Company's major intangible asset classes are trademarks, water rights, customer lists, property management contracts and Forest Service permits. Goodwill and various indefinite-lived intangible assets, including certain trademarks, water rights and certain property management contracts, are not amortized but are subject to at least annual impairment testing. The Company tests these non-amortizing assets annually (or more often, if necessary) for impairment as of May 1. Amortizable intangible assets are amortized over the shorter of their contractual terms or estimated useful lives.

For the testing of goodwill and other indefinite-lived intangible assets for impairment, the Company may perform a qualitative analysis to determine whether it is more likely than not that the fair value of a reporting unit or indefinite-lived intangible asset exceeds the carrying amount, which includes an evaluation as to whether there have been significant changes to macro-economic factors related to the reporting unit or intangible asset that could materially impact fair value. If it is determined, based on qualitative factors, that the fair value of the reporting unit or indefinite-lived intangible asset is more likely than not less than carrying amount, or if significant changes to macro-economic factors related to the reporting unit or intangible asset fair values since the previous quantitative analysis was performed, a quantitative impairment test would be required, in which the Company would determine the estimated fair value of its reporting units using discounted cash flow analyses and determine the estimated fair value of its indefinite-lived intangible assets using an income approach. The quantitative test for impairment consists of a comparison of the estimated fair value, an impairment will be recognized for indefinite-lived intangibles, including goodwill, in an amount equal to that excess. If the net carrying amount of the assets does not exceed the estimated fair value, no impairment loss is recognized.

The Company determined that there were no impairments of goodwill or definite and indefinite-lived assets for the years ended July 31, 2021 and 2019. As a result of COVID-19 and the impact it has had on the Company's operations during the year ended July 31, 2020, the Company determined that the estimated fair value of its Colorado resort ground transportation company reporting unit within its Lodging segment no longer exceeded its carrying value. As further discussed in Note 8, Supplementary Balance Sheet Information, the Company recognized an impairment of approximately \$28.4 million related to its Colorado resort ground transportation company during the year ended July 31, 2020, which was recorded within asset impairments on the Company's Consolidated Statement of Operations, with a corresponding reduction to goodwill, net of \$25.7 million and to intangible assets, net and property, plant and equipment, net of \$2.7 million. See Note 8, Supplementary Balance Sheet Information. The Company determined that there were no other impairments of goodwill or definite and indefinite-lived assets for the year ended July 31, 2020.

Long-lived Assets — The Company evaluates potential impairment of long-lived assets and long-lived assets to be disposed of whenever events or changes in circumstances indicate that the net carrying amount of an asset may not be fully recoverable. If the sum of the expected cash flows, on an undiscounted basis, is less than the net carrying amount of the asset, an impairment loss is recognized in the amount by which the net carrying amount of the asset exceeds its estimated fair value. The Company determined that there were no impairments of long-lived assets for the years ended July 31, 2021 and 2019. As discussed above, the Company recorded an impairment to long-lived assets related to its Colorado resort ground transportation company during the year ended July 31, 2020. The Company determined that there were no other impairments of long-lived assets for the year ended July 31, 2020.

Revenue Recognition — The Company's significant accounting policies with regard to revenue recognition are discussed in Note 3, Revenues.

Real Estate Cost of Sales — Costs of real estate transactions include direct project costs, common cost allocations (primarily determined on relative sales value) and sales commission expense. The Company utilizes the relative sales value method to determine cost of sales for condominium units sold within a project when specific identification of costs cannot be reasonably determined.

Foreign Currency Translation — The functional currency of the Company's entities operating outside of the United States is the principal currency of the economic environment in which the entity primarily generates and expends cash, which is generally the local currency. The assets and liabilities of these foreign operations are translated at the exchange rate in effect as of the balance sheet dates. Income and expense items are translated using the weighted average exchange rate for the period. Translation adjustments from currency exchange, including intercompany transactions of a long-term nature, are recorded in accumulated other comprehensive loss as a separate component of stockholders' equity. Intercompany transactions that are not of a long-term nature are reported as gains and losses within "segment operating expense" and for intercompany loans within foreign currency gain (loss) on intercompany loans on the Company's Consolidated Statements of Operations.

Reserve Estimates — The Company uses estimates to record reserves for certain liabilities, including medical claims, workers' compensation claims, third-party loss contingencies and property taxes, among other items. The Company estimates the probable costs related to these liabilities that will be incurred and records that amount as a liability in its Consolidated Financial Statements. Additionally, the Company records, as applicable, receivables related to insurance recoveries for loss contingencies if deemed probable of recovery. These estimates are reviewed and adjusted as the facts and circumstances change. The Company records legal costs related to defending claims as incurred.

Advertising Costs — Advertising costs are expensed at the time such advertising commences. Advertising expense for the years ended July 31, 2021, 2020 and 2019 was \$38.6 million, \$41.6 million and \$44.6 million, respectively, and was recorded within Mountain and Lodging operating expenses on the Company's Consolidated Statement of Operations.

Income Taxes — Income tax expense includes U.S. tax (federal and state) and foreign income taxes. The Company's provision for income taxes is based on pre-tax income, changes in deferred tax assets and liabilities and changes in estimates with regard to uncertain tax positions. Deferred tax assets and liabilities are recorded for the estimated future tax effects of temporary differences between the tax bases of assets and liabilities and amounts reported in the accompanying Consolidated Balance Sheets and for operating loss and tax credit carrybacks or carryforwards. The change in deferred tax assets and liabilities for the period measures the deferred tax provision or benefit for the period. Effects of changes in enacted tax laws on deferred tax assets and liabilities are reflected as adjustments to the tax provision or benefit in the period of enactment. The Company's deferred tax assets have been reduced by a valuation allowance to the extent it is deemed to be more likely than not that some or all of the deferred tax assets will not be realized. The Company recognizes liabilities for uncertain tax positions based on a two-step process. The first step is to evaluate the tax position for recognition by determining if the weight of available evidence indicates that it is "more-likely-than-not" to be sustained, on audit, including resolution of related appeals or litigation processes, if any. The second step requires the Company to estimate and measure the largest tax benefit that is cumulatively greater than 50% likely of being realized upon ultimate settlement. Interest and penalties accrued in connection with uncertain tax positions.

Fair Value of Financial Instruments — The recorded amounts for cash and cash equivalents, restricted cash, receivables, other current assets, accounts payable and accrued liabilities and the EB-5 Development Notes (as defined in Note 6, Long-Term Debt) approximate fair value due to their short-term nature. The fair value of amounts outstanding under the Company's credit agreements and the Employee Housing Bonds (as defined in Note 6, Long-Term Debt) approximate book value due to the variable nature of the interest rate associated with the debt. The estimated fair values of the 6.25% Notes and the 0.0% Convertible Notes (each as defined in Note 6, Long-Term Debt) are based on quoted market prices (a Level 2 input). The estimated fair value of the EPR Secured Notes (as defined in Note 6, Long-Term Debt) has been estimated using an analysis based on current borrowing rates for debt with similar remaining maturities and ratings (a Level 2 input). The carrying values, including any unamortized premium or discount, and estimated fair values of the 6.25% Notes, 0.0% Convertible Notes and EPR Secured Notes as of July 31, 2021 are presented below (in thousands):

	 July 31, 2021			
	Carrying Value	Estimated Fair Value		
6.25% Notes	\$ 600,000	\$ 638,730		
0.0% Convertible Notes	\$ 477,755	\$ 580,583		
EPR Secured Notes	\$ 135,711	\$ 206,025		

Stock-Based Compensation — Stock-based compensation expense is measured at the grant date based upon the estimated fair value of the award and is recognized as expense over the applicable vesting period of the award generally using the straight-line method (see Note 17, Stock Compensation Plan, for more information), less the amount of forfeited awards which are recorded as they occur. The following table shows total net stock-based compensation expense for the years ended July 31, 2021, 2020 and 2019 included in the Consolidated Statements of Operations (in thousands):

	 Year Ended July 31,					
	2021	2020	2019			
Mountain stock-based compensation expense	\$ 20,311 \$	17,410 \$	16,474			
Lodging stock-based compensation expense	3,783	3,399	3,219			
Real Estate stock-based compensation expense	301	212	163			
Pre-tax stock-based compensation expense	24,395	21,021	19,856			
Less: benefit from income taxes	5,871	5,027	4,589			
Net stock-based compensation expense	\$ 18,524 \$	15,994 \$	15,267			

Concentration of Credit Risk — The Company's financial instruments that are exposed to concentrations of credit risk consist primarily of cash and cash equivalents and restricted cash. The Company places its cash and temporary cash investments in low risk accounts with high-quality credit institutions. The Company does not enter into financial instruments for trading or speculative purposes. Concentration of credit risk with respect to accounts and notes receivables is limited due to the wide variety of customers and markets in which the Company transacts business, as well as their dispersion across many geographical areas. The Company performs ongoing credit evaluations of its customers and generally does not require collateral, but does require advance deposits on certain transactions.

Accounting for Hedging Instruments — From time to time, the Company enters into interest rate swaps to hedge the variability in cash flows associated with variable-rate borrowings by converting the floating interest rate to a fixed interest rate (the "Interest Rate Swaps"). As of July 31, 2021, the Company hedged the future cash flows associated with \$400.0 million of the principal amount outstanding of its Vail Holdings Credit Agreement (as defined in Note 6, Long-Term Debt), which were designated as cash flow hedges. The accounting for changes in fair value of hedging instruments depends on the effectiveness of the hedge. In order to qualify for hedge accounting, the underlying hedged item must expose the Company to risks associated with market fluctuations and the financial instrument used must reduce the Company's exposure to market fluctuation throughout the hedge period. Changes in estimated fair value of the Interest Rate Swaps are recorded within change in estimated fair value of hedging instruments on the Company's Consolidated Statements of Comprehensive Income, and such change was recorded as a gain (loss) of \$12.8 million and (\$22.5) million during the years ended July 31, 2021 and 2020, respectively. Such amounts are reclassified into interest expense, net from other comprehensive income during the period in which the hedged item affects earnings. During the year ended July 31, 2021 \$5.4 million was reclassified into interest expense, net from other comprehensive income. As of July 31, 2021, the estimated fair value of the Interest Rate Swaps was a liability of approximately \$12.9 million and was recorded within other long-term liabilities on the Company's Consolidated Balance Sheet, and the impact of the underlying cash flows associated with the Interest Rate Swaps are recorded within interest expense, net on the Company's Consolidated Statements of Operations. See Note 10, Fair Value Measurements, for more information.

Leases — The Company determines if an arrangement is or contains a lease at inception or modification of the arrangement. An arrangement is or contains a lease if there is one or more assets identified and the right to control the use of any identified asset is conveyed to the Company for a period of time in exchange for consideration. Control over the use of an identified asset means the lessee has both the right to obtain substantially all of the economic benefits from the use of the asset and the right to direct the use of the asset. Generally, the Company classifies a lease as a finance lease if the terms of the agreement effectively transfer control of the underlying asset; otherwise, it is classified as an operating lease. For contracts that contain lease and nonlease components, the Company accounts for these components separately. For leases with terms greater than twelve months, the associated lease right-of-use ("ROU") assets and lease liabilities are recognized at the estimated present value of future lease payments over the lease term at commencement date. The Company's leases do not provide a readily determinable implicit rate; therefore, the Company uses an estimated incremental borrowing rate to discount the future minimum lease payments. For leases containing fixed rental escalation clauses, the escalators are factored into the determination of future minimum lease payments. The Company includes options to extend a lease when it is reasonably certain that such options will be exercised. Lease expense for minimum lease payments is recognized on a straight-line basis over the lease term. See Note 4, Leases, for more information. The Company adopted Accounting Standards Update ("ASU") No. 2016-02 on August 1, 2019, which required lessees to recognize the assets and liabilities arising from all leases on the balance sheet, using the modified retrospective transition method as provided by the standard. Accordingly, reporting periods beginning on August 1, 2019 are

presented under the new standard, while prior periods were not adjusted and continue to be reported in accordance with the previously applicable accounting guidance.

Use of Estimates — The preparation of financial statements in conformity with accounting principles generally accepted in the United States of America ("GAAP") requires management to make estimates and assumptions that affect the reported amounts of assets and liabilities, the disclosure of contingent assets and liabilities at the balance sheet date and the reported amounts of revenue and expenses during the reporting period. Actual results could differ from those estimates.

Recently Issued Accounting Standards

Standards Being Evaluated

In March 2020, the Financial Accounting Standards Board ("FASB") issued ASU 2020-04, "Reference Rate Reform (Topic 848): Facilitation of the Effects of Reference Rate Reform on Financial Reporting." The ASU provides optional transition guidance, for a limited time, to companies that have contracts, hedging relationships or other transactions that reference the London Inter-bank Offered Rate ("LIBOR") or another reference rate which is expected to be discontinued because of reference rate reform. The amendments provide optional expedients and exceptions for applying GAAP to contracts, hedging relationships, and other transactions if certain criteria are met. The amendments in this update are effective as of March 12, 2020 through December 31, 2022. The amendments in this update may be applied as of any date from the beginning of an interim period that includes or is subsequent to March 12, 2020, or prospectively from a date within an interim period that includes or is subsequent to March 12, 2020, or prospectively from a date within an interim period that includes or is subsequent to March 12, 2020, in the financial statements are available to be issued. All other amendments should be applied on a prospective basis. The Company is in the process of evaluating the effect that the adoption of this standard will have on its Consolidated Financial Statements, but does not expect it will have a material effect.

In August 2020, the FASB issued ASU 2020-06, "Accounting for Convertible Instruments and Contracts in an Entity's Own Equity" which simplifies the guidance in Accounting Standards Codifications ("ASC") 470-20, "Debt – Debt with Conversion and Other Options" by reducing the number of accounting separation models for convertible instruments, amending the guidance in ASC 815-40, "Derivatives and Hedging – Contracts in Entity's Own Equity" for certain contracts in an entity's own equity that are currently accounted for as derivatives, and requiring entities to use the if-converted method for all convertible instruments in the diluted earnings per share ("EPS") calculation. This standard will be effective for fiscal years beginning after December 15, 2021, including interim periods within those fiscal years (the Company's first quarter of the fiscal year ending July 31, 2023). Early adoption is permitted, but no earlier than fiscal years beginning after December 15, 2020, including interim periods within those fiscal years (the Company's first quarter of the fiscal years of ASU 2020-06 on August 1, 2022 and expects to use the modified retrospective method, and therefore financial information for periods before August 1, 2022 will remain unchanged. As a result of the adoption of ASU 2020-06, the Company expects that it will reclassify the equity component of its 0.0% Convertible Notes (as defined in Note 6, Long-Term Debt) to long-term debt, net, and it will no longer record interest expense related to the amortization of the debt discount.

3. Revenues

Revenue Recognition

The following provides information about the Company's composition of revenue recognized from contracts with customers and other revenues, the performance obligations under those contracts, and the significant judgments made in accounting for those contracts:

• Mountain revenue is derived from a wide variety of sources, including, among other things: lift revenue, which includes sales of lift tickets and pass products; ski school revenue, which includes the revenue derived from ski school operations; dining revenue, which includes both casual and fine dining on-mountain operations; retail sales and equipment rentals; and other on-mountain revenue, which includes private ski club revenue (which includes both club dues and amortization of initiation fees), marketing and internet advertising revenue, municipal services and lodging and transportation operations at the Company's Australian ski areas. Revenue is recognized over time as performance obligations are satisfied as control of the good or service (e.g. access to ski areas, provision of ski school services, etc.) is transferred to the customer, except for the Company's retail sales and dining operations revenues which are recognized at a point in time when performance obligations are satisfied by transferring control of the underlying goods to the customer. The Company records deferred revenue primarily related to the sale of pass products. Deferred revenue is generally recognized throughout the ski season as the Company's performance obligations are satisfied as control of the service (e.g. access to ski areas throughout the ski season) is transferred to the customer. Transfer of the service (e.g. access to ski areas throughout the ski season) is transferred to the customer. Transfer of the service (e.g. access to ski areas throughout the ski season) is transferred to the customer. Transfer of the service (e.g. access to ski areas throughout the ski season) is transferred to the customer. Transfer of the service (e.g. access to ski areas throughout the ski season) is transferred to the customer. Transfer of the service (e.g. access to ski areas throughout the ski season) is transferred to the customer.

control is based on an estimated number of pass product holder visits relative to total expected visits. Total expected visits are estimated based on historical data, and the Company believes this estimate provides a faithful depiction of its customers' pass product usage. When sufficient historical data to determine usage patterns is not available, such as in the case of new product offerings, deferred revenue is recognized on a straight-line basis throughout the ski season until sufficient historical usage patterns are available. The Company also includes other sources of revenue, primarily related to commercial leasing and employee housing leasing arrangements, within other mountain revenue.

- Lodging revenue is derived from a wide variety of sources, including, among other things: revenue from owned hotel rooms and managed hotel rooms; revenue from hotel dining operations; transportation revenue which relates to the Company's Colorado resort ground transportation operations; and other lodging revenue which includes property management services, managed properties other costs reimbursements, private golf club revenue (which includes both club dues and amortization of initiation fees), and golf course fees. Lodging revenue also includes managed hotel property payroll cost reimbursements related to payroll costs at managed properties where the Company is the employer, which are reimbursed by the owner with no added margin. Therefore, these revenues and corresponding expenses have no net effect on the Company's operating income or net income. Other than revenue from dining operations, lodging revenue is mostly recognized over time as performance obligations are satisfied as control of the service (e.g. nightly hotel room access) is transferred to the customer.
- Real estate revenue primarily relates to the sale of development land parcels. Real estate revenue is generally recognized at a point in time when performance obligations have been satisfied, which is usually upon closing of the sales transaction and in an amount that reflects the consideration to which the Company expects to be entitled.

For certain contracts that have an original term length of one year or less, the Company uses the practical expedient applicable to such contracts and does not consider the time value of money. For contracts with an expected term in excess of one year, the Company has considered the provisions of Topic 606 in determining whether contracts contain a financing component. The Company presents revenues in the accompanying Consolidated Statements of Operations, net of taxes, when collected from its customers that are remitted or payable to government taxing authorities, except when products are inclusive of taxes where applicable.

As a result of the COVID-19 pandemic, the Company closed its North American destination mountain resorts, regional ski areas and retail stores early during the 2019/2020 North American ski season, beginning on March 15, 2020. Subsequently, the Company announced a credit offer for all existing 2019/2020 North American ski season pass product holders to purchase 2020/2021 North American ski season pass products at a discount (the "Credit Offer"). The Credit Offer discounts ranged from a minimum of 20% to a maximum of 80% for season pass holders, depending on the number of days the pass holder used their pass product during the 2019/2020 season and a credit, with no minimum, but up to 80% for multi-day pass products, such as the Epic Day Pass, based on total unused days. The Credit Offer was considered a contract modification which constituted an option to purchase an additional pass product for 2019/2020 North American ski season guests and, as such, represented a separate performance obligation to which the Company allocated a transaction price of approximately \$120.9 million. As a result, the Company deferred \$120.9 million of pass product revenue, which would have otherwise been recognized as lift revenue during the year ended July 31, 2020. The Credit Offer expired on September 17, 2020 and the Company recorded \$15.4 million as lift revenue during the three months ended October 31, 2020, which was the amount of Credit Offer discounts which were not redeemed. The remaining deferred revenue associated with the Credit Offer was recognized as lift revenue primarily during the 2020/2021 North American ski season, as the performance obligations were satisfied.

In April 2020, the Company announced Epic Coverage, which is included with the purchase of all pass products for no additional charge. Epic Coverage offers refunds to pass product holders if certain qualifying personal or resort closure events occur before or during the ski season. The estimated amount of refunds reduce the amount of pass product revenue recognized by the Company. To estimate the amount of refunds under Epic Coverage, the Company considers (i) historical claims data for personal events, (ii) provincial, state, county and local COVID-19 regulations and public health orders, (iii) the ability for the Company's pass holders to make reservations on their preferred days (for only the 2020/2021 North American ski season, during which the Company utilized a reservation system) and (iv) the Company's operating plans for its resorts. The Company believes the estimates of refunds are reasonable; however, actual results could vary materially from such estimates, and such estimates will be remeasured at each reporting date.

Additionally, for the 2020/2021 North American ski season, the Company introduced Epic Mountain Rewards, a program which provides pass product holders a discount of 20% off on-mountain food and beverage, lodging, group ski school lessons, equipment rentals and more at the Company's North American owned and operated Resorts. Epic Mountain Rewards constitutes an option to our guests to purchase additional products and services from us at a discount and as a result, the Company allocates a portion of the pass product transaction price to these other lines of business.

Disaggregation of Revenues

The following table presents net revenues disaggregated by segment and major revenue type for the years ended July 31, 2021, 2020 and 2019 (in thousands):

	_	Year ended July 31,				
		2021		2020		2019
Mountain net revenue:						
Lift	9	5 1,076,578	\$	913,091	\$	1,033,234
Ski School		144,227		189,131		215,060
Dining		90,329		160,763		181,837
Retail/Rental		227,993		270,299		320,267
Other		150,751		177,159		205,803
Total Mountain net revenue	9	5 1,689,878	\$	1,710,443	\$	1,956,201
Lodging net revenue:						
Owned hotel rooms	9	5 47,509	\$	44,992	\$	64,826
Managed condominium rooms		72,217		76,480		86,236
Dining		19,068		38,252		53,730
Transportation		9,271		15,796		21,275
Golf		20,437		17,412		19,648
Other		43,007		44,933		54,617
		211,509		237,865		300,332
Payroll cost reimbursements		6,553		10,549		14,330
Total Lodging net revenue	9	5 218,062	\$	248,414	\$	314,662
Total Resort net revenue	9	5 1,907,940	\$	1,958,857	\$	2,270,863
Total Real Estate net revenue		1,770		4,847		712
Total net revenue	9	5 1,909,710	\$	1,963,704	\$	2,271,575

Arrangements with Multiple Performance Obligations

Several of the Company's contracts with customers include multiple performance obligations, primarily related to bundled services such as ski school packages, lodging packages and events (e.g. weddings and conferences). For such contracts, revenue is allocated to each distinct and separate performance obligation based on its relative standalone selling price. The standalone selling prices are generally based on observable prices charged to customers or estimated based on historical experience and information.

Contract Balances

Contract liabilities are recorded primarily as deferred revenues when payments are received or due in advance of the Company's performance, including amounts which may be refundable. The deferred revenue balance is primarily related to accounts receivable or cash payments recorded in advance of satisfying the Company's performance obligations related to sales of pass products prior to the start of the ski season, private club initiation fees and other related advance purchase products, including advance purchase lift tickets, multiple-day lift tickets, ski school lessons, equipment rentals and lodging advance deposits. Due to the seasonality of the Company's operations, its largest deferred revenue balances occur during the North American pass product selling window, which generally begins in the third quarter of its fiscal year. Deferred revenue balances of a short-term nature were \$456.5 million and \$256.4 million as of July 31, 2021 and 2020, respectively, and the increase was primarily due to an increase in pass product sales for the 2021/2022 North American ski season as compared to the prior year from the beginning of the selling season through each respective fiscal year-end, due largely to the lack of any spring sales deadlines in fiscal year 2020 as a result of COVID-19. Deferred revenue balances of a long-term nature, comprised primarily of long-term private club initiation fee revenue, were \$121.0 million and \$121.9 million as of July 31, 2021 and 2020, respectively. For the year ended July 31, 2021, the Company recognized approximately \$232.8 million of revenue that was included in the deferred revenue balance as of July 31, 2020. As of July 31, 2021, the weighted average remaining period over

which revenue for unsatisfied performance obligations on long-term private club contracts will be recognized was approximately 16 years.

Contract assets are recorded as trade receivables when the right to consideration is unconditional. Trade receivable balances were \$345.4 million and \$106.7 million as of July 31, 2021 and 2020, respectively. Payments from customers are based on billing terms established in the contracts with customers, which vary by the type of customer, the location and the products or services offered. The term between invoicing and when payment is due is not significant. For certain products or services and customer types, contracts require payment before the products are delivered or services are provided to the customer. Impairment losses related to contract assets are recognized through the Company's allowance for doubtful accounts analysis. Contract asset write-offs are evaluated on an individual basis.

Costs to Obtain Contracts with Customers

The Company expects that credit card fees and sales commissions paid in order to obtain season ski pass products contracts are recoverable. Accordingly, the Company records these amounts as assets when they are paid prior to the start of the ski season. As of July 31, 2021, \$3.1 million of costs to obtain contracts with customers were recorded within other current assets on the Company's Consolidated Balance Sheet. Deferred credit card fees and sales commissions are amortized commensurate with the recognition of season ski pass revenue. The Company recorded amortization of \$17.8 million, \$11.0 million and \$10.6 million for these costs during the years ended July 31, 2021, 2020 and 2019, respectively, which were recorded within Mountain and Lodging operating expenses on the Company's Consolidated Statement of Operations.

Utilizing the practical expedient provided for under Topic 606, the Company has elected to expense credit card fees and sales commissions related to non-season ski pass products and services as incurred, as the amortization period is generally one year or less for the time between customer purchase and utilization. These fees are recorded within Mountain and Lodging operating expenses on the Company's Consolidated Statements of Operations.

4. Leases

The Company's operating leases consist primarily of commercial and retail space, office space, employee residential units, vehicles and other equipment. The Company determines if an arrangement is or contains a lease at contract inception or modification. The Company's lease contracts generally range from 1 year to 60 years, with some lease contracts containing one or more lease extension options, exercisable at the Company's discretion. The Company generally does not include these lease extension options in the initial lease term as it is not reasonably certain that it will exercise such options at contract inception. In addition, certain lease arrangements contain fixed and variable lease payments. The variable lease payments are primarily contingent rental payments based on: (i) a percentage of revenue related to the leased property; (ii) payments based on a percentage of sales over contractual levels; or (iii) lease payments adjusted for changes in an index or market value. These variable lease payments are typically recognized when the underlying event occurs and are included in operating expenses in the Company's lease agreements may also include non-lease components, such as common area maintenance and insurance, which are accounted for separately. Future lease payments that are contingent and non-lease components are not included in the measurement of the operating lease liability. The Company's lease agreements do not contain any material residual value guarantees or restrictive covenants. Lease expense related to lease payments is recognized on a straight-line basis over the term of the lease.

The Company's leases do not provide a readily determinable implicit rate. As a result, the Company measures the lease liability using an estimated incremental borrowing rate which is intended to reflect the rate of interest the Company would pay on a collateralized basis to borrow an amount equal to the lease payments under similar terms. The Company applies the estimated incremental borrowing rates at a portfolio level based on the economic environment associated with the lease.

The Company uses the long-lived assets impairment guidance to determine recognition and measurement of an ROU asset impairment, if any. The Company monitors for events or changes in circumstances that require a reassessment.

The components of lease expense for the years ended July 31, 2021 and 2020 were as follows (in thousands):

	 Year ended July 31,				
	2021		2020		
Finance leases:					
Amortization of the finance ROU assets	\$ 9,753	\$	9,753		
Interest on lease liabilities	\$ 34,612	\$	34,035		
Operating leases:					
Operating lease expense	\$ 43,418	\$	43,303		
Short-term lease expense ⁽¹⁾	\$ 13,638	\$	13,943		
Variable lease expense	\$ 1,660	\$	1,583		

(1) Short-term lease expense is attributable to leases with terms of 12 months or less which are not included within the Company's Consolidated Balance Sheets.

The following table presents the supplemental cash flow information associated with the Company's leasing activities for the years ended July 31, 2021 and 2020 (in thousands):

	Year ended July 31,				
		2021		2020	
Cash flow supplemental information:					
Operating cash outflows for operating leases	\$	56,942	\$	55,344	
Operating cash outflows for finance leases	\$	31,429	\$	29,311	
Financing cash outflows for finance leases	\$		\$	5,387	
Non-cash supplemental information:					
Operating ROU assets obtained in exchange for operating lease obligations	\$	12,615	\$	18,013	

Weighted-average remaining lease terms and discount rates are as follows:

	July 31, 2021	July 31, 2020		
Weighted-average remaining lease term (in years)				
Operating leases	10.2	10.6		
Finance leases	41.9	42.9		
Weighted-average discount rate				
Operating leases	4.5 %	4.5 %		
Finance leases	10.0 %	10.0 %		

Future fixed lease payments for operating and finance leases as of July 31, 2021 reflected by fiscal year (August 1 through July 31) are as follows (in thousands):

	Operating Leases	Finance Leases		
2022	\$ 47,036	\$ 29,394		
2023	40,994	29,982		
2024	36,452	30,582		
2025	33,924	31,193		
2026	30,362	31,817		
Thereafter	109,063	1,742,038		
Total future minimum lease payments	297,831	1,895,006		
Less amount representing interest	(72,249)	(1,543,186)		
Total lease liabilities	\$ 225,582	\$ 351,820		

The current portion of operating lease liabilities of approximately \$34.7 million and \$36.6 million as of July 31, 2021 and 2020, respectively, are recorded within accounts payables and accrued liabilities in the Consolidated Balance Sheet. Finance lease liabilities are recorded within long-term debt, net in the Consolidated Balance Sheets.

The Canyons finance lease obligation represents the only material finance lease entered into by the Company and was \$351.8 million and \$346.0 million as of July 31, 2021 and 2020, respectively, which represents the estimated annual fixed lease payments for the remaining initial 50 year term of the lease assuming annual increases at the floor of 2% and discounted using an interest rate of 10%. As of July 31, 2021 and 2020, respectively, the Company has recorded \$108.0 million and \$117.8 million of finance lease ROU assets in connection with the Canyons lease, net of \$75.5 million and \$65.8 million of accumulated amortization, which is included within property, plant and equipment, net in the Company's Consolidated Balance Sheet.

5. Net Income Per Common Share

Earnings per Share

Basic earnings per share ("EPS") excludes dilution and is computed by dividing net income attributable to Vail Resorts stockholders by the weighted-average shares outstanding during the period. Diluted EPS reflects the potential dilution that could occur if securities or other contracts to issue common stock were exercised, resulting in the issuance of shares of common stock that would then share in the earnings of Vail Resorts.

In connection with the Company's acquisition of Whistler Blackcomb in October 2016 (see Note 7, Acquisitions), the Company issued consideration in the form of shares of Vail Resorts common stock (the "Vail Shares") and shares of the Company's wholly-owned Canadian subsidiary ("Exchangeco"). Whistler Blackcomb shareholders elected to receive 3,327,719 Vail Shares and 418,095 shares of Exchangeco (the "Exchangeco Shares"). Both Vail Shares and Exchangeco Shares have a par value of \$0.01 per share, and Exchangeco Shares, while outstanding, are substantially the economic equivalent of the Vail Shares and are exchangeable, at any time prior to the seventh anniversary of the closing of the acquisition, into Vail Shares. The Company's calculation of weighted-average shares outstanding includes the Exchangeco Shares.

Presented below is basic and diluted EPS for the years ended July 31, 2021, 2020 and 2019 (in thousands, except per share amounts):

	Year Ended July 31,										
	20	021			20	20			2019		
	Basic	Di	luted		Basic	Diluted			Basic		Diluted
Net income per share:											
Net income attributable to Vail Resorts	\$ 127,850	\$ 12	27,850	\$	98,833	\$	98,833	\$ 3	01,163	\$	301,163
Weighted-average shares outstanding	40,266	4	40,266		40,227		40,227		40,292		40,292
Weighted-average Exchangeco shares outstanding	35		35		46		46		57		57
Total Weighted-average shares outstanding	40,301	4	40,301		40,273		40,273		40,349		40,349
Effect of dilutive securities			527				565				809
Total shares	40,301	4	40,828		40,273		40,838		40,349		41,158
Net income per share attributable to Vail Resorts, Inc.	\$ 3.17	\$	3.13	\$	2.45	\$	2.42	\$	7.46	\$	7.32

The Company computes the effect of dilutive securities using the treasury stock method and average market prices during the period. The number of shares issuable on the exercise of share based awards that were excluded from the calculation of diluted net income per share because the effect of their inclusion would have been anti-dilutive totaled approximately 2,000, 2,000 and 4,000 for the years ended July 31, 2021, 2020 and 2019, respectively.

On December 18, 2020, the Company completed an offering of \$575.0 million in aggregate principal amount of 0.0% Convertible Notes (as defined in Note 6, Long-Term Debt). The Company is required to settle the principal amount of the 0.0% Convertible Notes in cash and has the option to settle the conversion spread in cash or shares. The Company uses the treasury method to calculate diluted EPS, and if the conversion value of the 0.0% Convertible Notes exceeds their conversion price of \$407.17 per share of common stock, then the Company will calculate its diluted EPS as if all the notes were converted and the Company issued shares of its common stock to settle the excess value over the conversion price. The par value of the 0.0% Convertible Notes is required to be settled in cash and therefore would not impact diluted EPS. However, if reflecting the 0.0% Convertible Notes in diluted EPS in this manner is anti-dilutive, or if the conversion value of the notes does not exceed their initial conversion amount for a reporting period, then the shares underlying the notes will not be reflected in the Company's calculation of diluted EPS. For the year ended July 31, 2021, the average price of Vail Shares did not exceed the conversion price and therefore there was no impact to diluted EPS during those periods.

Dividends

The Company did not pay cash dividends during the year ended July 31, 2021. During the years ended July 31, 2020 and 2019, the Company paid cash dividends of \$5.28 per share (\$212.7 million in the aggregate) and \$6.46 per share (\$260.6 million in the aggregate), respectively. On September 22, 2021 the Company's Board of Directors approved a cash dividend of \$0.88 per share payable on October 22, 2021 to stockholders of record as of October 5, 2021. Additionally, a Canadian dollar equivalent dividend on the Exchangeco Shares will be payable on October 22, 2021 to the shareholders of record on October 5, 2021.

6. Long-Term Debt

Long-term debt as of July 31, 2021 and 2020 is summarized as follows (in thousands):

	Maturity	July 31, 2021	July 31, 2020		
Vail Holdings Credit Agreement revolver ^(a)	2024	\$ — \$			
Vail Holdings Credit Agreement term loan ^(a)	2024	1,140,625	1,203,125		
6.25% Notes ^(b)	2025	600,000	600,000		
0.0% Convertible Notes ^(c)	2026	575,000			
Whistler Credit Agreement revolver ^(d)	2024	44,891	58,236		
EPR Secured Notes ^(e)	2034-2036	114,162	114,162		
EB-5 Development Notes ^(f)	2021	51,500	51,500		
Employee housing bonds ^(g)	2027-2039	52,575	52,575		
Canyons obligation ^(h)	2063	351,820	346,034		
Other ⁽ⁱ⁾	2021-2033	17,941	18,616		
Total debt		2,948,514	2,444,248		
Less: Unamortized premiums, discounts and debt issuance costs ^(j)		98,222	(6,551)		
Less: Current maturities ^(k)		114,117	63,677		
Long-term debt, net		\$ 2,736,175 \$	2,387,122		

(a) On December 18, 2020, Vail Holdings, Inc. ("VHI"), certain subsidiaries of the Company, as guarantors, Bank of America, N.A., as administrative agent, and certain Lenders entered into a Fourth Amendment to the Vail Holdings Credit Agreement (the "Fourth Amendment"). Pursuant to the Fourth Amendment, among other terms, VHI is exempt from complying with the Vail Holdings Credit Agreement's maximum leverage ratio, senior secured leverage ratio and minimum interest coverage ratio financial maintenance covenants for each of the fiscal quarters ending through January 31, 2022 (unless VHI makes a one-time irrevocable election to terminate such exemption period prior to such date) (such period, the "Financial Covenants Temporary Waiver Period"), after which VHI will again be required to comply with such covenants starting with the fiscal quarter ending April 30, 2022 (or such earlier fiscal quarter as elected by VHI). After the expiration of the Financial Covenants Temporary Waiver Period:

- the maximum ratio permitted under the maximum leverage ratio financial maintenance covenant shall be 6.25 to 1.00;
- the maximum ratio permitted under the senior secured leverage ratio financial maintenance covenant shall be 4.00 to 1.00; and
- the minimum ratio permitted under the minimum interest coverage ratio financial maintenance covenant will be 2.00 to 1.00.

The Company is prohibited from the following activities during the Financial Covenants Temporary Waiver Period (unless approval is obtained by a majority of the Lenders):

- paying any dividends or making share repurchases, unless (x) no default or potential default exists under the Vail Holdings Credit Agreement and (y) the Company has liquidity (as defined below) of at least \$300.0 million, and the aggregate amount of dividends paid and share repurchases made by the Company during the Financial Covenants Temporary Waiver Period may not exceed \$38.2 million in any fiscal quarter;
- incurring indebtedness secured by the collateral under the Vail Holdings Credit Agreement in an amount in excess of \$1.75 billion; and
- making certain non-ordinary course investments in similar businesses, joint ventures and unrestricted subsidiaries unless the Company has liquidity (as defined below) of at least \$300.0 million;

The Fourth Amendment also removed certain restrictions under the Financial Covenants Temporary Waiver Period, including (i) removing the restriction on acquisitions so long as the Company has liquidity (as defined below) of at least \$300.0 million and (ii) removing the \$200.0 million annual limit on capital expenditures.

In addition, VHI is required to comply with a monthly minimum liquidity test (liquidity is defined as unrestricted cash and temporary cash investments of VHI and its restricted subsidiaries and available commitments under the Vail Holdings

Credit Agreement revolver) of not less than \$150.0 million until the date which VHI delivers a compliance certificate for the Company and its subsidiaries' first fiscal quarter following the end of the Financial Covenants Temporary Waiver Period.

During the Financial Covenants Temporary Waiver Period, borrowings under the Vail Holdings Credit Agreement, including the term loan facility, bear interest annually at LIBOR plus 2.50% and, for amounts in excess of \$400.0 million, LIBOR is subject to a floor of 0.25% (which decreased from the floor of 0.75% that was in effect prior to the Fourth Amendment).

As of July 31, 2021, the Vail Holdings Credit Agreement consists of a \$500.0 million revolving credit facility and a \$1.1 billion outstanding term loan facility. The term loan facility is subject to quarterly amortization of principal of approximately \$15.6 million (which began in January 2020), in equal installments, for a total of 5% of principal payable in each year and the final payment of all amounts outstanding, plus accrued and unpaid interest due in September 2024. The proceeds of the loans made under the Vail Holdings Credit Agreement may be used to fund the Company's working capital needs, capital expenditures, acquisitions, investments and other general corporate purposes, including the issuance of letters of credit, subject to the Financial Covenants Temporary Waiver Period limitations. Borrowings under the Vail Holdings Credit Agreement, including the term loan facility, bear interest annually at LIBOR plus 2.50% as of July 31, 2021 (2.59% for the first \$400.0 million of borrowings, and for amounts in excess of \$400.0 million for which LIBOR is subject to a floor of 0.25% during the Financial Covenants Temporary Waiver Period, 2.75%). Other than as impacted by the provisions in place during the Financial Covenants Temporary Waiver Period, interest rate margins may fluctuate based upon the ratio of the Company's Net Funded Debt to Adjusted EBITDA on a trailing four- quarter basis. The Vail Holdings Credit Agreement also includes a quarterly unused commitment fee, which is equal to a percentage determined by the Net Funded Debt to Adjusted EBITDA ratio, as each such term is defined in the Vail Holdings Credit Agreement, multiplied by the daily amount by which the Vail Holdings Credit Agreement commitment exceeds the total of outstanding loans and outstanding letters of credit (0.4% as of July 31, 2021). During the year ended July 31, 2020, the Company entered into various interest rate swap agreements to hedge the LIBOR-based variable interest rate component of underlying cash flows of \$400.0 million in principal amount of its Vail Holdings Credit Agreement for the remaining term of the agreement at an effective rate of 1.46%.

(b) On May 4, 2020, the Company completed its offering of \$600 million aggregate principal amount of 6.25% senior notes due 2025 at par (the "6.25% Notes"), and a portion of the net proceeds were utilized to pay down the outstanding balance of the revolver component of its Vail Holdings Credit Agreement in its entirety (which will continue to be available to the Company to borrow including throughout the Financial Covenants Temporary Waiver Period) and to pay the fees and expenses associated with the offering, with the remaining net proceeds intended to be used for general corporate purposes.

The Company pays interest on the 6.25% Notes on May 15 and November 15 of each year, which commenced on November 15, 2020. The 6.25% Notes will mature on May 15, 2025. The 6.25% Notes are redeemable, in whole or in part, at any time on or after May 15, 2022 at the redemption prices specified in an indenture dated as of May 4, 2020 (the "6.25% Indenture") plus accrued and unpaid interest. Prior to May 15, 2022, the Company may redeem some or all of the 6.25% Notes at a redemption price of 100% of the principal amount, plus accrued and unpaid interest, plus a "make-whole" premium as specified in the 6.25% Indenture. In addition, prior to May 15, 2022, the Company may redeem up to 35% of the aggregate principal amount of the 6.25% Notes with an amount not to exceed the net cash proceeds from certain equity offerings at the redemption price of 106.25% of the principal amount of the notes to be redeemed, plus accrued and unpaid interest, if any, to, but excluding, the redemption date. The 6.25% Notes are senior unsecured obligations of the Company, are guaranteed by certain of the Company's domestic subsidiaries, and rank equally in right of payment with existing and future senior indebtedness of the Company and the guarantors (as defined in the 6.25% Indenture).

The 6.25% Indenture requires that, upon the occurrence of a Change of Control (as defined in the 6.25% Indenture), the Company shall offer to purchase all of the outstanding 6.25% Notes at a purchase price in cash equal to 101% of the outstanding principal amount of the 6.25% Notes, plus accrued and unpaid interest. If the Company or certain of its subsidiaries dispose of assets, under certain circumstances, the Company will be required to either invest the net cash proceeds from such assets sales in its business within a specified period of time, repay certain senior secured debt or debt of its non-guarantor subsidiaries, or make an offer to purchase a principal amount of the 6.25% Notes net cash proceeds at a purchase price of 100% of their principal amount, plus accrued and unpaid interest.

The 6.25% Indenture contains covenants that, among other things, restrict the ability of the Company and the guarantors to incur liens on assets; merge or consolidate with another company or sell, assign, transfer, lease, convey or otherwise dispose of all or substantially all of the Company's assets or engage in Sale and Leaseback Transactions (as defined in the 6.25% Indenture). The 6.25% Indenture does not contain any financial maintenance covenants. Certain of the covenants will not apply to the 6.25% Notes so long as the 6.25% Notes have investment grade ratings from two specified rating

agencies and no event of default has occurred and is continuing under the 6.25% Indenture. The 6.25% Indenture includes customary events of default, including failure to make payment, failure to comply with the obligations set forth in the 6.25% Indenture, certain defaults on certain other indebtedness, certain events of bankruptcy, insolvency or reorganization, and invalidity of the guarantees of the 6.25% Notes issued pursuant to the 6.25% Indenture.

(c) On December 18, 2020, the Company completed an offering of \$575.0 million in aggregate principal amount of 0.0% Convertible Notes due 2026 in a private placement conducted pursuant to Rule 144A of the Securities Act of 1933, as amended (the "0.0% Convertible Notes"). The 0.0% Convertible Notes were issued under an indenture dated December 18, 2020 (the "Convertible Indenture") between the Company and U.S. Bank National Association, as Trustee. The 0.0% Convertible Notes do not bear regular interest and the principal amount does not accrete. The 0.0% Convertible Notes mature on January 1, 2026, unless earlier repurchased, redeemed or converted.

The 0.0% Convertible Notes are general senior unsecured obligations of the Company. The 0.0% Convertible Notes rank senior in right of payment to any future debt that is expressly subordinated, equal in right of payment with the Company's existing and future liabilities that are not so subordinated, and are subordinated to all of the Company's existing and future secured debt to the extent of the value of the assets securing such debt. The 0.0% Convertible Notes will also be structurally subordinated to all of the existing and future liabilities and obligations of the Company's subsidiaries, including such subsidiaries' guarantees of the 6.25% Notes.

The initial conversion rate was 2.4560 shares per \$1,000 principal amount of notes (the "Conversion Rate"), which represents an initial conversion price of approximately \$407.17 per share (the "Conversion Price"), and is subject to adjustment upon the occurrence of certain specified events as described in the Convertible Indenture. The principal amount of the 0.0% Convertible Notes is required to be settled in cash. The Company will settle conversions by paying cash, delivering shares of its common stock, or a combination of the two, at its option.

Holders may convert their notes, at their option, only under the following circumstances:

- during any calendar quarter commencing after the calendar quarter ending on March 31, 2021 if the last reported sale price per share of our common stock exceeds 130% of the Conversion Price for each of at least 20 trading days (whether or not consecutive) during the 30 consecutive trading days ending on, and including, the last trading day of the immediately preceding calendar quarter;
- during the five consecutive business days immediately after any 10 consecutive trading day period (such 10 consecutive trading day period, the "Measurement Period") in which the trading price per \$1,000 principal amount of notes for each trading day of the Measurement Period was less than 98% of the product of the last reported sale price per share of our common stock on such trading day and the Conversion Rate on such trading day;
- upon the occurrence of certain corporate events or distributions on our common stock, as described in the Convertible Indenture;
- if the Company calls the 0.0% Convertible Notes for redemption; or
- at any time from, and including, July 1, 2025 until the close of business on the scheduled trading day immediately before the maturity date.

The 0.0% Convertible Notes will be redeemable, in whole or in part, at the Company's option at any time, and from time to time, on or after January 1, 2024 and on or before the 25th scheduled trading day immediately before the maturity date, at a cash redemption price equal to the principal amount of the notes to be redeemed, plus accrued and unpaid special and additional interest, if any, to, but excluding, the redemption date, but only if the last reported sale price per share of the Company's common stock exceeds 130% of the Conversion Price for a specified period of time. If the Company elects to redeem less than all of the 0.0% Convertible Notes, at least \$50.0 million aggregate principal amount of notes must be outstanding and not subject to redemption as of the relevant redemption notice date. Calling any 0.0% Convertible Notes for redemption will constitute a make-whole fundamental change with respect to such notes, in which case the Conversion Rate applicable to the conversion of such notes will be increased in certain circumstances if such notes are converted after they are called for redemption.

In addition, upon the occurrence of a fundamental change (as defined in the Convertible Indenture), holders of the 0.0% Convertible Notes may require the Company to repurchase all or a portion of their notes at a cash repurchase price equal to the principal amount of the notes to be repurchased, plus any accrued and unpaid special and additional interest, if any, to, but excluding, the applicable repurchase date. If certain fundamental changes referred to as make-whole fundamental changes (as defined in the Convertible Indenture) occur, the Conversion Rate for the 0.0% Convertible Notes may be increased for a specified period of time.

The Convertible Indenture includes customary events of default, including failure to make payment, failure to comply with the obligations set forth in the Convertible Indenture, certain defaults on certain other indebtedness, and certain events of bankruptcy, insolvency or reorganization. The Company may elect, at its option, that the sole remedy for an event of default relating to certain failures by the Company to comply with certain reporting covenants in the Convertible Indenture will consist exclusively of the right of the holders of the 0.0% Convertible Notes to receive additional interest on the notes for up to 360 days following such failure.

The Company separately accounts for the liability and equity components of the 0.0% Convertible Notes. The liability component at issuance was recognized at estimated fair value based on the fair value of a similar debt instrument that does not have an embedded convertible feature, and was determined to be \$465.3 million and was recorded within long-term debt, net on the Company's Consolidated Balance Sheet. The excess of the principal amount of the 0.0% Convertible Notes over the initial fair value of the liability component represents a debt discount of \$109.7 million and will be amortized to interest expense, net over the term. The balance of the unamortized debt discount was \$97.2 million as of July 31, 2021. The carrying amount of the equity component representing the conversion option was approximately \$109.7 million and was determined by deducting the initial fair value of the liability component from the total proceeds of the 0.0% Convertible Notes of \$575.0 million. Additionally, the Company recorded deferred tax liabilities of approximately \$27.5 million related to the equity component of the 0.0% Convertible Notes on the date of issuance, which decreased the recorded value of the equity component. The equity component is recorded within additional paid-in capital on the Company's Consolidated Balance Sheet and is not remeasured as long as it continues to meet the conditions for equity classification.

Deferred financing costs related to the 0.0% Convertible Notes of approximately \$14.9 million were allocated between the liability and equity components of the 0.0% Convertible Notes based on the proportion of the total proceeds allocated to the debt and equity components.

(d) Whistler Mountain Resort Limited Partnership ("Whistler LP") and Blackcomb Skiing Enterprises Limited Partnership ("Blackcomb LP"), together "The WB Partnerships," are party to a credit agreement, dated as of November 12, 2013 (as amended, the "Whistler Credit Agreement"), by and among Whistler LP, Blackcomb LP, certain subsidiaries of Whistler LP and Blackcomb LP party thereto as guarantors (the "Whistler Subsidiary Guarantors"), the financial institutions party thereto as lenders and The Toronto-Dominion Bank, as administrative agent. The Whistler Credit Agreement consists of a C\$300.0 million revolving credit facility, and during the year ended July 31, 2020, the Company entered into an amendment of the Whistler Credit Agreement which extended the maturity date of the revolving credit facility to December 15, 2024. No other material terms of the Whistler Credit Agreement were altered. The WB Partnerships' obligations under the Whistler Credit Agreement are guaranteed by the Whistler Subsidiary Guarantors and are collateralized by a pledge of the capital stock of the Whistler Subsidiary Guarantors and a pledge of substantially all of the assets of Whistler LP, Blackcomb LP and the Whistler Subsidiary Guarantors. In addition, pursuant to the terms of the Whistler Credit Agreement, the WB Partnerships have the ability to increase the commitment amount by up to C\$75.0 million, subject to lender approval. Borrowings under the Whistler Credit Agreement are available in Canadian or U.S. dollars and bear interest annually, subject to an applicable margin based on the WB Partnerships' Consolidated Total Leverage Ratio (as defined in the Whistler Credit Agreement), with pricing as of July 31, 2021, in the case of borrowings (i) in Canadian dollars, at the WB Partnerships' option, either (a) at the Canadian Prime Rate plus 1.00% per annum or (b) by way of the issuance of bankers' acceptances plus 2.00% per annum; and (ii) in U.S. dollars, at the WB Partnerships option, either at (a) the U.S. Base Rate plus 1.00% per annum or (b) Bankers Acceptance Rate plus 2.00% per annum. As of July 31, 2021, all borrowings under the Whistler Credit Agreement were made in Canadian dollars and by way of the issuance of bankers' acceptances plus 2.00% (approximately 2.46% as of July 31, 2021). The Whistler Credit Agreement also includes a quarterly unused commitment fee based on the Consolidated Total Leverage Ratio, which as of July 31, 2021 is equal to 0.45% per annum. The Whistler Credit Agreement provides for affirmative and negative covenants that restrict, among other things, the WB Partnerships' ability to incur indebtedness and liens, dispose of assets, make capital expenditures, make distributions and make investments. In addition, the Whistler Credit Agreement includes the restrictive financial covenants (leverage ratios and interest coverage ratios) customary for facilities of this type.

(e) On September 24, 2019, in conjunction with the acquisition of Peak Resorts (see Note 7, Acquisitions), the Company assumed various secured borrowings (the "EPR Secured Notes") under the master credit and security agreements and other related agreements, as amended, (collectively, the "EPR Agreements") with EPT Ski Properties, Inc. and its affiliates ("EPR"). The EPR Secured Notes include the following:

i. *The Alpine Valley Secured Note.* The \$4.6 million Alpine Valley Secured Note provides for interest payments through its maturity on December 1, 2034. As of July 31, 2021, interest on this note accrued at a rate of 11.38%.

- ii. *The Boston Mills/Brandywine Secured Note.* The \$23.3 million Boston Mills/Brandywine Secured Note provides for interest payments through its maturity on December 1, 2034. As of July 31, 2021, interest on this note accrued at a rate of 10.91%.
- iii. *The Jack Frost/Big Boulder Secured Note*. The \$14.3 million Jack Frost/Big Boulder Secured Note provides for interest payments through its maturity on December 1, 2034. As of July 31, 2021, interest on this note accrued at a rate of 10.91%.
- iv. *The Mount Snow Secured Note.* The \$51.1 million Mount Snow Secured Note provides for interest payments through its maturity on December 1, 2034. As of July 31, 2021, interest on this note accrued at a rate of 11.96%.
- v. *The Hunter Mountain Secured Note*. The \$21.0 million Hunter Mountain Secured Note provides for interest payments through its maturity on January 5, 2036. As of July 31, 2021, interest on this note accrued at a rate of 8.72%.

The EPR Secured Notes are secured by all or substantially all of the assets of Peak Resorts and its subsidiaries, including mortgages on the Alpine Valley, Boston Mills, Brandywine, Jack Frost, Big Boulder, Mount Snow and Hunter Mountain ski resorts. The EPR Secured Notes bear interest at specified interest rates, as discussed above, which are subject to increase each year by the lesser of (i) three times the percentage increase in the Consumer Price Index ("CPI") or (ii) a capped index (the "Capped CPI Index"), which is 1.75% for the Hunter Mountain Secured Note and 1.50% for all other notes. The EPR Agreements provide for affirmative and negative covenants that restrict, among other things, the ability of Peak Resorts and its subsidiaries to incur indebtedness, dispose of assets, make distributions and make investments. In addition, the EPR Agreements include restrictive covenants, including maximum leverage ratio and consolidated fixed charge ratio. An additional contingent interest payment would be due to EPR if, on a calendar year basis, the gross receipts from the properties securing any of the individual EPR Secured Notes (the "Gross Receipts") are more than the result (the "Interest Quotient") of dividing the total interest charges for the EPR Secured Notes by a specified percentage rate (the "Additional Interest Rate"). In such a case, the additional interest payment would equal the difference between the Gross Receipts and the Interest Quotient multiplied by the Additional Interest Rate. This calculation is made on an aggregated basis for the notes secured by the Jack Frost, Big Boulder, Boston Mills, Brandywine and Alpine Valley ski resorts, where the Additional Interest Rate is 10.0%; on a standalone basis for the note secured by the Company's Mount Snow ski resort, where the Additional Interest Rate is 12.0%; and on a standalone basis for the note secured by the Company's Hunter Mountain ski resort, where the Additional Interest Rate is 8.0%. Peak Resorts does not have the right to prepay the EPR Secured Notes. The EPR Secured Notes were recorded at their estimated fair value in conjunction with the acquisition of Peak Resorts on September 24, 2019. The EPR Agreements grant EPR certain other rights including (i) the option to purchase the Boston Mills, Brandywine, Jack Frost, Big Boulder or Alpine Valley resorts, which is exercisable no sooner than two years and no later than one year prior to the maturity dates of the applicable EPR Secured Note for such properties, with any closings to be held on the applicable maturity dates; and, if EPR exercises the purchase option, EPR will enter into an agreement with the Company for the lease of each acquired property for an initial term of 20 years, plus options to extend the lease for two additional periods of ten years each; (ii) a right of first refusal through 2021, subject to certain conditions, to provide all or a portion of the financing associated with any purchase, ground lease, sale/leaseback, management or financing transaction contemplated by Peak Resorts with respect to any new or existing ski resort properties; and (iii) a right of first refusal through 2021 to purchase the Company's Attitash ski resort in the event the Company were to desire to sell the Attitash ski resort. To date, EPR has not exercised any such purchase options.

In addition, Peak Resorts is required to maintain a debt service reserve account which amounts are applied to fund interest payments and other amounts due and payable to EPR. As of July 31, 2021, the Company had funded the EPR debt service reserve account in an amount equal to approximately \$5.2 million, which was included in other current assets in the Company's Consolidated Balance Sheet.

(f) Peak Resorts serves as the general partner for two limited partnerships, Carinthia Group 1, LP and Carinthia Group 2, LP (together, the "Carinthia Partnerships"), which were formed to raise \$52.0 million through the Immigrant Investor Program administered by the U.S. Citizenship and Immigration Services ("USCIS"), pursuant to the Immigration and Nationality Act (the "EB-5 Program"). The EB-5 Program was created to stimulate the U.S. economy through the creation of jobs and capital investments in U.S. companies by foreign investors. The program allocates immigrant visas to qualified individuals ("EB-5 Investors") seeking lawful permanent resident status based on their investment in a U.S commercial enterprise. On December 27, 2016, Peak Resorts borrowed \$52.0 million from the Carinthia Partnerships to fund two capital projects at Mount Snow. The amounts were borrowed through two loan agreements, which provided \$30.0 million and \$22.0 million (together, the "EB-5 Development Notes"). Amounts outstanding under the EB-5 Development Notes accrue simple interest at a fixed rate of 1.0% per annum until the maturity date, which is December 27, 2021, subject to an extension of up to two additional years at the option of the borrowers, with lender consent. If the maturity date is extended,

amounts outstanding under the EB-5 Development Notes will accrue simple interest at a fixed rate of 7.0% per annum during the first year of extension and a fixed rate of 10.0% per annum during the second year of extension. Upon an event of default (as defined), amounts outstanding under the EB-5 Development Notes shall bear interest at the rate of 5.0% per annum, subject to the extension increases. While the EB-5 Development Notes are outstanding, Peak Resorts is restricted from taking certain actions without the consent of the lenders, including, but not limited to, transferring or disposing of the properties or assets financed with loan proceeds. In addition, Peak Resorts is prohibited from prepaying outstanding amounts owed if such prepayment would jeopardize any of the EB-5 Investors from being admitted to the U.S. via the EB-5 Program.

(g) The Company has recorded the outstanding debt of four Employee Housing Entities (each an "Employee Housing Entity" and collectively the "Employee Housing Entities"): Breckenridge Terrace, Tarnes, BC Housing and Tenderfoot. The proceeds of the Employee Housing Bonds were used to develop apartment complexes designated primarily for use by the Company's seasonal employees at its Colorado mountain resorts. The Employee Housing Bonds are variable rate, interest-only instruments with interest rates tied to LIBOR plus 0% to 0.09% (0.09% to 0.18% as of July 31, 2021).

Interest on the Employee Housing Bonds is paid monthly in arrears and the interest rate is adjusted weekly. No principal payments are due on the Employee Housing Bonds until maturity. Each Employee Housing Entity's bonds were issued in two series. The bonds for each Employee Housing Entity are backed by letters of credit issued under the Vail Holdings Credit Agreement. The table below presents the principal amounts outstanding for the Employee Housing Bonds as of July 31, 2021 (in thousands):

	Maturity (a)	Tranche A		Tranche B	Total
Breckenridge Terrace	2039	\$	14,980 \$	5,000 \$	19,980
Tarnes	2039		8,000	2,410	10,410
BC Housing	2027		9,100	1,500	10,600
Tenderfoot	2035		5,700	5,885	11,585
Total		\$	37,780 \$	14,795 \$	52,575

(h) On May 24, 2013, VR CPC Holdings, Inc. ("VR CPC"), a wholly-owned subsidiary of the Company, entered into a transaction agreement with affiliate companies of Talisker Corporation ("Talisker") pursuant to which the parties entered into a master lease agreement (the "Lease") and certain ancillary transaction documents on May 29, 2013 related to the former stand-alone Canyons Resort ("Canyons"), pursuant to which the Company assumed the resort operations of the Canyons. The Lease between VR CPC and Talisker has an initial term of 50 years with six 50-year renewal options. The Lease provides for \$25 million in annual payments, which increase each year by an inflation-linked index of CPI less 1% per annum, with a floor of 2%. Vail Resorts has guaranteed the payments under the Lease. The obligation at July 31, 2021 represents future lease payments for the remaining initial lease term of 50 years (including annual increases at the floor of 2%) discounted using an interest rate of 10%, and includes accumulated accreted interest expense of approximately \$46.5 million.

(i) During the year ended July 31, 2019, the Company completed two real estate sales transactions that were accounted for as financing arrangements as a result of the Company's continuing involvement with the underlying assets that were sold, including but not limited to, the obligation to repurchase finished commercial space from the development projects upon completion. The Company received approximately \$11.7 million of proceeds for these sales transactions through the year ended July 31, 2021, which are reflected within long-term debt, net. Other obligations also consist of a \$3.3 million note outstanding to the Colorado Water Conservation Board, which matures on September 16, 2028, and other financing arrangements. Other obligations, including the Colorado Water Conservation Board note, bear interest at rates ranging from 5.1% to 5.5%.

(j) In connection with the issuance of the 0.0% Convertible Notes, the Company recorded a debt discount, which represents the excess of the principal amount of the 0.0% Convertible Notes over the fair value of the liability component, as discussed above. In connection with the acquisition of Peak Resorts, the Company estimated the acquisition date fair values of the debt instruments assumed, including the EPR Secured Notes and the EB-5 Development Notes, and recorded any difference between such estimated fair values and the par value of debt instruments as unamortized premiums and discounts, which is amortized and recorded to interest expense, net on the Company's Consolidated Statements of Operations over the respective term of the applicable debt instruments. Additionally, certain costs incurred with regard to the issuance of debt instruments are capitalized and included as a reduction in the net carrying value of long-term debt, net of accumulated amortization, with the exception of costs incurred related to line-of-credit arrangements, which are included in deferred charges and other assets, net of accumulated amortization. Amortization of such deferred financing costs are

recorded to interest expense, net on the Company's Consolidated Statements of Operations over the respective term of the applicable debt instruments.

(k) Current maturities represent principal payments due in the next 12 months, and exclude approximately \$6.2 million of proceeds resulting from a real estate transaction accounted for as a financing arrangement, as discussed above, which are expected to be recognized on the Company's Statement of Operations during the year ending July 31, 2022 as a result of the anticipated resolution of continuing involvement, with no associated cash outflow.

Aggregate maturities for debt outstanding, including finance lease obligations, as of July 31, 2021 reflected by fiscal year are as follows (in thousands):

	Total
2022 (1)	\$ 121,345
2023	63,740
2024	63,798
2025	1,598,774
2026	575,415
Thereafter	525,442
Total debt	\$ 2,948,514

(1) Includes approximately \$6.2 million of proceeds resulting from a real estate transaction accounted for as a financing arrangement, as discussed above, which are expected to be recognized on the Company's Statement of Operations during the year ending July 31, 2022 as a result of the anticipated resolution of continuing involvement, with no associated cash outflow.

The Company recorded interest expense of \$151.4 million, \$106.7 million and \$79.5 million for the years ended July 31, 2021, 2020 and 2019, respectively, of which \$4.9 million, \$1.9 million and \$1.3 million, respectively, was amortization of deferred financing costs. The Company was in compliance with all of its financial and operating covenants required to be maintained under its debt instruments for all periods presented.

In connection with the acquisition of Whistler Blackcomb in October 2016, VHI funded a portion of the purchase price through an intercompany loan to Whistler Blackcomb of \$210.0 million, which was effective as of November 1, 2016 and requires foreign currency remeasurement to Canadian dollars, the functional currency for Whistler Blackcomb. As a result, foreign currency fluctuations associated with the loan are recorded within the Company's results of operations. The Company recognized approximately \$8.3 million, \$(3.2) million and \$(2.9) million of non-cash foreign currency gain (loss) on the intercompany loan to Whistler Blackcomb during the years ended July 31, 2021, 2020 and 2019, respectively, on the Company's Consolidated Statements of Operations.

7. Acquisitions

Peak Resorts

On September 24, 2019, the Company, through a wholly-owned subsidiary, acquired 100% of the outstanding stock of Peak Resorts, Inc. ("Peak Resorts") at a purchase price of \$11.00 per share or approximately \$264.5 million. In addition, contemporaneous with the closing of the transaction, Peak Resorts was required to pay approximately \$70.2 million of certain outstanding debt instruments and lease obligations in order to complete the transaction. Accordingly, the total purchase price, including the repayment of certain outstanding debt instruments and lease obligations, was approximately \$334.7 million, for which the Company borrowed approximately \$335.6 million under the Vail Holdings Credit Agreement (see Note 6, Long-Term Debt) to fund the acquisition, repayment of debt instruments and lease obligations, and associated acquisition related expenses. The acquired resorts include: Mount Snow in Vermont; Hunter Mountain in New York; Attitash Mountain Resort, Wildcat Mountain and Crotched Mountain in New Hampshire; Liberty Mountain Resort, Roundtop Mountain Resort, Whitetail Resort, Jack Frost and Big Boulder in Pennsylvania; Alpine Valley, Boston Mills, Brandywine and Mad River Mountain in Ohio; Hidden Valley and Snow Creek in Missouri; and Paoli Peaks in Indiana. The Company assumed the Special Use Permits from the U.S. Forest Service for Attitash, Mount Snow and Wildcat Mountain, and assumed the land leases for Mad River and Paoli Peaks. The acquisition included the mountain operations of the resorts, including base area skier services (food and beverage, retail and rental, lift ticket offices and ski school facilities), as well as lodging operations at certain resorts.

The following summarizes the purchase consideration and the purchase price allocation to estimated fair values of the identifiable assets acquired and liabilities assumed at the date the transaction was effective (in thousands):

	Ac Es	quisition Date stimated Fair Value
Current assets	\$	19,578
Property, plant and equipment		427,793
Goodwill		135,879
Identifiable intangible assets		19,221
Other assets		16,203
Assumed long-term debt		(184,668)
Other liabilities		(99,275)
Net assets acquired	\$	334,731

Identifiable intangible assets acquired in the transaction were primarily related to trade names and property management contracts, which had acquisition date estimated fair values of approximately \$15.8 million and \$3.1 million, respectively. The process of estimating the fair value of the depreciable property, plant, and equipment includes the use of certain estimates and assumptions related to replacement cost. The excess of the purchase price over the aggregate estimated fair values of the assets acquired and liabilities assumed was recorded as goodwill. The goodwill recognized is attributable primarily to expected synergies, the assembled workforce of the resorts and other factors, and is not expected to be deductible for income tax purposes. The Company assumed various debt obligations of Peak Resorts, which were recorded at their respective estimated fair values as of the acquisition date (see Note 6, Long-Term Debt). The Company incurred \$3.1 million of acquisition related expenses associated with the transaction which were recorded within Mountain and Lodging operating expense in its Consolidated Statement of Operations for the year ended July 31, 2020. The operating results of Peak Resorts are reported within the Mountain and Lodging segments prospectively from the date of acquisition.

Falls Creek and Hotham Resorts

On April 4, 2019, the Company, through a wholly-owned subsidiary, acquired ski field leases and related infrastructure used to operate two resorts in Victoria, Australia. The Company acquired Australian Alpine Enterprises Holdings Pty. Ltd and all related corporate entities that operate the Falls Creek and Hotham resorts from Living and Leisure Australia Group, a subsidiary of Merlin Entertainments, for a cash purchase price of approximately AU\$178.9 million (\$127.4 million), after adjustments for certain agreed-upon terms, including an increase in the purchase price for operating losses incurred for the period from December 29, 2018 through closing. The acquisition included the mountain operations of both resorts, including base area skier services (ski school facilities, retail and rental, reservation and property management operations).

The following summarizes the purchase consideration and the purchase price allocation to estimated fair values of the identifiable assets acquired and liabilities assumed at the date the transaction was effective (in thousands):

	Acqı Esti	uisition Date imated Fair Value
Current assets	\$	6,986
Property, plant and equipment		54,889
Goodwill		71,538
Identifiable intangible assets and other assets		5,833
Liabilities		(11,894)
Net assets acquired	\$	127,352

Identifiable intangible assets acquired in the transaction were primarily related to trade names. The process of estimating the fair value of the property, plant, and equipment includes the use of certain estimates and assumptions related to replacement cost and physical condition at the time of acquisition. The excess of the purchase price over the aggregate estimated fair values of assets acquired and liabilities assumed was recorded as goodwill. The goodwill recognized is attributable primarily to expected synergies, the assembled workforce of Falls Creek and Hotham and other factors. None of the goodwill is expected to

be deductible for income tax purposes under Australian tax law. The Company recognized \$4.6 million of acquisition related expenses associated with the transaction, including stamp duty expense of \$2.9 million, within Mountain and Lodging operating expense in its Consolidated Statement of Operations for the year ended July 31, 2019. The operating results of Falls Creek and Hotham are reported within the Mountain segment prospectively from the date of acquisition.

Triple Peaks

On September 27, 2018, the Company, through a wholly-owned subsidiary, acquired Triple Peaks, LLC ("Triple Peaks"), the parent company of Okemo Mountain Resort in Vermont, Crested Butte Mountain Resort in Colorado, and Mount Sunapee Resort in New Hampshire, for a cash purchase price of approximately \$74.1 million, after adjustments for certain agreed-upon terms. In addition, contemporaneous with the closing of the transaction, Triple Peaks paid \$155.0 million to pay the remaining obligations of the leases that all three resorts had with Ski Resort Holdings, with funds provided by the Company. Accordingly, the total purchase price, including the repayment of lease obligations, was \$229.1 million, for which the Company utilized cash on hand and borrowed \$195.6 million under the Vail Holdings Credit Agreement term loan (see Note 6, Long-Term Debt) to fund the transaction and associated acquisition related expenses. The Company obtained a new Special Use Permit from the U.S. Forest Service for Crested Butte, and assumed the state land leases for Okemo and Mount Sunapee. The acquisition included the mountain operations of the resorts, including base area skier services (food and beverage, retail and rental, lift ticket offices and ski school facilities).

The following summarizes the purchase consideration and the purchase price allocation to estimated fair values of the identifiable assets acquired and liabilities assumed at the date the transaction was effective (in thousands):

	Acquisition Date Estimated Fair Value
Current assets	\$ 5,197
Property, plant and equipment	159,799
Goodwill	51,742
Identifiable intangible assets	27,360
Deferred income taxes, net	3,093
Liabilities	(18,098)
Net assets acquired	\$ 229,093

Identifiable intangible assets acquired in the transaction were primarily related to property management contracts and trade names. The process of estimating the fair value of the property, plant, and equipment includes the use of certain estimates and assumptions related to replacement cost and physical condition at the time of acquisition. The excess of the purchase price over the aggregate estimated fair values of assets acquired and liabilities assumed was recorded as goodwill. The goodwill recognized is attributable primarily to expected synergies, the assembled workforce of the resorts and other factors, and is expected to be deductible for income tax purposes. The Company recognized \$2.8 million of acquisition related expenses associated with the transaction within Mountain and Lodging operating expense in its Consolidated Statement of Operations for the year ended July 31, 2019. The operating results of Triple Peaks are reported within the Mountain and Lodging segments prospectively from the date of acquisition.

Stevens Pass Resort

On August 15, 2018, the Company, through a wholly-owned subsidiary, acquired Stevens Pass Resort in the State of Washington from Ski Resort Holdings, LLC, an affiliate of Oz Real Estate ("Ski Resort Holdings"), for total cash consideration of \$64.0 million, after adjustments for certain agreed-upon terms. The Company borrowed \$70.0 million on August 15, 2018 under its Vail Holdings Credit Agreement term loan (see Note 6, Long-Term Debt) to fund the transaction and associated acquisition related expenses. The acquisition included the mountain operations of the resort, including base area skier services (food and beverage, retail and rental, lift ticket offices and ski school facilities).

The following summarizes the purchase consideration and the purchase price allocation to estimated fair values of the identifiable assets acquired and liabilities assumed at the date the transaction was effective (in thousands):

	 Acquisition Date Estimated Fair Value
Current assets	\$ 752
Property, plant and equipment	34,865
Goodwill	28,878
Identifiable intangible assets	2,680
Deferred income taxes, net	886
Liabilities	(4,029)
Net assets acquired	\$ 64,032

The process of estimating the fair value of the property, plant, and equipment includes the use of certain estimates and assumptions related to replacement cost and physical condition at the time of acquisition. The excess of the purchase price over the aggregate estimated fair values of assets acquired and liabilities assumed was recorded as goodwill. The goodwill recognized is attributable primarily to expected synergies, the assembled workforce of Stevens Pass and other factors, and is expected to be deductible for income tax purposes. The Company recognized \$1.2 million of acquisition related expenses associated with the transaction within Mountain and Lodging operating expense in its Consolidated Statement of Operations for the year ended July 31, 2019. The operating results of Stevens Pass are reported within the Mountain segment prospectively from the date of acquisition.

Pro Forma Financial Information

The following presents the unaudited pro forma consolidated financial information of the Company as if the acquisitions of Peak Resorts, Falls Creek and Hotham, Triple Peaks and Stevens Pass were completed at the beginning of the fiscal year preceding the respective fiscal year in which each acquisition occurred. The following unaudited pro forma financial information includes adjustments for (i) depreciation on acquired property, plant and equipment; (ii) amortization of intangible assets recorded at the date of the transactions; (iii) lease expenses incurred by the prior owners which the Company will not be subject to; (iv) transaction and business integration related costs; and (v) interest expense associated with financing the transactions. This unaudited pro forma financial information is presented for informational purposes only and does not purport to be indicative of the results of future operations or the results that would have occurred had the transaction taken place at the beginning of the fiscal year in which each acquisition occurred (in thousands, except per share amounts).

	Year End	ed July 31, 2020
Pro forma net revenue	\$	1,970,363
Pro forma net income attributable to Vail Resorts, Inc.	\$	100,205
Pro forma basic net income per share attributable to Vail Resorts, Inc.	\$	2.49
Pro forma diluted net income per share attributable to Vail Resorts, Inc.	\$	2.45

8. Supplementary Balance Sheet Information

The composition of property, plant and equipment, including finance lease assets, follows (in thousands):

	July 31,		
	2021	2020	
Land and land improvements	\$ 756,517 \$	750,714	
Buildings and building improvements	1,496,402	1,475,661	
Machinery and equipment	1,417,705	1,361,178	
Furniture and fixtures	308,432	308,267	
Software	122,778	104,223	
Vehicles	80,328	80,510	
Construction in progress	67,710	81,967	
Gross property, plant and equipment	4,249,872	4,162,520	
Accumulated depreciation	(2,181,996)	(1,969,841)	
Property, plant and equipment, net	\$ 2,067,876 \$	2,192,679	

Depreciation expense, which included depreciation of assets recorded under finance leases, for the years ended July 31, 2021, 2020 and 2019 totaled \$247.2 million, \$243.1 million, and \$210.7 million, respectively.

The following table summarizes the composition of property, plant and equipment recorded under finance leases as of July 31, 2021 and 2020 (in thousands):

	July 31,		
		2021	2020
Land	\$	31,818 \$	31,818
Land improvements		49,228	49,228
Buildings and building improvements		42,160	42,160
Machinery and equipment		60,384	60,384
Gross property, plant and equipment		183,590	183,590
Accumulated depreciation		(75,545)	(65,792)
Property, plant and equipment, net	\$	108,045 \$	117,798

The composition of goodwill and intangible assets follows (in thousands):

	 July 31,	
	2021	2020
Goodwill		
Goodwill	\$ 1,824,089 \$	1,752,062
Accumulated impairments	(25,688)	(25,688)
Accumulated amortization	(17,354)	(17,354)
Goodwill, net	\$ 1,781,047 \$	1,709,020
Indefinite-lived intangible assets		
Trademarks	\$ 239,786 \$	230,000
Other	41,561	41,667
Total gross indefinite-lived intangible assets	281,347	271,667
Accumulated amortization	(24,713)	(24,713)
Indefinite-lived intangible assets, net	\$ 256,634 \$	246,954
Amortizable intangible assets		
Trademarks	\$ 38,008 \$	38,208
Other	69,397	70,772
Total gross amortizable intangible assets	107,405	108,980
Accumulated amortization	(44,929)	(41,158)
Amortizable intangible assets, net	62,476	67,822
Total gross intangible assets	388,752	380,647
Total accumulated amortization	(69,642)	(65,871)
Total intangible assets, net	\$ 319,110 \$	314,776

Amortization expense for intangible assets subject to amortization for the years ended July 31, 2021, 2020 and 2019 totaled \$5.4 million, \$6.5 million and \$7.4 million, respectively, and is estimated to be approximately \$4.1 million annually, on average, for the next five fiscal years.

The changes in the net carrying amount of goodwill allocated between the Company's segments for the years ended July 31, 2021 and 2020 are as follows (in thousands):

	Mountain	Lodging	Goodwill, net
Balance at July 31, 2019	\$ 1,540,307 \$	67,899 \$	1,608,206
Acquisitions (including measurement period adjustments)	135,987		135,987
Asset impairments	_	(25,688)	(25,688)
Effects of changes in foreign currency exchange rates	(9,485)	—	(9,485)
Balance at July 31, 2020	1,666,809	42,211	1,709,020
Effects of changes in foreign currency exchange rates	72,027	—	72,027
Balance at July 31, 2021	\$ 1,738,836 \$	42,211 \$	1,781,047

Asset Impairments

The Company recorded asset impairments during the year ended July 31, 2020 of \$28.4 million, with corresponding reductions to goodwill, net of \$25.7 million and intangible assets, net and property, plant and equipment, net of \$2.7 million. These asset impairments encompassed various estimates and assumptions about fair value, which were based predominately on significant unobservable inputs.

As a result of COVID-19 and the impact it had on the Company's operations during the year ended July 31, 2020, the Company determined that the estimated fair value of its Colorado resort ground transportation company reporting unit within its Lodging

segment no longer exceeded its carrying value. Additionally, the Company determined that certain long-lived assets of its Colorado resort ground transportation company were not recoverable. As a result, the Company recognized impairments of goodwill of approximately \$25.7 million and intangible assets and long-lived assets of \$2.7 million, which were recorded within asset impairments on the Company's Consolidated Statement of Operations during the year ended July 31, 2020.

The Company estimated the fair value of its Colorado resort ground transportation company reporting unit based on an analysis of the present value of future cash flows (an income approach). The significant estimates used in the discounted cash flow model included the Company's weighted average cost of capital for the reporting unit, projected cash flows and the long-term rate of growth, all of which are significant unobservable (Level 3) inputs. The Company's assumptions were based on the actual historical performance of the reporting unit, taking into account the weakening of operating results and the expected continuation of operating results for transportation services. As a result of this impairment, the Company's Colorado ground transportation company had no remaining goodwill recorded as of July 31, 2020.

The composition of accounts payable and accrued liabilities follows (in thousands):

	July 31,		
		2021	2020
Trade payables	\$	98,261 \$	59,692
Deferred revenue		456,457	256,402
Accrued salaries, wages and deferred compensation		54,286	25,588
Accrued benefits		47,368	43,704
Deposits		35,263	20,070
Operating lease liabilities		34,668	36,604
Other accruals		89,169	57,048
Total accounts payable and accrued liabilities	\$	815,472 \$	499,108

9. Investments in Affiliates

The Company held the following investments in equity method affiliates as of July 31, 2021:

Equity Method Affiliates	Ownership Interest
Slifer, Smith, and Frampton/Vail Associates Real Estate, LLC ("SSF/VARE")	50%
KRED	50%
Clinton Ditch and Reservoir Company	43%

The Company had total net investments in equity method affiliates of \$10.6 million and \$10.2 million as of July 31, 2021 and 2020, respectively, included within deferred charges and other assets in the accompanying Consolidated Balance Sheets. The amount of retained earnings that represent undistributed earnings of 50% or less owned entities accounted for by the equity method was \$6.8 million and \$6.5 million as of July 31, 2021 and 2020, respectively. During the years ended July 31, 2021, 2020 and 2019, distributions in the amounts of \$6.4 million, \$0.7 million and \$1.0 million, respectively, were received from equity method affiliates.

10. Fair Value Measurements

The Company utilizes FASB issued fair value guidance that establishes how reporting entities should measure fair value for measurement and disclosure purposes. The guidance establishes a common definition of fair value applicable to all assets and liabilities measured at fair value and prioritizes the inputs into valuation techniques used to measure fair value. Accordingly, the Company uses valuation techniques which maximize the use of observable inputs and minimize the use of unobservable inputs when determining fair value. The three levels of the hierarchy are as follows:

Level 1: Inputs that reflect unadjusted quoted prices in active markets that are accessible to the Company for identical assets or liabilities;

Level 2: Inputs include quoted prices for similar assets and liabilities in active and inactive markets or that are observable for the asset or liability either directly or indirectly; and

Level 3: Unobservable inputs which are supported by little or no market activity.

The table below summarizes the Company's cash equivalents, other current assets, Interest Rate Swaps and Contingent Consideration measured at their estimated fair values (all other assets and liabilities measured at fair value are immaterial) (in thousands):

	 Estimated Fair Value Measurement as of July 31, 2021				
Description	Total Level 1			Level 3	
Assets:					
Money Market	\$ 253,782 \$	253,782 \$	— \$		
Commercial Paper	\$ 2,401 \$	— \$	2,401 \$	—	
Certificates of Deposit	\$ 259,945 \$	— \$	259,945 \$		
Liabilities:					
Interest Rate Swaps	\$ 12,942 \$	— \$	12,942 \$	—	
Contingent Consideration	\$ 29,600 \$	— \$	— \$	29,600	

	 Estimated Fair Value Measurement as of July 31, 2020			
Description	Total	Level 1	Level 2	Level 3
Assets:				
Money Market	\$ 203,158 \$	203,158 \$	— \$	_
Commercial Paper	\$ 2,401 \$	— \$	2,401 \$	
Certificates of Deposit	\$ 8,208 \$	— \$	8,208 \$	_
Liabilities:				
Interest Rate Swaps	\$ 22,510 \$	— \$	22,510 \$	
Contingent Consideration	\$ 17,800 \$	— \$	— \$	17,800

The Company's cash equivalents, other current assets and Interest Rate Swaps are measured utilizing quoted market prices or pricing models whereby all significant inputs are either observable or corroborated by observable market data. The Company entered into the Interest Rate Swaps to hedge the LIBOR-based variable interest rate component of \$400.0 million in principal amount of its Vail Holdings Credit Agreement. Changes in the estimated fair value are recognized in change in estimated fair value of hedging instruments on the Company's Consolidated Statements of Comprehensive Income. Such amounts are reclassified into interest expense, net from other comprehensive income during the period in which the hedged item affects earnings. During the year ended July 31, 2021 \$5.4 million was reclassified into interest expense, net from other Company's Consolidated Balance Sheets as of July 31, 2021 and July 31, 2020.

The changes in Contingent Consideration during the years ended July 31, 2021 and 2020 were as follows (in thousands):

	C Co	Contingent nsideration
Balance as of July 31, 2019	\$	27,200
Payment		(6,436)
Change in estimated fair value		(2,964)
Balance as of July 31,2020		17,800
Payment		(2,602)
Change in estimated fair value		14,402
Balance as of July 31, 2021	\$	29,600

The Lease for Park City provides for participating contingent payments (the "Contingent Consideration") to the landlord of 42% of the amount by which EBITDA for the Park City resort operations, as calculated under the Lease, exceeds approximately \$35 million, as established at the transaction date, with such threshold amount subsequently increased annually by an inflation linked index and a 10% adjustment for any capital improvements or investments made under the Lease by the Company. The

estimated fair value of Contingent Consideration includes the future period resort operations of Park City in the calculation of EBITDA on which participating contingent payments are made, which is determined on the basis of estimated subsequent performance, escalated by an assumed long-term growth factor and discounted to net present value. The Company estimated the fair value of the Contingent Consideration payments using an option pricing valuation model. Key assumptions included a discount rate of 11.0%, volatility of 17.0% and future period Park City EBITDA, which are unobservable inputs and thus are considered Level 3 inputs. The Company prepared a sensitivity analysis to evaluate the effect that changes on certain key assumptions would have on the estimated fair value of the Contingent Consideration. A change in the discount rate of 100 basis points or a 5% change in estimated subsequent year performance would result in a change in the estimated fair value within the range of approximately \$3.8 million to \$5.3 million.

Contingent Consideration is classified as a liability in our Consolidated Balance Sheets and is remeasured to an estimated fair value at each reporting date until the contingency is resolved. During the year ended July 31, 2021, the Company made a payment to the landlord for Contingent Consideration of approximately \$2.6 million and recorded an increase in the estimated fair value of approximately \$14.4 million primarily related to improved performance compared to estimated results for Park City in the year ended July 31, 2021, resulting in an increase in the expected payment for the year, as well as accretion resulting from the passage of time, resulting in an estimated fair value of the Contingent Consideration of \$29.6 million as of July 31, 2021, which is reflected in accounts payable and accrued liabilities and other long-term liabilities in the Consolidated Balance Sheet.

11. Income Taxes

The Company is subject to taxation in U.S. federal, state, and local jurisdictions and various non-U.S. jurisdictions, including Australia and Canada. The Company's effective tax rate is impacted by the tax laws, regulations, practices and interpretations in the jurisdictions in which it operates and may fluctuate significantly from period to period depending on, among other things, the geographic mix of the Company's profits and losses, changes in tax laws and regulations or their application and interpretation, the outcome of tax audits and changes in valuation allowances associated with the Company's deferred tax assets.

On March 27, 2020, in response to the COVID-19 pandemic, the U.S. government enacted legislation commonly referred to as the Coronavirus Aid, Relief, and Economic Security Act (the "CARES Act"). The CARES Act includes various amendments to the U.S. tax code that impacted the Company's accounting and reporting for income taxes during the years ended July 31, 2021 and 2020, and the Company expects these amendments will continue to impact its accounting and reporting for income taxes in the future. The primary provisions of the CARES Act that the Company has been impacted by include:

- allowing a carryback of the entire amount of eligible Federal net operating losses ("NOLs") generated in calendar years 2018, 2019 and 2020 for up to five years prior to when such losses were incurred, representing a change from previous rules under the Tax Cuts & Jobs Act of 2017 (the "TCJA"), in which NOLs could not be carried back to prior years and utilization was limited to 80% of taxable income in future years. Under the CARES Act, the Company was permitted to carry back its pre-existing NOLs to tax years prior to the enactment of the TCJA and obtain an incremental benefit of \$3.8 million in the year ended July 31, 2020 related to the differential in federal tax rates between years that NOLs were generated and years that the NOLs were carried back to;
- treatment of certain qualified improvement property ("QIP") as 15-year property and allowing such QIP placed in service after December 31, 2017 to be eligible for bonus depreciation; and
- increases in the allowable business interest deduction from 30% of adjusted taxable income to 50% of adjusted taxable income for calendar years 2020.

The CARES Act also provides refundable employee retention credits and defers the requirement to remit the employer-paid portion of social security payroll taxes. As a result, during the year ended July 31, 2020, the Company recorded a benefit of approximately \$9.6 million, which primarily offset Mountain and Lodging operating expense as a result of wages paid to employees who were not providing services. Additionally, the Company deferred payment of the employer-paid portion of social security payroll taxes through the end of calendar year 2020 and will remit such amounts in equal installments during calendar years 2021 and 2022.

The Company also recognized benefits of approximately \$30.8 million and \$8.5 million during the years ended July 31, 2021 and 2020, respectively, as a result of the recent Canada Emergency Wage Subsidy and Australian JobKeeper legislation for its Canadian and Australian employees, which primarily offset Mountain and Lodging operating expense.

U.S. and foreign components of income (loss) before provision for income taxes is as follows (in thousands):

	 Year Ended July 31,					
	2021	2020	2019			
U.S.	\$ 148,898 \$	89,838 \$	306,323			
Foreign	(23,715)	26,595	92,642			
Income before income taxes	\$ 125,183 \$	116,433 \$	398,965			

Deferred income taxes reflect the net tax effects of temporary differences between the carrying amounts of assets and liabilities for financial reporting purposes and income tax purposes. Significant components of the Company's deferred tax liabilities and assets are as follows (in thousands):

	 July 31,		
	2021	2020	
Deferred income tax liabilities:			
Fixed assets	\$ 204,714 \$	216,016	
Intangible assets	100,751	86,509	
Operating lease right of use assets	47,915	53,727	
Convertible debt	23,783		
Other	15,116	13,709	
Total	392,279	369,961	
Deferred income tax assets:			
Canyons obligation	16,080	14,997	
Stock-based compensation	10,335	10,313	
Investment in Partnerships	7,585	12,400	
Deferred compensation and other accrued benefits	13,887	9,918	
Contingent Consideration	7,430	4,468	
Net operating loss carryforwards and other tax credits	12,182	13,205	
Operating lease liabilities	53,755	60,838	
Other, net	27,206	21,712	
Total	148,460	147,851	
Valuation allowance for deferred income taxes	(5,939)	(5,330)	
Deferred income tax assets, net of valuation allowance	142,521	142,521	
Net deferred income tax liability	\$ 249,758 \$	227,440	

The components of deferred income taxes recognized in the Consolidated Balance Sheets are as follows (in thousands):

	 July 31,				
	2021	2020			
Deferred income tax asset	\$ 3,059 \$	6,751			
Deferred income tax liability	252,817	234,191			
Net deferred income tax liability	\$ 249,758 \$	227,440			

Significant components of the provision for income taxes are as follows (in thousands):

	 Year Ended July 31,				
	2021	2020	2019		
Current:					
Federal	\$ 20,387 \$	(13,467) \$	24,309		
State	4,935	(731)	8,539		
Foreign	(8,460)	4,141	20,205		
Total current	16,862	(10,057)	53,053		
Deferred:					
Federal	(16,289)	12,597	16,983		
State	(2,423)	4,266	5,282		
Foreign	2,576	572	154		
Total deferred	(16,136)	17,435	22,419		
Provision for income taxes	\$ 726 \$	7,378 \$	75,472		

A reconciliation of the income tax provision for continuing operations and the amount computed by applying the United States federal statutory income tax rate to income before income taxes is as follows:

	Year Ended July 31,				
	2021	2020	2019		
At U.S. federal income tax rate	21.0 %	21.0 %	21.0 %		
State income tax, net of federal benefit	4.2 %	3.5 %	2.8 %		
Change in uncertain tax positions	(3.5)%	(3.8)%	(1.6)%		
Excess tax benefits related to stock-based compensation	(14.3)%	(7.1)%	(3.0)%		
Impacts of the Tax Act and other legislative changes	<u> %</u>	(3.2)%	%		
Noncontrolling interests	0.8 %	(2.4)%	(1.5)%		
Foreign rate differential	(5.0)%	(2.4)%	0.4 %		
Taxes related to prior year filings	(2.9)%	<u> %</u>	%		
Other	0.3 %	0.7 %	0.8 %		
Effective tax rate	0.6 %	6.3 %	18.9 %		

A reconciliation of the beginning and ending amount of unrecognized tax benefits associated with uncertain tax positions, excluding associated deferred tax benefits and accrued interest and penalties, if applicable, is as follows (in thousands):

	 Year Ended July 31,					
	2021	2020	2019			
Balance, beginning of year	\$ 70,299 \$	72,222 \$	78,242			
Additions for tax positions of prior years	16,754	16,654	11,520			
Lapse of statute of limitations	(19,196)	(18,577)	(17,540)			
Balance, end of year	\$ 67,857 \$	70,299 \$	72,222			

As of July 31, 2021, the Company's unrecognized tax benefits associated with uncertain tax positions relate to the treatment of the Talisker lease payments as payments of debt obligations and that the tax basis in Canyons goodwill is deductible, and are included within "other long-term liabilities" in the accompanying Consolidated Balance Sheets.

During the year ended July 31, 2021, the Company experienced a reduction in the uncertain tax positions due to the lapse of the statute of limitations of \$19.2 million, which was partially offset with an increase to the uncertain tax position of \$16.8 million. Interest and penalties associated with the statute of limitations lapse were approximately \$3.4 million. The Company is not aware of any tax positions for which it is reasonably possible that the total amounts of unrecognized tax benefits will change materially in the next twelve months. Additionally, the Company expects a reduction to its uncertain tax positions for the fiscal year ending July 31, 2022, due to the lapse of the statute of limitations. As of July 31, 2021 and 2020, accrued interest and penalties, net of tax, was \$6.9 million and \$6.2 million, respectively. For the years ended July 31, 2021, 2020 and 2019, the

Company recognized income tax expense (benefit) of 0.7 million, (0.1) million and 1.1 million related to interest expense (benefit) and penalties, net of tax, respectively.

The Company's major tax jurisdictions in which it files income tax returns are the U.S. federal jurisdiction, various state jurisdictions, Australia, and Canada. The Company is no longer subject to U.S. federal examinations for tax years prior to 2016. With few exceptions, the Company is no longer subject to examination by various U.S. state jurisdictions for tax years prior to 2015. Additionally, the Company is no longer subject to audits for the tax years prior to 2016 for Australia and Canada.

The Company has NOL carryforwards totaling \$48.2 million, primarily comprised of \$44.4 million of federal and state NOLs as a result of the acquisition of Peak Resorts in September 2019 that will expire beginning July 31, 2031 and non-U.S. NOLs of \$3.9 million that will carry forward indefinitely. In connection with Peak Resorts' initial public offering in November 2014, as well as the Company's acquisition of Peak Resorts in September 2019, Peak Resorts had two ownership changes pursuant to the provisions of the Tax Reform Act of 1986. As a result, the Company's usage of its eligible Federal NOL carryforwards will be limited each year by these ownership changes; however, management believes the full benefit of those carryforwards will be realized prior to their respective expiration dates. As of July 31, 2021, the Company has recorded a valuation allowance on \$3.9 million of the historical non-U.S. NOL carryforwards, as the Company has determined that it is more likely than not that the associated NOL carryforwards will not be realized. Additionally, the Company has foreign tax credit carryforwards of \$4.2 million on foreign tax credit carryforwards, as the Company has determined that it is more likely than not that these foreign tax credit carryforwards will not be realized. During the year ended July 31, 2021 the Company generated \$2.7 million of capital losses; however the Company also recorded a valuation allowance of \$2.7 million as the Company determined it is more likely than not that the capital losses; however the company also recorded a valuation allowance of \$2.7 million as the Company determined it is more likely than not that the capital losses; however the company also recorded a valuation allowance of \$2.7 million as the Company determined it is more likely than not that the capital loss will not be realized.

The Company may be required to record additional valuation allowances if, among other things, adverse economic conditions, including those caused by the COVID-19 pandemic, negatively impact the Company's ability to realize its deferred tax assets. Evaluating and estimating the Company's tax provision, current and deferred tax assets and liabilities and other tax accruals requires significant management judgment. The Company intends to indefinitely reinvest undistributed earnings, if any, in its Canadian foreign subsidiaries. It is not practical at this time to determine the income tax liability related to any remaining undistributed earnings.

12. Related Party Transactions

The Company has the right to appoint four of nine directors of the Beaver Creek Resort Company of Colorado ("BCRC"), a non-profit entity formed for the benefit of property owners and certain others in Beaver Creek. The Company has a management agreement with the BCRC, renewable for one-year periods, to provide management services on a fixed fee basis. Management fees and reimbursement of operating expenses paid to the Company under its agreement with the BCRC during the years ended July 31, 2021, 2020 and 2019 were \$6.5 million, \$8.3 million and \$9.6 million, respectively.

13. Commitments and Contingencies

Metropolitan Districts

The Company credit-enhances \$6.3 million of bonds issued by Holland Creek Metropolitan District ("HCMD") through a \$6.4 million letter of credit issued under the Vail Holdings Credit Agreement. HCMD's bonds were issued and used to build infrastructure associated with the Company's Red Sky Ranch residential development. The Company has agreed to pay capital improvement fees to Red Sky Ranch Metropolitan District ("RSRMD") until RSRMD's revenue streams from property taxes are sufficient to meet debt service requirements under HCMD's bonds. The Company recorded a liability of \$2.0 million and \$2.1 million, primarily within other long-term liabilities in the accompanying Consolidated Balance Sheets, as of July 31, 2021 and 2020, respectively, with respect to the estimated present value of future RSRMD capital improvement fees. The Company estimates that it will make capital improvement fee payments under this arrangement through the year ending July 31, 2031.

Guarantees/Indemnifications

As of July 31, 2021, the Company had various other letters of credit outstanding totaling \$76.7 million, consisting of \$53.4 million to support the Employee Housing Bonds and \$23.3 million primarily for workers' compensation, a wind energy purchase agreement and insurance-related deductibles. The Company also had surety bonds of \$13.2 million as of July 31, 2021, primarily to provide collateral for its U.S. workers compensation self-insurance programs.

In addition to the guarantees noted above, the Company has entered into contracts in the normal course of business that include certain indemnifications under which it could be required to make payments to third parties upon the occurrence or non-

occurrence of certain future events. These indemnities include indemnities related to licensees in connection with third-parties' use of the Company's trademarks and logos, liabilities associated with the infringement of other parties' technology and software products, liabilities associated with the use of easements, liabilities associated with employment of contract workers and the Company's use of trustees, and liabilities associated with the Company's use of public lands and environmental matters. The duration of these indemnities generally is indefinite and generally do not limit the future payments the Company could be obligated to make.

As permitted under applicable law, the Company and certain of its subsidiaries have agreed to indemnify their directors and officers over their lifetimes for certain events or occurrences while the officer or director is, or was, serving the Company or its subsidiaries in such a capacity. The maximum potential amount of future payments the Company could be required to make under these indemnification agreements is unlimited; however, the Company has a director and officer insurance policy that should enable the Company to recover a portion of any amounts paid.

Unless otherwise noted, the Company has not recorded any significant liabilities for the letters of credit, indemnities and other guarantees noted above in the accompanying Consolidated Financial Statements, either because the Company has recorded on its Consolidated Balance Sheets the underlying liability associated with the guarantee, the guarantee is with respect to the Company's own performance and is therefore not subject to the measurement requirements as prescribed by GAAP, or because the Company has calculated the estimated fair value of the indemnification or guarantee to be immaterial based on the current facts and circumstances that would trigger a payment under the indemnification clause. In addition, with respect to certain indemnifications it is not possible to determine the maximum potential amount of liability under these potential obligations due to the unique set of facts and circumstances likely to be involved in each particular claim and indemnification provision. Historically, payments made by the Company under these obligations have not been material.

As noted above, the Company makes certain indemnifications to licensees for their use of the Company's trademarks and logos. The Company does not record any liabilities with respect to these indemnifications.

Commitments

The operations of Northstar are conducted on land and with operating assets owned by affiliates of EPR Properties, a real-estate investment trust, primarily under operating leases which were assumed in the acquisition of Northstar by the Company. The leases provide for the payment of a minimum annual base rent over the lease term which is recognized on a straight-line basis over the remaining lease term from the date of assumption. In addition, the leases provide for the payment of percentage rent of certain gross revenues generated at the property over a revenue threshold which is incrementally adjusted annually. The initial term of the leases expires in fiscal 2027 and allows for three 10-year extensions at the Company's option. The operations of Perisher are conducted on land under a license and lease granted by the Office of Environment and Heritage, an agency of the New South Wales government, which initially commenced in 2008, and which the Company assumed in its acquisition of Perisher. The lease and license has a term that expires in fiscal 2048 and allows for an option to renew for an additional 20 years. The lease and license provide for the payment of an initial minimum annual base rent, with annual CPI increases, and percentage rent of certain gross revenue generated at the property. The operations of Falls Creek and Hotham are conducted on land under leases granted by the Governor of the State of Victoria, Australia and its dependencies, which initially commenced in 1991 and 1992, respectively, which the Company assumed in its acquisition of Falls Creek and Hotham in April 2019. The leases have terms that expire in fiscal 2041 for Falls Creek and fiscal 2058 for Hotham, and provide for the payment of rent with both a fixed and variable component. The operations of Mad River Mountain is conducted on land under a lease granted by EPT Mad River, Inc., which initially commenced in 2005, which the Company assumed in its acquisition of Peak Resorts in September 2019. The lease has a term that expires in the year ending July 31, 2035, and provides for the payment of an initial minimum annual base rent, with annual CPI increases, and percentage rent of certain gross revenue generated at the property. Additionally, the Company has entered into strategic long-term season pass alliance agreements with third-party mountain resorts in which the Company has committed to pay minimum revenue guarantees over the remaining terms of these agreements.

The Company has executed or assumed as lessee other operating leases for the rental of office and commercial space, employee residential units and land primarily through fiscal 2079. Certain of these leases have renewal terms at the Company's option, escalation clauses, rent holidays and leasehold improvement incentives. Rent holidays and rent escalation clauses are recognized on a straight-line basis over the lease term. Leasehold improvement incentives are recorded as leasehold improvements and amortized over the shorter of their economic lives or the term of the lease. For the years ended July 31, 2021, 2020 and 2019, the Company recorded lease expense (including Northstar, Perisher, Falls Creek & Hotham and Mad River Mountain), excluding executory costs, related to these agreements of \$58.7 million, \$58.8 million and \$57.8 million, respectively, which is included in the accompanying Consolidated Statements of Operations. See Note 4, Leases, for additional information regarding the Company's leasing arrangements.

Self-Insurance

The Company is self-insured for claims under its U.S. health benefit plans and for the majority of workers' compensation claims in the U.S. Workers compensation claims in the U.S. are subject to stop loss policies. The self-insurance liability related to workers' compensation is determined actuarially based on claims filed. The self-insurance liability related to claims under the Company's U.S. health benefit plans is determined based on analysis of actual claims. The amounts related to these claims are included as a component of accrued benefits in accounts payable and accrued liabilities (see Note 8, Supplementary Balance Sheet Information).

Legal

Employment-Related Litigation

From October 2020, several named plaintiffs filed respective complaints against the Company on behalf of the same or similar purported classes of current and former employees of the Company. The complaints generally allege violations of federal and state laws governing employee wage and hours practices, and seek damages in the form of unpaid wages, related penalties and other damages. The Company has proposed a settlement agreement to resolve these complaints, which is pending finalization and court approval. As a result, the Company recorded a charge of \$13.2 million during the year ended July 31, 2021, which is included in general and administrative expense on the Company's Consolidated Statement of Operations.

The Company is also a party to various lawsuits arising in the ordinary course of business. Management believes the Company has adequate insurance coverage and/or has accrued for all loss contingencies for asserted and unasserted matters deemed to be probable losses and reasonably estimable. As of July 31, 2021 and 2020, the accruals for the above loss contingencies (excluding the employment-related litigation) were not material individually or in the aggregate.

14. Segment and Geographic Area Information

Segment Information

The Company has three reportable segments: Mountain, Lodging and Real Estate. The Company refers to "Resort" as the combination of the Mountain and Lodging segments. The Mountain segment includes the operations of the Company's mountain resorts/ski areas and related ancillary activities. The Lodging segment includes the operations of the Company's owned hotels, RockResorts, NPS concessionaire properties, condominium management, Colorado resort ground transportation operations and mountain resort golf operations. The Real Estate segment owns, develops and sells real estate in and around the Company's resort communities. The Company's reportable segments, although integral to the success of the others, offer distinctly different products and services and require different types of management focus. As such, these segments are managed separately.

The Company reports its segment results using Reported EBITDA (defined as segment net revenue less segment operating expenses, plus or minus segment equity investment income or loss, and for the Real Estate segment, plus gain or loss on sale of real property). The Company reports segment results in a manner consistent with management's internal reporting of operating results to the chief operating decision maker (Chief Executive Officer) for purposes of evaluating segment performance.

Items excluded from Reported EBITDA are significant components in understanding and assessing financial performance. Reported EBITDA should not be considered in isolation or as an alternative to, or substitute for, net income, net change in cash and cash equivalents or other financial statement data presented in the Consolidated Financial Statements as indicators of financial performance or liquidity.

The Company utilizes Reported EBITDA in evaluating the performance of the Company and in allocating resources to its segments. Mountain Reported EBITDA consists of Mountain net revenue less Mountain operating expense plus or minus Mountain equity investment income or loss. Lodging Reported EBITDA consists of Lodging net revenue less Lodging operating expense. Real Estate Reported EBITDA consists of Real Estate net revenue less Real Estate operating expense plus gain or loss on sale of real property. All segment expenses include an allocation of corporate administrative expense. Assets are not used to evaluate performance, except as shown in the table below. The accounting policies specific to each segment are the same as those described in Note 2, Summary of Significant Accounting Policies.

Following is key financial information by reportable segment which is used by management in evaluating performance and allocating resources (in thousands):

	Year ended July 31,					
		2021		2020		2019
Net revenue:						
Mountain	\$	1,689,878	\$	1,710,443	\$	1,956,201
Lodging		218,062		248,414		314,662
Total Resort net revenue		1,907,940		1,958,857		2,270,863
Real Estate		1,770		4,847		712
Total net revenue	\$	1,909,710	\$	1,963,704	\$	2,271,575
Segment operating expense:						
Mountain	\$	1,146,187	\$	1,212,053	\$	1,279,567
Lodging		223,795		245,145		286,562
Total Resort operating expense		1,369,982		1,457,198		1,566,129
Real Estate		6,676		9,182		5,609
Total segment operating expense	\$	1,376,658	\$	1,466,380	\$	1,571,738
Gain on sale of real property	\$	324	\$	207	\$	580
Mountain equity investment income, net	\$	6,698	\$	1,690	\$	1,960
Reported EBITDA:						
Mountain	\$	550,389	\$	500,080	\$	678,594
Lodging		(5,733)		3,269		28,100
Resort		544,656		503,349		706,694
Real Estate		(4,582)		(4,128)		(4,317)
Total Reported EBITDA	\$	540,074	\$	499,221	\$	702,377
Real estate held for sale or investment	\$	95,615	\$	96,844	\$	101,021
Reconciliation of net income attributable to Vail Resorts, Inc. to Total Reported EBITDA:						
Net income attributable to Vail Resorts, Inc.	\$	127,850	\$	98,833	\$	301,163
Net (loss) income attributable to noncontrolling interests		(3,393)		10,222		22,330
Net income		124,457		109,055		323,493
Provision for income taxes		726		7,378		75,472
Income before provision for income taxes		125,183		116,433		398,965
Depreciation and amortization		252,585		249,572		218,117
Asset impairments				28,372		
Loss (gain) on disposal of fixed assets and other, net		5,373		(838)		664
Change in fair value of contingent consideration		14,402		(2,964)		5,367
Investment income and other, net		(586)		(1,305)		(3,086)
Foreign currency (gain) loss on intercompany loans		(8,282)		3,230		2,854
Interest expense, net		151,399		106,721		79,496
Total Reported EBITDA	\$	540,074	\$	499,221	\$	702,377

Geographic Information

Net revenue and property, plant and equipment, net by geographic region are as follows (in thousands):

	 Year ended July 31,								
Net revenue	2021	2020	2019						
U.S.	\$ 1,717,270 \$	1,655,961 \$	1,865,062						
International ⁽¹⁾	192,440	307,743	406,513						
Total net revenue	\$ 1,909,710 \$	1,963,704 \$	2,271,575						

	July 31,		
Property, plant and equipment, net		2021	2020
U.S.	\$	1,646,097 \$	1,759,692
International ⁽²⁾		421,779	432,987
Total property, plant and equipment, net	\$	2,067,876 \$	2,192,679

(1) No individual international country (i.e. except the U.S.) accounted for more than 10% of the Company's revenue for the year ended July 31, 2021. The only individual international country to account for more than 10% of the Company's revenue for the years ended July 31, 2020 and 2019 was Canada. Canada accounted for \$223.3 million and \$308.1 million of revenue for the years ended July 31, 2020 and 2019, respectively.

(2) The only individual international country to account for more than 10% of the Company's property plant and equipment, net was Canada. Canada accounted for \$288.4 million and \$291.7 million of property, plant and equipment, net as of July 31, 2021 and 2020, respectively.

15. Selected Quarterly Financial Data (Unaudited)

	 Year ended July 31, 2021						
(in thousands, except per share amounts)	Full Year		Fourth Quarter	Third Quarter	Second Quarter	First Quarter	
Total net revenue	\$ 1,909,710	\$	204,202 \$	889,078 \$	684,644 \$	131,786	
Income (loss) from operations	\$ 261,016	\$	(170,444) \$	387,705 \$	207,716 \$	(163,961)	
Net income (loss)	\$ 124,457	\$	(144,942) \$	277,290 \$	149,130 \$	(157,021)	
Net income (loss) attributable to Vail Resorts, Inc.	\$ 127,850	\$	(140,811) \$	274,629 \$	147,798 \$	(153,766)	
Basic net income (loss) per share attributable to Vail Resorts, Inc.	\$ 3.17	\$	(3.49) \$	6.82 \$	3.67 \$	(3.82)	
Diluted net income (loss) per share attributable to Vail Resorts, Inc.	\$ 3.13	\$	(3.49) \$	6.72 \$	3.62 \$	(3.82)	

	Year ended July 31, 2020							
(in thousands, except per share amounts)		Full Year		Fourth Quarter	Third Quarter	Second Quarter		First Quarter
Total net revenue	\$	1,963,704	\$	77,209 \$	694,087 \$	924,638	\$	267,770
Income (loss) from operations	\$	223,389	\$	(170,046) \$	218,232 \$	310,733	\$	(135,530)
Net income (loss)	\$	109,055	\$	(157,965) \$	159,831 \$	217,018	\$	(109,829)
Net income (loss) attributable to Vail Resorts, Inc.	\$	98,833	\$	(153,608) \$	152,546 \$	206,370	\$	(106,475)
Basic net income (loss) per share attributable to Vail Resorts, Inc.	\$	2.45	\$	(3.82) \$	3.79 \$	5.12	\$	(2.64)
Diluted net income (loss) per share attributable to Vail Resorts, Inc.	\$	2.42	\$	(3.82) \$	3.74 \$	5.04	\$	(2.64)

16. Share Repurchase Program

On March 9, 2006, the Company's Board of Directors approved a share repurchase program, authorizing the Company to repurchase up to 3,000,000 Vail Shares. On July 16, 2008, the Company's Board of Directors increased the authorization by an additional 3,000,000 Vail Shares, and on December 4, 2015, the Company's Board of Directors increased the authorization by an additional 1,500,000 Vail Shares for a total authorization to repurchase up to 7,500,000 Vail Shares. The company did not repurchase any Vail Shares during the year ended July 31, 2021. During the year ended July 31, 2020, the Company repurchased 256,418 Vail Shares (at a total cost of \$46.4 million). During the year ended July 31, 2019, the Company repurchased 353,007 Vail Shares (at a total cost of \$85.0 million). Since inception of this stock repurchase program through July 31, 2021, the Company has repurchased 6,161,141 shares at a cost of approximately \$404.4 million. As of July 31, 2021, 1,338,859 Vail Shares remained available to repurchase program will be held as treasury shares and may be used for issuance under the Company's employee share award plan.

17. Stock Compensation Plan

The Company has a share award plan (the "Plan") which has been approved by the Company's stockholders. Under the Plan, up to 4.4 million shares of common stock could be issued in the form of options, stock appreciation rights, restricted shares, restricted share units, performance shares, performance share units, dividend equivalents or other share-based awards to employees, directors or consultants of the Company or its subsidiaries or affiliates. The terms of awards granted under the Plan, including exercise price, vesting period and life, are set by the Compensation Committee of the Board of Directors. All share-based awards (except for restricted shares and restricted share units) granted under the Plan have a life of ten years. Most awards vest ratably over three years; however, some have been granted with different vesting schedules. Of the awards outstanding, none have been granted to non-employees (except those granted to non-employee members of the Board of Directors of the Company) under the Plan. At July 31, 2021, approximately 2.8 million share based awards were available to be granted under the Plan.

The fair value of stock-settled stock appreciation rights ("SARs") granted in the years ended July 31, 2021, 2020 and 2019 were estimated on the date of grant using a lattice-based option valuation model that applies the assumptions noted in the table below. A lattice-based model considers factors such as exercise behavior, and assumes employees will exercise equity awards at different times over the contractual life of the equity awards. As a lattice-based model considers these factors, and is more flexible, the Company considers it to be a better method of valuing equity awards than a closed-form Black-Scholes model. Because lattice-based option valuation models incorporate ranges of assumptions for inputs, those ranges are disclosed. Expected volatility is based on historical volatility of the Company's stock. The Company uses historical data to estimate equity award exercises and employee terminations within the valuation model; separate groups of employees that have similar historical exercise behavior are considered separately for valuation purposes. The expected term of equity awards granted is derived from the output of the option valuation model and represents the period of time that equity awards granted are expected to be outstanding; the range given below results from certain groups of employees exhibiting different behavior. The risk-free rate for periods within the contractual life of the equity award is based on the United States Treasury yield curve in effect at the time of grant.

		Year ended July 31,	
	2021	2020	2019
Expected volatility	30.7%	29.7%	38.6%
Expected dividends	3.0%	2.8%	2.1%
Expected term (average in years)	6.6-6.9	6.5-7.1	6.0-6.6
Risk-free rate	0.1-0.6%	1.8-2.0%	2.4-2.9%

The Company records actual forfeitures related to unvested awards upon employee terminations.

A summary of aggregate SARs award activity under the Plan as of July 31, 2021, 2020 and 2019, and changes during the years then ended is presented below (in thousands, except exercise price and contractual term):

	Awards	W	Veighted-Average Exercise Price	Weighted-Average Remaining Contractual Term	Aggregate Intrinsic Value
Outstanding at August 1, 2018	1,324	\$	91.01		
Granted	80	\$	293.82		
Exercised	(219)	\$	49.09		
Forfeited or expired	(14)	\$	217.58		
Outstanding at July 31, 2019	1,171	\$	111.12		
Granted	146	\$	245.26		
Exercised	(247)	\$	67.19		
Forfeited or expired	(9)	\$	252.75		
Outstanding at July 31, 2020	1,061	\$	138.59		
Granted	205	\$	233.01		
Exercised	(370)	\$	84.20		
Forfeited or expired	(23)	\$	236.31		
Outstanding at July 31, 2021	873	\$	181.17	5.8 years	\$ 108,910
Vested and expected to vest at July 31, 2021	852	\$	179.67	5.8 years	\$ 107,567
Exercisable at July 31, 2021	571	\$	149.21	4.3 years	\$ 89,531

The weighted-average grant-date estimated fair value of SARs granted during the years ended July 31, 2021, 2020 and 2019 was \$52.30, \$58.25 and \$98.19, respectively. The total intrinsic value of SARs exercised during the years ended July 31, 2021, 2020 and 2019 was \$82.0 million, \$35.0 million and \$41.2 million, respectively. The Company had 96,000, 91,000 and 131,000 SARs that vested during the years ended July 31, 2021, 2020 and 2019, respectively. These awards had a total estimated fair value of \$0.1 million, \$2.6 million and \$15.2 million at the date of vesting for the years ended July 31, 2021, 2020 and 2019, respectively.

A summary of the status of the Company's nonvested SARs as of July 31, 2021 and changes during the year then ended is presented below (in thousands, except fair value amounts):

	Awards	We	eighted-Average Grant-Date Fair Value
Nonvested at July 31, 2020	215	\$	69.45
Granted	205	\$	52.30
Vested	(96)	\$	73.26
Forfeited	(22)	\$	62.93
Nonvested at July 31, 2021	302	\$	57.22

A summary of the status of the Company's nonvested restricted share units as of July 31, 2021 and changes during the year then ended is presented below (in thousands, except fair value amounts):

	Awards	Ċ	ghted-Average Grant-Date Fair Value
Nonvested at July 31, 2020	130	\$	228.77
Granted	94	\$	222.17
Vested	(66)	\$	229.41
Forfeited	(15)	\$	224.60
Nonvested at July 31, 2021	143	\$	224.94

The Company granted 94,000 restricted share units during the year ended July 31, 2021 with a weighted-average grant-date estimated fair value of \$222.17. The Company granted 83,000 restricted share units during the year ended July 31, 2020 with a weighted-average grant-date estimated fair value of \$217.46. The Company granted 68,000 restricted share units during the year ended July 31, 2019 with a weighted-average grant-date estimated fair value of \$264.44. The Company had 66,000, 63,000

and 102,000 restricted share units that vested during the years ended July 31, 2021, 2020 and 2019, respectively. These units had a total estimated fair value of \$15.0 million, \$14.8 million and \$28.8 million at the date of vesting for the years ended July 31, 2021, 2020 and 2019, respectively.

As of July 31, 2021, there was \$28.2 million of total unrecognized compensation expense related to nonvested share-based compensation arrangements granted under the Plan, of which \$17.1 million, \$9.7 million and \$1.4 million of expense is expected to be recognized in the years ending July 31, 2022, 2023 and 2024, respectively, assuming no share-based awards are granted in the future or forfeited. The tax benefit realized or expected to be realized from SARs exercised and restricted stock units vested was \$24.0 million, \$12.3 million and \$16.3 million for the years ended July 31, 2021, 2020 and 2019, respectively.

The Company has a policy of using either authorized and unissued shares or treasury shares, including shares acquired by purchase in the open market, to satisfy equity award exercises.

18. Retirement and Profit Sharing Plans

The Company maintains a defined contribution retirement plan (the "Retirement Plan"), qualified under Section 401(k) of the Internal Revenue Code, for its U.S. employees. Under this Retirement Plan, U.S. employees are eligible to make before-tax contributions on the first day of the calendar month following the later of: (i) their employment commencement date or (ii) the date they turn 21. Participants may contribute up to 100% of their qualifying annual compensation up to the annual maximum specified by the Internal Revenue Code. When the Company participates in 401(k) contribution matching, it matches an amount equal to 50% of each participant's contribution up to 6% of a participant's bi-weekly qualifying compensation starting the pay period containing the first day of the month after obtaining the later of: (i) 12 months of employment with at least 1,000 service hours from the commencement date or (ii) if 1,000 hours within the first 12 months was not completed, then after the employee completed a cumulative 1,500 service hours. In April 2020, the Company announced a temporary six month suspension of its 401(k) contribution matching as a result of the impacts of COVID-19 and resulting resort closures, which subsequently resumed in October 2020. The Company's matching contribution is entirely discretionary and may be reduced or eliminated at any time.

Total Retirement Plan expense recognized by the Company for the years ended July 31, 2021, 2020 and 2019 was \$6.5 million, \$5.8 million and \$7.9 million, respectively.

ITEM 9. CHANGES IN AND DISAGREEMENTS WITH ACCOUNTANTS ON ACCOUNTING AND FINANCIAL DISCLOSURE.

None.

ITEM 9A. CONTROLS AND PROCEDURES.

Disclosure Controls and Procedures

Management of the Company, including the Chief Executive Officer ("CEO") and Chief Financial Officer ("CFO"), have evaluated the effectiveness of the Company's disclosure controls and procedures as of the end of the period covered by this Form 10-K. The term "disclosure controls and procedures" means controls and other procedures established by the Company that are designed to ensure that information required to be disclosed by the Company in the reports that it files or submits under the Exchange Act is recorded, processed, summarized and reported within the time periods specified in the SEC's rules and forms. Disclosure controls and procedures include, without limitation, controls and procedures designed to ensure that information required to be disclosed by the Company in the reports that it files or submits under the Exchange Act is accumulated and communicated to the Company's management, including its CEO and CFO, as appropriate, to allow timely decisions regarding required disclosure.

Based upon their evaluation of the Company's disclosure controls and procedures, the CEO and the CFO concluded that, as of the end of the period covered by this Form 10-K, the disclosure controls are effective to provide reasonable assurance that information required to be disclosed by the Company in the reports that it files or submits under the Exchange Act is accumulated and communicated to management, including the CEO and CFO, as appropriate, to allow timely decisions regarding required disclosure and are effective to provide reasonable assurance that such information is recorded, processed, summarized and reported within the time periods specified by the SEC's rules and forms.

The Company, including its CEO and CFO, does not expect that the Company's controls and procedures will prevent or detect all error and all fraud. A control system, no matter how well conceived or operated, can provide only reasonable, not absolute, assurance that the objectives of the control system are met.

Management's Annual Report on Internal Control Over Financial Reporting

The report of management required by this item is contained in Item 8. of this Form 10-K under the caption "Management's Report on Internal Control over Financial Reporting."

Attestation Report of the Independent Registered Public Accounting Firm

The attestation report required by this item is contained in Item 8. of this Form 10-K under the caption "Report of Independent Registered Public Accounting Firm."

Changes in Internal Control Over Financial Reporting

There were no changes in the Company's internal control over financial reporting during the quarter ended July 31, 2021 that have materially affected, or are reasonably likely to materially affect, the Company's internal control over financial reporting.

ITEM 9B. OTHER INFORMATION.

None.

PART III

We expect to file with the SEC in October 2021 (and, in any event, not later than 120 days after the close of our last fiscal year), a definitive Proxy Statement, pursuant to SEC Regulation 14A in connection with our Annual Meeting of Shareholders to be held in December 2021.

ITEM 10. DIRECTORS, EXECUTIVE OFFICERS AND CORPORATE GOVERNANCE.

The information required by this item is incorporated herein by reference from the Company's definitive Proxy Statement for the 2021 annual meeting of stockholders under the sections entitled "Information with Respect to Nominees," "Management" and "Corporate Governance."

ITEM 11. EXECUTIVE COMPENSATION.

The information required by this item is incorporated herein by reference from the Company's definitive Proxy Statement for the 2021 annual meeting of stockholders under the section entitled "Executive Compensation."

ITEM 12. SECURITY OWNERSHIP OF CERTAIN BENEFICIAL OWNERS AND MANAGEMENT AND RELATED STOCKHOLDER MATTERS.

The information required by this item is incorporated herein by reference from the Company's definitive Proxy Statement for the 2021 annual meeting of stockholders under the sections entitled "Security Ownership of Directors and Executive Officers," "Information as to Certain Stockholders" and "Executive Compensation - Securities Authorized for Issuance under Equity Compensation Plans."

ITEM 13. CERTAIN RELATIONSHIPS AND RELATED TRANSACTIONS, AND DIRECTOR INDEPENDENCE.

The information required by this item is incorporated herein by reference from the Company's definitive Proxy Statement for the 2021 annual meeting of stockholders under the sections entitled "Determinations Regarding Independence" and "Transactions with Related Persons."

ITEM 14. PRINCIPAL ACCOUNTING FEES AND SERVICES.

The information required by this item is incorporated herein by reference from the Company's definitive Proxy Statement for the 2021 annual meeting of stockholders under the section entitled "Proposal 2. Ratification of the Selection of Independent Registered Public Accounting Firm."

PART IV

ITEM 15. EXHIBITS, FINANCIAL STATEMENT SCHEDULES.

- a) Index to Financial Statements.
 - (1) See Item 8. "Financial Statements and Supplementary Data" for the index to the Financial Statements.
 - (2) Schedules have been omitted because they are not required or not applicable, or the required information is shown in the financial statements or notes to the financial statements.
 - (3) See the Index to Exhibits below.

The following exhibits are either filed or furnished herewith (as applicable) or, if so indicated, incorporated by reference to the documents indicated in parentheses, which have previously been filed or furnished (as applicable) with the Securities and Exchange Commission.

Posted Exhibit Number	Description
2.1	Transaction Agreement, dated as of May 24, 2013, between VR CPC Holdings, Inc. and ASC Utah LLC, Talisker Land Holdings, LLC, Talisker Canyons Lands LLC, Talisker Canyons Leaseco LLC, American Skiing Company Resort Properties LLC, Talisker Canyons Propco LLC and Talisker Canyons Finance Co LLC. (Incorporated by reference to Exhibit 2.1 on Form 8-K of Vail Resorts, Inc. filed on May 30, 2013) (File No. 001-09614).
2.2	Purchase and Sale Agreement, dated as of September 11, 2014, between VR CPC Holdings, Inc. and Greater Park City Company, Powdr Corp., Greater Properties, Inc., Park Properties, Inc. and Powdr Development Company. (Incorporated by reference to Exhibit 2.1 on Form 10-Q of Vail Resorts, Inc. for the quarter ended October 31, 2014) (File No. 001-09614).
2.3	Arrangement Agreement, dated as of August 5, 2016, between Vail Resorts, Inc., 1068877 B.C. Ltd. and Whistler Blackcomb Holdings Inc. (Incorporated by reference to Exhibit 2.1 on Form 8-K of Vail Resorts, Inc. filed on August 8, 2016) (File No. 001-09614).
2.4	Agreement and Plan of Merger, dated as of July 20, 2019, by and among Vail Holdings, Inc., VRAD Holdings, Inc. and Peak Resorts, Inc., and solely with respect to Section 9.14, Vail Resorts, Inc. (Incorporated by reference to Exhibit 2.1 on Form 8-K of Vail Resorts, Inc. filed on July 22, 2019) (File No. 001-09614).
3.1	Amended and Restated Certificate of Incorporation of Vail Resorts, Inc., dated January 5, 2005. (Incorporated by reference to Exhibit 3.1 on Form 10-Q of Vail Resorts, Inc. for the quarter ended January 31, 2005)(File No. 001-09614).
3.2	Certificate of Amendment of Amended and Restated Certificate of Incorporation of Vail Resorts, Inc., dated December 7, 2011. (Incorporated by reference to Exhibit 3.1 on Form 8-K of Vail Resorts, Inc. filed on December 8, 2011) (File No. 001-09614).
3.3	Certificate of Designations of Special Voting Preferred Stock of Vail Resorts, Inc., dated October 17, 2016. (Incorporated by reference to Exhibit 3.1 on Form 8-K of Vail Resorts, Inc. filed on October 17, 2016) (File No. 001-09614).
3.4	Amended and Restated Bylaws of Vail Resorts, Inc., dated December 7, 2011. (Incorporated by reference to Exhibit 3.2 on Form 8-K of Vail Resorts, Inc. filed on December 8, 2011) (File No. 001-09614).
4.1	Indenture, dated May 4, 2020, by and among Vail Resorts, Inc., the Guarantors named therein and U.S. Bank National Association, as Trustee (Incorporated by reference to Exhibit 4.1 of Form 8-K of Vail Resorts, Inc. filed on May 4, 2020) (File No. 001-09614).
4.2	Indenture, dated December 18, 2020, by and between Vail Resorts, Inc. and U.S. Bank National Association, as Trustee (including the form of 0.00% Convertible Senior Note due 2026). (Incorporated by reference to Exhibit 4.1 on Form 8-K of Vail Resorts, Inc. filed on December 18, 2020) (File No. 001-09614).

Posted Exhibit Number	Description
4.3	Description of Securities (Incorporated by reference to Exhibit 4.1 on Form 10-Q of Vail Resorts, Inc. for the quarter ended October 31, 2020 (File No. 001-09614)
10.1	Forest Service Unified Permit for Heavenly ski area, dated April 29, 2002 (File No. 001-09614).
10.2(a)	Forest Service Unified Permit for Keystone ski area, dated December 30, 1996. (Incorporated by reference to Exhibit 99.2(a) on Form 10-Q of Vail Resorts, Inc. for the quarter ended October 31, 2002) (File No. 001-09614).
10.2(b)	Amendment No. 2 to Forest Service Unified Permit for Keystone ski area. (Incorporated by reference to Exhibit 99.2(b) on Form 10-Q of Vail Resorts, Inc. for the quarter ended October 31, 2002) (File No. 001-09614).
10.2(c)	Amendment No. 3 to Forest Service Unified Permit for Keystone ski area. (Incorporated by reference to Exhibit 10.3 (c) on Form 10-K of Vail Resorts, Inc. for the year ended July 31, 2005) (File No. 001-09614).
10.2(d)	Amendment No. 4 to Forest Service Unified Permit for Keystone ski area. (Incorporated by reference to Exhibit 10.3 (d) on Form 10-K of Vail Resorts, Inc. for the year ended July 31, 2005) (File No. 001-09614).
10.2(e)	Amendment No. 5 to Forest Service Unified Permit for Keystone ski area. (Incorporated by reference to Exhibit 10.3 (e) on Form 10-K of Vail Resorts, Inc. for the year ended July 31, 2005) (File No. 001-09614).
10.3(a)	Forest Service Unified Permit for Breckenridge ski area, dated December 31, 1996. (Incorporated by reference to Exhibit 99.3(a) on Form 10-Q of Vail Resorts, Inc. for the quarter ended October 31, 2002) (File No. 001-09614).
10.3(b)	Amendment No. 1 to Forest Service Unified Permit for Breckenridge ski area. (Incorporated by reference to Exhibit 99.3(b) on Form 10-Q of Vail Resorts, Inc. for the quarter ended October 31, 2002) (File No. 001-09614).
10.3(c)	Amendment No. 2 to Forest Service Unified Permit for Breckenridge ski area. (Incorporated by reference to Exhibit 10.4 (c) on Form 10-K of Vail Resorts, Inc. for the year ended July 31, 2005) (File No. 001-09614).
10.3(d)	Amendment No. 3 to Forest Service Unified Permit for Breckenridge ski area. (Incorporated by reference to Exhibit 10.4 (d) on Form 10-K of Vail Resorts, Inc. for the year ended July 31, 2005) (File No. 001-09614).
10.3(e)	Amendment No. 4 to Forest Service Unified Permit for Breckenridge ski area. (Incorporated by reference to Exhibit 10.4 (e) on Form 10-K of Vail Resorts, Inc. for the year ended July 31, 2005) (File No. 001-09614).
10.3(f)	Amendment No. 5 to Forest Service Unified Permit for Breckenridge ski area. (Incorporated by reference to Exhibit 10.4(f) on Form 10-Q of Vail Resorts, Inc. for the quarter ended January 31, 2006) (File No. 001-09614).
10.4(a)	Forest Service Unified Permit for Beaver Creek ski area. (Incorporated by reference to Exhibit 99.4(a) on Form 10-Q of Vail Resorts, Inc. for the quarter ended October 31, 2002) (File No. 001-09614).
10.4(b)	Exhibits to Forest Service Unified Permit for Beaver Creek ski area. (Incorporated by reference to Exhibit 99.4(b) on Form 10-Q of Vail Resorts, Inc. for the quarter ended October 31, 2002) (File No. 001-09614).
10.4(c)	Amendment No. 1 to Forest Service Unified Permit for Beaver Creek ski area. (Incorporated by reference to Exhibit 10.5(c) on Form 10-K of Vail Resorts, Inc. for the year ended July 31, 2005) (File No. 001-09614).
10.4(d)	Amendment No. 2 to Forest Service Unified Permit for Beaver Creek ski area. (Incorporated by reference to Exhibit 10.5(d) on Form 10-K of Vail Resorts, Inc. for the year ended July 31, 2005) (File No. 001-09614).
10.4(e)	Amendment to Forest Service Unified Permit for Beaver Creek ski area. (Incorporated by reference to Exhibit 10.5(e) on Form 10-K of Vail Resorts, Inc. for the year ended July 31, 2005) (File No. 001-09614).
10.4(f)	Amendment No. 3 to Forest Service Unified Permit for Beaver Creek ski area. (Incorporated by reference to Exhibit 10.4(f) on Form 10-K of Vail Resorts, Inc. for the year ended July 31, 2008) (File No. 001-09614).
10.5(a)	Forest Service Unified Permit for Vail ski area, dated November 23, 1993. (Incorporated by reference to Exhibit 99.5(a) on Form 10-Q of Vail Resorts, Inc. for the quarter ended October 31, 2002) (File No. 001-09614).
10.5(b)	Exhibits to Forest Service Unified Permit for Vail ski area. (Incorporated by reference to Exhibit 99.5(b) on Form 10-Q of Vail Resorts, Inc. for the quarter ended October 31, 2002) (File No. 001-09614).
10.5(c)	Amendment No. 2 to Forest Service Unified Permit for Vail ski area. (Incorporated by reference to Exhibit 99.5(c) on Form 10-Q of Vail Resorts, Inc. for the quarter ended October 31, 2002) (File No. 001-09614).
10.5(d)	Amendment No. 3 to Forest Service Unified Permit for Vail ski area. (Incorporated by reference to Exhibit 10.6 (d) on Form 10-K of Vail Resorts, Inc. for the year ended July 31, 2005) (File No. 001-09614).
10.5(e)	Amendment No. 4 to Forest Service Unified Permit for Vail ski area. (Incorporated by reference to Exhibit 10.6 (e) on Form 10-K of Vail Resorts, Inc. for the year ended July 31, 2005) (File No. 001-09614).
10.6*	Vail Resorts, Inc. Amended and Restated 2002 Long Term Incentive and Share Award Plan. (Incorporated by reference to Exhibit 99.1 on Form 8-K of Vail Resorts, Inc. filed on December 10, 2009) (File No. 001-09614).
10.7*	Form of Restricted Share Unit Agreement. (Incorporated by reference to Exhibit 10.2 on Form 8-K of Vail Resorts, Inc. filed on December 7, 2015) (File Number 001-09614).
10.8*	Form of Share Appreciation Rights Agreement. (Incorporated by reference to Exhibit 10.3 on Form 8-K of Vail Resorts, Inc. filed on December 7, 2015) (File Number 001-09614)
10.9*	Vail Resorts Deferred Compensation Plan, effective as of January 1, 2005. (Incorporated by reference to Exhibit 10.22 on Form 10-K of Vail Resorts, Inc. for the year ended July 31, 2009) (File No. 001-09614).

Posted Exhibit Number	Description
10.10(a)*	Executive Employment Agreement made and entered into October 15, 2008 by and between Vail Resorts, Inc. and Robert A. Katz. (Incorporated by reference to Exhibit 10.1 of the report on Form 10-Q of Vail Resorts, Inc. for the quarter ended October 31, 2008) (File No. 001-09614).
10.10(b)*	First Amendment to Executive Employment Agreement, dated September 30, 2011, by and between Vail Resorts, Inc. and Robert A. Katz (Incorporated by reference to Exhibit 10.1 on Form 8-K of Vail Resorts, Inc. filed September 30, 2011) (File No. 001-09614).
10.10(c)*	Second Amendment to Executive Employment Agreement, dated April 11, 2013, by and between Vail Resorts, Inc. and Robert A. Katz. (Incorporated by reference to Exhibit 10.1 on Form 10-Q of Vail Resorts, Inc. for the quarter ended April 30, 2013) (File No. 001-09614).
10.11*	Form of Indemnification Agreement. (Incorporated by reference to Exhibit 10.8 of the report on Form 10-Q of Vail Resorts, Inc. for the quarter ended October 31, 2008) (File No. 001-09614).
10.12	Master Agreement of Lease, dated May 29, 2013, between VR CPC Holdings, Inc. and Talisker Canyons Lease LLC. (Incorporated by reference to Exhibit 10.1 on Form 8-K of Vail Resorts, Inc. filed on May 30, 2013) (File No. 001-09614).
10.13	Guaranty of Vail Resorts, Inc., dated May 29, 2013, in connection with the Master Agreement of Lease between VR CPC Holdings, Inc. and Talisker Canyons Leaseco LLC. (Incorporated by reference to Exhibit 10.2 on Form 8-K of Vail Resorts, Inc. filed on May 30, 2013) (File No. 001-09614).
10.14*	Vail Resorts, Inc. Management Incentive Plan (Incorporated by reference to Exhibit 10.1 on Form 10-Q of Vail Resorts, Inc. for the quarter ended October 31, 2020) (File No. 001-09614).
10.15*	Vail Resorts, Inc. 2015 Omnibus Incentive Plan (Incorporated by reference to Exhibit 10.1 on Form 8-K of Vail Resorts, Inc. filed on December 7, 2015) (File Number 001-09614).
10.16*	Form of Restricted Share Unit Agreement (effective September 23, 2020) (Incorporated by reference to Exhibit 10.17 on Form 10-K of Vail Resorts, Inc. for the year ended July 31, 2020) (File Number 001-09614).
10.17*	Form of Share Appreciation Rights Agreement (effective September 23, 2020) (Incorporated by reference to Exhibit 10.18 on Form 10-K of Vail Resorts, Inc. for the year ended July 31, 2020) (File Number 001-09614).
10.18(a)	Eighth Amended and Restated Credit Agreement, Annex A to that certain Amendment Agreement, dated as of August 15, 2018, among Vail Holdings, Inc., as borrower, Bank of America, N.A., as administrative agent, U.S. Bank National Association and Wells Fargo, National Association, as co-syndication Agents, and the Lenders party thereto (Incorporated by reference to Exhibit 10.1 on Form 10-Q of Vail Resorts, Inc. for the quarter ended October 31, 2018) (File No. 001-09614).
10.18(b)	First Amendment to the Eighth Amended and Restated Credit Agreement, dated as of April 15, 2019, among Vail Holdings, Inc., as borrower, and Bank of America, N.A., as administrative agent, on its own behalf and on behalf of the Lenders party thereto (Incorporated by reference to Exhibit 10.1 on Form 10-Q of Vail Resorts, Inc. for the quarter ended April 30, 2019) (File No. 001-09614).
10.18(c)	Second Amendment to the Eighth Amended and Restated Credit Agreement, dated as of September 23, 2019, among Vail Holdings, Inc., as borrower, and Bank of America, N.A., as administrative agent, on its own behalf and on behalf of the Lenders party thereto. (Incorporated by reference to Exhibit 10.1 on Form 10-Q of Vail Resorts, Inc. for the quarter ended October 31, 2019) (File No. 001-09614).
10.18(d)	Third Amendment to the Eighth Amended and Restated Credit Agreement, dated as of April 28, 2020, among Vail Holdings, Inc., as borrower, and Bank of America, N.A., as administrative agent, on its own behalf and on behalf of the Lenders party thereto (Incorporated by reference to Exhibit 10.1 on Form 10-Q of Vail Resorts, Inc. for the quarter ended April 30, 2020) (File No. 001-09614).
10.18(e)	Fourth Amendment to the Eighth Amended and Restated Credit Agreement, dated as of December 18, 2020, between Vail Holdings, Inc., as borrower, Vail Resorts, Inc. and certain subsidiaries of Vail Resorts, Inc., as guarantors, and Bank of America, N.A., as administrative agent, on its own behalf and on the behalf of the Lenders party thereto. (Incorporated by reference to Exhibit 10.1 on Form 8-K of Vail Resorts, Inc. filed on December 18, 2020) (File No. 001-09614).
10.19(a)	Amended and Restated Credit Agreement and the amendments thereto, dated as of November 12, 2013, among Whistler Mountain Resort Limited Partnership and Blackcomb Skiing Enterprises Limited Partnership, as borrowers, the Guarantors Party thereto, the Financial Institutions named therein, The Toronto-Dominion Bank, as administrative agent, TD Securities, as lead arranger and sole bookrunner, and Royal Bank of Canada, Bank of Montreal, Wells Fargo Bank, N.A., Canadian Branch, and Bank of America, N.A., Canadian Branch, as co-documentation agents (Incorporated by reference to Exhibit 10.3 on Form 10-Q of Vail Resorts, Inc. for the quarter ended October 30, 2016) (File No. 001-09614).
10.19(b)	Third Amending Agreement, dated as of February 10, 2017, among Whistler Mountain Resort Limited Partnership and Blackcomb Skiing Enterprises Limited Partnership, as borrowers, the Guarantors Party thereto, and The Toronto-Dominion Bank, as administrative agent, on its own behalf and on behalf of the Lenders (Incorporated by reference to Exhibit 10.1 on Form 10-Q of Vail Resorts, Inc. for the quarter ended January 31, 2017) (File No. 001-09614).

Posted Exhibit Number	Description
10.19(c)	Fourth Amending Agreement, dated as of November 30, 2018, among Whistler Mountain Resort Limited Partnership and Blackcomb Skiing Enterprises Limited Partnership, as borrowers, the Guarantors Party thereto, and The Toronto-Dominion Bank, as administrative agent, on its own behalf and on behalf of the lenders (Incorporated by reference to Exhibit 10.1 on Form 10-Q of Vail Resorts, Inc. for the quarter ended January 31, 2019) (File No. 001-09614).
10.19(d)	Fifth Amending Agreement, dated as of November 21, 2019, among Whistler Mountain Resort Limited Partnership and Blackcomb Skiing Enterprises Limited Partnership, as borrowers, the Guarantors Party thereto, and The Toronto-Dominion Bank, as administrative agent, on its own behalf and on behalf of the Lenders (Incorporated by reference to Exhibit 10.1 on Form 10-Q of Vail Resorts, Inc. for the quarter ended January 31, 2019) (File No. 001-09614).
10.20	Whistler Mountain Master Development Agreement, dated as of February 23, 2017, between Her Majesty the Queen in Right of the Province of British Columbia and Whistler Mountain Resort Limited Partnership (Incorporated by reference to Exhibit 10.1 on Form 8-K of Vail Resorts, Inc. filed on February 27, 2017) (File No. 001-09614).
10.21	Blackcomb Mountain Master Development Agreement, dated as of February 23, 2017, between Her Majesty the Queen in Right of the Province of British Columbia and Blackcomb Skiing Enterprises Limited Partnership (Incorporated by reference to Exhibit 10.2 on Form 8-K of Vail Resorts, Inc. filed on February 27, 2017) (File No. 001-09614).
21	Subsidiaries of Vail Resorts, Inc.
23	Consent of Independent Registered Public Accounting Firm.
24	Power of Attorney. Included on signature pages hereto.
31.1	Certification of Chief Executive Officer pursuant to Section 302 of the Sarbanes-Oxley Act of 2002.
31.2	Certification of Chief Financial Officer pursuant to Section 302 of the Sarbanes-Oxley Act of 2002.
32	Certifications of Chief Executive Officer and Chief Financial Officer pursuant to 18 U.S.C. Section 1350 as adopted pursuant to Section 906 of the Sarbanes-Oxley Act of 2002.
101.INS	XBRL Instance Document - the instance document does not appear in the interactive data file as its XBRL tags are embedded within the inline XBRL document.
101.SCH	XBRL Schema Document.
101.CAL	XBRL Calculation Linkbase Document.
101.DEF	XBRL Definition Linkbase Document.
101.LAB	XBRL Label Linkbase Document.
101.PRE	XBRL Taxonomy Extension Presentation Linkbase Document.
104	The cover page from this Annual Report on Form 10-K, formatted in inline XBRL.

*Management contracts and compensatory plans and arrangements.

ITEM 16. FORM 10-K SUMMARY.

None.

SIGNATURES

Pursuant to the requirements of Section 13 or 15(d) of the Securities Exchange Act of 1934, the registrant has duly caused this report to be signed on its behalf by the undersigned, thereunto duly authorized.

Date: September 23, 2021

Vail Resorts, Inc.

By:

/s/ Michael Z. Barkin Michael Z. Barkin

> Executive Vice President and Chief Financial Officer (Principal Financial Officer)

Date: September 23, 2021

Vail Resorts, Inc.

By:

/s/ Nathan Gronberg

Vice President, Controller and Chief Accounting Officer (Principal Accounting Officer)

POWER OF ATTORNEY

Each person whose signature appears below hereby constitutes and appoints Michael Z. Barkin or Nathan Gronberg his or her true and lawful attorney-in-fact and agent, with full power of substitution and resubstitution, for him or her and in his or her name, place and stead, in any and all capacities, to sign any or all amendments or supplements to this Form 10-K and to file the same with all exhibits thereto and other documents in connection therewith, with the Securities and Exchange Commission, granting unto said attorney-in-fact and agent full power and authority to do and perform each and every act and thing necessary or appropriate to be done with this Form 10-K and any amendments or supplements hereto, as fully to all intents and purposes as he or she might or could do in person, hereby ratifying and confirming all that said attorney-in-fact and agent, or their substitute or substitutes, may lawfully do or cause to be done by virtue hereof.

Pursuant to the requirements of the Securities Exchange Act of 1934, this report has been signed below by the following persons on behalf of the Registrant and in the capacities indicated on September 23, 2021.

/s/ Robert A. Katz	Chief Executive Officer and Chairman of the Board
Robert A. Katz	(Principal Executive Officer)
/s/ Michael Z. Barkin	Executive Vice President and Chief Financial Officer
Michael Z. Barkin	(Principal Financial Officer)
/s/ Nathan Gronberg	Vice President, Controller and Chief Accounting Officer
Nathan Gronberg	(Principal Accounting Officer)
/s/ Susan L. Decker	
Susan L. Decker	Director
/s/ Nadia Rawlinson	
Nadia Rawlinson	Director
/s/ John T. Redmond	
John T. Redmond	Director
/s/ Michele Romanow	
Michele Romanow	Director
/s/ Hilary A. Schneider	
Hilary A. Schneider	Director
/s/ D. Bruce Sewell	
D. Bruce Sewell	Director
/s/ John F. Sorte	
John F. Sorte	Director
/s/ Peter A. Vaughn	
Peter A. Vaughn	Director

CORPORATE DATA

Board of Directors

Robert A. Katz

Chairperson and Chief Executive Officer; *Executive Chairperson effective November 1, 2021* Vail Resorts, Inc.

Susan L. Decker Chief Executive Officer and Co-Founder, Raftr

Kirsten A. Lynch *Chief Executive Officer and Director effective November 1, 2021* Vail Resorts, Inc.

Nadia Rawlinson Former Chief People Officer, Slack Technologies, Inc.

John T. Redmond President, Allegiant Travel Company

Michele Romanow Co-Founder & President, Clearco

Hilary A. Schneider President and Chief Executive Officer, Shutterfly, Inc.

D. Bruce Sewell Former Senior Vice President, General Counsel & Secretary, Apple Inc.

John F. Sorte Executive Chairman, Morgan Joseph TriArtisan Group Inc.

Peter A. Vaughn Founder and Managing Director, Vaughn Advisory Group, LLC

Senior Executives

Robert A. Katz Chairperson and Chief Executive Officer; *Executive Chairperson effective November 1, 2021*

Kirsten A. Lynch Executive Vice President and Chief Marketing Officer; *Chief Executive Officer effective November 1, 2021*

Timothy M. April Executive Vice President and Chief Information Officer

Michael Z. Barkin Executive Vice President and Chief Financial Officer

Lynanne J. Kunkel Executive Vice President and Chief Human Resources Officer

James C. O'Donnell President – Mountain Division

Bill Rock Executive Vice President, Mountain Operations & Chief Operating Officer, Rockies Region

David T. Shapiro Executive Vice President, General Counsel and Secretary

Greg Sullivan Senior Vice President, Retail/Rental and Hospitality

Corporate Information

Corporate Offices

Vail Resorts, Inc. 390 Interlocken Crescent Broomfield, Colorado 80021 303.404.1800

Stock Exchange Listing

The common shares of Vail Resorts, Inc. are listed and traded on the New York Stock Exchange under the ticker symbol MTN.

Independent Auditors

PricewaterhouseCoopers LLP Denver, Colorado

Transfer Agent and Registrar EO Shareowner Services by

Equiniti St. Paul, Minnesota 800.468.9716

Investor Relations InvestorRelations@vailresorts.com

Websites www.vailresorts.com www.snow.com

