VAILRESORTS®

EXPERIENCE OF A LIFETIME™

NOTICE OF THE 2020 ANNUAL MEETING OF STOCKHOLDERS PROXY STATEMENT 2020 ANNUAL REPORT ON FORM 10-K

TABLE OF CONTENTS

	Page
Proxy Summary	1
Proposal 1. Election of Directors	5
Information with Respect to Nominees	5
Management	11
Security Ownership of Directors and Executive Officers	12
Information as to Certain Stockholders	13
Corporate Governance	14
Corporate Governance Guidelines	14
Board Leadership and Lead Independent Director	14
Meetings of the Board	14
Executive Sessions	14
Director Nominations	15
Determinations Regarding Independence	15
Communications with the Board	15
Code of Ethics and Business Conduct	15
Risk Management	16
Compensation Risk Assessment	16
Committees of the Board	16
The Audit Committee	17
Audit Committee Report	18
The Compensation Committee	19
Compensation Committee Report	20
The Nominating & Governance Committee	21
The Executive Committee	21
Director Compensation	22
Director Compensation for Fiscal 2020	22
Director Cash Compensation	23
Director Equity Compensation	23
Limited Director Perquisites and Personal Benefits	24
Stock Ownership Guidelines for Non-Employee Directors	24
Delinquent Section 16(a) Reports	24
Transactions with Related Persons	24
Related Party Transactions Policy and Procedures	24
Executive Compensation	26
Compensation Discussion and Analysis	26
Recent Developments Affecting Fiscal 2020 and Fiscal 2021 Compensation	26
Executive Summary of our Compensation Program	27
Key Objectives of Our Executive Compensation Program	30
Compensation-Setting Process	30
Flements of Compensation	32

	Page
2020 Compensation Decisions	33
Other Executive Compensation Policies and Practices	36
Summary Compensation Table for Fiscal 2020	38
Grants of Plan-Based Awards in Fiscal 2020	40
Employment Agreements	41
Outstanding Equity Awards at Fiscal 2020 Year-End	42
Option Exercises and Stock Vested in Fiscal 2020	44
Pension Benefits	44
Nonqualified Deferred Compensation for Fiscal 2020	45
Potential Payments Upon Termination or Change-In- Control	46
Securities Authorized for Issuance Under Equity Compensation Plans	48
Pay Ratio Disclosure	49
Proposal 2. Ratification of the Selection of Independent Registered Public Accounting Firm	50
Selection of Independent Registered Public Accounting Firm	50
Fees Billed to Vail Resorts by PricewaterhouseCoopers LLP during Fiscal 2020 and Fiscal 2019	50
Proposal 3. Advisory Vote to Approve Executive Compensation	51
The Annual Meeting and Voting – Questions and Answers	52
Stockholder Proposals for 2021 Annual Meeting	56
Householding of Proxy Materials	56
Other Matters	57

PROXY SUMMARY

This summary contains highlights about our Company and the 2020 Annual Meeting of Stockholders. This summary does not contain all of the information that you should consider in advance of the annual meeting, and we encourage you to read the entire Proxy Statement and our 2020 Annual Report on Form 10-K filed with the SEC on September 24, 2020 (the "Annual Report") carefully before voting. Page references are provided to help you find further information in this Proxy Statement. For information concerning the annual meeting and voting on the proposals discussed in more detail in this Proxy Statement, please see "The Annual Meeting and Voting — Questions and Answers" beginning on page 52.

Corporate Governance Highlights (page 14)

We believe good governance is integral to achieving long-term stockholder value. We are committed to governance policies and practices that serve the interests of the Company and its stockholders. The Board of Directors monitors developments in governance best practices to assure that it continues to meet its commitment to thoughtful and independent representation of stockholder interests. Highlights of our corporate governance include:

- All of our director nominees are independent, except our CEO;
- All of our Audit, Compensation and Nominating & Governance Committee members are independent;
- An independent non-executive lead director;
- Annual election of all directors;
- Majority voting standard and a director resignation policy in uncontested director elections;
- Executive sessions of independent directors held at regularly scheduled Board meetings;
- Meaningful stock ownership guidelines;
- Excellent track record of attendance of all directors at Board and committee meetings in fiscal 2020;
- Anti-hedging policy for all directors and executive officers; and
- Clawback policy applicable to executive officers for both cash and equity-based awards.

Director Nominees (page 5)

The following table provides summary information about each director nominee. Each director stands for election annually. Detailed information about each director nominee's background, skill set and areas of experience can be found beginning on page 5.

				Con	Committee Memberships		hips
Director Nominee	Director Since	Primary Occupation and Experience	Independent	Audit	Comp	N&G	Exec
Susan L. Decker	2015	CEO and Co-Founder of Raftr and Principal of Deck3 Ventures LLC	Yes		Chair	X	
Robert A. Katz	1996	Chairman and CEO of Vail Resorts, Inc.	No				X
Nadia Rawlinson	2019	Chief People Officer of Slack Technologies, Inc.	Yes		X		
John T. Redmond	2008	President of Allegiant Travel Company	Yes	F			
Michele Romanow	2016	Co-Founder and President of Clearbanc	Yes		X		
Hilary A. Schneider	2010	President and CEO of Shutterfly, Inc.	Yes		X		
D. Bruce Sewell•	2013	Former SVP, General Counsel & Secretary of Apple Inc.	Yes	F		Chair	X
John F. Sorte	1993	Executive Chairman of Morgan Joseph TriArtisan Group, Inc.	Yes	Chair F	X	X	X
Peter A. Vaughn	2013	Founder and Managing Director of Vaughn Advisory Group, LLC	Yes	X			
Fiscal 2020 Meetings:				4	5	2	

Audit – Audit Committee

Comp - Compensation Committee

N&G - Nominating & Governance Committee

Exec – Executive Committee

F – Audit Committee Financial Expert

◆ – Lead Independent Director

The Board of Directors held seven meetings during fiscal 2020. Each of the directors attended at least 75% of the meetings held by the Board and Board committees on which he or she served during the fiscal year.

Executive Compensation Highlights (see page 26)

Under our executive compensation program, a significant portion (approximately 75% and 76%, respectively) of the CEO's and other named executive officers' annual target total direct compensation is variable based upon our operating performance and/or our stock price, as shown below:



In addition, for fiscal 2020, we engaged in (or refrained from) certain pay practices with respect to our named executive officer compensation program that we believe align with market best practices:

What We Do:

- ☑ Annual Advisory Vote to Approve Executive Compensation
- ☑ Independent Compensation Committee
- ☑ Significant Portion of Executive Compensation Tied to Performance
- Significant Portion of Executive Compensation Delivered in the Form of Long-Term Equity-Based Incentives
- Market Alignment of Compensation but with Greater Emphasis on At- Risk Compensation
- ☑ Independent Compensation Consultant
- ☑ Clawback Policy
- ☑ Use of Tally Sheets
- ✓ Annual Risk Assessment

What We Don't Do:

- No Excessive Perquisites
- No Tax Gross-Ups on Perquisites, Except for Standard Relocation Benefits
- No Excise Tax Gross-Ups
- No Automatic Salary Increases or Guaranteed Bonuses
- No "Single Trigger" Automatic Payments, Benefits or Equity Vesting Upon a Change in Control
- No Hedging or Pledging
- No Equity Repricing
- No Pension Plans or SERPs

VOTING MATTERS AND BOARD RECOMMENDATION

The following table summarizes the proposals to be considered at the annual meeting and the Board's voting recommendation with respect to each proposal.

Management Proposals	Board Vote Recommendation	Page Reference
Election of the nine directors named in this Proxy Statement, each for a one-year term expiring in 2021	FOR EACH NOMINEE	5
Ratification of PricewaterhouseCoopers LLP as independent registered public accounting firm for fiscal 2021	FOR	50
Advisory vote to approve executive compensation	FOR	51

Election of Directors (Proposal No. 1)

We are asking stockholders to elect each of our nominees for the Board of Directors named in this proxy statement. Our nominees are: Susan L. Decker, Robert A. Katz, Nadia Rawlinson, John T. Redmond, Michele Romanow, Hilary A. Schneider, D. Bruce Sewell, John F. Sorte and Peter A. Vaughn. If elected, each director nominee will serve as a director for a one-year term that expires in 2021.

Ratification of PricewaterhouseCoopers LLP as Independent Auditor (Proposal No. 2)

We are asking stockholders to ratify the appointment of PricewaterhouseCoopers LLP as independent registered public accounting firm for fiscal 2021. The Audit Committee has selected, and the Board of Directors has ratified the selection of, PricewaterhouseCoopers LLP to serve as our independent registered public accounting firm for fiscal 2021. Set forth below is information about its fees in fiscal 2020 and fiscal 2019.

Type of fees	2020	2019
Audit fees	\$ 2,896,000 \$	2,910,500
Audit-related fees		_
Tax fees	178,400	12,000
Other fees	5,100	4,500
Total	\$ 3,079,500 \$	2,927,000

Advisory Vote to Approve Executive Compensation (Proposal No. 3)

We are asking stockholders to cast an advisory, non-binding vote to approve compensation awarded to our named executive officers. The primary objective of our executive compensation program is to emphasize pay-for-performance by incentivizing our executive officers and senior management to drive superior results and generate stockholder value. Additional information regarding our executive compensation may be found elsewhere in this Proxy Statement.

MEETING INFORMATION

Date and time: December 3, 2020, 9:00 a.m. Mountain Time Website: www.virtualshareholdermeeting.com/MTN2020

Record date: October 7, 2020

Voting: Stockholders at the close of business on the record date may vote at the Annual Meeting of Stockholders.

Each share is entitled to one vote on each matter to be voted upon.



390 Interlocken Crescent Broomfield, Colorado 80021

PROXY STATEMENT FOR THE 2020 ANNUAL MEETING OF STOCKHOLDERS

We are providing these proxy materials in connection with the solicitation of proxies by the Board of Directors (the "Board") of Vail Resorts, Inc. (the "Company") to be voted at our annual meeting, which will take place on Thursday, December 3, 2020 at 9:00 a.m., Mountain Time, via live virtual shareholder meeting, and at any adjournment or postponement thereof. As a stockholder, you are invited to attend the annual meeting and are requested to vote on the items of business described in this Proxy Statement.

In accordance with the "notice and access" rules and regulations of the SEC, instead of mailing a printed copy of our proxy materials to each stockholder of record or beneficial owner, we are furnishing proxy materials, which include our Proxy Statement and annual report, to our stockholders over the Internet. Because you received a Notice of Internet Availability of Proxy Materials by mail, you will not receive a printed copy of the proxy materials, unless you have previously made a permanent election to receive these materials in hard copy or unless you request a printed copy as described below. Instead, the Notice of Internet Availability of Proxy Materials will instruct you as to how you may access and review all of the important information contained in the proxy materials. The Notice of Internet Availability of Proxy Materials also instructs you as to how you may submit your proxy. If you received a Notice of Internet Availability of Proxy Materials by mail and would like to receive a printed copy of our proxy materials you should follow the instructions for requesting such materials included in the Notice of Internet Availability of Proxy Materials.

It is anticipated that the Notice of Internet Availability of Proxy Materials will be mailed, and this Proxy Statement will be made available, to stockholders on or about October 21, 2020.

PROPOSAL 1. ELECTION OF DIRECTORS

At the annual meeting, nine directors will be nominated for election to the Board to serve for the next year and until their respective successors are elected and qualified. The nominees are Mmes. Decker, Rawlinson, Romanow and Schneider and Messrs. Katz, Redmond, Sewell, Sorte and Vaughn. Each of the nominees is currently a director of the Company and all nominees were previously elected by stockholders, except for Ms. Rawlinson, who joined the Board on December 5, 2019. Ms. Rawlinson was identified to be a director of the Company by a search firm hired by the Nominating and Governance Committee, and after a thorough review and interview process conducted by such committee, was appointed to be a director of the Company.

The persons named as proxies in the accompanying proxy, who have been designated by the Board, intend to vote, unless otherwise instructed in such proxy, "FOR" the election of Mmes. Decker, Rawlinson, Romanow and Schneider and Messrs. Katz, Redmond, Sewell, Sorte and Vaughn as directors. If any nominee becomes unavailable for election as a result of an unexpected occurrence, your shares will be voted for the election of a substitute nominee, if any, proposed by the Board. Each person nominated for election has agreed to serve if elected. Our Board has no reason to believe that any nominee will be unable to serve. The proxies solicited by this proxy statement may not be voted for more than nine nominees.

INFORMATION WITH RESPECT TO NOMINEES

The Nominating & Governance Committee monitors the mix of skills, knowledge, perspective, leadership, age, experience and diversity among directors in order to assure that the Board has the ability to perform its oversight function effectively. The Nominating & Governance Committee has determined that the Board will be comprised of individuals who meet the highest possible personal and professional standards. Our director nominees should have broad experience in management, policymaking and/or finance, relevant industry knowledge, business creativity and vision. They should also be committed to enhancing stockholder value and should be able to dedicate sufficient time to effectively carry out their duties.

The Nominating & Governance Committee considers many factors when determining the eligibility of candidates for nomination as director. The Nominating & Governance Committee does not have a formal diversity policy; however, in connection with the annual nomination process, the Nominating & Governance Committee considers the diversity of candidates to ensure that the Board is comprised of individuals with a broad range of experiences and backgrounds who can contribute to the Board's

overall effectiveness in carrying out its responsibilities. The Nominating & Governance Committee assesses the effectiveness of its efforts at achieving a diverse Board when it annually evaluates the Board's composition.

The Nominating & Governance Committee considers the following specific characteristics in making its nominations for our Board: independence, wisdom, integrity, understanding and general acceptance of the Company's corporate philosophy, business or professional knowledge and experience that can bear on the Company's and the Board's challenges and deliberations, proven record of accomplishment with excellent organizations, inquiring mind, willingness to speak one's mind, ability to challenge and stimulate management, future orientation, willingness to commit time and energy, diversity and international/global experience.

At the Annual Meeting, director nominees will stand for election for one-year terms, expiring at the 2021 Annual Meeting of Stockholders. The following sets forth the name and age of each director, identifies whether the director is currently a member of the Board, lists all other positions and offices, if any, now held by him or her with the Company, and specifies his or her principal occupation during at least the last five years.

Director Nominee

Business Experience, Other Directorships and Qualifications

SUSAN L. DECKER Age – 57

CEO & Co-Founder of Raftr

Director Since September 2015

Independent

Committees: Compensation (Chair), Nominating & Governance

Current Public Directorships: Berkshire Hathaway, Inc. Costco Wholesale Corporation SurveyMonkey Ms. Decker is CEO and co-founder of Raftr, a college campus social platform which was launched in 2017. In addition, Ms. Decker is the principal of Deck3 Ventures LLC, a privately held consulting and advisory firm, a position she has held since 2009. Ms. Decker currently serves on the boards of directors of Berkshire Hathaway Corporation, Costco Wholesale Corporation, SurveyMonkey and Vox Media. During the 2009-2010 academic year, Ms. Decker served as Entrepreneur-in-Residence at Harvard Business School. Prior to that, from June 2000 to April 2009, she held various executive management positions at Yahoo! Inc., a global Internet brand, including President (June 2007 to April 2009), head of the Advertiser and Publisher Group (December 2006 to June 2007) and Chief Financial Officer (June 2000 to June 2007). Prior to joining Yahoo!, she spent 14 years with Donaldson, Lufkin & Jenrette (DLJ), most recently as Managing Director, global equity research (1998 - 2000), and previously as an equity research analyst, covering publishing and advertising stocks from 1986 to 1998.

- Leadership and Finance experience—former lead director of an international manufacturer of microprocessors and chipsets (Intel); current principal of corporate advisory firm (Deck3); former president and CFO of large public global technology company (Yahoo!); former entrepreneur-in-residence for leading business school (Harvard); former global director of equity research for an investment bank (DLJ)
- Technology and International experience—director of a large, diverse multinational conglomerate (Berkshire); director of a leading global retailer (Costco); former director of an international manufacturer of microprocessors and chipsets company (Intel); leadership positions at large public global technology company (Yahoo!); former director of global equity research for an investment bank (DLJ); director of a cloud-based software as a service (SaaS) company (SurveyMonkey); CEO & co-founder of a digital media product (Raftr)

ROBERT A. KATZ

Age – 53

Chairman of the Board & CEO Vail Resorts, Inc.

Director Since June 1996

Chairman of the Board Since March 2009

Committees: Executive

Business Experience, Other Directorships and Qualifications

Mr. Katz served as Lead Director of the Company from June 2003 until his appointment as Chief Executive Officer in February 2006. Prior to becoming the Chief Executive Officer, Mr. Katz was associated with Apollo Management L.P., a private equity investment firm, since its founding in 1990. Mr. Katz serves on the Wharton Leadership Advisory Board at the University of Pennsylvania. Mr. Katz has previously served on numerous private, public and non-profit boards.

Skills and Qualifications:

- Leadership, Industry and Marketing experience—professional association with Vail Resorts began in 1992 and has been involved with all major strategic decisions for over two decades; CEO since 2006 with unique insight and information regarding the Company's strategy, operations and business and experience with global branding, development and strategy, as well a unique historical perspective into the operations and vision for the Company (Vail Resorts)
- Finance experience—current CEO of large public company (Vail Resorts); former senior partner at large private equity investment firm (Apollo)

Director Nominee

Business Experience, Other Directorships and Qualifications

NADIA RAWLINSON Age – 41

Chief People Officer, Slack Technologies, Inc.

> Director Since December 2019

Independent

Committees: Compensation

In September 2020, Ms. Rawlinson was appointed Chief People Officer of Slack Technologies, Inc., a leading channel-based messaging platform. From June 2016 to September 2020, Ms. Rawlinson was the Chief Human Resources Officer at Live Nation Entertainment (LYN), overseeing HR strategy and development on a global basis for the company's 35,000 full time and seasonal employees. Prior to that, Ms. Rawlinson worked as the Chief Human Resources Officer at Rakuten Americas, part of Japan-based Rakuten Group, one of the largest Internet services companies in the world. Before joining Rakuten Americas, she operated in both HR and business leadership roles holding senior positions at Groupon, American Express, Rent the Runway and Google. Ms. Rawlinson also serves as the chair for two private/non-profit organizations: the CHRO Board Academy, and Stanford University's Alumni Committee on Trustee Nomination (ACTN). Ms. Rawlinson received her Bachelor of Arts from Stanford University and MBA from Harvard Business School.

- Leadership experience— current chief people officer of a large technology company (Slack); former chief human resources officer of a Fortune 500 live music entertainment company (Live Nation); former chief human resources officer of a large international internet services company (Rakuten Americas); leadership positions at various technology and financial services companies (Groupon, Rent the Runway, American Express)
- Industry and Technology experience—former chief human resources officer of a large international internet services company (Rakuten Americas); former vice president of global e-commerce marketplace (Groupon); former director of online & mobile enterprise growth at a global, public financial services company (American Express)

Business Experience, Other Directorships and Qualifications

JOHN T. REDMOND Age – 62

President, Allegiant Travel Company

> Director Since March 2008

Independent

Committees: Audit

Current Public Directorships: Allegiant Travel Company

Mr. Redmond is the President of Allegiant Travel Company effective September 2016 and also serves as a director of Allegiant. Previously, Mr. Redmond was the Managing Director and Chief Executive Officer of Echo Entertainment Group Limited, a leading Australian entertainment and gaming company, from January 2013 to April 2014, and previously served as a non-executive director from March 2012 to January 2013. Mr. Redmond was President and Chief Executive Officer of MGM Grand Resorts, LLC, a collection of resort-casino, residential living and retail developments, and a director of its parent company, MGM Resorts International, from March 2001 to August 2007. He served as Co-Chief Executive Officer and a director of MGM Grand, Inc. from December 1999 to March 2001. Mr. Redmond was President and Chief Operating Officer of Primm Valley Resorts from March 1999 to December 1999 and Senior Vice President of MGM Grand Development, Inc. from August 1996 to February 1999. Prior to 1996, Mr. Redmond was Senior Vice President and Chief Financial Officer of Caesars Palace and Sheraton Desert Inn, having served in various other senior operational and development positions with Caesars World, Inc. Mr. Redmond previously served on the board of directors of Tropicana Las Vegas Hotel and Casino, Inc.

Skills and Qualifications:

- Leadership and Finance experience—former CEO of large public entertainment and gaming company (Echo); former senior officer and director of large public entertainment and gaming company (MGM); president and director of low-cost, high-efficiency, all-jet passenger airline (Allegiant)
- Industry and International experience—president and director of leisure travel company (Allegiant); former CEO of large public entertainment and gaming company (Echo); former senior officer and director of large public entertainment and gaming company (MGM)

Director Nominee

Business Experience, Other Directorships and Qualifications

MICHELE ROMANOW

Age - 35

Co-Founder & President, Clearbanc

> Director Since October 2016

Independent

Committees: Compensation

Current Public Directorships: Freshii, Inc.

Ms. Romanow is the Co-Founder and President of Clearbanc, a tech company changing the way companies raise money by providing fast, affordable growth capital to online brands. Clearbanc has raised \$420 million to date and is headquartered in Toronto, Canada. Previously, Ms. Romanow was the Co-Founder of Snap by Groupon (previously SnapSaves), which was founded in March 2012 and acquired by Groupon, Inc. in June 2014. She served as a senior marketing executive for Groupon from June 2014 until March 2016. In February 2011, Ms. Romanow founded Buytopia.ca, a Canadian ecommerce leader. Prior to that she was Director, Corporate Strategy & Business Improvement for Sears Canada. Ms. Romanow is also one of the venture capitalists on the award winning CBC series Dragons' Den. Ms. Romanow is a director of Freshii Inc., a Canadian fast casual restaurant franchise whose stock is publicly traded on the Toronto Stock Exchange, and League of Innovators, a Canadian charity with a goal of building entrepreneurial acumen for youth. Ms. Romanow was previously a director of Whistler Blackcomb, which was acquired by Vail Resorts in October 2016 and previously a director of SHAD, a registered Canadian charity that empowers exceptional high school students. She holds a Bachelor of Science in Engineering and a Master of Business Administration from Queen's University.

- Leadership experience— co-founder and president of Clearbanc; co-founder of SnapSaves (now Snap by Groupon) and former head of marketing of Snap by Groupon; co-founder and partner of Buytopia.ca; director of Freshii and former director of Whistler Blackcomb
- **Technology** and **Marketing** experience—former senior marketing executive (Groupon); co-founder of three technology companies (Clearbanc, SnapSaves and Buytopia.ca)

Business Experience, Other Directorships and Qualifications

HILARY A. SCHNEIDER Age – 59

President and CEO, Shutterfly, Inc.

> Director Since March 2010

Independent

Committees: Compensation

In January 2020, Ms. Schneider was appointed President and Chief Executive Officer of Shutterfly, Inc., a leading digital retailer and manufacturer of personalized products and services. From January 2018 to November 2019 she served as CEO of Wag!, the country's largest on-demand mobile dog walking and dog care service. Prior to that, Ms. Schneider served as the CEO of LifeLock, Inc., a leading provider of identity theft protection, identity risk assessment and fraud protection services, a position she held since March 2016 until the acquisition of LifeLock by Symantec in February 2017. From September 2012 to February 2016, she served as the President of LifeLock, Inc. From March 2010 to November 2010, Ms. Schneider served as Executive Vice President at Yahoo! Americas. She joined Yahoo! in September 2006 when she led the company's U.S. region, Global Partner Solutions and Local Markets and Commerce divisions. Prior to joining Yahoo!, she held senior leadership roles at Knight Ridder, Inc., from April 2002 to January 2005, including Chief Executive Officer of Knight Ridder Digital before moving to co-manage the company's overall newspaper and online business. From 2000 to 2002, Ms. Schneider served as President and Chief Executive Officer of Red Herring Communications. She also held numerous roles at Times Mirror from 1990 through 2000, including President and Chief Executive Officer of Times Mirror Interactive and General Manager of the Baltimore Sun. Ms. Schneider serves as a senior advisor for TPG Capital and also currently serves on the board of directors of Getty Images, Inc. a visual media company, and Water.org, a non-profit organization. Ms. Schneider was also previously a member of the board of directors of LifeLock, Inc. and SendGrid, Inc.

Skills and Qualifications:

- Leadership experience—president and CEO of leading digital retailer and
 personalized products manufacturer (Shutterfly, Inc.), former CEO of an ondemand dog walking & dog care company (Wag!), former director, president and
 CEO of large public identity and fraud protection company (LifeLock); leadership
 positions at large public global technology company (Yahoo!)
- Industry and Marketing experience—former president and CEO of large public identity and fraud protection company (LifeLock); leadership positions at large public global technology company (Yahoo!); former director of a SaaS-based multi-channel engagement platform (SendGrid); senior advisor to large private equity investment firm (TPG)

Director Nominee

Business Experience, Other Directorships and Qualifications

D. BRUCE SEWELL Age – 62

Former Senior Vice President, General Counsel & Secretary Apple Inc.

> Director Since January 2013

Lead Independent Director Since June 2019

Independent

Committees:
Audit, Executive,
Nominating & Governance
(Chair)

From September 2009 until December 2017, Mr. Sewell was Senior Vice President, General Counsel and Secretary of Apple Inc., overseeing all legal matters for Apple, including corporate governance, intellectual property, litigation and securities compliance, as well as global security operations, privacy and encryption. Prior to joining Apple, Mr. Sewell served as Senior Vice President, General Counsel of Intel Corporation from 2005 to 2009. He also served as Intel's Vice President, General Counsel from 2004 to 2005 and Vice President of Legal and Government Affairs, Deputy General Counsel from 2001 to 2004. Prior to joining Intel in 1995 as a senior attorney, Mr. Sewell was a partner in the law firm of Brown and Bain PC. In April 2018, Mr. Sewell joined the board of Village Enterprise, a charitable organization focusing on training and creating sustainable businesses in Africa. Mr. Sewell serves on the board of directors of C3.ai, a privately held technology company, and Clearbanc, a growth capital technology company. He also serves as President and Director of Friends of Lancaster University in America, a non-profit organization supporting higher education.

- Leadership and Finance experience—prior general counsel of a large international public company (Apple); leadership positions at international manufacturer of microprocessors and chipsets (Intel)
- Technology and International experience—prior general counsel of international public mobile communication, personal computer, software and media devices company (Apple); leadership positions at international manufacturer of microprocessors and chipsets (Intel); leadership position at cloud-based enterprise Platform as a Service (PaaS) for deployment of big data, AI & IoT software applications (C3.ai)

JOHN F. SORTE

Age - 73

Executive Chairman, Morgan Joseph TriArtisan Group Inc.

> Director Since January 1993

Independent

Committees:
Audit (Chair), Compensation,
Nominating & Governance,
Executive

Business Experience, Other Directorships and Qualifications

Mr. Sorte is Executive Chairman of Morgan Joseph TriArtisan Group Inc., a merchant bank engaged in principal investment activities. Prior to co-founding Morgan Joseph in 2001, he was President of New Street Advisors L.P. He previously held various positions at Drexel Burnham Lambert, including Head of the Energy Group, Co-head of Investment Banking and Chief Executive Officer and member of the board of directors. Mr. Sorte started his career as an investment banker at Shearson Hammill. Mr. Sorte also serves on the board of directors of Shorts International Ltd. and previously served on the board of directors of Autotote Corp. and Westpoint Stevens Inc., as well as several private companies and non-profit organizations.

Skills and Qualifications:

- Leadership and Finance experience—executive chairman of merchant bank (Morgan Joseph); former president of private equity firm (New Street); prior leadership positions at global investment bank (Drexel)
- International experience—executive chairman of merchant bank with international operations (Morgan Joseph); prior leadership positions at global investment bank (Drexel)

Director Nominee

PETER A. VAUGHN Age – 56

Founder and Managing Director of Vaughn Advisory Group, LLC

> Director Since June 2013

Independent

Committees: Audit

Business Experience, Other Directorships and Qualifications

Mr. Vaughn is the Founding and Managing Director of the Vaughn Advisory Group, LLC, a privately-held company providing consulting services on global brand strategy, customer experience and marketing. From July 2018 to January 2020, Mr. Vaughn served as Chief Experience Officer of Avenues: The World School, a privately-held, for-profit global network of independent schools headquartered in New York. From January 2013 through November 2014, he was the Senior Vice President of International Consumer Products and Marketing of the American Express Company, providing strategic marketing leadership for the company's consumer card-issuing and network businesses in over 160 countries worldwide, with a focus on product line strategy, benefit sourcing and management, product innovation, brand management, communications and advertising. Previously, he held several senior marketing roles within American Express, including serving as Chief Marketing Officer of Global Network Services from 2011 to January 2013, Senior Vice President of Global Brand Management from 2005 to 2011, Vice President of Marketing for the Travelers Cheque and Prepaid Services Group from 2002 to 2004, Vice President and General Manager of Lending for the Small Business Division in 2001 and Vice President of Acquisition and Advertising for Small Business Services from 1999 to 2001. From 1994 to 1999, he held several positions overseas in the Consumer Services Group of American Express, including Vice President of International Product Development, European Head of Revolving Credit and Lending and Senior Director of European Product Development. Mr. Vaughn joined American Express in 1992, acting as Director of Marketing for the Consumer Financial Services Group.

Skills and Qualifications:

- Leadership and International experience—former senior global marketing positions and senior business leader in multiple business lines at a global, public financial services company (American Express); executive of global school network (Avenues)
- Marketing and Finance experience—principal of privately-held global brand strategy and marketing company (Vaughn Advisory Group); former senior global marketing positions and senior business leader in multiple business lines with operational marketing and profit/loss responsibility at a global, public financial services company (American Express); former senior executive of a global private school network (Avenues)

THE BOARD RECOMMENDS THAT YOU VOTE "FOR" THE ELECTION OF EACH OF THE NOMINEES NAMED ABOVE.

MANAGEMENT

The Company's executive officers, as well as additional information with respect to such persons, are set forth below:

Name	Age	Position
Robert A. Katz	53	Chairman and Chief Executive Officer
Patricia A. Campbell	57	President - Mountain Division
Michael Z. Barkin	42	Executive Vice President and Chief Financial Officer
Kirsten A. Lynch	52	Executive Vice President and Chief Marketing Officer
David T. Shapiro	50	Executive Vice President, General Counsel and Secretary
James C. O'Donnell	50	Executive Vice President, Hospitality, Retail & Real Estate

For biographical information about Mr. Katz, see "Director Nominees" above.

Patricia A. Campbell has served as President - Mountain Division since August 2015. Ms. Campbell previously served as Executive Vice President since October 2013 and served as the Chief Operating Officer of Breckenridge Ski Resort since October 2009. Prior to that, Ms. Campbell was Chief Operating Officer of Keystone Resort from November 2006 to September 2009. Ms. Campbell joined the Company in July 1999 as the Director of Ski School at Breckenridge, and she has more than 25 years of expertise in the ski industry and senior management, holding various roles from her start as a Ski School Instructor at Jackson Hole Mountain Resort in 1985. Ms. Campbell serves as a member of the board of the National Ski Areas Association.

Michael Z. Barkin has served as Executive Vice President and Chief Financial Officer since April 2013. Mr. Barkin previously served as Vice President of Strategy and Development since July 2012. Prior to joining the Company, he was a principal at KRG Capital Partners, a private equity investment firm, where he was a member of the investment team since 2006. At KRG, Mr. Barkin was responsible for managing new acquisitions and had portfolio company oversight across multiple sectors. Prior to KRG, he worked at Bain Capital Partners, a private equity investment firm, and Bain & Company, a strategy and consulting firm. Mr. Barkin currently serves on the board of directors of CLEAR, the secure biometrics identity company, the National Forest Foundation (NFF) and the Museum of Contemporary Art in Denver.

Kirsten A. Lynch has served as Executive Vice President and Chief Marketing Officer since July 2011. Prior to joining the Company, Ms. Lynch was with PepsiCo, Inc., where she was Chief Marketing Officer of the Quaker Foods and Snacks Division from 2009 to 2011, leading the brand marketing, consumer insights and shopper marketing organization. From 2007 to 2009, she was Vice President of Marketing for Kraft Foods Group, Inc.'s Cheese and Dairy Business Unit. Ms. Lynch had worked for Kraft Foods since 1996, holding various marketing positions for the company's product divisions, including Senior Marketing Director of Kraft Mac & Cheese and Family Dinners, as well as Senior Brand Manager and Brand Manager for product lines such as salad dressings, barbecue, DiGiorno Pasta & Sauce and Miracle Whip. Ms. Lynch started her career with Ford Motor Company in marketing and sales. Ms. Lynch is also a member of the board of directors of Stitch Fix, Inc., a publicly traded ecommerce company focused on personalized data-driven fashion.

David T. Shapiro joined Vail Resorts as Executive Vice President, General Counsel and Secretary in July 2015. Prior to joining the Company, Mr. Shapiro served as General Counsel for DaVita Kidney Care, a division of DaVita Inc., and previously served as the company's Chief Compliance Officer and Chief Special Counsel. Before joining DaVita in 2008, Mr. Shapiro practiced law with firms in Connecticut, Philadelphia and Washington, D.C., and he also served as a trial attorney with the United States Department of Justice. Mr. Shapiro currently serves as a member of the board of directors of the Denver Metro Chamber of Commerce, and board of trustees for Colorado Academy. He has previously served on other private and nonprofit boards, including the Children's Hospital Colorado and the Denver Public School Foundation.

James C. O'Donnell was appointed Executive Vice President - Hospitality, Retail & Real Estate in December 2016, having previously served as Senior Vice President of Lodging and Real Estate, Chief Operating Officer of Vail Resorts Hospitality and as the Hospitality division's Chief Financial Officer. Mr. O'Donnell has held numerous positions in the Company since he joined in 2002, including Corporate Director of Finance, Regional Director of Operations and Vice President of Strategic Development. Prior to 2002, Mr. O'Donnell specialized in the hospitality and real estate industries as an Assurance and Business Advisory Services Manager at Arthur Andersen.

SECURITY OWNERSHIP OF DIRECTORS AND EXECUTIVE OFFICERS

Set forth in the following table is the beneficial ownership of common stock at the close of business on October 7, 2020 for all directors, nominees, named executive officers and all directors and named executive officers as a group as of such date.

	Common Stock Beneficially Owned		
Name of Beneficial Owner	Shares	Percent of Class ⁽¹⁾	
Susan L. Decker	4,931	*	
Nadia Rawlinson	<u>—</u>	*	
John T. Redmond	18,950	*	
Michele Romanow	3,708	*	
Hilary A. Schneider	19,772	*	
D. Bruce Sewell	17,251	*	
John F. Sorte	44,990	*	
Peter A. Vaughn	8,025	*	
Robert A. Katz	593,935(2)	1.5%	
Michael Z. Barkin	29,347(3)	*	
Patricia A. Campbell	39,728(4)	*	
Kirsten A. Lynch	41,047(5)	*	
David T. Shapiro	7,374(6)	*	
Directors and named executive officers as a group (13 persons)	829,058(7)	2.1%	

^{*} Less than 1.0%.

(1) Applicable percentages are based on 40,249,124 shares outstanding on October 7, 2020, adjusted as required by rules promulgated by the SEC. Unless indicated by footnote, the address for each listed director and executive officer is c/o Vail Resorts, Inc., 390 Interlocken Crescent, Broomfield, Colorado 80021. Beneficial ownership is determined in accordance with the rules of the SEC and generally includes voting or investment power with respect to securities. Except as indicated by footnote, the person named in the table has sole voting and investment power with respect to all shares of common stock beneficially owned by them.

The number of shares of common stock outstanding used in calculating the percentage for each listed person includes the restricted share units, or RSUs, and common stock underlying share appreciation rights, or SARs, held by that person that are currently exercisable or are exercisable within 60 days of October 7, 2020, but excludes RSUs and our common stock underlying SARs held by any other person.

- (2) Includes 331,411 shares of common stock underlying 571,201 SARs (assuming a fair market value of \$233.42, the closing price of our common stock on October 7, 2020).
- (3) Includes 11,791 shares of common stock underlying 41,288 SARs (assuming a fair market value of \$233.42, the closing price of our common stock on October 7, 2020).
- (4) Includes 22,909 shares of common stock underlying 56,184 SARs (assuming a fair market value of \$233.42, the closing price of our common stock on October 7, 2020).
- (5) Includes 21,454 shares of common stock underlying 54,517 SARs (assuming a fair market value of \$233.42, the closing price of our common stock on October 7, 2020).
- (6) Includes 4,655 shares of common stock underlying 18,923 SARs (assuming a fair market value of \$233.42, the closing price of our common stock on October 7, 2020).
- (7) Includes 392,220 shares of common stock underlying 742,113 SARs (assuming a fair market value of \$233.42, the closing price of our common stock on October 7, 2020).

INFORMATION AS TO CERTAIN STOCKHOLDERS

Set forth below is certain information with respect to the only persons known to the Company to be the beneficial owners of more than five percent of the Company's voting securities at the close of business on October 7, 2020.

	Common Stock Beneficially Owned		
Name of Beneficial Owner	Shares	Percent of Class (1)	
Ronald Baron/Baron Capital Management, Inc. (2)	4,552,194	11.3%	
T. Rowe Price Associates, Inc. (3)	3,870,140	9.6%	
The Vanguard Group, Inc. (4)	3,812,344	9.5%	
BlackRock Inc. (5)	2,580,740	6.4%	

⁽¹⁾ Applicable percentages are based on 40,249,124 shares outstanding on October 7, 2020.

⁽²⁾ As reported by Baron Capital Group, Inc. ("BCG"), BAMCO Inc. ("BAMCO"), Baron Capital Management Inc. ("BCM"), Baron Growth Fund ("BGF") and Ronald Baron and on a joint Schedule 13G/A filed with the SEC on February 14, 2020. BAMCO and BCM are subsidiaries of BCG. BGF is an advisory client of BAMCO. Ronald Baron owns a controlling interest in BCG. The address for the holders is 767 Fifth Avenue, 49th Floor, New York, NY 10153.

⁽³⁾ As reported by T. Rowe Price Associates, Inc. and T. Rowe Price New Horizons Fund, Inc., on a joint Schedule 13G/A filed with the SEC on May 11, 2020. The address for the holder is 100 East Pratt Street, Baltimore, MD 21202.

⁽⁴⁾ As reported by The Vanguard Group Inc. ("TVG") on a Schedule 13G/A filed with the SEC on February 10, 2020. Vanguard Fiduciary Trust Co., a wholly-owned subsidiary of TVG, is the beneficial owner of 17,728 shares of the Company's common stock as a result of its serving as investment manager of collective trust accounts. Vanguard Investments Australia, Ltd., a wholly-owned subsidiary of TVG, is the beneficial owner of 34,826 shares of the Company's common stock as a result of its serving as an investment manager of Australian investment offerings. The address for the holder is 100 Vanguard Blvd, Malvern, PA 19355.

⁽⁵⁾ As reported by BlackRock Inc. on Schedule 13G/A filed with the SEC on February 5, 2020. The address for the holder is 55 East 52nd Street, New York, NY 10055.

CORPORATE GOVERNANCE

CORPORATE GOVERNANCE GUIDELINES

The Board acts as the ultimate decision-making body of the Company, except for those matters reserved to or shared with the Company's stockholders. The Board selects, advises and oversees our management, who are responsible for the day-to-day operations and administration of the Company. The Board has adopted Corporate Governance Guidelines which, along with the charters of each of the committees of the Board and the Company's Code of Ethics and Business Conduct, which we refer to as the Code of Ethics, provide the framework for the governance of the Company. A complete copy of the Company's Corporate Governance Guidelines, the charters of the Board committees and the Code of Ethics for directors, officers and employees may be found in the "Governance" section of the Company's website at *investors.vailresorts.com*. Copies of these materials are also available in print, without charge upon written request to: Secretary, Vail Resorts, Inc., 390 Interlocken Crescent, Broomfield, Colorado 80021.

BOARD LEADERSHIP AND LEAD INDEPENDENT DIRECTOR

Currently, the positions of Chairman of the Board and Chief Executive Officer of the Company are held by the same person, Mr. Katz. When the Chairman of the Board is a non-independent director, the independent directors elect an independent director to serve in a lead capacity. Mr. Katz serves as Chairman of the Board and Mr. Sewell serves as our Lead Independent Director, or Lead Director. The Board has adopted a Charter of the Lead Independent Director (attached as *Appendix A* to the Corporate Governance Guidelines), which is available in the "Governance" section of the Company's website under "Governance Documents" at *investors.vailresorts.com*. The Lead Director coordinates the activities of the other non-management directors and performs such other duties and responsibilities as the Board may determine.

The specific duties of the Lead Director include:

- presiding over meetings of the Board at which the Chairman is not present, including executive sessions of independent directors;
- having the authority to call meetings of the independent directors;
- serving as the presiding director for purposes of all rights and duties assigned to the presiding director under the Company's Bylaws, including the right to call special meetings of the Board;
- serving as principal liaison on Board-wide issues between the independent directors and the Chairman;
- reviewing information sent to the Board and communicating with management if there needs to be additional materials or analyses provided to directors;
- approving meeting agendas and meeting schedules for the Board, to assure that there is sufficient time for discussion of all agenda items;
- serving as the point of contact for communications from stockholders or other interested parties directed to the Lead Director or the non-management directors or Board as a group;
- ensuring that he is available for consultation and direct communication, if requested by major stockholders; and
- serving on the Executive Committee of the Board.

The Board believes that a single leader serving as Chairman and Chief Executive Officer, together with an experienced and engaged Lead Director, is the most appropriate leadership structure for the Board at this time. The Board believes that this approach is best because the Chief Executive Officer is the individual with primary responsibility for implementing the Company's strategy as approved by the Board and directing the work of other executive officers. This structure results in a single leader being directly accountable to the Board and, through the Board, to stockholders, and enables the Chief Executive Officer to act as the key link between the Board and other members of management.

MEETINGS OF THE BOARD

The Board held a total of seven meetings during fiscal 2020. Each director attended at least 75% of the aggregate of all meetings of the Board and the standing committees of the Board on which he or she served. In accordance with our Corporate Governance Guidelines, directors are invited and encouraged to attend our annual meeting of stockholders. All of our then-serving directors attended our 2019 annual meeting of stockholders.

EXECUTIVE SESSIONS

The non-management directors' practice is to meet in executive session following the conclusion of each regularly scheduled quarterly Board meeting to discuss such matters as they deem appropriate and, at least once a year, to review the Compensation

Committee's annual review of the Chief Executive Officer. These executive sessions are chaired by the Lead Director. Interested parties, including our stockholders, may communicate with the Lead Director and the non-management directors by following the procedures under the heading "Communications with the Board" below.

DIRECTOR NOMINATIONS

The Nominating & Governance Committee considers and recommends candidates for election to the Board. The Nominating & Governance Committee also considers candidates for election to the Board, if any, that are submitted by stockholders. Each member of the Nominating & Governance Committee participates in the review and discussion of director candidates. In addition, members of the Board who are not on the Nominating & Governance Committee may meet with and evaluate the suitability of candidates. In making its selections of candidates to recommend for election, the Nominating & Governance Committee seeks persons who have achieved prominence in their field and who possess significant experience in areas of importance to the Company. The minimum qualifications that the Nominating & Governance Committee believes must be met for a candidate to be nominated include independence, wisdom, integrity, understanding and general acceptance of the Company's corporate philosophy, business or professional knowledge and experience that can bear on the Company's and the Board's challenges and deliberations, proven record of accomplishment with excellent organizations, inquiring mind, willingness to speak one's mind, ability to challenge and stimulate management, future orientation, willingness to commit time and energy, diversity and international/global experience. In general, directors are expected to retire from the Board at the conclusion of the term in which they reach age 72, unless otherwise recommended for nomination by the Nominating & Governance Committee, which the Nominating & Governance Committee determined to do with respect to Mr. Sorte, who has attained the age of 73, particularly in light of his knowledge of and experience with the Company as well as his financial acumen.

Stockholders who wish to submit candidates for consideration by the Nominating & Governance Committee for election at an annual or special meeting of stockholders should submit the candidate's name and qualifications, including the candidate's consent to serve as a director of the Company if nominated by the Committee and so elected, by mail to: Secretary, Vail Resorts, Inc., 390 Interlocken Crescent, Broomfield, Colorado 80021. The Nominating & Governance Committee applies the same standards in considering candidates submitted by stockholders as it does in evaluating candidates submitted by members of the Board. The Nominating & Governance Committee recommended the nominees for election at this year's annual meeting, all of whom are currently serving as directors.

DETERMINATIONS REGARDING INDEPENDENCE

Under the Company's Corporate Governance Guidelines, a majority of the Board must be comprised of directors who are independent, as determined based on the independence standards of the NYSE's Listed Company Manual. In accordance with our Corporate Governance Guidelines and the NYSE's listing standards, the Board has adopted categorical standards of director independence to assist it in making determinations of independence of Board members. These categorical standards of director independence are available in the "Governance" section of the Company's website under "Governance Documents" at *investors.vailresorts.com*. The Board has affirmatively determined that each of the nominees, other than Mr. Katz, is "independent" under the NYSE's listing standards and the categorical standards of director independence adopted by the Board.

COMMUNICATIONS WITH THE BOARD

The Board has adopted a formal process by which interested parties, including our stockholders, may communicate with the Board, the Lead Director or the non-management directors as a group. This information is available in the "Governance" section of the Company's website under "Governance Documents" at *investors.vailresorts.com*. Information on our website does not constitute part of this document.

CODE OF ETHICS AND BUSINESS CONDUCT

The Company has adopted a Code of Ethics that applies to all directors, officers and employees, including its chief executive officer, chief financial officer, chief accounting officer and controller, or persons performing similar functions. We make the Code of Ethics available to all directors, officers and employees and convey our expectation that every director, officer and employee read and understand the Code of Ethics and its application to the performance of each such person's business responsibilities. To assist in identifying such proposed transactions as they may arise, our Code of Ethics uses a principles-based guideline to alert directors, officers and employees to potential conflicts of interest. Under the Code of Ethics, a conflict of interest occurs when an individual's personal, social, financial or political interests conflict with his or her loyalty to the Company. Our policy under the Code of Ethics provides that even the appearance of a conflict of interest where none actually exists can be damaging and should be avoided. If any person believes a conflict of interest is present in a personal activity, financial transaction or business dealing involving the Company, then that person is instructed under the Code of Ethics to report such belief to an appropriate individual or department as identified in the Code of Ethics.

The Code of Ethics is available in the "Governance" section of the Company's website under "Governance Documents" at *investors.vailresorts.com*, or in print, without charge, to any stockholder who sends a request to: Secretary, Vail Resorts, Inc., 390 Interlocken Crescent, Broomfield, Colorado 80021. In the event the Company amends or waives any of the provisions of the Code of Ethics applicable to our chief executive officer, chief financial officer or chief accounting officer and controller that relates to any element of the definition of "code of ethics" enumerated in Item 406(b) of Regulation S-K under the Securities Exchange Act of 1934, as amended, (the "Exchange Act"), the Company intends to disclose these actions on its website. Information on our website does not constitute part of this document.

RISK MANAGEMENT

The Board believes that oversight of the Company's overall risk management program is the responsibility of the entire Board and views risk management as an important part of the Company's overall strategic planning process. The Board has delegated the regular oversight of the elements of the risk management program to the Audit Committee, and the Board receives periodic updates on individual areas of risk from the Audit Committee or members of senior management, as appropriate. The Board also periodically schedules a risk management agenda item for regular Board meetings, during which the Audit Committee or members of senior management reports to and informs the Board of its risk management oversight activities. Senior management reports directly to the Audit Committee at each scheduled Audit Committee meeting and additionally as needed on the status of the Company's risk management program. Specifically, cybersecurity has been identified as a critical part of risk management at the Company. The Company has a dedicated team who is responsible for leading enterprise-wide information security strategy, policy, standards, architecture, and processes. Cybersecurity oversight consists of the Audit Committee receiving quarterly updates from the Chief Information Officer regarding major cyber risks areas and recommended actions to address those risks.

The Audit Committee has established an internal audit function to provide management and the Board with ongoing assessments of the Company's risk management processes and systems of internal control. In addition, as part of its responsibilities, the Audit Committee inquires of management and our independent auditors about the Company's processes for identifying and assessing such risks and exposures and the steps management has taken to minimize such risks and exposures to the Company. The Audit Committee also reviews the Company's guidelines and policies that govern the processes for identifying and assessing significant risks or exposures and for formulating and implementing steps to minimize such risks and exposures to the Company.

SUSTAINABILITY EFFORTS

The Company's resorts operate in some of the world's greatest natural environments, and accordingly environmental stewardship is a core philosophy for the Company. In 2017, the Company launched its Commitment to Zero, a pledge to have a zero net operating footprint by 2030. This commitment includes achieving (i) zero net emissions by finding operational energy efficiencies, investing in renewable energy and investing in offsets and other emissions reduction projects, (ii) zero waste to landfills by diverting 100 percent of waste from the Company's operations and (iii) zero net operating impact to forests and habitat by restoring an acre of forest for every acre displaced by the Company's operations. Performance against these objectives and targets is routinely monitored, and details on the Company's performance against these goals can be found in our EpicPromise Progress Report at *epicpromise.com/environment/commitment-to-zero/*. Information on this website does not constitute part of this document.

COMPENSATION RISK ASSESSMENT

The Compensation Committee, with the assistance of our independent compensation consultant, reviewed the material compensation policies and practices for all employees, including executive officers. The Compensation Committee considered whether the compensation program encouraged excessive risk taking by employees at the expense of long-term Company value. Based upon its assessment, the Compensation Committee believes that the Company's compensation program, which includes a mix of annual and long-term incentives, cash and equity awards and retention incentives, does not present risks that are reasonably likely to have a material adverse effect on the Company.

COMMITTEES OF THE BOARD

The Board has a standing Audit Committee, Compensation Committee, Executive Committee and Nominating & Governance Committee. The charters for each of these committees, which have been approved by the Board, are available in the "Governance" section of the Company's website under "Committee Charters" at *investors.vailresorts.com*, or in print, without charge, to any stockholder who sends a request to: Secretary, Vail Resorts, Inc., 390 Interlocken Crescent, Broomfield, Colorado 80021. Below is a description of each committee of the Board. Each of the committees has authority to engage legal counsel or other experts or consultants, as it deems appropriate to carry out its responsibilities. Information on our website does not constitute part of this document.

The Audit Committee

The Audit Committee is primarily concerned with the effectiveness of the Company's independent registered public accounting firm, accounting policies and practices, financial reporting and internal controls. The Audit Committee acts pursuant to its charter, and is authorized and directed, among other things, to: (1) appoint, retain, compensate, evaluate and terminate, as appropriate, the Company's independent registered public accounting firm; (2) approve all audit engagement fees and terms, as well as all permissible non-audit service engagements with the independent registered public accounting firm; (3) discuss with management and the independent registered public accounting firm and meet to review the Company's annual audited financial statements and quarterly financial statements, including reviewing the Company's disclosures under "Management's Discussion and Analysis of Financial Condition and Results of Operations" in the Company's annual and quarterly reports filed with the SEC; (4) review reports by the independent registered public accounting firm describing its internal quality control procedures and all relationships between the Company, or individuals in financial reporting oversight roles at the Company, and the independent registered public accounting firm; (5) establish procedures, as required under applicable law, for the receipt, retention and treatment of complaints received by the Company regarding accounting, internal accounting controls or auditing matters and the confidential and anonymous submission by employees of concerns regarding questionable accounting or auditing matters; (6) monitor the rotation of partners of the independent auditors on the Company's audit engagement team as required by law; (7) review and approve or reject transactions between the Company and any related persons in accordance with the Company's Related Party Transactions Policy; (8) confer with management and the independent auditors regarding the effectiveness of internal control over financial reporting; (9) oversee management's efforts to monitor compliance with the Company's programs and policies designed to ensure adherence to applicable laws and regulations and the Company's Code of Ethics; (10) annually prepare a report as required by the SEC to be included in the Company's annual proxy statement; and (11) discuss policies with respect to risk assessment and risk management.

The members of the Audit Committee are Mr. Sorte, Chair, and Messrs. Redmond, Sewell and Vaughn. The Board has determined that each of Messrs. Redmond, Sorte, and Sewell qualify as an "audit committee financial expert" as defined in the SEC's rules and regulations adopted pursuant to the Exchange Act, and that all of the members of the Audit Committee are "independent" as defined by the NYSE's listing standards and the rules of the SEC applicable to audit committee members. The Audit Committee held four meetings during fiscal 2020.

AUDIT COMMITTEE REPORT

Management is responsible for the Company's accounting practices, internal control over financial reporting, the financial reporting process and preparation of the consolidated financial statements. The Company's independent registered public accounting firm is responsible for performing an independent audit of the Company's consolidated financial statements in accordance with the standards of the Public Company Accounting Oversight Board, or the PCAOB. The Audit Committee's responsibility is to monitor and oversee these processes.

In this context, the Audit Committee has met and held discussions with management and the Company's independent registered public accounting firm. Management represented to the Audit Committee that the Company's consolidated financial statements for the fiscal year ended July 31, 2020 were prepared in accordance with generally accepted accounting principles. The Audit Committee reviewed and discussed the consolidated financial statements with management and the Company's independent registered public accounting firm, including a discussion of the quality of the accounting principles, the reasonableness of significant judgments, the clarity of disclosures in the financial statements and management's assessment of the effectiveness of the Company's internal control over financial reporting. The Audit Committee further discussed with the Company's independent registered public accounting firm the matters required to be discussed under the rules adopted by the PCAOB, as well as the Company's independent registered public accounting firm's opinion on the effectiveness of the Company's internal control over financial reporting.

The Company's independent registered public accounting firm also provided to the Audit Committee the written disclosures and letter required by applicable requirements of the PCAOB regarding the independent accountants' communications with the Audit Committee concerning independence, and the Audit Committee discussed with the Company's independent registered public accounting firm, and were satisfied with, that firm's independence from the Company and its management. The Audit Committee has also considered whether the Company's independent registered public accounting firm's provision of non-audit services to the Company is compatible with the auditors' independence.

The Audit Committee discussed with the Company's internal auditor and independent registered public accounting firm the overall scope and plans for their respective audits. The Audit Committee meets with the Company's independent registered public accounting firm, with and without management present, to discuss the results of their examination, their evaluation of the Company's internal control over financial reporting and the overall quality of the Company's financial reporting. In addition, the Audit Committee meets with the internal auditor, with and without management present, to discuss the results of their examination and evaluation of the Company's internal control over financial reporting. The Audit Committee has also reviewed and discussed Company policies with respect to risk assessment and risk management.

Based upon the Audit Committee's discussion with management and the Company's independent registered public accounting firm referred to above, the Audit Committee recommended to the Board that the Company's audited financial statements as of and for the fiscal year ended July 31, 2020 be included in the Company's Annual Report on Form 10-K for the fiscal year ended July 31, 2020 for filing with the SEC.

Audit Committee John F. Sorte, Chair John T. Redmond D. Bruce Sewell Peter A. Vaughn

The Compensation Committee

The Compensation Committee acts pursuant to its charter and is authorized and directed, among other things, to: (1) review and approve corporate goals and objectives relevant to the Chief Executive Officer's compensation, evaluate the Chief Executive Officer's performance in light of those goals and objectives (including the Chief Executive Officer's performance in fostering a culture of ethics and integrity), and, either as a committee or together with the other independent directors (as directed by the Board), determine and approve the Chief Executive Officer's compensation level based on this evaluation; (2) review the performance of, make recommendations (where appropriate) with respect to, and approve the total compensation for the executive officers of the Company other than the CEO, including any amendments to such executive's employment agreement, any proposed severance arrangements or change in control and similar agreements/provisions, and any amendments, supplements or waivers to the foregoing agreements; (3) oversee the Company's overall compensation structure, policies and programs for executive officers and employees, including assessing the incentives and risks arising from or related to the Company's compensation programs and plans, and assessing whether the incentives and risks are appropriate; (4) review and approve the Company's incentive compensation and equity-based plans and approve changes to such plans, in each case subject, where appropriate, to stockholder or Board approval, and review and approve issuances of equity securities to employees of the Company; (5) review and recommend to the Board annual retainer and meeting fees for non-employee members of the Board and committees of the Board, fix the terms and awards of stock compensation for such members of the Board and determine the terms, if any, upon which such fees may be deferred; (6) produce a compensation committee report on executive officer compensation as required by the SEC, after the committee reviews and discusses with management the Company's Compensation Discussion and Analysis, or "CD&A," and consider whether to recommend that it be included in the Company's proxy statement or Annual Report; and (7) consider and recommend to the Board the frequency of the Company's advisory vote on executive compensation.

The members of the Compensation Committee are Ms. Decker, Chair, Mmes. Rawlinson, Romanow and Schneider and Mr. Sorte. The Board has determined that all members of the Compensation Committee are "independent" as defined by the NYSE's listing standards. In addition, the Compensation Committee consists of "non-employee directors," within the meaning of Rule 16b-3 promulgated under the Exchange Act and "outside directors," within the meaning of regulations promulgated under Section 162(m) of the Internal Revenue Code of 1986, as amended, or the Internal Revenue Code. The Compensation Committee held five meetings during fiscal 2020.

Compensation Committee Processes and Procedures

The Compensation Committee meets as often as necessary to carry out its responsibilities. The agenda for each meeting is usually developed by the Chair of the Compensation Committee, in consultation with the Chief Executive Officer. The Chief Executive Officer does not participate in and is not present during any deliberations or determinations of the Compensation Committee regarding his compensation or individual performance objectives. The charter of the Compensation Committee grants the Compensation Committee sole authority, at the expense of the Company, to retain or to obtain advice from a compensation consultant, legal counsel or other adviser to assist in the execution of the Compensation Committee's responsibilities. The Compensation Committee is directly responsible for the appointment, compensation and oversight of the work of any consultant or adviser retained and has authority to approve the fees and other retention terms. The Compensation Committee expects that it will seek advice from independent compensation consultants as it deems necessary on a periodic basis, but not necessarily annually, in order to determine that the Company's compensation programs remain appropriate and consistent with industry practices. Prior to the retention of any compensation consultant, legal counsel or any other external adviser, the Compensation Committee will assess the independence of such adviser from management, taking into consideration all factors relevant to such adviser's independence, including factors specified in the NYSE listing standards.

During fiscal 2020, the Compensation Committee engaged Aon plc., a multinational, multi-services insurance and consulting firm, which we refer to as Aon, as its independent compensation consultant. Aon was retained by the Compensation Committee to review the Company's executive compensation programs, including an analysis relating to the compensation of our Chief Executive Officer and the Company's performance and a risk assessment of our compensation programs.

In fiscal 2020, Aon was paid \$94,634 for these executive compensation consulting services provided to the Compensation Committee. During fiscal 2020, Aon and its affiliates provided general health and benefits consulting, actuarial consulting services and other human resource related services to the Company. The decision to engage Aon and its affiliates for these additional services was made by management as part of the Company's existing relationship with Aon concerning these services, and was not approved, or required to be approved, by the Compensation Committee or the Board. Fees for the foregoing additional services in fiscal 2020 were \$82,000. The individuals at Aon that advise the Compensation Committee on executive compensation matters have no involvement in the other services provided to the Company by Aon and its affiliates, and the individuals at Aon advising the Compensation Committee report directly to, and are overseen by, the Compensation Committee. These individuals have no other relationship with the Company or management. The Compensation Committee has assessed the independence of Aon as

required by the NYSE listing standards. The Compensation Committee reviewed its relationship with Aon and considered all relevant factors, and concluded that there are no conflicts of interest raised by the work performed by Aon and its affiliates.

Under its charter, the Compensation Committee may form, and delegate authority to, subcommittees, as appropriate, and the Chief Executive Officer has been granted authority to grant certain equity based awards for hiring incentive grants, correction grants or to promoted non-executive employees. The purpose of this delegation of authority is to enhance the flexibility of equity administration within the Company and to facilitate the timely grant of equity awards to new or recently promoted non-executive employees within specified limits approved by the Compensation Committee. The Chief Executive Officer's authority to make new hire incentive grants is limited by the restrictions established by the Compensation Committee.

Historically, the Compensation Committee has made adjustments to annual compensation, determined annual cash and equity awards, and established new performance objectives at one or more meetings held during the first quarter of the fiscal year. However, the Compensation Committee also considers matters related to individual compensation, such as compensation for new executive hires, at various times as needed throughout the year. Generally, the Compensation Committee's process comprises two related elements: the determination of compensation levels and the establishment of performance objectives for the fiscal year. For executives other than the Chief Executive Officer, the Compensation Committee solicits and considers evaluations and recommendations submitted to the committee by the Chief Executive Officer. The Compensation Committee makes all final determinations regarding these awards, and none of our executive officers, including the Chief Executive Officer, are involved in the determination of their own compensation. In the case of the Chief Executive Officer, the evaluation of his performance is conducted by the Compensation Committee, which determines any adjustments to his compensation as well as awards to be granted. The non-management directors' practice is to meet in executive session following the Board meeting in September of each year to review and ratify the Compensation Committee's annual review of the Chief Executive Officer. For all executives and directors, as part of its deliberations, the Compensation Committee may review and consider, as appropriate, materials such as financial reports and projections, operational data, tax and accounting information, tally sheets that set forth the total compensation that may become payable to executives in various hypothetical scenarios, executive and director stock ownership information, company stock performance data, analyses of historical executive compensation levels and current Company-wide compensation levels, and recommendations of the Compensation Committee's compensation consultant, including analyses of executive and director compensation paid at other companies identified by the consultant.

The specific determinations of the Compensation Committee with respect to executive compensation for fiscal 2020 are described in greater detail in the Compensation Discussion & Analysis section of this proxy statement, as well as the narrative disclosure that accompanies the Summary Compensation Table and related tables in the Executive Compensation section of this proxy statement.

Compensation Committee Interlocks and Insider Participation

During fiscal 2020, no Compensation Committee interlocks existed between the Company and any other entity, meaning none of our executive officers currently serves, or has served during the last completed fiscal year, on the compensation committee or board of directors of any other entity that has one or more executive officers serving as a member of our Board or Compensation Committee. No member of our Compensation Committee has ever been an executive officer or employee of the Company.

COMPENSATION COMMITTEE REPORT

The Compensation Committee has reviewed and discussed with management the Compensation Discussion and Analysis contained in this Proxy Statement. Based upon this review and discussion, the Compensation Committee has recommended to the Board that the Compensation Discussion and Analysis be included in this Proxy Statement and incorporated into our Annual Report on Form 10-K for the fiscal year ended July 31, 2020.

Compensation Committee Susan L. Decker, Chair Nadia Rawlinson Michele Romanow Hilary A. Schneider John F. Sorte

The Nominating & Governance Committee

The Nominating & Governance Committee acts pursuant to its charter and is authorized and directed to: (1) review the overall composition of the Board; (2) actively seek individuals qualified to become Board members for recommendation to the Board; (3) identify and recommend to the Board director nominees for the next annual meeting of stockholders and members of the Board to serve on the various committees of the Board; (4) oversee the evaluation of the performance of the Board and oversee the annual self-evaluation process of the Board and each committee; (5) review and reassess the adequacy of the Corporate Governance Guidelines of the Company and recommend any proposed changes to the Board for approval; (6) review and present to the Board individual director candidates recommended for the committee's consideration by stockholders and stockholder nominations for director that are made in writing to the Secretary of the Company in compliance with the Company's Bylaws; and (7) review and present to the Board stockholder proposals. The Nominating & Governance Committee also has the authority to retain and terminate any search firm to be used to identify candidates and to approve the search firm's fees and other retention terms.

The members of the Nominating & Governance Committee are Mr. Sewell, Chair, Ms. Decker and Mr. Sorte. The Board has determined that all members of the Nominating & Governance Committee are "independent" as defined by the NYSE's listing standards. The Nominating & Governance Committee held two meetings during fiscal 2020.

The Executive Committee

The Executive Committee has all powers and rights necessary to exercise the full authority of the Board during the intervals between meetings of the Board in the management of the business and affairs of the Company, subject to certain limitations set forth in the charter of the Executive Committee. The members of the Executive Committee are Messrs. Katz, Sewell and Sorte. The Executive Committee held numerous discussions, but no formal meetings during fiscal 2020.

DIRECTOR COMPENSATION

DIRECTOR COMPENSATION FOR FISCAL 2020

The following table provides information concerning the compensation of our non-employee directors in fiscal 2020:

Name ⁽¹⁾	Fees Earned or Paid in Cash (\$) ⁽²⁾	Stock Awards (\$) ⁽³⁾	All Other Compensation (\$) ⁽⁴⁾	Total (\$)
Susan L. Decker ⁽⁵⁾	70,000	207,635	_	277,635
Roland Hernandez ⁽⁶⁾	30,896		_	30,896
Nadia Rawlinson ⁽⁷⁾	24,995	167,895	_	192,890
John T. Redmond ⁽⁸⁾	60,000	207,635	12,510	280,145
Michele Romanow ⁽⁹⁾	61,246	207,635	_	268,881
Hilary A. Schneider ⁽¹⁰⁾	56,667	207,635		264,302
D. Bruce Sewell ⁽¹¹⁾	103,334	207,635	_	310,969
John F. Sorte ⁽¹²⁾	86,668	207,635	11,222	305,525
Peter A. Vaughn ⁽¹³⁾	59,018	207,635	4,000	270,653

⁽¹⁾ Mr. Katz is also a named executive officer and his compensation as Chief Executive Officer is included in the Summary Compensation Table in the "Executive Compensation" section of this Proxy Statement. Mr. Katz does not receive any additional compensation for his service on the Board.

⁽²⁾ Consists of non-employee director annual retainers and meeting fees, and, if applicable, lead director fees, committee chair fees, and committee member and meeting fees. Effective April 1, 2020, in response to the COVID-19 pandemic, the Board of Directors elected to forgo their cash compensation for a period of six months. Accordingly, cash compensation paid to each director in fiscal 2020 were as follows:

		Committees				
	Board of Directors	Audit	Compensation	Nominating & Governance	Executive	
Name	Board Service (\$)	Committee Service (\$)	Committee Service (\$)	Committee Service (\$)	Committee Service (\$)	Total (\$)
Susan L. Decker	50,000	_	13,333	6,667	_	70,000
Roland Hernandez ^(a)	25,747	5,149	_	_	_	30,896
Nadia Rawlinson ^(b)	24,253	_	742	_		24,995
John T. Redmond	50,000	10,000	_	_	_	60,000
Michele Romanow ^(c)	54,579	_	6,667	_	_	61,246
Hilary A. Schneider	50,000	_	6,667	_	_	56,667
D. Bruce Sewell	76,667	10,000	_	10,000	6,667	103,334
John F. Sorte	50,000	16,667	6,667	6,667	6,667	86,668
Peter A. Vaughn ^(d)	50,000	4,851	4,167	_	_	59,018

⁽a) Effective December 5, 2019, Mr. Hernandez resigned from the Board of Directors.

⁽b) Effective December 5, 2019, Ms. Rawlinson joined the Board of Directors and effective March 5, 2020, she joined the Compensation Committee.

⁽c) Includes \$4,578.76 retainer fee for service on the Board of Directors of Whistler Blackcomb Holdings, Inc. Effective January 16, 2020, Ms. Romanow resigned from the Board of Directors of Whistler Blackcomb Holdings, Inc.

⁽d) Effective December 5, 2019, Mr. Vaughn left the Compensation Committee and joined the Audit Committee.

⁽³⁾ The amounts in this column represent the aggregate grant date fair value of RSUs granted during fiscal 2020 computed in accordance with Financial Accounting Standards Board ("FASB") Accounting Standards Codification ("ASC") Topic 718.

⁽⁴⁾ All other compensation for fiscal 2020 includes the following:

Name	Charitable Donations (\$)(a)	Company-paid Lodging, Ski School Privileges and Discretionary Spending on Goods and Services (\$)(b)	Total (\$)
Susan L. Decker	_	_	_
Roland Hernandez	_	_	_
Nadia Rawlinson	_	_	_
John T. Redmond	_	12,510	12,510
Michele Romanow	_	_	_
Hilary A. Schneider	_	_	_
D. Bruce Sewell	_	_	_
John F. Sorte	_	11,222	11,222
Peter A. Vaughn	4,000	_	4,000

- (a) See below under "Limited Director Perquisites and Personal Benefits" for a description of this program.
- (b) Represents the amounts reported during fiscal 2020 that were used by a director towards lodging, ski school privileges and discretionary spending on services or goods at our properties for personal use. See below under "Limited Director Perquisites and Personal Benefits" for a description of this program. In accordance with SEC rules, the value of these benefits is measured on the basis of the estimated aggregate incremental cost to the Company for providing these benefits, and perquisites and personal benefits are not reported for any director for whom such amounts were less than \$10,000 in the aggregate for the fiscal year.
- (5) As of July 31, 2020, Ms. Decker held 910 unvested RSUs.
- (6) Mr. Hernandez resigned from the Company's Board effective December 5, 2019.
- (7) As of July 31, 2020, Mrs. Rawlinson held 738 unvested RSUs.
- (8) As of July 31, 2020, Mr. Redmond held and 910 unvested RSUs.
- (9) As of July 31, 2020, Ms. Romanow held 910 unvested RSUs.
- (10) As of July 31, 2020, Ms. Schneider held 910 unvested RSUs.
- (11) As of July 31, 2020, Mr. Sewell held 910 unvested RSUs.
- (12) As of July 31, 2020, Mr. Sorte held 910 unvested RSUs.
- (13) As of July 31, 2020, Mr. Vaughn held 910 unvested RSUs.

DIRECTOR CASH COMPENSATION

All of our non-employee directors receive annual cash fees, payable in quarterly installments. The annual cash retainer for each Board member is \$75,000 and no additional per meeting fees are paid. In addition, the Lead Director of the Board receives an additional \$40,000 per year and the Chairman of the Audit Committee receives an additional \$25,000 per year. Each other Audit Committee member receives an additional \$15,000 per year, the Chairman of the Compensation Committee receives an additional \$20,000 per year, the Chairman of the Nominating & Governance Committee receives an additional \$15,000 per year, and each other Compensation Committee member and Nominating & Governance Committee member receives an additional \$10,000 each per year. Members of the Executive Committee receive an additional \$10,000 per year. A non-executive Chairman of the Board would receive an additional annual retainer of \$50,000, but our Chief Executive Officer is currently our Chairman of the Board and he is not entitled to this retainer. Effective April 1, 2020, in response to the COVID-19 pandemic, the Board of Directors elected to forgo their cash compensation for a period of six months.

All directors received reimbursement of their reasonable travel expenses in connection with their service.

DIRECTOR EQUITY COMPENSATION

The Company provides its non-employee directors with equity compensation as determined each year by the Compensation Committee, which for fiscal 2020, was \$207,635 for each non-employee director, consisting of 910 RSUs granted on September 25, 2019 that vested one year from the date of grant. The aggregate grant date fair value of these RSUs is set forth under the "Stock Awards" column of the Director Compensation Table and described in footnote 3 above.

LIMITED DIRECTOR PERQUISITES AND PERSONAL BENEFITS

Non-employee directors receive benefits consisting of lodging, ski school privileges and discretionary spending on services or goods at our resorts for personal use in accordance with the terms of the Company's Perquisite Fund Program. Each director is entitled to an annual \$40,000 allowance to be used at the Company's resorts in accordance with such program, under which directors may draw against the account to pay for services or goods at the market rate. Unused funds in each director's account at the end of each fiscal year are forfeited. In accordance with SEC rules, the value of these benefits is measured on the basis of the estimated aggregate incremental cost to the Company. For this purpose, perquisites do not include benefits generally available on a non-discriminatory basis to all of our employees, such as skiing privileges.

In addition, each year we allow each director to designate one charity as the recipient of a vacation package with a retail value of no more than \$4,000 and to include only the same array of services that are eligible under the Perquisite Fund Program. We also require that the package be given as part of a public event, dinner or auction and that the Company receive appropriate credit and marketing presence.

STOCK OWNERSHIP GUIDELINES FOR NON-EMPLOYEE DIRECTORS

Each non-employee director must own the greater of five times his or her annual cash retainer for Board service or \$300,000 in value within five years of the date such director is elected or appointed to the Board. Directors are not permitted to sell any shares of common stock (except to pay the exercise price of a particular equity grant, if any, or taxes generated as a result of equity grants) until such time as the ownership guidelines have been satisfied and then only to the extent that such sales do not reduce such director's ownership below the threshold requirement. Shares of common stock, stock owned in a directed retirement plan or IRA and the intrinsic value of vested equity grants count as stock ownership for purposes of these guidelines. All of our non-employee directors are in compliance with this policy.

DELINQUENT SECTION 16(a) REPORTS

Section 16(a) of the Exchange Act requires our directors and executive officers, and persons who beneficially own more than 10% of our common stock, to file reports of beneficial ownership and changes in beneficial ownership with the SEC. To our knowledge, based solely on a review of the reports filed by or on behalf of our directors and executive officers and written representations from these persons that no other reports were required, we believe that during fiscal 2020 our directors, executive officers and holders of more than 10% of our common stock filed the required reports on a timely basis under Section 16(a), except Ms. Decker who did not timely report 240 shares gifted in October 2018 due to an administrative error.

TRANSACTIONS WITH RELATED PERSONS

RELATED PARTY TRANSACTIONS POLICY AND PROCEDURES

We have adopted a written Related Party Transactions Policy that sets forth the Company's policies and procedures regarding the identification, review, consideration and approval or ratification of "related party transactions." For purposes of our policy only, a "related party transaction" is a transaction, contract, agreement, understanding, loan, advance or guarantee (or any series of similar transactions or arrangements) in which the Company and any "related person" are participants involving an amount that exceeds \$120,000. Transactions involving compensation for services provided to the Company solely in their capacity as an officer or director by a related person are not covered by this policy. A related person is any executive officer, director, or more than 5% stockholder of the Company, or any immediate family member of an executive officer or director, including any entity in which such persons are an officer or 10% or greater equity holder.

Under the policy, where a transaction has been identified as a related party transaction, management must present information regarding the proposed related party transaction to the Chair of the Audit Committee, the full Audit Committee or the Board for consideration and approval or ratification, depending upon the size of the transaction involved. In considering related party transactions, the Audit Committee takes into account the fairness of the proposed transaction to the Company and whether the terms of such transaction are at least as favorable to the Company as it would receive or be likely to receive from an unrelated third party in a comparable or substantially comparable transaction.

To ensure that our existing procedures are successful in identifying related party transactions, the Company distributed questionnaires to its directors and executive officers shortly following the end of the fiscal year which included, among other things, inquiries about any transactions they have entered into with us.

During fiscal 2020 and through the date of this Proxy Statement, there were no related party transactions under the relevant standards described above.

EXECUTIVE COMPENSATION

COMPENSATION DISCUSSION AND ANALYSIS

This Compensation Discussion and Analysis, or CD&A, describes our executive compensation program, the various components of our program and the compensation-related decisions made for fiscal 2020 with respect to our named executive officers ("NEOs"). For purposes of this CD&A and the compensation tables and narratives that follow, the NEOs for fiscal 2020 were:

- Robert A. Katz, Chairman and Chief Executive Officer
- Michael Z. Barkin, Executive Vice President and Chief Financial Officer
- Patricia A. Campbell, President Mountain Division
- Kirsten A. Lynch, Executive Vice President and Chief Marketing Officer
- David T. Shapiro, Executive Vice President, General Counsel and Secretary

Recent Developments Affecting Fiscal 2020 and Fiscal 2021 Compensation

The COVID-19 pandemic has significantly affected the global economy and strained the hospitality and leisure industries due to travel restrictions and stay-at-home directives that have resulted in cancellations and significantly reduced travel. As a result of COVID-19 and in order to ensure the safety of our guests and employees, we decided to close all North American mountain resorts and our associated businesses on March 15, 2020 and shortly thereafter announced that such resorts would remain closed for the remainder of the 2020 season.

In order to provide liquidity and preserve financial flexibility, we took various measures, including:

- Reducing our capital plan for calendar year 2020 by approximately \$80-\$85 million, with the vast majority of these
 savings coming from the deferral of many of our discretionary capital projects (new chair lifts, terrain expansions
 and other mountain base area improvements), while continuing with the vast majority of our maintenance capital
 spending:
- Suspending cash dividends to shareholders for two quarters (preserving over \$140 million);
- Amending our corporate credit facility to obtain temporary covenant waivers and issuing \$600 million of senior unsecured notes; and
- Furloughing the majority of year-round hourly employees and many full time employees in the U.S.

Additionally, effective April 1, 2020, we took the following compensation actions:

- Implementing six month salary reductions for all salaried employees in the U.S.;
- CEO foregoing full salary and Board of Directors foregoing 100% of cash compensation for six months; and
- Suspending our 401k match for six months.

Finally, as explained further below, with respect to our Management Incentive Plan ("MIP") for fiscal 2020, the Resort EBITDA target was not met, and accordingly, none of our NEOs received a bonus for fiscal 2020.

While it is not reasonably possible to estimate the ultimate duration or negative financial impact of the COVID-19 pandemic on our business, we expect the COVID-19 pandemic will continue to have an effect on our results of operations and our results will be adversely impacted in a significant manner. However, the Compensation Committee believes that both our short-term and long-term success depends in large part on our ability to attract and retain highly qualified talent throughout all areas of operations, including our NEOs, who are motivated to serve with purpose on behalf of our Company, our team members and our shareholders. Many of our furloughed employees have now returned to work, and base salaries that were reduced were restored to their pre-reduction levels effective early October 2020. Additionally, for fiscal 2021, the following actions were taken for our NEOs:

- Base salaries were restored to their pre-reduction levels effective early October 2020, however, no merit increases were given for fiscal 2021;
- No annual inflation increases in long-term incentive grant values (RSUs and SARs) were approved;
- For Messrs. Katz and Barkin and Mmes. Campbell and Lynch, in light of the financial and other uncertainties surrounding our business and resort operations, these executives declined a cash bonus for FY21, and instead these executives received a non-cash grant of SARs in value equal to 90% of his or her target bonus amount, with one-

year vesting and an exercise price that is 10% greater than the closing price of our common stock on the date of grant.

Additionally, for fiscal 2021, for the third consecutive year, our Chairman and CEO, Mr. Katz, voluntarily offered to reduce his compensation from what was recommended by the Compensation Committee. Mr. Katz offered to reduce the value of his long-term incentive award (RSUs and SARs) granted in fiscal 2019, from approximately \$4 million (the total grant date value of his RSU and SAR grant for fiscal 2018, excluding the RSUs award as part of his bonus) to approximately \$2 million. For fiscal 2020 and again in fiscal 2021, Mr. Katz made the suggestion to the Compensation Committee to maintain these reduced levels of equity grant values in order to ensure that the Company could prioritize other compensation initiatives for the fiscal year and in recognition of his own ownership in the Company's stock, built over the prior 14 years.

Executive Summary of our Compensation Program

Our executive compensation program, which is grounded in the principle of pay-for-performance, is intended to reward our executive officers for sustained, high-level performance over the short- and long-term as demonstrated by measurable, companywide performance metrics and individual contributions that are consistent with our overall growth strategy and achievement of goals. We compensate our executive officers with a combination of cash compensation (in the form of base salary and cash incentive compensation) and equity awards, as well as a modest amount of benefits and perquisites. Our compensation program has been structured to enhance our ability to achieve our short-term and long-term strategic goals and to retain and motivate our executive officers and senior management to achieve such goals.

Our Executive Compensation Program Emphasizes Pay-for-Performance

The primary objective of our executive compensation program is to emphasize pay-for-performance by incentivizing our executive officers to drive superior results and generate stockholder value. We accomplish this objective in the following ways:

- Annual Incentive Awards. Our MIP, which applies to the award of annual cash incentive compensation, referred
 to in this CD&A as a "MIP award," is intended to focus our executive officers on the key corporate financial
 metrics that we believe drive our best results. As explained in more detail below, because Resort EBITDA
 (earnings before interest, taxes, depreciation and amortization, as reported for our Mountain and Lodging
 segments) is the performance metric associated with the MIP for our NEOs, their annual cash incentive fluctuates
 with our performance and the achievement of our annual goals as established by the Compensation Committee.
- Long-Term Equity Awards. A significant portion of our NEOs' total annual compensation opportunity is in the form of long-term equity incentive compensation, including share appreciation rights ("SARs") and restricted share units ("RSUs"), which generally vest ratably over three years.
- High Percentage of Compensation is Variable or "At-Risk." A significant percentage of our NEOs' compensation is tied to incentives or appreciation in our stock price, and as executive officers attain greater levels of responsibility, the percentage of their total target compensation that is variable or "at-risk" increases, and the percentage that is fixed decreases. Accordingly, the NEO whose compensation is most heavily comprised of at-risk elements is our Chief Executive Officer ("CEO"). Our commitment to emphasizing performance-based compensation is illustrated by the following charts, which show the mix of our program's three primary direct compensation components (fixed compensation, consisting of base salary; variable or at-risk compensation, consisting of target annual incentive compensation; and actual long-term equity incentive awards granted in the fiscal year) for our CEO and, on average, for our other NEOs for fiscal 2020:



• Performance-Based Stock Awards for CEO. In furtherance of our pay-for-performance philosophy and to further align the interests of our CEO with the interests of our stockholders, the Compensation Committee has determined that approximately 50% of the award value subject to long-term equity incentive awards granted to our CEO each fiscal year (not including RSUs granted in payment of his annual MIP award, which are already tied to the performance metrics set forth under the MIP) will be "performance-based" stock awards. These performance-based stock awards have been SARs subject to time-based vesting criteria, but with an exercise price that is greater than the closing price of our common stock on the date of grant ("Premium SARs"). For fiscal 2020, the Compensation Committee awarded Mr. Katz long-term equity incentive awards with approximately 50% of the award value in time-based vesting RSUs and approximately 50% of the award value in Premium SARs only with an exercise price that was 25% greater than the closing price of our common stock on the date of grant.

Our Executive Compensation Program is Supported by Our Stockholders

At our annual meeting of stockholders held on December 5, 2019, approximately 86% of the votes cast on the proposal were voted in support of the advisory resolution to approve the compensation of our NEOs. After considering the results of this vote, the Compensation Committee concluded that there is strong stockholder support of our executive compensation program and its emphasis on pay-for-performance. As a result, the Compensation Committee determined to maintain the current executive compensation program for fiscal 2020. At our 2017 annual meeting, our stockholders expressed a preference that advisory votes on executive compensation occur every year, as recommended by our Board of Directors. Consistent with this preference, our Board of Directors has implemented an advisory vote on executive compensation every year.

The following features of our executive compensation program are evidence of our commitment to good corporate governance practices:

WHAT WE DO:

Annual Advisory Vote to Approve Executive Compensation. We provide our stockholders with an annual opportunity to vote on an advisory basis to approve the compensation paid to our NEOs as disclosed in the proxy statement.

Independent Compensation Committee. Our executive compensation program is reviewed annually by the Compensation Committee, which consists solely of independent directors and makes all final determinations regarding the compensation of our NEOs.

Significant Portion of Executive Compensation Tied to Performance. A significant portion of our NEOs' compensation is comprised of elements of performance-based, incentive compensation that are tied to defined corporate and individual performance goals or stock price performance. In the last three fiscal years, approximately 72.7% of our CEO's total compensation and approximately 73.1% of our other NEOs' total compensation, as reported in the Summary Compensation Table, has on average been in the form of short and long-term incentive-based compensation (MIP award and equity awards). In addition, approximately 50% of the long-term equity incentives granted to our CEO each fiscal year consist of "performance-based" awards in the form of Premium SARs.

Significant Portion of Executive Compensation Delivered in the Form of Long-Term Equity-Based Incentives. A significant portion of our NEOs' compensation is comprised of long-term equity incentive awards, consisting of SARs and RSUs, which generally vest over three years. In the last three fiscal years, approximately 67.4% of our CEO's total compensation and approximately 66.2% of our other NEOs' total compensation as reported in the Summary Compensation Table, has on average been in the form of long-term equity-based incentives. Mr. Katz receives 50% of his annual MIP award in cash and the other 50% in RSUs that vest annually over a three-year period (included in the percentage above), meaning onehalf of the MIP award earned on the basis of the Company's achievement of annual performance goals is subject to further time-based vesting and changes in the value of our common stock over that period.

Market Alignment of Compensation but with Greater Emphasis on At-Risk Compensation. To attract and retain talented executive officers, we align targeted compensation opportunity with comparable levels to our peer group, but we generally make at-risk compensation a more significant component.

Independent Compensation Consultant. The Compensation Committee periodically retains and receives advice from an independent compensation consultant.

WHAT WE DON'T DO:

No Excessive Perquisites. We provide our executive officers with limited perquisites, which are generally limited to credit at our owned and operated properties and which are designed to incentivize our executive officers to visit and use our resorts in order to make informed decisions regarding our business and provide relevant feedback concerning our properties and services.

No Tax Gross-Ups on Perquisites, Except for Standard Relocation Benefits. We do not pay tax gross-ups on the limited perquisites that our executive officers receive, except in the case of standard relocation benefits available to all similarly situated employees.

No Excise Tax Gross-Ups. We do not pay excise tax gross-ups in connection with the change in control arrangements provided to our executive officers.

No Automatic Salary Increases or Guaranteed Bonuses. For fiscal 2020, we did not guarantee annual salary increases or bonuses for any NEO and no employment agreement with any NEO contains such provisions. In fact, as described below, no cash bonus was paid to any NEO during fiscal 2020.

No "Single Trigger" Automatic Cash Payments, Benefits or Equity Vesting Upon a Change in Control. The change in control arrangements provided to our executive officers require a termination event (including a termination by the executive for "good reason") following a change in control before any cash-based payments or benefits are triggered. Additionally, our CEO's potential cash severance is conservatively set at two times his base salary and bonus. For equity awards granted in fiscal 2021 and beyond, in the event of a change in control, equity will only have accelerated vesting if an award is not assumed or replaced or in the event of a termination without cause within 12 months of a change in control event.

No Hedging or Pledging. Under our Insider Trading Compliance Program, senior level employees, including our executive officers, as well as our directors, are prohibited from conducting short sales or using derivatives or other instruments designed to hedge against the risk of ownership of our securities or otherwise offset any decrease in the market value of our securities, including put and call options and collar transactions. The Insider Trading Compliance Program also prohibits directors and senior level employees, including our executive officers, from pledging shares of the Company's stock.

No Equity Repricing. We expressly prohibit the repricing of underwater SARs without stockholder approval.

No Pension Plans or SERPs. We do not provide our executive officers with tax-qualified defined benefit pension plans or supplemental executive retirement plans.

WHAT WE DO:

Clawback Policy. The Compensation Committee has adopted a clawback policy that, in the event of a financial restatement, allows us to recoup cash- or equity-based incentive compensation from executive officers that was paid based on the misstated financial information.

Stock Ownership Guidelines. Our executive officers are subject to stock ownership guidelines, requiring that they hold a meaningful amount of our common stock, which helps to align their interests with those of our stockholders. Additionally, until the applicable guideline is achieved for an executive, he or she is required to retain at least 75% of the net shares received from vesting of RSUs or exercise of SARs. All of our NEOs are in compliance with this policy.

Use of Tally Sheets. The Compensation Committee uses tally sheets that provide information as to all compensation that is potentially available to our NEOs when evaluating executive compensation.

Annual Risk Assessment. The Compensation Committee, with the assistance of our independent compensation consultant, annually conducts a compensation risk assessment and, for fiscal 2020, determined that the Company's compensation policies and practices, or components thereof, do not create risks that are reasonably likely to have a material adverse effect on the Company.

Key Objectives of Our Executive Compensation Program

Our executive compensation program focuses on the following three key objectives:

- *Emphasizing Pay-for-Performance*. Emphasize pay-for-performance by tying annual and long-term compensation incentives to achievement of specified performance objectives or overall stock performance.
- Attracting, Retaining and Motivating. Attract, retain and motivate talented executives who will determine our long-term success. We have structured our executive compensation program to be competitive with compensation paid by companies in the same market for executive talent.
- Rewarding Contributions and Creating Long-Term Value. We have structured our compensation program to recognize and reward contributions of all employees, including executive officers, in achieving strategic goals and business objectives, while aligning the program with stockholder interests.

Compensation-Setting Process

Participants in Setting Executive Compensation

The Compensation Committee is responsible for determining the compensation of our executive officers, including our NEOs. In appropriate circumstances, such as when new market data supports a market adjustment, the Compensation Committee, in its sole discretion, considers the recommendations of our CEO in setting executive compensation, including the compensation of the other NEOs. The Compensation Committee, however, makes all final determinations regarding these awards (subject to any matters requiring approval by the Board of Directors and/or our stockholders), and no executive officer is involved in the deliberations or the determination with respect to his or her own compensation. The non-management directors' practice is to meet in executive session following the Board meeting in September of each year to review and ratify the Compensation Committee's annual review of the CEO.

Comparative Framework

To achieve our executive compensation objectives, the Compensation Committee periodically analyzes market data and evaluates individual executive performance with a goal of setting compensation at levels the Compensation Committee believes, based on their general business and industry knowledge and experience, are comparable with executives in other companies operating in the leisure, travel, gaming and hospitality industries, which we refer to as our "peer group." We face a somewhat

unique challenge in establishing a peer group because few publicly-traded companies participate in more than one of our operating segments. Thus, when evaluating executive compensation, the Compensation Committee includes in our peer group a variety of leisure, travel, gaming and hospitality companies with whom we may compete for executive talent and the discretionary travel dollars of our guests.

When performing its annual executive compensation review, the Compensation Committee has sole authority to engage an independent compensation consultant to assist in obtaining market data and analyzing the competitive nature of our compensation programs. In fiscal 2020, the Compensation Committee engaged Aon plc ("Aon") to conduct a risk assessment and to advise on compensation decisions. The Compensation Committee has assessed the independence of Aon as required by the NYSE listing rules. The Compensation Committee reviewed its relationship with Aon and considered all relevant factors, and concluded that there are no conflicts of interest raised by the work performed by Aon.

In fiscal 2019, the Compensation Committee engaged Aon to conduct a competitive market study of the Company's executive compensation program. The market study analyzed our executive compensation relative to Aon's proprietary survey data, which consisted of companies with comparable revenues, as well as to publicly-traded peer group companies recommended by Aon. Our Compensation Committee then confirmed a peer group based upon this data. The peer group used by the Compensation Committee for fiscal 2020 compensation decisions did not change from the peer group determined in fiscal 2019 and consisted of the following companies:

Boyd Gaming Corporation Caesars Entertainment Corp. Cedar Fair, L.P. Churchill Downs Inc. Extended Stay America, Inc. Hyatt Hotels Corporation Norwegian Cruise Line Holdings Ltd. Penn National Gaming Inc. Red Rock Resorts Inc. Six Flags Entertainment Corporation Wyndham Destinations, Inc. Wyndham Hotels & Resorts, Inc. Wynn Resorts Ltd.

The Compensation Committee primarily uses the proprietary survey data from Aon to set target pay levels for competitive and retention purposes. The Compensation Committee then uses peer group information generally to confirm target pay levels for our NEOs are comparable with companies in our peer group. However, as compared with companies in our peer group, we generally make at-risk compensation a more significant component of our NEOs' compensation in order to emphasize pay-for-performance. We believe that compensating our NEOs with a larger proportion of at-risk compensation elements (such as the MIP award, SARs and RSUs) in relation to more static compensation elements (such as base salary) and a larger proportion of long-term equity incentives (such as SARs and RSUs) in relation to short-term compensation elements (such as base salary and the MIP award), compared with the peer group, more closely aligns the interests of our NEOs with those of our stockholders.

The Compensation Committee intends to continue to seek advice from independent compensation consultants as it deems necessary to help ensure that our compensation programs remain appropriate and consistent with industry practices. Although the Compensation Committee believes that it is important to periodically review the compensation policies of its peer group and the survey data, the Compensation Committee also believes that our executive compensation program must further our business objectives and be consistent with our culture. Therefore, while the Compensation Committee reviews the peer group and survey data, including the total and type of compensation paid to executive officers at peer group companies to further validate that the compensation paid to our executive officers remains competitive, the Compensation Committee may not necessarily make any particular adjustments to the compensation paid to the executive officers based on the peer group or survey data.

Company-Specific Factors

In addition to considering market data with respect to executive compensation practices of companies within our peer group, the Compensation Committee takes into account individual performance, our retention needs, our relative performance and our own strategic goals. We also conduct an annual review of the aggregate level of our executive compensation program as part of our annual budget review and annual performance review processes, which include determining the operating metrics and non-financial elements used to measure our performance and to compensate our executive officers.

The Compensation Committee, in conjunction with data and recommendations provided by our independent compensation consultant in any given year, also annually analyzes tally sheets prepared for each NEO. These tally sheets present the dollar amount of each component of the NEO's compensation, including current cash compensation (base salary and the MIP award for the applicable fiscal year), perquisites and the value of equity awards previously granted to the NEO as of the applicable fiscal year end, as well as the amounts that would have been payable to the NEO if employment had been terminated under various scenarios as of the end of the most recently completed fiscal year. The Compensation Committee uses these tally sheets, which provide substantially the same information as is provided in the tables included in this proxy statement, together with peer group data, primarily for purposes of analyzing our NEOs' total compensation and determining whether it is appropriate to adjust the compensation mix for our NEOs on a going-forward basis. In its most recent review of tally sheets, the Compensation Committee

determined that total compensation amounts for our NEOs remained consistent with our executive compensation philosophy and objectives.

Elements of Compensation

Compensation

Element Base Salary

Our executive compensation program consists of the following elements:

Objective

executives with a proven

To attract and retain

		track record of performance	competitive market compensation for similar positions, as well as seniority of the individual, our ability to replace the individual, the impact the individual's loss would have on the Company, and other factors which may be deemed to be relevant by the Compensation Committee.
			• Reviewed annually by the Compensation Committee and, based on such review, may be adjusted to align salaries with market levels after taking into account various factors, including those listed in the bullet above.
			 No guaranteed increases to base salary.
	Annual MIP Award	To incentivize achievement of annual financial, operational and strategic goals and achievement of individual annual performance objectives	 For each fiscal year, Company and individual performance elements drive two different aspects of the MIP: (1) the aggregate amount of funds available under the MIP (driven by Company performance), and (2) the specific allocation of awards to participants under the MIP (driven by Company performance for Mr. Katz and individual performance for the other NEOs). Our CEO receives his annual MIP award 50% in cash and 50% in RSUs that
			vest annually over a three-year period (as further discussed under Equity Incentive Awards below). Our other executive officers receive annual MIP awards in cash only.
	Equity Incentive Awards	To increase long-term stockholder value by retaining our executive officers in a competitive	• Current equity incentive awards are granted under our 2015 Omnibus Incentive Plan, referred to in this proxy statement as the 2015 Plan, previously approved by stockholders at the 2015 annual meeting.
		business environment and aligning the interests of our executive officers with those of our stockholders by encouraging stock ownership by such officers	• Equity awards granted prior to the 2015 annual meeting were granted under our Amended and Restated 2002 Long Term Incentive and Share Award Plan, referred to in this proxy statement as the 2002 Plan, previously approved by the stockholders.
			• For fiscal 2020, we used grants of time-based vesting RSUs and SARs because RSUs and SARs provide both a high perceived value and strong retention value. The use of RSUs aligns the interests of our executive officers with that of our stockholders through stock ownership.

 For equity awards granted in fiscal 2021 and beyond, in the event of a change in control, equity will only have accelerated vesting if an award is not assumed or replaced or in the event of a termination without cause within 12 months of a change in control event.

SARs, each vesting annually over three years.

 The Compensation Committee has adopted a long-term equity-based incentive grant practice for Mr. Katz, such that approximately 50% of his equity awards will be performance-based. For fiscal 2020, the Compensation Committee awarded Mr. Katz his long-term equity incentive awards as approximately 50% of the award value in RSUs and approximately 50% of the award value in Premium SARs, which consisted of 4,768 RSUs and 22,827 Premium

Key Features

Established based primarily on the scope of an executive officer's responsibilities, taking into account individual performance and experience,

 SARs are granted with an exercise price of no less than the closing price of our common stock on the date of grant (and in some cases as noted above with respect to Mr. Katz, with an exercise price that exceeds the fair market value on the date of grant), and as a result, executive officers realize value only to the extent the price of our common stock appreciates after the grant date

Compensation Element	Objective	Key Features
Deferred Compensation	To attract and retain executive officers with a proven track record of	• Executive officers can elect to defer up to 80% of their base salary and 100% of their annual MIP award.
	performance and to provide a tax-efficient means for such officers to save for retirement	• Executive officers can invest these amounts in pre-tax dollars in designated hypothetical investments for their accounts, and their accounts are credited with gains or losses in accordance with their selections.
Limited Perquisites	To incentivize executives to use the Company's services in order to help them in their performance by	• Includes benefits relating to the use of one or more of our owned and operated private clubs, including skiing and parking privileges, as a part of their responsibilities and employment.
	allowing them to evaluate our resorts and services based upon firsthand	• Also includes our Perquisite Fund Program, under which certain of our senior management, receive an annual allowance, based on executive level, to be used at the Company's owned or operated resorts. Executives may draw

executive's account at the end of each fiscal year are forfeited. • All Company employees enjoy skiing privileges, not just our executives.

against the account to pay for services or goods, at the market rate for the applicable resort or services. Amounts of the fund used by executives are taxed as ordinary income, like other compensation. Unused funds in each

2020 Compensation Decisions

knowledge

As discussed above, the COVID-19 pandemic has significantly affected the global economy and strained the hospitality and leisure industries due to travel restrictions and stay-at-home directives that have resulted in cancellations and significantly reduced travel. Accordingly, on April 1, 2020, we announced additional measures taken to provide liquidity and preserve financial flexibility, which included, among other things, (i) implementing six month salary reductions for all salaried employees in the U.S., including our NEOs, (ii) CEO foregoing full salary and Board of Directors foregoing 100% of cash compensation for six months, and (iii) suspending our 401k match for six months.

Base Salary

The Compensation Committee generally reviews and adjusts base salaries annually at its September committee meeting, with new salaries effective in mid-October. In recognition of individual performance and overall growth and results of the Company in fiscal 2019, fiscal 2020 base salary increases of 3.5% were approved for all NEOs. The below table reflects to the total annual base salaries for each of our NEOs (fiscal 2019 compared to fiscal 2020) as well as the actual salaries paid during fiscal 2020 factoring in the April 1, 2020 salary reduction described above.

Name		Fiscal 2020 Base Salary		Fiscal 2020 Actual Salary Paid		Fiscal 2019 Base Salary	
Robert A. Katz	\$	1,002,079	\$	688,534	\$	968,192	
Michael Z. Barkin	\$	569,250	\$	522,500	\$	550,000	
Patricia A. Campbell	\$	569,250	\$	522,500	\$	550,000	
Kirsten A. Lynch	\$	569,250	\$	522,500	\$	550,000	
David T. Shapiro	\$	517,500	\$	482,962	\$	500,000	

Annual MIP Awards. All of our NEOs were eligible to receive an annual cash MIP award based upon our performance and, except for the CEO, each NEO's individual performance during fiscal 2020. Pursuant to his employment agreement, Mr. Katz's MIP award would be paid 50% in cash and 50% in RSUs that vest annually over a three-year period.

Annual Funding of the MIP. Annual funding of the MIP is based upon our achievement of performance measures selected by the Compensation Committee. The Compensation Committee has established Resort EBITDA as the performance measure to determine funding of the MIP for our NEOs. The Compensation Committee believes this is the appropriate performance measure because Resort EBITDA is the primary performance metric used by the Company to measure its performance. For purposes of setting annual funding targets under the MIP, the Compensation Committee bases the Resort EBITDA target on the target set by our Board annually when approving the Company's budget. In setting the performance measures for any given fiscal year, the Compensation Committee considers our past performance, broader economic trends that may impact us in the upcoming year, and our historical performance in relation to the MIP award targets set in the respective prior periods.

Please see pages 37 and 49 of our Annual Report for information regarding our use of the non-GAAP financial measures discussed in this CD&A and a reconciliation of the differences between the non-GAAP financial measures and their most directly comparable GAAP financial measures. The threshold, target and maximum value of the MIP awards granted to our NEOs in fiscal 2019 are reported in the Summary Compensation Table and are further described in the Grants of Plan-Based Awards Table.

Resort EBITDA Target. For fiscal 2020, the Resort EBITDA target was set at \$798.0 million, which was based upon our approved budget for fiscal 2020. This target includes Peak Resorts, but excludes (i) any EBITDA and related acquisition and transaction expenses associated with any acquisitions completed or signed during fiscal 2020, (ii) the impact of any exercises of SARs by the CEO during the fiscal year, and (iii) the impact of any currency fluctuations on the Company's results. The Compensation Committee established the performance measure in September 2019, at the beginning of the fiscal year, with the expectation that the target level of performance of these goals would require significant effort and substantial progress toward our strategic plan goals in light of the business environment at that time. As a result, at the time of grant, our attainment of these targets in fiscal 2020 was considered moderately likely.

How the MIP Is Funded. For fiscal 2020, for each NEO, 100% of the funding of the MIP was based upon the achievement of the Resort EBITDA target. Under the MIP, if we achieve 100% of the Resort EBITDA target, the MIP is funded at 100% of the target funding level for that component, as more fully detailed in the table below. If our performance exceeds 100% of the Resort EBITDA target, the MIP is funded above the target funding level for that component up to a maximum of 200% of the target funding level. If our performance falls below 100% of the annual Resort EBITDA target, the MIP is funded below the target funding level for that component. If our performance falls below 80% of the annual Resort EBITDA target, the MIP is not funded for that component. The following table describes this metric:

MIP Funding for Resort EBITDA

Percentage of Target Performance Achieved	Percentage of Annual Target Funding Level Available under the MIP
Less than 80%	<u> </u>
80%	15%
90%	25%
95%	50%
100%	100%
110%	175%
120% or greater	200%

In the event our Resort EBITDA for any fiscal year meets the specific threshold or target level, then the MIP is funded at the appropriate level and each NEO is eligible to receive a MIP award. In addition, once the MIP is funded based upon each NEO's target MIP award percentage, the total pool for NEOs may be increased by up to 5%, with such excess being paid out, if any, at the discretion of the Compensation Committee based upon individual performance.

Target Annual MIP Awards. The differences between the NEOs' target MIP awards as a percentage of their base salaries was determined based upon the perceived ability each executive position has to influence our performance. Threshold, target and maximum awards payable under the MIP for fiscal 2020 are reported in the Grants of Plan-Based Awards Table. For fiscal 2020, each NEO was eligible for an annual MIP award based on a percentage of annual base salary as follows:

Name	2020 Target Annual MIP Award as Percentage of Base Salary
Robert A. Katz	100%
Michael Z. Barkin	75%
Patricia A. Campbell	75%
Kirsten A. Lynch	75%
David T. Shapiro	50%

Individual MIP Award Determination. Once funding is established, the actual MIP award paid to each NEO (other than Mr. Katz) is determined by individual performance objectives. In the case of Mr. Katz, his award is based solely on the funded amount of target MIP determined by Company performance because, unlike other NEOs, he is responsible for all aspects of Company performance. This structure reflects our objective to put more emphasis on individual performance oriented compensation, while at the same time requiring that overall Company performance standards are met before MIP funding can occur. Achievement of individual performance objectives can result in the NEO receiving a MIP award equal to 0%, 70%, 100%, 115% or 130% of the funded amount (subject to availability of funds under the MIP) and subject to further adjustments at the discretion of the Compensation Committee. Individual performance objectives vary depending upon our strategic plan and each NEO's individual responsibilities are established at the beginning of each fiscal year, with the expectation in fiscal 2020 that the

target level of performance of these objectives would require significant effort and substantial progress toward the goals of our strategic plan in light of the current business environment. As a result, each NEO's attainment of his or her performance objectives in fiscal 2020 was moderately likely.

Example. An executive whose MIP award funding is 100% based on Resort EBITDA, earning \$300,000 annually with a target MIP award of 50% of base salary, would have an available MIP award funding of \$150,000 for 100% achievement of Resort EBITDA (100% times 50% salary target times 100% funding), for a total of \$150,000 of target funding. However, because the executive's total MIP award is determined by the achievement of individual performance objectives, an executive's ultimate total MIP award can be paid out in an amount equal to 0%, 70%, 100%, 115% or 130% of the target amount based on individual performance (subject to availability of funds under the MIP).

Fiscal 2020 Results. In fiscal 2020, primarily as a result of the early closure of our North American resorts on March 15, 2020 due to the COVID-19 pandemic, we met 63.19% of the Resort EBITDA target, which resulted in a funding level of 0% of the target funding level for that component of the funding calculation. Accordingly, none of the NEOs received a MIP award for fiscal 2020.

Long-Term Equity Incentives

Our long-term equity incentive award program is designed to promote long-term Company performance and align each executive's risk with stockholder interest, to reward the achievement of long-term goals, and to promote stability and corporate loyalty among our executives. The Compensation Committee bases awards of long-term equity compensation on a number of different factors, including competitive market practices as determined by our peer group analysis, the information provided by our independent compensation consultant, the amount of cash compensation that is currently paid to each NEO, each NEO's level of responsibility, our retention objectives and our pay-for-performance philosophy. In general, the Compensation Committee makes long-term equity award determinations for executive officers in September of each year and typically consults with our CEO in determining the size of grants to each NEO, other than himself, although the Compensation Committee makes all final determinations. The non-management directors' practice is to meet in executive session following the Board meeting in September of each year to review and ratify the Compensation Committee's annual review of the CEO. In fiscal 2020, the Compensation Committee granted long-term equity incentive awards under the 2015 Plan, which was approved by our stockholders at the 2015 annual meeting.

As noted above, the long-term equity values awarded to our NEOs are based on a number of different factors considered by the Compensation Committee. For fiscal 2020, the Compensation Committee awarded each NEO an equity value based on individual achievements and performance. As described elsewhere in this CD&A, for fiscal 2020, the Compensation Committee awarded Mr. Katz his long-term equity incentive awards as approximately 50% of the award value in RSUs and approximately 50% of the award value in Premium SARs, however, as discussed above, upon the recommendation of Mr. Katz, the value of his long-term incentive award (RSUs and SARs) granted in September 2019 remained at the reduced amount of approximately \$2 million.

As in previous years, the long-term equity incentive awards granted to our NEOs in fiscal 2020 consisted of RSUs and SARs. In determining the mix of RSUs and SARs granted to each of our NEOs in fiscal 2020, the Compensation Committee considered that RSUs have a relatively greater retentive effect, but SARs have a relatively greater performance incentive impact. Accordingly, for fiscal 2020, the Compensation Committee awarded grants to the NEOs such that approximately 50% of the long-term equity incentive award value granted is attributed to RSUs and approximately 50% of the award value granted is attributed to SARs (and in the case of our CEO, Premium SARs). To further promote retention, the RSUs and SARs granted in fiscal 2020 vest in equal annual installments over a three year period commencing on the first anniversary date of the grant. As the awards are inherently tied to the performance of our common stock, we consider a vesting schedule based upon continued service appropriate to meet the desire for both retention and performance incentive.

The value of the equity awards granted to our NEOs in fiscal 2020 are reported in the Summary Compensation Table and are further described in the Grants of Plan-Based Awards Table.

Other Executive Compensation Policies and Practices

Clawback Policy

In line with corporate governance best practices, the Compensation Committee has adopted a clawback policy that allows the Company to seek repayment of incentive compensation that was paid based on financial statements that were subsequently restated. The policy provides that if the Board determines that there has been a material restatement of publicly issued financial results from those previously issued to the public, our Board will review all MIP awards and equity awards made to executive officers during the three-year period prior to the restatement on the basis of having met or exceeded specific performance targets. If such payments would have been lower had they been calculated based on such restated results, our Board will (to the extent permitted by governing law) seek to recoup the payments in excess of the amount that would have been paid based on the restated results.

Equity Grant Practices

We generally seek to make equity compensation grants in the first quarter following the completion of a given fiscal year. SARs are granted with an exercise price equal to or higher than the market price of our common stock on the date of grant, which is the date the Compensation Committee approves the award. We do not have any specific program, plan or practice related to timing equity compensation awards to executives; however, the Compensation Committee generally grants annual awards on the date of the regularly scheduled first fiscal quarter Board meeting in September. Other than grants made in connection with hiring, promotions or to replace certain new hire grants once they vest and/or are exercised, equity awards are granted to NEOs at the same time that equity awards are granted to all other employees who are eligible for such awards.

Stock Ownership Guidelines for Executives

Consistent with our objective of encouraging executive stock ownership to create long-term stockholder value by aligning the interests of our executives with our stockholders, the Company has adopted executive stock ownership guidelines. Under the guidelines, our executive officers are expected to hold shares of our common stock equal to multiples of their base salaries as follows:

Title	Multiple of Base Salary
Chief Executive Officer	6x
Chief Financial Officer	3x
Presidents	3x
Executive Vice Presidents	2x

Until an executive achieves the required level of ownership, he or she is required to retain at least 75% of the net shares received as a result of the vesting of RSUs or restricted stock or the exercise of SARs. Net shares are those that remain after shares are netted to pay any applicable exercise price or statutory tax withholdings. Shares of common stock, stock owned in a directed retirement plan or IRA and the intrinsic value of vested equity grants count as stock ownership for purposes of these guidelines. As of the date of this proxy statement, all NEOs who are subject to our stock ownership guidelines have met their required level of stock ownership.

Policy Prohibiting Hedging and Pledging Transactions

Our Insider Trading Compliance Program prohibits directors and senior level employees, including our executive officers, from engaging in hedging transactions designed to offset decreases in the market value of the Company's securities, including engaging in short sales or investing in other derivatives of the Company's securities, including put and call options and collar transactions. The Insider Trading Compliance Program also prohibits directors and senior level employees, including our executive officers, from pledging shares of the Company's stock.

Post-Termination Compensation

Pursuant to his employment agreement, Mr. Katz is entitled to receive severance payments and continuation of certain benefits upon certain terminations of employment, including certain resignations for "good reason" (as defined in his agreement). Pursuant to the Company's executive severance policy, Messrs. Barkin and Shapiro and Mmes. Campbell and Lynch are entitled to receive severance payments upon certain terminations of employment. In addition, each NEO is entitled to receive payments upon a termination occurring within a limited period of time following a change in control. We believe the change in control arrangements provide continuity of management in the event of an actual or threatened change in control. We also believe that our termination and severance provisions reflect both market practices and competitive factors. Our Board believed that these

severance payments and benefit arrangements were necessary to attract and retain our executives when these agreements were entered into.

Tax Deductibility of Executive Compensation

Section 162(m) was amended under the Tax Cuts and Jobs Act and with limited exceptions, the performance-based exemption no longer applies. Compensation above \$1,000,000 is generally non-deductible for any person who was (i) the chief executive officer or chief financial officer at any time during the taxable year, (ii) one of the three highest compensated other executive officers for the taxable year or (iii) a covered employee under Section 162(m) for any taxable year beginning on or after January 1,2017. Our Company's objectives are not always consistent with the requirements for full deductibility. Therefore, deductibility is not the sole factor used in setting the appropriate compensation levels paid by the Company and decisions leading to future compensation levels may not be fully deductible under Section 162(m). We believe this flexibility enables us to respond to changing business conditions or to an executive's exceptional individual performance.

SUMMARY COMPENSATION TABLE FOR FISCAL 2020

The following table summarizes the total compensation paid or earned by the NEOs for each of the last three fiscal years during which the officer was a NEO:

Name and Principal Position	Fiscal Year	Salary (\$) ⁽¹⁾	Bonus (\$)	Stock Awards (\$) ⁽²⁾	Option/Share Appreciation Right Awards (\$) ⁽³⁾	Non-Equity Incentive Plan Compensation (\$) ⁽⁴⁾	Change in Pension Value and Non- qualified Deferred Compensation Earnings (\$)	All Other Compensation (\$) ⁽⁵⁾	Total (\$)
Robert A. Katz	2020	688,534	_	1,034,942 (6)	1,034,976	— ⁽⁹⁾	_	31,445	2,789,897
Chairman and Chief	2019	961,896	_	1,315,920 (7)	999,961	316,115 ⁽⁹⁾	_	30,804	3,624,696
Executive Officer	2018	929,367	_	1,209,885 (8)	999,945	210,009 (9)	_	29,192	3,378,398
Michael Z. Barkin	2020	522,500	_	750,159	750,371	_	_	7,626	2,030,656
Executive Vice President and	2019	540,385	_	774,808	724,976	269,363	_	9,321	2,318,853
Chief Financial Officer	2018	490,385	_	616,486	616,634	168,375	_	9,032	1,900,912
Patricia A. Campbell	2020	522,500	_	750,159	750,371	_	_	11,060	2,034,090
President - Mountain Division	2019	540,385	_	774,808	724,976	269,363	_	11,116	2,320,648
	2018	490,385	_	549,857	549,930	168,375	_	12,005	1,770,552
Kirsten A. Lynch	2020	522,500	_	750,159	750,371	_	_	8,235	2,031,265
Executive Vice President and	2019	540,385	_	774,808	724,976	269,363	_	11,099	2,320,631
Chief Marketing Officer	2018	490,385	_	549,857	549,930	168,375	_	10,949	1,769,496
David T. Shapiro	2020	482,962	_	517,471	517,443	_	_	6,795	1,524,671
Executive Vice President,	2019	486,447	_	549,812	499,977	163,250	_	14,237	1,713,723
General Counsel and Secretary	2018	426,732	_	349,967	349,977	96,428	_	23,078	1,246,182

- (1) Amounts shown reflect salary earned during the fiscal year, which differ from base salaries in that year based in part on the timing of previous year annual adjustments, mid-year promotions, service period and other adjustments in any given year.
- (2) Awards consist of RSUs. The amounts represent the aggregate grant date fair value of RSUs granted during the applicable fiscal year computed in accordance with FASB ASC Topic 718, and do not represent cash payments made to individuals or amounts realized, or amounts that may be realized. Assumptions used in the calculation of these amounts are included in note 17 to our audited financial statements for fiscal 2020, which are included in our Annual Report.
- (3) Awards consist of SARs. The amounts represent the aggregate grant date fair value of SARs granted during the applicable fiscal year computed in accordance with FASB ASC Topic 718, and do not represent cash payments made to individuals or amounts realized, or amounts that may be realized. Assumptions used in the calculation of these amounts are included in note 17 to our audited financial statements for fiscal 2020, which are included in our Annual Report.
- (4) As described in the Compensation Discussion & Analysis section of this proxy statement, as the Resort EBITDA target set under the MIP was not met, no MIP award was paid for any NEO during fiscal 2020.
- (5) All other compensation for fiscal 2020 includes the following:

Name	Fiscal Year	Company Contributions Under 401(k) Savings Plan (\$) ^(a)	Company-paid Supplemental Life Insurance Premiums (\$) ^(b)	Company-paid Supplemental Disability Insurance Premiums (\$) ^(c)	Company-paid Lodging, Ski School Privileges and Discretionary Spending on Goods and Services (\$) ^(d)	Total (\$)
Robert A. Katz	2020	8,550	7,295	1,824	13,776	31,445
Michael Z. Barkin	2020	5,255	900	1,471	_	7,626
Patricia A. Campbell	2020	5,255	900	4,905	_	11,060
Kirsten A. Lynch	2020	5,255	900	2,080	_	8,235
David T. Shapiro	2020	1,493	900	4,402	_	6,795

- (a) Consists of Company contributions to the NEO's accounts in the Company's tax-qualified 401(k) plan.
- (b) Consists of premiums paid on behalf of the NEO for supplemental life insurance.
- (c) Consists of premiums paid on behalf of the NEO for supplemental disability insurance.
- (d) In fiscal 2020, our NEOs were entitled to participate in our Perquisite Fund Program, under which certain of the Company's officers receive an annual allowance based on officer level to be used at the Company's resorts. For fiscal 2020, annual allowances for NEOs were as follows: CEO—\$70,000; President—\$40,000; and Executive Vice President—\$30,000. Executives may draw against the account to pay for services or goods at the market rate. Amounts of the fund used by the NEO are taxed as ordinary income, like other compensation. The amounts reported include the amounts used by the

NEO towards lodging, ski school privileges and discretionary spending on services or goods at our properties for personal use. In accordance with SEC rules, the value of these benefits is measured on the basis of the estimated aggregate incremental cost to the Company for providing these benefits, and perquisites and personal benefits are not reported for any NEO for whom such amounts were less than \$10,000 in the aggregate for the fiscal year. In fiscal 2020, the Company also provided to each NEO benefits relating to the use of one or more of our private clubs, for which the Company incurred no incremental costs. NEOs are responsible for the payment of their individual, non-business related expenditures incurred at such clubs, although these expenses would qualify for reimbursement under the Perquisite Fund Program if within the NEO's allowance under that program.

- (6) The amount shown in the "Stock Awards" column for fiscal 2020 includes \$1,034,942 as part of his long-term equity incentive award, which represent the aggregate grant date fair value of RSUs, based on 4,768 RSUs granted on September 25, 2019. Mr. Katz's did not receive a MIP award for fiscal 2020.
- (7) The amount shown in the "Stock Awards" column for fiscal 2019 includes \$316,115 for 50% payment of Mr. Katz's total MIP award and \$999,805 as part of his long-term equity incentive award, which represent the aggregate grant date fair value of RSUs, based on the 1,456 and 3,706 RSUs granted on September 25, 2019 and September 27, 2018, respectively. Mr. Katz's MIP award is paid 50% in cash and 50% in RSUs that vest annually over a three year period.
- (8) The amount shown in the "Stock Awards" column for fiscal 2018 includes \$210,009 for 50% payment of Mr. Katz's total MIP award and \$999,876 as part of his long-term equity incentive award, which represent the aggregate grant date fair value of RSUs, based on the 778 and 4,637 RSUs granted on September 27, 2018 and September 27, 2017, respectively. Mr. Katz's MIP award is paid 50% in cash and 50% in RSUs that vest annually over a three year period.
- (9) Mr. Katz's MIP award is paid 50% in cash and 50% in RSUs that vest annually over a three year period. The amounts reported in the "Non-Equity Incentive Plan Compensation" column for fiscal 2020, 2019 and 2018 reflect only the cash amount paid to Mr. Katz for 50% of Mr. Katz's total MIP award for the applicable fiscal year.

GRANTS OF PLAN-BASED AWARDS IN FISCAL 2020

The following table shows certain information regarding grants of plan-based awards to the NEOs during fiscal 2020:

	Estimated Possible Payouts Stock Under Non-Equity Incentive Awards: Plan Awards(1) Number of Shares of		Estimated Possible Payouts Under Non-Equity Incentive Plan Awards ⁽¹⁾ N		All Other Option/SAR Awards: Number of Securities Underlying	Exercise or Base Price of Option/ SAR	Grant Date Fair Value of Stock	
Name	Grant Date	Threshold (\$) ⁽²⁾	Target (\$) ⁽³⁾	Maximum (\$) ⁽⁴⁾	Stock or Units(#)	Options/ SARs (#) ⁽⁵⁾	Awards (\$/Sh)	and Option Awards(\$) ⁽⁶⁾
Robert A. Katz			1,002,079	2,004,158		_	_	_
	9/25/2019				6,224 (7)		n/a	1,350,981
	9/25/2019					22,827	295.19	1,034,976
Michael Z. Barkin		_	426,938	1,110,039	_	_	_	_
	9/25/2019				3,456 (7)		n/a	750,159
	9/25/2019					12,364	236.15	750,371
Patricia A. Campbell		_	426,938	1,110,039	_	_	_	_
	9/25/2019				3,456 (7)		n/a	750,159
	9/25/2019					12,364	236.15	750,371
Kirsten A. Lynch		_	426,938	1,110,039	_	_	_	_
	9/25/2019				3,456 (7)		n/a	750,159
	9/25/2019					12,364	236.15	750,371
David T. Shapiro		_	258,750	672,750	_	_	_	_
	9/25/2019				2,384 (7)		n/a	517,471
	9/25/2019					8,526	236.15	517,443

⁽¹⁾ The estimated possible payouts are based on the parameters applicable to each NEO at the time the Compensation Committee established the relevant performance goals in writing at the beginning of fiscal 2020, as more fully described in the CD&A section of this proxy statement. The actual earned and subsequently paid amounts are reported in the Summary Compensation Table under the "Non-Equity Incentive Plan Compensation" column.

⁽²⁾ The Threshold amount is based on the MIP's minimum target funding level based upon no achievement of Resort EBITDA targets for fiscal 2020, with the resulting funding applied to the NEO's target percentage of base salary and then paid out at the 70% threshold level for individual performance (other than for Mr. Katz, whose MIP award is tied entirely to corporate performance and payout is 50% cash and 50% RSUs that vest over three years).

⁽³⁾ The Target amount is based on the MIP's target funding level of 100% upon achievement by the Company of 100% of certain Resort EBITDA targets for fiscal 2020, with the resulting funding applied to the NEO's target percentage of base salary and then paid out at the 100% target level for individual performance (other than for Mr. Katz, whose MIP award is tied entirely to corporate performance and payout is 50% cash and 50% RSUs that vest over three years).

⁽⁴⁾ The Maximum amount is based on the MIP's maximum funding level of 200% upon achievement by the Company of at least 120% of certain Resort EBITDA targets for fiscal 2020, with the resulting funding applied to the NEO's target percentage of base salary and then paid out at the 130% maximum level for individual performance (other than for Mr. Katz, whose MIP award is tied entirely to corporate performance and payout is 50% cash and 50% RSUs that vest over three years).

⁽⁵⁾ Represents SARs that vest in three equal annual installments beginning on the first anniversary of the date of grant. The exercise price of each SAR is equal to the closing price of our common stock on the date of grant, except in the case of the SARs award value granted to Mr. Katz for which the exercise price was 125% of the closing price of our common stock on the date of grant. Upon the exercise of a SAR, the actual number of shares the Company will issue to the NEO is equal the quotient of (i) the product of (x) the excess of the per share fair market value of our common stock on the date of exercise over the exercise price, multiplied by (y) the number of SARs exercised, divided by (ii) the per share fair market value of our common stock on the date of exercise, less any shares withheld to cover payment of applicable tax withholding obligations. The grants were made pursuant to the 2015 Plan.

⁽⁶⁾ The amounts shown represent the aggregate fair value of the award calculated as of the grant date in accordance with FASB ASC Topic 718. Assumptions used in the calculation of these amounts are included in note 17 to our audited financial statements for fiscal 2020, which are included in our Annual Report.

⁽⁷⁾ Represents RSUs that vest in three equal annual installments beginning on the first anniversary of the date of grant. The grants were made pursuant to the 2015 Plan. In the case of Mr. Katz, the number of shares includes 1,456 RSUs for 50% payment of Mr. Katz's total MIP award for fiscal 2019 and 4,768 RSUs as part of his long-term equity incentive award for fiscal 2020.

EMPLOYMENT AGREEMENTS

The Company has an employment agreement with Mr. Katz, which was approved by the Compensation Committee. No other NEO has an employment agreement with the Company.

Robert A. Katz, Chairman and Chief Executive Officer

The Company entered into an employment agreement with Mr. Katz on October 15, 2008, as amended on September 30, 2011 and April 11, 2013. The employment agreement had an initial term through October 15, 2011 and provides for automatic renewal for successive one year periods if neither party provides written notice of non-renewal to the other party not less than 60 days prior to the then-current scheduled expiration date. Under the employment agreement, the initial base salary was set at \$843,500, subject to annual adjustments by the Compensation Committee, though in no case may the base salary be reduced at any time below the then-current level. As part of the Company-wide wage reduction plan effective April 2, 2009, Mr. Katz waived this requirement and did not take any salary for a twelve month period. Effective April 1, 2010, Mr. Katz's salary was reinstated at 85% of his prior pre-wage reduction salary. Pursuant to the employment agreement, Mr. Katz also participates in the Company's MIP, as more fully described in the CD&A. Under the employment agreement, if the Company achieves specified performance targets for the year under the MIP, Mr. Katz's "target opportunity" will be no less than 100% of his base salary. The employment agreement provides that Mr. Katz's MIP award is to be paid 50% in cash and 50% in RSUs that vest annually over a three year period. Mr. Katz also receives other benefits and perquisites on the same terms as afforded to senior executives generally, including customary health, disability and insurance benefits, certain membership benefits at the Company's private clubs and participation in the Perquisite Fund Program.

The employment agreement also provides for certain payments in connection with the termination (including constructive termination) of Mr. Katz under certain circumstances, as more fully described under the heading "Potential Payments Upon Termination or Change in Control" below. The September 2011 amendment to his employment agreement eliminated his rights to (i) receive cash severance benefits upon his voluntary resignation within six months following a change in control, and (ii) be eligible to receive tax gross-up payments on severance and other benefits payable in connection with a change in control. The April 2013 amendment eliminated his rights to paid time off in connection with the Company's adoption of a flexible time off policy.

Mr. Katz's employment agreement contains standard provisions for non-competition and non-solicitation of the Company's managerial employees that become effective as of the date of Mr. Katz's termination of employment and that continue for two years thereafter. Mr. Katz is also subject to a permanent covenant to maintain confidentiality of the Company's confidential information.

OUTSTANDING EQUITY AWARDS AT FISCAL 2020 YEAR-END

The following table shows certain information regarding outstanding equity awards held by the NEOs as of July 31, 2020:

		Option Awards			Stock	Awards
Name	Number of Securities Underlying Unexercised Options / SARs Exercisable (#) ⁽¹⁾	Number of Securities Underlying Unexercised Options / SARs Unexercisable (#) ⁽¹⁾⁽²⁾	Option / SAR Exercise Price (\$) ⁽³⁾	Option / SAR Expiration Date	Number of Shares or Units of Stock That Have Not Vested (#) ⁽⁴⁾⁽⁵⁾	Market Value of Shares or Units of Stock That Have Not Vested (\$) ⁽⁶⁾
Robert A. Katz	100,583 (SARs) 100,583 (SARs) 81,340 (SARs) 81,340 (SARs) 21,611 (SARs) 49,063 (SARs) 18,527 (SARs) 42,385 (SARs) 45,528 (SARs) 9,876 (SARs) 3,909 (SARs)	4,938 (SARs) 7,818 (SARs) 22,827 (SARs)	54.07 67.59 68.98 86.23 87.18 108.98 107.42 134.28 200.70 285.05 357.66 295.19	9/21/2022 9/21/2022 9/26/2023 9/26/2023 9/23/2024 9/23/2024 9/25/2025 9/25/2025 9/23/2026 9/27/2027 9/27/2028 9/25/2029	2,201 2,988	422,658 573,786
Michael Z. Barkin	2,860 (SARs) 13,169 (SARs) 8,698 (SARs) 5,121 (SARs) 2,379 (SARs)	2,561 (SARs) 4,758 (SARs) 12,364 (SARs)	87.18 107.42 160.56 228.04 286.13 236.15	9/23/2024 9/25/2025 9/23/2026 9/27/2027 9/27/2028 9/25/2029	6,224 953 1,914	1,195,195 183,005 367,545
Patricia A. Campbell	1,755 (SARs) 10,843 (SARs) 11,002 (SARs) 9,271 (SARs) 12,723 (SARs) 7,458 (SARs) 4,567 (SARs) 2,379 (SARs)	2,284 (SARs) 4,758 (SARs) 12,364 (SARs)	41.43 54.07 68.98 87.18 107.42 160.56 228.04 286.13 236.15	4/15/2022 9/21/2022 9/26/2023 9/23/2024 9/25/2025 9/23/2026 9/27/2027 9/27/2028 9/25/2029	850 1,914	163,226 367,545
Kirsten A. Lynch	2,800 (SARs) 14,166 (SARs) 15,360 (SARs) 13,169 (SARs) 7,458 (SARs) 4,567 (SARs) 2,379 (SARs)	2,284 (SARs) 4,758 (SARs) 12,364 (SARs)	46.75 68.98 87.18 107.42 160.56 228.04 286.13 236.15	7/5/2021 9/26/2023 9/23/2024 9/25/2025 9/23/2026 9/27/2027 9/27/2028 9/25/2029	3,456 850 1,914	163,226 367,545
David T. Shapiro	8,440 (SARs) 2,907 (SARs) 1,641 (SARs)	1,453 (SARs) 3,281 (SARs) 8,526 (SARs)	107.42 228.04 286.13 236.15	9/25/2025 9/27/2027 9/27/2028 9/25/2029	3,456 541 1,358 2,384	103,888 260,777 457,800

⁽¹⁾ Represents exercisable or unexercisable SARs that vest in three equal annual installments beginning on the first anniversary of the date of grant. Upon the exercise of a SAR, the actual number of shares the Company will issue to the NEO is equal to the quotient of (i) the product of (x) the excess of the per share fair market value of our common stock on the date of exercise over the exercise price, multiplied by (y) the number of SARs exercised, divided by (ii) the per share fair market value of our common stock on the date of exercise, less any shares withheld to cover payment of applicable tax withholding obligations.

⁽²⁾ The grant dates and vesting dates of each unexercisable SAR award as of July 31, 2020 are as follows:

Name	Number of Unexercisable SARs	Grant Date	Vesting Schedule of Original Total Grant	Vesting Date (date award is vested in full)
Robert A. Katz	4,938	September 27, 2017	Equal annual installments over a three-year period beginning on anniversary of the date of grant.	September 27, 2020
	7,818	September 27, 2018	Equal annual installments over a three-year period beginning on anniversary of the date of grant.	September 27, 2021
	22,827	September 25, 2019	Equal annual installments over a three-year period beginning on anniversary of the date of grant.	September 25, 2022
Michael Z. Barkin	2,561	September 27, 2017	Equal annual installments over a three-year period beginning on anniversary of the date of grant.	September 27, 2020
	4,758	September 27, 2018	Equal annual installments over a three-year period beginning on anniversary of the date of grant.	September 27, 2021
	12,364	September 25, 2019	Equal annual installments over a three-year period beginning on anniversary of the date of grant.	September 25, 2022
Patricia A. Campbell	2,284	September 27, 2017	Equal annual installments over a three-year period beginning on anniversary of the date of grant.	September 27, 2020
	4,758	September 27, 2018	Equal annual installments over a three-year period beginning on anniversary of the date of grant.	September 27, 2021
	12,364	September 25, 2019	Equal annual installments over a three-year period beginning on anniversary of the date of grant.	September 25, 2022
Kirsten A. Lynch	2,284	September 27, 2017	Equal annual installments over a three-year period beginning on anniversary of the date of grant.	September 27, 2020
	4,758	September 27, 2018	Equal annual installments over a three-year period beginning on anniversary of the date of grant.	September 27, 2021
	12,364	September 25, 2019	Equal annual installments over a three-year period beginning on anniversary of the date of grant.	September 25, 2022
David T. Shapiro	1,453	September 27, 2017	Equal annual installments over a three-year period beginning on anniversary of the date of grant.	September 27, 2020
	3,281	September 27, 2018	Equal annual installments over a three-year period beginning on anniversary of the date of grant.	September 27, 2021
	8,526	September 25, 2019	Equal annual installments over a three-year period beginning on anniversary of the date of grant.	September 25, 2022

⁽³⁾ The exercise price of each SAR is equal to the closing price of our common stock on the date of grant, except for the Premium SARs granted to Mr. Katz with exercise prices of \$67.59, \$86.23, \$108.98, \$134.28, \$200.70, \$285.05, \$357.66 and \$295.19 which are equal to 125% of the closing price of our common stock on the date of grant.

⁽⁴⁾ Represents unvested RSUs that, unless otherwise specifically noted in footnote 5 below, vest in three equal annual installments beginning on the first anniversary of the date of grant.

⁽⁵⁾ The grant dates and vesting dates of RSUs that have not vested as of July 31, 2020 are as follows:

Name	Number of Unvested RSUs	Grant Date	Vesting Schedule of Original Total Grant	Vesting Date (date award is vested in full)
Robert A. Katz	2,201	September 27, 2017	Equal annual installments over a three-year period beginning on anniversary of the date of grant.	September 27, 2020
	2,988	September 27, 2018	Equal annual installments over a three-year period beginning on anniversary of the date of grant.	September 27, 2021
	6,224	September 25, 2019	Equal annual installments over a three-year period beginning on anniversary of the date of grant.	September 25, 2022
Michael Z. Barkin	953	September 27, 2017	Equal annual installments over a three-year period beginning on anniversary of the date of grant.	September 27, 2020
	1,914	September 27, 2018	Equal annual installments over a three-year period beginning on anniversary of the date of grant.	September 27, 2021
	3,456	September 25, 2019	Equal annual installments over a three-year period beginning on anniversary of the date of grant.	September 25, 2022
Patricia A. Campbell	850	September 27, 2017	Equal annual installments over a three-year period beginning on anniversary of the date of grant.	September 27, 2020
	1,914	September 27, 2018	Equal annual installments over a three-year period beginning on anniversary of the date of grant.	September 27, 2021
	3,456	September 25, 2019	Equal annual installments over a three-year period beginning on anniversary of the date of grant.	September 25, 2022
Kirsten A. Lynch	850	September 27, 2017	Equal annual installments over a three-year period beginning on anniversary of the date of grant.	September 27, 2020
	1,914	September 27, 2018	Equal annual installments over a three-year period beginning on anniversary of the date of grant.	September 27, 2021
	3,456	September 25, 2019	Equal annual installments over a three-year period beginning on anniversary of the date of grant.	September 25, 2022
David T. Shapiro	541	September 27, 2017	Equal annual installments over a three-year period beginning on anniversary of the date of grant.	September 27, 2020
	1,358	September 27, 2018	Equal annual installments over a three-year period beginning on anniversary of the date of grant.	September 27, 2021
	2,384	September 25, 2019	Equal annual installments over a three-year period beginning on anniversary of the date of grant.	September 25, 2022

⁽⁶⁾ The fair market value of these unvested RSU awards was determined based on the closing price of our common stock of \$192.03 per share on July 31, 2020, multiplied by the number of units.

OPTION EXERCISES AND STOCK VESTED IN FISCAL 2020

The following table shows for fiscal 2020 certain information regarding SAR exercises and stock vested during the last fiscal year with respect to the NEOs:

	Option Awai	rds	Stock Av	Stock Awards			
Name	Number of Shares Acquired on Exercise(#) ⁽¹⁾	Value Realized on Exercise(\$) ⁽²⁾	Number of Shares Acquired on Vesting(#) ⁽¹⁾	Value Realized on Vesting(\$) ⁽⁴⁾			
Robert A. Katz	142,384	20,671,309	(3) 9,557	2,279,353			
Michael Z. Barkin	8,000	1,149,280	2,925	695,681			
Patricia A. Campbell			2,677	636,551			
Kirsten A. Lynch	13,599	2,405,935	2,677	636,551			
David T. Shapiro	8,166	791,844	1,819	432,550			

⁽¹⁾ Represents the aggregate number of shares acquired on vesting or exercise, as applicable. The amounts shown do not reflect amounts withheld by the Company to satisfy tax withholding requirements or to satisfy the exercise price.

PENSION BENEFITS

The Company does not provide pension benefits or a defined contribution plan to the NEOs other than the Company's tax-qualified 401(k) plan.

⁽²⁾ The aggregate dollar value realized upon the exercise of options/SARs was computed by multiplying the difference between the closing price of the Company's common stock on the exercise date and the exercise price for the award by the number of awards exercised.

⁽³⁾ As stated in the Company's press release dated June 8, 2020, Mr. Katz exercised various SAR awards that were approaching their expiration date and donated both shares and proceeds received from the sale of shares to his family's charitable trust and foundation, which amount represented the full after-tax proceeds Mr. Katz received from such exercises.

⁽⁴⁾ The aggregate dollar value realized on the vesting of RSUs was computed by multiplying the closing price of the Company's common stock on the vesting date by the number of shares vested.

NONQUALIFIED DEFERRED COMPENSATION FOR FISCAL 2020

The following table shows for fiscal 2020 certain information regarding nonqualified deferred compensation benefits for the NEOs:

Name	Executive Contributions in Last FY(\$) ⁽¹⁾	Registrant Contributions in Last FY(\$)	Aggregate Earnings in Last FY(\$) ⁽²⁾	Aggregate Withdrawals/ Distributions(\$)	Aggregate Balance at Last FYE(\$) ⁽³⁾
Robert A. Katz		_	_		_
Michael Z. Barkin	_	_	_	_	_
Patricia A. Campbell	_	_	1,195	_	7,862
Kirsten A. Lynch	_	_	_	_	_
David T. Shapiro		_	_		_

- (1) Represents amount deferred during fiscal 2020, if any, which is reported as compensation to the NEO in the Summary Compensation Table. Although no amounts were deferred during fiscal 2020 for any NEO, Ms. Campbell made contributions prior to fiscal 2020.
- (2) None of the amounts set forth are reported in the Summary Compensation Table because above-market or preferential earnings are not available under the plan.
- (3) This amount reflects actual amounts reported and does not include accumulated earnings or withdrawals or distributions.

On September 15, 2000, Vail Associates, Inc., an indirect wholly-owned subsidiary of the Company, which we refer to in this section of the proxy statement as the Employer, adopted a Deferred Compensation Plan, which we refer to as the Grandfathered Plan, for the benefit of a select group of management or highly compensated employees, or participants. The Grandfathered Plan is not tax qualified. Section 409A of the Internal Revenue Code, enacted as part of the American Jobs Creation Act of 2004, sets forth specific tax requirements related to nonqualified deferred compensation plans, including the Grandfathered Plan. Rules under Section 409A were effective for nonqualified deferrals of compensation after December 31, 2004. As a result, after December 31, 2004, no new contributions were accepted into the Grandfathered Plan.

Effective January 1, 2005, the Employer began operating a new nonqualified deferred compensation plan designed to comply with Section 409A, which we refer to as the Plan. The Plan provides for two classes of participants. Class 1 participants may contribute to the Plan up to 95% of their base pay and up to 95% of any Employer-paid bonus. Class 2 participants may defer only an amount of base pay equal to any 401(k) compliance test refund. Effective January 1, 2007, all participants became eligible to defer up to 80% of their base salary (including an amount of base pay equal to any 401(k) compliance test refund) and 100% of any Employer-paid bonus. Members of the Board may contribute up to 100% of their director fees. All contributions made by participants are 100% vested. The Employer may, on an annual basis, elect to make matching and/or discretionary employer contributions, although to date, the Employer has not made any such contributions. Matching and discretionary contributions vest as determined by the Employer or the Plan's administrative committee, which we refer to in this section of the proxy statement as the Plan Committee. The Employer or the Plan Committee may accelerate the vesting on matching and/or discretionary Employer contributions at any time, and accelerated vesting will generally occur automatically upon a change in control as defined in Section 409A.

Under the Plan, all contributions for a Plan year are allocated among the following two types of accounts at the election of the Participant: Separation from Service accounts and Scheduled Distribution accounts. Separation from Service accounts are generally payable in a lump sum or installments six months following the termination of a Participant's employment. Scheduled Distribution accounts are generally payable as a lump sum at a designated date at least three years from the year of deferral. Participants have limited rights to delay distributions from either type of account, provided that the election to delay a distribution (i) is made at least twelve months prior to the date the distribution would otherwise have been made, and (ii) delays the distribution for at least five years. All accounts are payable immediately upon the Participant's disability or death. Participants generally have the right to receive an early distribution from their accounts only upon an unforeseeable emergency. Participants have the right to designate hypothetical investments for their accounts, and their accounts are credited with gains or losses in accordance with the Participants' selections.

All contributions are placed in a rabbi trust which restricts the Employer's use of and access to the contributions. However, all money in the rabbi trust remains subject to the Employer's general creditors in the event of bankruptcy. The trustee, Wells Fargo Bank, N.A., is entitled to invest the trust fund in accordance with guidelines established by the Employer. Currently, all assets are invested in a Trust-Owned Life Insurance policy. To the extent that the funds in the trust are insufficient to pay Plan benefits, the Employer is required to fund the difference.

The Plan Committee is charged with responsibility to select certain mutual funds, insurance company separate accounts, indexed rates or other methods, which we refer to as Measurement Funds, for purposes of crediting or debiting additional amounts

to Participants' account balances. Participants may elect one or more of these Measurement Funds for purposes of crediting or debiting additional amounts to his or her account balance. As necessary, the Plan Committee may discontinue, substitute or add a Measurement Fund. Each such action will take effect as of the first day of the first calendar quarter that begins at least thirty days after the day on which the Plan Committee gives Participants advance written notice of such change. Participants can change their Measurement Fund allocations daily. The Measurement Funds are valued daily at their net asset values.

Using the weighted average return methodology, the rate of return for the Plan, as a weighted portfolio, for the prior twelve-month period ended July 31, 2020 was 6.35%. The rate of return of the S&P 500 for that same period was 11.96%. For this purpose, the weighted portfolio is a weighted average percentage allocation based on the Plan sponsor's liability holdings for a given point in time, and the weighted average returns are calculated based on the weights assigned using the returns of the underlying funds. Actual account cash balances were not used in calculating this performance. The Plan does not provide for the payment of interest based on above-market rates.

POTENTIAL PAYMENTS UPON TERMINATION OR CHANGE-IN-CONTROL

The employment agreement with Mr. Katz and the Company's executive severance policy, which applies to Messrs. Barkin and Shapiro and Mmes. Campbell and Lynch, require us to provide certain compensation in the event of certain terminations of employment or upon a change in control of the Company. The employment agreement with Mr. Katz and the executive severance policy provide that the Company may terminate the executive at any time with or without cause. However, if the executive's employment is terminated without cause or terminated by the executive for good reason, then the executive shall be entitled, in exchange for a signed release, to receive compensation in the amounts and under the circumstances described below. In addition, the forms of equity award agreements used with all of our employees provide for the full acceleration of vesting of outstanding SARs, restricted stock and RSUs upon a change in control of the Company. In accordance with the employment agreement with Mr. Katz, if he breaches the post-employment non-competition or non-solicitation covenants to which he is subject under his employment agreement, then he must promptly reimburse the Company for any severance payments received from, or payable by, the Company.

The amounts shown in the tables below are estimates of the value of the payments and benefits each of our NEOs would have been entitled to receive had a termination event and/or a change in control of the Company occurred, effective as of July 31, 2020. The actual compensation to be paid to a NEO can only be determined at the time such NEO's employment is terminated and may vary based on factors such as the timing during the year of any such event, the Company's stock price and any changes to our benefit arrangements and policies.

Robert A. Katz, Chairman and Chief Executive Officer

Mr. Katz's employment agreement provides that upon (i) the giving of notice of non-renewal of the agreement by the Company or termination of employment by the Company without cause or (ii) termination of employment by Mr. Katz for good reason (as defined in the employment agreement), Mr. Katz is entitled to receive certain benefits (so long as he has executed a release in connection with his termination), including: (a) two years of then-current base salary payable in a lump sum; (b) a prorated MIP award (provided that performance targets are met) for the portion of the Company's fiscal year through the effective date of the termination or non-renewal, payable in lump sum; (c) one year of COBRA premiums for continuation of health and dental coverage, payable in a lump sum; and (d) full accelerated vesting of any RSUs, SARs or other equity awards held by Mr. Katz. If, within twelve months of the consummation of a change in control of the Company, (i) the Company terminates Mr. Katz without cause or gives notice of non-renewal of his agreement or (ii) Mr. Katz terminates his employment for good reason, Mr. Katz is entitled to receive (so long as he has executed a release in connection with his termination): (a) two years of then-current base salary payable in a lump sum; (b) a prorated MIP award (provided that performance targets are met) for the portion of the Company's fiscal year through the effective date of the termination or non-renewal, payable in lump sum; (c) an amount equal to the cash MIP award paid to Mr. Katz in the prior year, payable in lump sum; and (d) to the extent not already vested, full accelerated vesting of any RSUs, SARs or other equity awards held by Mr. Katz.

The following table describes the estimated potential compensation to Mr. Katz upon termination or a change in control of the Company:

Executive Benefits and Payments ⁽¹⁾	Termination without Cause or Resignation for Good Reason	Change in Control	Termination following Change in Control ⁽²⁾
Base Salary	2,004,158		2,004,158
SAR/RSU Acceleration	2,191,574	2,191,574	
MIP Award	1,002,079	_	1,318,194
Health Insurance	28,432		
Total	\$ 5,226,243	\$ 2,191,574	\$ 3,322,352

- (1) Assumes the following: (a) base salary equal to \$1,002,079 is in effect as of the assumed termination or change in control date of July 31, 2020; (b) executive's unvested RSUs and SARs at July 31, 2020 would be subject to accelerated vesting on that date (when the closing price per share of our common stock was \$192.03); and (c) all Company targets under the MIP are met and executive's pro rata MIP award payable as of the termination date is the target amount indicated under Non-Equity Incentive Plan Awards in the Grants of Plan-Based Awards Table above.
- (2) Benefits triggered upon termination without cause or resignation for good reason would apply in the same manner following a change in control when the new owners are bound by the terms of the employment agreement, except that equity awards would have already accelerated in full upon the change in control event.

Michael Z. Barkin, Executive Vice President and Chief Financial Officer

Pursuant to the Company's executive severance policy, Mr. Barkin is entitled to receive severance payments upon certain terminations of employment. In addition, Mr. Barkin is entitled to receive payments upon a termination occurring within a certain period of time following a change in control.

The following table describes the estimated potential compensation to Mr. Barkin upon termination or a change in control of the Company:

Executive Benefits and Payments ⁽¹⁾	Termination without Cause or Resignation for Good Reason		Cha	nge in Control	Termination followi Change in Control	
Base Salary	\$	569,250	\$	_	\$	569,250
SAR/RSU Acceleration		_		1,214,206		_
MIP Award		_				_
Health Insurance		<u> </u>		<u> </u>		<u> </u>
Total	\$	569,250	\$	1,214,206	\$	569,250

- (1) Assumes the following: (a) base salary equal to \$569,250 is in effect as of the assumed termination or change in control date of July 31, 2020; (b) executive's unvested SARs and RSUs at July 31, 2020 would be subject to accelerated vesting on that date (when the closing price per share of our common stock was \$192.03); and (c) MIP award payable under the executive severance policy upon a termination following a change in control is equal to the most recent MIP award paid to the executive.
- (2) Benefits triggered upon termination without cause or resignation for good reason would apply in the same manner following a change in control pursuant to the Company's executive severance policy when the new owners are bound by the terms of the executive severance policy, except that equity awards would have already accelerated in full upon the change in control event.

Patricia A. Campbell, President - Mountain Division

Pursuant to the Company's executive severance policy, Ms. Campbell is entitled to receive severance payments upon certain terminations of employment. In addition, Ms. Campbell is entitled to receive payments upon a termination occurring within a certain period of time following a change in control.

The following table describes the estimated potential compensation to Ms. Campbell upon termination or a change in control of the Company:

Executive Benefits and Payments ⁽¹⁾	Termination without Cause or Resignation for Good Reason			nge in Control	ation following ge in Control ⁽²⁾
Base Salary	\$	569,250	\$		\$ 569,250
SAR/RSU Acceleration				1,194,427	_
MIP Award					
Health Insurance					
Total	\$	569,250	\$	1,194,427	\$ 569,250

- (1) Assumes the following: (a) base salary equal to \$569,250 is in effect as of the assumed termination or change in control date of July 31, 2020; (b) executive's unvested SARs and RSUs at July 31, 2020 would be subject to accelerated vesting on that date (when the closing price per share of our common stock was \$192.03); and (c) MIP award payable under the executive severance policy upon a termination following a change in control is equal to the most recent MIP award paid to the executive.
- (2) Benefits triggered upon termination without cause or resignation for good reason would apply in the same manner following a change in control pursuant to the Company's executive severance policy when the new owners are bound by the terms of the executive severance policy, except that equity awards would have already accelerated in full upon the change in control event.

Kirsten A. Lynch, Executive Vice President and Chief Marketing Officer

Pursuant to the Company's executive severance policy, Ms. Lynch is entitled to receive severance payments upon certain terminations of employment. In addition, Ms. Lynch is entitled to receive payments upon a termination occurring within a certain period of time following a change in control.

The following table describes the estimated potential compensation to Ms. Lynch upon termination or a change in control of the Company:

Executive Benefits and Payments ⁽¹⁾	Termination without Cause or Resignation for Good Reason		Change in Control		Termination following Change in Control ⁽²⁾	
Base Salary	\$	569,250	\$	_	\$	569,250
SAR/RSU Acceleration				1,194,427		_
MIP Award				_		_
Health Insurance		_				_
Total	\$	569,250	\$	1,194,427	\$	569,250

- (1) Assumes the following: (a) base salary equal to \$569,250 is in effect as of the assumed termination or change in control date of July 31, 2020; (b) executive's unvested SARs and RSUs at July 31, 2020 would be subject to accelerated vesting on that date (when the closing price per share of our common stock was \$192.03); and (c) MIP award payable under the executive severance policy upon a termination following a change in control is equal to the most recent MIP award paid to the executive.
- (2) Benefits triggered upon termination without cause or resignation for good reason would apply in the same manner following a change in control pursuant to the Company's executive severance policy when the new owners are bound by the terms of the executive severance policy, except that equity awards would have already accelerated in full upon the change in control event.

David T. Shapiro, Executive Vice President, General Counsel and Secretary

Pursuant to the Company's executive severance policy, Mr. Shapiro is entitled to receive severance payments upon certain terminations of employment. In addition, Mr. Shapiro is entitled to receive payments upon a termination occurring within a certain period of time following a change in control.

The following table describes the estimated potential compensation to Mr. Shapiro upon termination or a change in control of the Company:

Executive Benefits and Payments ⁽¹⁾	Termination without Cause or Resignation for Good Reason		Change in Control		Termination following Change in Control ⁽²⁾	
Base Salary	\$	517,500	\$		\$	517,500
SAR/RSU Acceleration		_		822,464		
MIP Award		_		_		
Health Insurance		_		_		
Total	\$	517,500	\$	822,464	\$	517,500

- (1) Assumes the following: (a) base salary equal to \$517,500 is in effect as of the assumed termination or change in control date of July 31, 2020; (b) executive's unvested SARs and RSUs at July 31, 2020 would be subject to accelerated vesting on that date (when the closing price per share of our common stock was \$192.03); and (c) MIP award payable under the executive severance policy upon a termination following a change in control is equal to the most recent MIP award paid to the executive.
- (2) Benefits triggered upon termination without cause or resignation for good reason would apply in the same manner following a change in control pursuant to the Company's executive severance policy when the new owners are bound by the terms of the executive severance policy, except that equity awards would have already accelerated in full upon the change in control event.

SECURITIES AUTHORIZED FOR ISSUANCE UNDER EQUITY COMPENSATION PLANS

The following table summarizes the Company's equity compensation plans as of July 31, 2020:

Plan Category	(a) Number of securities to be issued upon exercise of outstanding options, warrants and rights ⁽¹⁾⁽²⁾ (in thousands)	(b) Weighted average exercise price of outstanding options, warrants and rights		(c) Number of securities remaining available for future issuance under equity compensation plans (excluding securities reflected in column (a)) (in thousands)	
Equity compensation plans approved by security holders	1,191	\$	138.59	3,224	
Equity compensation plans not approved by security holders	_		_	_	
Total	1,191	\$	138.59	3,224	

⁽¹⁾ Includes 130,000 RSUs that are not included in the calculation of the Weighted-Average Exercise Price in column (b).

⁽²⁾ Includes the gross number of shares underlying outstanding SARs. Upon the exercise of a SAR, the actual number of shares we will issue to the participant is equal the quotient of (i) the product of (x) the excess of the per share fair market value of our common stock on the date of exercise over the exercise price, multiplied by (y) the number of SARs exercised, divided by (ii) the per share fair market value of our common stock on the date of exercise, less any shares withheld to cover payment of applicable tax withholding obligations.

PAY RATIO DISCLOSURE

As required by Section 953(b) of the Dodd-Frank Wall Street Reform and Consumer Protection Act and Item 402(u) of Regulation S-K (we refer to the statute and the regulation collectively as the "pay ratio rule"), we are providing the ratio of the annual total compensation of Mr. Katz, our Chief Executive Officer, to the annual total compensation of our median employee. The pay ratio included in this information is a reasonable estimate calculated in a manner consistent with the pay ratio rule.

To calculate the pay ratio, we determined our median employee as of July 31, 2020, which is the last day of our fiscal 2020. On July 31, 2020, we had 11,303 employees, 6,993 of which were year-round employees and 4,310 of which were seasonal employees.

To identify the "median employee" for the purposes of this disclosure, we analyzed, for all of the individuals employed by us as of July 31, 2020, or as of June 30, 2020 in the case of Australian employees, the compensation that we paid to each of those individuals for the 12-month period ending on that date. We considered each employee's "compensation" to consist of (i) the employee's total gross earnings for a 12-month period ending on July 31, 2020 or June 30, 2020 (in the case of Australia), plus (ii) the estimated amount of the Company's contributions for that period to the retirement plans in which the employee participates based upon the employee's deferral elections on the date identified. For our Canadian employees, the rate of pay was converted to U.S. Dollars using a conversion rate US\$1.0000 to CAD\$0.7531. For our Australian employees, the rate of pay was converted to U.S. Dollars using a conversion rate of US\$1.0000 to AUS\$0.7233. No cost-of-living adjustments were made.

Total Annual Compensation of our CEO in fiscal 2020 was \$2,789,897 and was based on the compensation reportable in the Summary Compensation Table according to applicable instructions and interpretations. When compared to the total annual compensation for our median employee of \$35,777, this results in a pay ratio of 78:1.

The nature of our operations requires the use of many seasonal and part-time employees who do not work year round, and accordingly, we are providing a supplemental disclosure annualizing the compensation of such employees. To identify the "median employee" for purposes of this supplemental disclosure, we analyzed, for all of the individuals employed by use as of July 31, 2020, or as of June 30, 2020 in the case of Australian employees, the compensation that we paid to each of those individuals for the 12-month period ending on that date. We considered each employee's "compensation" to consist of (i) the employee's total gross earnings for the 12-month period ending July 31, 2020 or June 30, 2020 (in the case of Australia), plus (ii) the estimated amount of the Company's contributions for that period to the retirement plans in which the employee participates. The compensation for seasonal or part-time employees who were not employed by us for the entire 12-month period was annualized to reflect compensation for a comparable period (or 2,080 hours worked during the year). The same Canadian and Australian dollar currency conversion rates as stated above were used for this supplemental disclosure. No cost-of-living adjustments were made.

Using the total annual compensation of our CEO in fiscal 2020 of \$2,789,897 as presented in the Summary Compensation Table, when compared to the total annualized compensation for our median employee as of July 31, 2020 of \$42,412, the results in a pay ratio of 66:1.

PROPOSAL 2. RATIFICATION OF THE SELECTION OF INDEPENDENT REGISTERED PUBLIC ACCOUNTING FIRM

SELECTION OF INDEPENDENT REGISTERED PUBLIC ACCOUNTING FIRM

The Audit Committee has selected, and the Board has ratified the selection of, PricewaterhouseCoopers LLP to serve as our independent registered public accounting firm for fiscal 2021, and has further directed that management submit the selection of independent auditors for ratification by the stockholders at the annual meeting. PricewaterhouseCoopers LLP has been the Company's independent registered public accounting firm since 2002. PricewaterhouseCoopers LLP expects to have a representative at the annual meeting who will have the opportunity to make a statement and who will be available to answer appropriate questions.

Neither the Company's Bylaws nor other governing documents or law require stockholder ratification of the selection of PricewaterhouseCoopers LLP as the Company's independent registered public accounting firm. However, the Audit Committee is submitting the selection of PricewaterhouseCoopers LLP to the stockholders for ratification as a matter of good corporate practice. If the stockholders fail to ratify the selection, the Audit Committee will reconsider whether or not to retain PricewaterhouseCoopers LLP. It is understood that even if the selection is ratified, the Audit Committee, in its discretion, may direct the appointment of a new independent accounting firm at any time during the year if the Audit Committee believes that such a change would be in the best interests of the Company and its stockholders.

FEES BILLED TO VAIL RESORTS BY PRICEWATERHOUSECOOPERS LLP DURING FISCAL 2020 AND FISCAL 2019

Audit Fees. Audit fees (including expenses) billed (or billable) to the Company by PricewaterhouseCoopers LLP for the audit of our annual financial statements included in our Form 10-K and the review of the financial statements included in our Forms 10-Q with respect to fiscal 2020 and fiscal 2019 were \$2,896,000 and \$2,910,500, respectively. For both fiscal years, such fees included fees for PricewaterhouseCoopers LLP's examination of the effectiveness of the Company's internal control over financial reporting.

Audit-Related Fees. There were no audit related fees billed by PricewaterhouseCoopers LLP with respect to fiscal 2020 and fiscal 2019.

Tax Fees. Tax fees billed or billable by PricewaterhouseCoopers LLP with respect to fiscal 2020 were \$178,400. In fiscal 2019, there were \$12,000 of tax fees billed by PricewaterhouseCoopers LLP. Such fees for fiscal 2020 were related to tax services provided to the Company in connection with international tax compliance.

All Other Fees. All other fees (including expenses) billed by PricewaterhouseCoopers LLP with respect to fiscal 2020 and fiscal 2019 were \$5,100 and \$4,500, respectively. Such fees were related to software licensing fees for technical research tools.

The Audit Committee determined that the provision of services other than audit services by PricewaterhouseCoopers LLP was compatible with maintaining PricewaterhouseCoopers LLP's independence.

The Audit Committee has the sole authority to approve all audit engagement fees and terms and pre-approve all audit and permissible non-audit services provided by the Company's independent registered public accounting firm. The Audit Committee has delegated authority to the Chair of the Audit Committee to pre-approve services between Audit Committee meetings, which must be reported to the full Audit Committee at its next meeting. Fees for permissible non-audit services that are not pre-approved must be less than 5% of total fees paid. For fiscal 2020 and fiscal 2019, all of the fees included under the headings "Tax Fees" and "All Other Fees" above were pre-approved by the Audit Committee.

THE BOARD RECOMMENDS THAT YOU VOTE "FOR" THE RATIFICATION OF THE SELECTION OF PRICEWATERHOUSECOOPERS LLP AS THE COMPANY'S INDEPENDENT REGISTERED PUBLIC ACCOUNTING FIRM FOR THE FISCAL YEAR ENDING JULY 31, 2021.

PROPOSAL 3. ADVISORY VOTE TO APPROVE EXECUTIVE COMPENSATION

As required by Section 14A of the Exchange Act, we are asking stockholders to approve an advisory resolution, commonly referred to as a "say-on-pay" resolution, approving our executive compensation as reported in this proxy statement. As described in the CD&A section of this proxy statement, our executive compensation program is designed to incentivize achievement of short- and long-term Company and individual performance. We believe this compensation approach aligns the interests of our executive officers with those of our stockholders.

The Compensation Committee has structured our executive compensation program to achieve the following key objectives:

- *Emphasizing Pay-for-Performance*. Emphasize pay-for-performance by tying annual and long-term compensation incentives to achievement of specified performance objectives or overall stock performance.
- Attracting, Retaining and Motivating. Attract, retain and motivate talented executives who will determine our long-term success through a program competitive with compensation paid by companies in the same market for executive talent.
- Rewarding Contributions and Creating Long-Term Value. Recognize and reward contributions of all employees, including executive officers, in achieving strategic goals and business objectives, while aligning the program with stockholder interests.

We encourage stockholders to read the CD&A (as well as the other tables and narrative disclosures included in this proxy statement), which describes in more detail how our executive compensation program operates and is designed to achieve our compensation objectives, including through the use of annual incentive awards, long-term equity awards, a high percentage of compensation that is variable or "at-risk" and performance-based stock awards for our CEO. The Compensation Committee and the Board believe that the policies and procedures articulated in the CD&A are effective in achieving our goals and that the compensation of our named executive officers reported in this proxy statement has supported and contributed to the Company's recent and long-term success and is aligned with the interests of our stockholders.

At the 2019 annual meeting, we submitted a "say-on-pay" resolution to our stockholders. Our stockholders approved this proposal with approximately 86% of the votes cast on the proposal voting in favor of the resolution. Because our Board views the annual advisory vote as a good corporate governance practice, and because at our 2017 annual meeting approximately 93% of the votes cast on the frequency proposal were in favor of an annual advisory vote, we are again asking stockholders to approve the compensation of our NEOs as disclosed in this proxy statement. The Board currently believes that holding an annual say-on-pay vote is the most appropriate policy for the Company, consistent with the overwhelming preference indicated by our stockholders at the 2017 annual meeting. Therefore we expect that the next say on pay vote will occur at the 2021 annual meeting of stockholders.

Accordingly, the Board unanimously recommends that stockholders approve the following advisory resolution at the annual meeting:

"RESOLVED, that the compensation paid to the named executive officers of Vail Resorts, Inc., as disclosed pursuant to the rules of the Securities and Exchange Commission, including the CD&A, compensation tables and related narrative discussion, is hereby APPROVED."

Although this vote is advisory and is not binding on the Company, the Compensation Committee will take into account the outcome of the vote when considering future executive compensation decisions.

THE BOARD RECOMMENDS THAT YOU VOTE "FOR" THE APPROVAL OF EXECUTIVE COMPENSATION.

THE ANNUAL MEETING AND VOTING - QUESTIONS AND ANSWERS

How can stockholders attend the annual meeting?

Due to the public health impact of the COVID-19 pandemic and to support the health and well-being of our stockholders, employees and directors, this year's annual meeting will be held entirely online. Only such stockholders as of the close of business on October 7, 2020, their proxy holders, and our invited guests may attend the Annual Meeting. To participate in the virtual annual meeting, visit www.virtualshareholdermeeting.com/MTN2020 and log in using the 16-digit control number printed in the box marked by the arrow on your proxy card. If you encounter any difficulties accessing the virtual meeting during the check-in or course of the annual meeting, please call (855) 449-0991.

What is the agenda for the annual meeting?

The annual meeting will include a discussion of and voting on matters described in the Notice of 2020 Annual Meeting of Stockholders and Proxy Statement and a brief question and answer session. The question and answer session will be limited only to questions relating to the proposals set forth in the Notice and Proxy Statement. We will not be providing a business update or answering any business or company performance related questions at the annual meeting as we will be releasing our results for the first quarter of fiscal 2021 the following week and holding an investor call to discuss the results at such time. If you wish to submit a question relating to the proposals set forth in the Notice and Proxy Statement, immediately before or during the meeting, log into the virtual meeting platform at www.virtualshareholdermeeting.com/MTN2020, type your question into the "Ask a Question" field, and click "Submit."

What is the difference between a stockholder of record and a "street name" holder?

If your shares of the Company's common stock are registered directly in your name with the Company's transfer agent, EQ Shareowner Services, then you are a stockholder of record.

If your shares are not held in your name, but rather are held through an intermediary, such as in an account at a brokerage firm or by a bank, trustee or other nominee, then you are the beneficial owner of shares held in "street name." However, as a beneficial owner, you have the right to direct your broker or other nominee regarding how to vote the shares held in your account.

Who is entitled to vote at or attend the annual meeting?

Holders of record and street name holders (subject to the requirements below) of our common stock and the Exchangeable Shares (as defined below) as of the close of business on October 7, 2020, which we refer to as the record date, are entitled to vote. On the record date, we had 40,249,124 shares of common stock outstanding and 35,607 Exchangeable Shares outstanding. Each share, including each Exchangeable Share, is entitled to one vote on each item being voted on at the annual meeting. You are entitled to attend the annual meeting only if you were a stockholder, joint holder or holder of Exchangeable Shares as of the record date or you hold a valid proxy for the annual meeting.

If you are a stockholder of record:

If you are a stockholder of record, you may vote at the virtual meeting or vote by proxy. Whether or not you plan to attend the annual meeting, we urge you to vote by proxy in advance of the annual meeting over the telephone or on the Internet as instructed in the Notice of Internet Availability of Proxy Materials to ensure your vote is counted.

If you are a street name holder:

If you are a street name holder, you may not vote your shares at the virtual annual meeting unless you request and obtain a valid proxy from your broker or other nominee and follow the instructions on how to attend the virtual meeting. If you want to attend the virtual annual meeting, but not vote at the meeting, you must also follow the instructions of your broker or other nominee on how to attend the virtual meeting. Whether or not you plan to attend the annual meeting, we urge you to vote by proxy or otherwise instruct your nominee how to vote on your behalf in advance of the annual meeting in accordance with the instructions provided by your bank, broker, trustee or other nominee.

How do I vote my shares?

If you are a stockholder of record of our common shares:

By Telephone or the Internet

Stockholders of record can vote their shares via telephone or the Internet as instructed in the Notice of Internet Availability of Proxy Materials. The telephone and Internet procedures are designed to authenticate a stockholder's identity, to allow stockholders to vote their shares and confirm that their instructions have been properly recorded.

The telephone and Internet voting facilities will close at 11:59 p.m., Eastern Time, on December 2, 2020.

By Mail

Stockholders who elect to vote by mail should request a paper proxy card by telephone or Internet and should complete, sign and date their proxy cards and mail them in the pre-addressed envelopes that accompany the delivery of paper proxy cards. Proxy cards submitted by mail must be received by the time of the meeting in order for your shares to be voted.

By Participating in the Virtual Annual Meeting

Stockholders of record who wish to vote electronically at the virtual annual meeting may visit www.virtualshareholdermeeting.com/MTN2020, log in using the 16-digit control number printed in the box marked by the arrow on your proxy card, click on the vote button on the screen and follow the instructions provided.

If you are a street name holder of our common shares:

By Telephone or the Internet

If your broker or other nominee provides for a means to submit your voting instructions by telephone or the Internet, you will be provided with directions on doing so by your broker or other nominee.

By Mail

Street name holders may vote by mail by requesting a paper voting instruction card according to the instructions contained in the materials received from your broker or other nominee.

By Participating in the Virtual Annual Meeting

Street name holders who wish to vote electronically at the virtual annual meeting may visit www.virtualshareholdermeeting.com/MTN2020, log in using the 16-digit control number printed in the box marked by the arrow on your proxy card, click on the vote button on the screen and follow the instructions provided.

If you are a holder of record of the Whistler Blackcomb exchangeable shares:

Holders of exchangeable shares, which we refer to as the "Exchangeable Shares," issued by Whistler Blackcomb Holdings, Inc. (formerly known as 1068877 B.C. Ltd.), a Canadian subsidiary of ours ("Exchangeco"), are receiving these proxy materials in accordance with the provisions of the Exchangeable Shares and the Voting and Exchange Trust Agreement (the "Trust Agreement"), dated as of October 16, 2016, among the Company, 1089881 B.C. Ltd., Exchangeco and Computershare Trust Company of Canada (the "Trustee"). The Exchangeable Shares are exchangeable for shares of the Company's common stock on a one-for-one basis.

In accordance with the Trust Agreement, holders of Exchangeable Shares are effectively provided with voting rights for each Exchangeable Share that are nearly equivalent to the voting rights applicable to a share of the Company's common stock, and holders are entitled to instruct the Trustee as to how to vote their Exchangeable Shares. The Trustee holds one share of the Company's preferred stock designated as the "Special Voting Share." The Special Voting Share entitles the Trustee to vote on matters in which holders of the Company's common stock are entitled to vote. The Special Voting Share is entitled to a number of votes equal to the number of Exchangeable Shares outstanding on the record date for determining holders of the Company's common stock entitled to vote and for which the Trustee has received voting instructions from the holders of such Exchangeable Shares. The Special Voting Share shall vote together with the holders of the Company's common stock as a single class.

In accordance with the terms of the Trust Agreement, the Company has undertaken to perform the obligations of the Trustee and has authorized Broadridge Financial Solutions, Inc. ("*Broadridge*") to collect and receive directly the votes from the holders of the Exchangeable Shares on its behalf. Based upon the foregoing, holders of Exchangeable shares are entitled to cast up to 35,607 votes at the annual meeting. However, Broadridge will receive and tabulate each vote attached to the Exchangeable Shares

only on the basis of instructions received from the holders of record of the Exchangeable Shares. In the absence of instructions from a holder as to voting, Broadridge will not include the Exchangeable Shares held by such holder in the vote.

If you are a holder of record of Exchangeable Shares, you can vote your Exchangeable Shares:

By Telephone or the Internet

Holders of Exchangeable Shares of record can vote their shares via telephone or the Internet as instructed in the Notice of Internet Availability of Proxy Materials. The telephone and Internet procedures are designed to authenticate a stockholder's identity, to allow stockholders to vote their shares and confirm that their instructions have been properly recorded.

The telephone and Internet voting facilities will close at 11:59 p.m., Eastern Time, on December 2, 2020.

By Mail

Holders of Exchangeable Shares who elect to vote by mail should request a paper proxy card by telephone or Internet and should complete, sign and date their proxy cards and mail them in the pre-addressed envelopes that accompany the delivery of paper proxy cards. Proxy cards submitted by mail must be received by the time of the meeting in order for your Exchangeable Shares to be voted.

By Participating in the Virtual Annual Meeting

Holders of Exchangeable Shares who wish to vote electronically at the virtual annual meeting may visit www.virtualshareholdermeeting.com/MTN2020, log in using the 16-digit control number printed in the box marked by the arrow on your proxy card, click on the vote button on the screen and follow the instructions provided. You may also instruct Broadridge to give a proxy to a designated representative of the Company to exercise such voting rights.

Only holders of Exchangeable Shares whose names appear on the records of Exchangeco as the registered holders of Exchangeable Shares on the record date are entitled to exercise voting rights in respect of their Exchangeable Shares at the annual meeting. If on the record date your Exchangeable Shares were held not in your name, but rather in the name of a nominee, then you are the beneficial owner of Exchangeable Shares held in "street name" and these proxy materials, if you have received them, are being forwarded to you by that nominee. The nominee holding your account is considered to be the stockholder of record for purposes of voting your Exchangeable Shares. As a beneficial owner, you have the right to direct your nominee on how to vote your Exchangeable Shares in accordance with the instructions provided by your nominee.

Can I change my vote?

If you are a stockholder of record of common stock, you may change your vote at any time prior to the vote at the annual meeting by:

- providing timely delivery of a later-dated proxy (including by telephone or Internet vote);
- providing timely written notice of revocation to our Secretary at 390 Interlocken Crescent, Broomfield, Colorado 80021; or
- attending the virtual annual meeting and voting electronically.

To be timely, later dated proxy cards and written notices if revocation is submitted by mail, must be received by the time of the annual meeting. In order to change your vote by telephone or Internet, you must do so before the telephone and Internet voting facilities close at 11:59 p.m., Eastern Time, on December 2, 2020.

If you are a street name holder of common stock, you may change your vote by timely submitting new voting instructions to your broker or other nominee following the instructions they provided, or, if you have obtained a valid proxy from your broker or other nominee giving you the right to vote your shares, by attending the virtual meeting and voting electronically.

If you are a holder of Exchangeable Shares, you may revoke your voting instructions to Broadridge in accordance with the voting direction provided by Broadridge.

How many shares must be present or represented to conduct business at the annual meeting?

The quorum requirement for holding the annual meeting and transacting business is that holders of a majority of the issued and outstanding common stock that is entitled to vote must be present virtually or represented by proxy. Both abstentions and broker non-votes described below are counted for the purpose of determining the presence of a quorum. If there is no quorum, the holders of a majority of shares present at the virtual meeting or represented by proxy may adjourn the annual meeting to another date.

How are abstentions treated?

Abstentions are counted for purposes of determining whether a quorum is present. For purposes of determining whether the stockholders have approved a matter, abstentions are not treated as votes cast affirmatively or negatively, and therefore do not have any effect on the outcome of a matter to be voted on at the annual meeting that requires an affirmative vote of a majority of the votes cast by holders of our common stock present virtually or by proxy at the annual meeting. A "majority of votes cast" means the number of "FOR" votes exceeds the number of "AGAINST" votes.

What are the voting requirements?

Proposal 1—Election of Directors

In the election of directors named in this proxy statement, you may vote "FOR" one or more of the nominees or your vote may be "AGAINST" one or more of the nominees. Alternatively, you may vote "ABSTAIN" with respect to one or more nominees. You may not cumulate your votes for the election of directors. To be elected, each director nominee requires a majority of the votes cast for his or her election, which means that each director nominee must receive more votes cast "FOR" than "AGAINST" that director nominee. Abstentions are not treated as voting on this proposal. If stockholders do not elect a nominee who is already serving as a director, Delaware law provides that the director would continue to serve on the Board as a "holdover director," rather than causing a vacancy, until a successor is duly elected or until the director resigns. Under our Corporate Governance Guidelines and as permitted by our Bylaws, each director has submitted an advance, contingent resignation that the Board may accept if stockholders do not elect the director. In that situation, our Nominating & Governance Committee would make a recommendation to the Board about whether to accept or reject the resignation, or whether to take other action. The Board will promptly publicly disclose its decision regarding the director's resignation.

Proposal 2—Ratification of Selection of PricewaterhouseCoopers LLP

In the ratification of the selection of PricewaterhouseCoopers LLP as the Company's independent registered public accounting firm for the fiscal year ending July 31,2021, you may vote "FOR," "AGAINST" or "ABSTAIN." This proposal requires the affirmative vote of a majority of those shares present virtually or represented by proxy, entitled to vote, and actually voting on the proposal at the annual meeting. Abstentions are not treated as voting on this proposal.

Proposal 3—Advisory Vote to Approve Executive Compensation

In the advisory vote to approve executive compensation, you may vote "FOR," "AGAINST" or "ABSTAIN." This proposal requires the affirmative vote of a majority of those shares present virtually or represented by proxy, entitled to vote, and actually voting on the proposal at the annual meeting. Abstentions are not treated as voting on this proposal. The vote is advisory, and therefore not binding on the Company, the Compensation Committee or the Board. However, the Compensation Committee will review the voting results and take them into consideration when making future decisions regarding executive compensation as it deems appropriate.

What are "broker non-votes"?

If you hold shares in street name through a broker and do not provide your broker with voting instructions, your shares may constitute "broker non-votes." Generally, broker non-votes occur on a matter when a broker is not permitted to vote on that matter without instructions from the beneficial owner and instructions are not given by the beneficial owner. In tabulating the voting result for any particular proposal, shares that constitute broker non-votes are considered present for purpose of determining a quorum but are not considered entitled to vote or votes cast on that proposal. Thus, a broker non-vote will make a quorum more readily attainable, but, broker non-votes will not affect the outcome of any matter being voted on at the annual meeting, assuming that a quorum is obtained.

If your shares are held in street name and you do not instruct your broker on how to vote your shares, your brokerage firm, in its discretion, may either leave your shares unvoted or vote your shares on "routine" matters. The proposal to ratify the selection of our independent registered public accounting firm for the current fiscal year (Proposal 2) is considered a routine matter. Under the rules of the New York Stock Exchange, or the NYSE, the election of directors (Proposal 1) and the advisory vote to approve executive compensation (Proposal 3) are not considered routine matters and, consequently, without your voting instructions, your broker cannot vote your uninstructed shares on these proposals.

Who will serve as inspector of elections?

The inspector of elections will be a representative from Broadridge Financial Solutions, Inc.

Who will bear the cost of soliciting votes for the annual meeting?

The Company is soliciting your proxy, and we will bear the cost of soliciting proxies. In addition to the original solicitation of proxies, proxies may be solicited personally, by telephone or other means of communication, by our directors and employees. Directors and employees will not be paid any additional compensation for soliciting proxies.

We may reimburse brokers holding common stock in their names or in the names of their nominees for their expenses in sending proxy material to the beneficial owners of such common stock.

What does it mean if I receive more than one Notice of Internet Availability of Proxy Materials?

If you receive more than one Notice of Internet Availability of Proxy Materials, it means that you have multiple accounts at the transfer agent or with brokers or other nominees. Please vote all of your shares as described herein, or follow the instructions received from each broker or other nominee, to ensure that all of your shares are voted.

What if I submit a proxy but do not make specific choices?

If a proxy is voted by telephone or Internet, or is signed and returned by mail without choices specified, in the absence of contrary instructions, the shares of common stock represented by such proxy will be voted as recommended by the Board, and will be voted in the proxy holders' discretion as to other matters that may properly come before the annual meeting.

How can I find out the results of the voting at the annual meeting?

Preliminary voting results will be announced at the annual meeting. Final voting results will be reported in a Form 8-K, which will be filed with the SEC following the annual meeting.

Annual Meeting Materials

The Notice of Internet Availability of Proxy Materials, Notice of Annual Meeting, this proxy statement and the Annual Report have been made available to all stockholders and holders of Exchangeable Shares entitled to Notice of Internet Availability of Proxy Materials and entitled to vote at the annual meeting. The Annual Report is not incorporated into this Proxy Statement and is not considered proxy-soliciting material.

STOCKHOLDER PROPOSALS FOR 2021 ANNUAL MEETING

The deadline for stockholders to submit proposals pursuant to Rule 14a-8 of the Exchange Act for inclusion in the Company's proxy statement and proxy for the 2021 annual meeting of stockholders is June 23, 2021. Such proposals must be received at the Company's principal executive offices no later than such date.

If you wish to nominate a director or submit a proposal for consideration at the Company's 2021 annual meeting of stockholders that is not to be included in next year's proxy materials, your proposal or nomination must be submitted in writing to the Secretary of the Company not later than September 4, 2021 nor earlier than August 5, 2021. You are also advised to review our Bylaws, which contain additional requirements about advance notice of stockholder proposals and director nominations. Such notices must be in accordance with the procedures described in our Bylaws. You can obtain a copy of our Bylaws by writing the Secretary at the address shown on the cover of this proxy statement.

HOUSEHOLDING OF PROXY MATERIALS

The SEC has adopted rules that permit companies and intermediaries, such as brokers, to satisfy the delivery requirements for proxy statements and annual reports with respect to two or more stockholders sharing the same address by delivering a single proxy statement addressed to those stockholders. This process, which is commonly referred to as "householding," potentially means extra convenience for stockholders and cost savings for companies.

This year, a number of brokers with account holders who are Company stockholders may be "householding" our proxy materials to the extent such stockholders have given their prior express or implied consent in accordance with SEC rules. A single Notice of Internet Availability of Proxy Materials, proxy statement and Annual Report (if you requested one) will be delivered to multiple stockholders sharing an address unless contrary instructions have been received from the affected stockholders. Once you have received notice from your broker that they will be "householding" communications to your address, "householding" will continue until you are notified otherwise or until you revoke your consent. If, at any time, you no longer wish to participate in householding and would prefer to receive a separate Notice of Internet Availability of Proxy Materials, proxy statement and Annual Report, please notify your broker to discontinue householding and direct your written request to receive a separate Notice of Internet Availability of Proxy Materials, proxy statement and Annual Report to the Company at: Vail Resorts, Inc., Attention:

Investor Relations, 390 Interlocken Crescent, Broomfield, Colorado, 80021, or by calling (303) 404-1800. Stockholders who currently receive multiple copies of the Notice of Internet Availability of Proxy Materials, proxy statement and Annual Report at their address and would like to request householding of their communications should contact their broker.

OTHER MATTERS

At the date of this proxy statement, the Board has no knowledge of any business other than that described herein which will be presented for consideration at the annual meeting. In the event any other business is presented at the annual meeting, the persons named in the enclosed proxy will vote such proxy thereon in accordance with their judgment in the best interests of the Company.

David T. Shapiro

anil T. S.

Executive Vice President, General Counsel & Secretary

October 21, 2020

A copy of the Company's Annual Report on Form 10-K for the fiscal year ended July 31, 2020 is available without charge upon written request to: Secretary, Vail Resorts, Inc., 390 Interlocken Crescent, Broomfield, Colorado 80021.

UNITED STATES SECURITIES AND EXCHANGE COMMISSION WASHINGTON, D.C. 20549

FORM 10-K

For the fiscal year ended July 31, 2020

or

TRANSITION REPORT PURSUANT TO SECTION 13 OR 15(d) OF THE SECURITIES EXCHANGE ACT OF 1934
VI 1/37

For the transition period from to

Commission File Number: 001-09614

VAILRESORTS°

EXPERIENCE OF A LIFETIME™

Vail Resorts, Inc.

(Exact name of registrant as specified in its charter)

Delaware	51-0291762
(State or other jurisdiction of incorporation or organization)	(I.R.S. Employer Identification No.)
390 Interlocken Crescent	
Broomfield, Colorado	80021
(Address of principal executive offices)	(Zip Code)
(303) 404-1800	
(Registrant's telephone number, including area code)	_

Securities registered pursuant to Section 12(b) of the Act:

Title of each class	Trading Symbol	Name of each exchange on which registered
Common Stock, \$0.01 par value	MTN	New York Stock Exchange

Securities registered pursuant to Section 12(g) of the Act:

None (Title of class)

Indicate by check mark if the registrant is a well-known seasoned issuer, as defined in Rule 405 of the Securities Act. 🗵 Yes 🗆 No

Indicate by check mark if the registrant is not required to file reports pursuant to Section 13 or Section 15(d) of the Act. \square Yes \boxtimes No

Indicate by check mark whether the registrant (1) has filed all reports required to be filed by Section 13 or 15(d) of the Securities Exchange Act of 1934 during the preceding 12 months (or for such shorter period that the registrant was required to file such reports) and (2) has been subject to such filing requirements for the past 90 days.

▼ Yes □ No		
•	ant has submitted electronically every Interactive Data File required to be subregazed. 405 of this chapter) during the preceding 12 months (or for such shorter periodiles).	
reporting company, or an emerging growth	ant is a large accelerated filer, an accelerated filer, a non-accelerated filer, a sr company. See the definitions of "large accelerated filer," "accelerated filer," "sr company" in Rule 12b-2 of the Exchange Act.	
Large accelerated filer x	Accelerated filer	
Non-accelerated filer	Smaller reporting company	
	Emerging growth company	
	y check mark if the registrant has elected not to use the extended transition period accounting standards provided pursuant to Section 13(a) of the Exchange Accounting transition period accounting standards provided pursuant to Section 13(a) of the Exchange Accounting transitions are supported by the extended transition period accounting transition accounting tr	
,	t has filed a report on and attestation to its management's assessment of the effective gunder Section 404(b) of the Sarbanes-Oxley Act (15 U.S.C. 7262(b)) by the registed its audit report.	
Indicate by check mark whether the registra ☐ Yes ☒ No	ant is a shell company (as defined in Rule 12b-2 of the Act).	
55 5	and non-voting common equity held by non-affiliates of the registrant, based of the New York Stock Exchange Composite Tape on January 31, 2020 (the	

business day of the registrant's most recently completed second fiscal quarter) was \$9,336,675,376.

As of September 21, 2020, 40,189,225 shares of the registrant's common stock were outstanding.

DOCUMENTS INCORPORATED BY REFERENCE

Portions of the registrant's definitive Proxy Statement for its 2020 Annual Meeting of Stockholders to be filed with the Securities and Exchange Commission within 120 days of July 31, 2020 are incorporated by reference herein into Part III, Items 10 through 14, of this Annual Report.

Table of Contents

	<u>PART I</u>	
Item 1.	Business	<u>4</u>
Item 1A.	Risk Factors	<u>18</u>
Item 1B.	Unresolved Staff Comments	<u>33</u>
Item 2.	Properties	<u>33</u>
Item 3.	Legal Proceedings	<u>36</u>
Item 4.	Mine Safety Disclosures	<u>36</u>
	<u>PART II</u>	
Item 5.	Market for Registrant's Common Equity, Related Stockholder Matters and Issuer Purchases of Equity Securities	<u>37</u>
Item 6.	Selected Financial Data	<u>38</u>
Item 7.	Management's Discussion and Analysis of Financial Condition and Results of Operations	<u>41</u>
Item 7A.	Quantitative and Qualitative Disclosures About Market Risk	<u>66</u>
Item 8.	Financial Statements and Supplementary Data	<u>67</u>
Item 9.	Changes in and Disagreements With Accountants on Accounting and Financial Disclosure	<u>112</u>
Item 9A.	Controls and Procedures	<u>112</u>
Item 9B.	Other Information	<u>113</u>
	<u>PART III</u>	
Item 10.	Directors, Executive Officers and Corporate Governance	<u>113</u>
Item 11.	Executive Compensation	<u>113</u>
Item 12.	Security Ownership of Certain Beneficial Owners and Management and Related Stockholder Matters	<u>113</u>
Item 13.	Certain Relationships and Related Transactions, and Director Independence	<u>114</u>
Item 14.	Principal Accounting Fees and Services	<u>114</u>
	<u>PART IV</u>	
Item 15.	Exhibits, Financial Statement Schedules	<u>114</u>
Item 16.	Form 10-K Summary	117

FORWARD-LOOKING STATEMENTS

Except for any historical information contained herein, the matters discussed or incorporated by reference in this Annual Report on Form 10-K (this "Form 10-K") contain certain forward-looking statements within the meaning of the federal securities laws. These statements relate to analyses and other information, available as of the date hereof which are based on forecasts of future results and estimates of amounts not yet determinable. These statements also relate to our contemplated future prospects, developments and business strategies.

These forward-looking statements are identified by their use of terms and phrases such as "anticipate," "believe," "could," "estimate," "expect," "intend," "may," "plan," "predict," "project," "will" and similar terms and phrases, including references to assumptions. Although we believe that our plans, intentions and expectations reflected in or suggested by such forward-looking statements are reasonable, we cannot assure you that such plans, intentions or expectations will be achieved. Important factors that could cause actual results to differ materially from our forward-looking statements include, but are not limited to:

- the ultimate duration of COVID-19 and its short-term and long-term impacts on consumer behaviors, the economy generally, and our business and results of operations, including the ultimate amount of refunds that we would be required to refund to our pass product holders for qualifying circumstances under our recently launched Epic Coverage program;
- the willingness of our guests to travel due to terrorism, the uncertainty of military conflicts or outbreaks of contagious diseases (such as the current outbreak of COVID-19), and the cost and availability of travel options and changing consumer preferences or willingness to travel;
- prolonged weakness in general economic conditions, including adverse effects on the overall travel and leisure related industries;
- unfavorable weather conditions or the impact of natural disasters;
- risks related to our reliance on information technology, including our failure to maintain the integrity of our customer or employee data and our ability to adapt to technological developments or industry trends;
- risks related to cyber-attacks;
- the seasonality of our business combined with adverse events that may occur during our peak operating periods;
- competition in our mountain and lodging businesses;
- the high fixed cost structure of our business;
- our ability to fund resort capital expenditures;
- risks related to a disruption in our water supply that would impact our snowmaking capabilities and operations;
- our reliance on government permits or approvals for our use of public land or to make operational and capital improvements;
- risks related to federal, state, local and foreign government laws, rules and regulations;
- risks related to changes in security and privacy laws and regulations which could increase our operating costs and adversely affect our ability to market our products, properties and services effectively;
- risks related to our workforce, including increased labor costs, loss of key personnel and our ability to hire and retain a sufficient seasonal workforce;
- adverse consequences of current or future legal claims;
- a deterioration in the quality or reputation of our brands, including our ability to protect our intellectual property and the risk of accidents at our mountain resorts;
- our ability to successfully integrate acquired businesses, or that acquired businesses may fail to perform in accordance with expectations, including Peak Resorts, Hotham, Falls Creek or future acquisitions;
- our ability to satisfy the requirements of Section 404 of the Sarbanes-Oxley Act of 2002 with respect to acquired businesses;
- risks associated with international operations;
- fluctuations in foreign currency exchange rates where the Company has foreign currency exposure, primarily the Canadian and Australian dollars, as compared to the U.S. dollar;
- changes in accounting judgments and estimates, accounting principles, policies or guidelines or adverse determinations by taxing authorities, as well as risks associated with uncertainty of the impact of tax reform legislation in the United States;
- risks related to our indebtedness and our ability to satisfy our debt service requirements under our outstanding debt including our unsecured senior notes, which could reduce our ability to use our cash flow to fund our operations, capital expenditures, future business opportunities and other purposes;
- a materially adverse change in our financial condition; and
- other risks and uncertainties included under Part I, Item 1A. "Risk Factors" in this document.

All forward-looking statements attributable to us or any persons acting on our behalf are expressly qualified in their entirety by these cautionary statements.

If one or more of these risks or uncertainties materialize, or if underlying assumptions prove incorrect, our actual results may vary materially from those expected, estimated or projected. Given these uncertainties, users of the information included or incorporated by reference in this Form 10-K, including investors and prospective investors, are cautioned not to place undue reliance on such forward-looking statements. Actual results may differ materially from those suggested by the forward-looking statements that we make for a number of reasons including those described above and in Part I, Item 1A. "Risk Factors" of this Form 10-K. All forward-looking statements are made only as of the date hereof. Except as may be required by law, we do not intend to update these forward-looking statements, even if new information, future events or other circumstances have made them incorrect or misleading.

PART I

ITEM 1. BUSINESS

General

Vail Resorts, Inc., together with its subsidiaries, is referred to throughout this document as "we," "us," "our" or the "Company."

Vail Resorts, Inc., a Delaware corporation, was organized as a holding company in 1997 and operates through various subsidiaries. Our operations are grouped into three business segments: Mountain, Lodging and Real Estate, which represented approximately 87%, 13% and 0%, respectively, of our net revenue for our fiscal year ended July 31, 2020 ("Fiscal 2020").

As of July 31, 2020, our Mountain segment operates thirty-seven world-class destination mountain resorts and regional ski areas (collectively, our "Resorts"). Additionally, the Mountain segment includes ancillary services, primarily including ski school, dining and retail/rental operations.

In the Lodging segment, we own and/or manage a collection of luxury hotels and condominiums under our RockResorts brand; other strategic lodging properties and a large number of condominiums located in proximity to our North American mountain resorts; National Park Service ("NPS") concessionaire properties including the Grand Teton Lodge Company ("GTLC"), which operates destination resorts in Grand Teton National Park; a Colorado resort ground transportation company and mountain resort golf courses.

We refer to "Resort" as the combination of the Mountain and Lodging segments. Our Real Estate segment owns, develops and sells real estate in and around our resort communities.

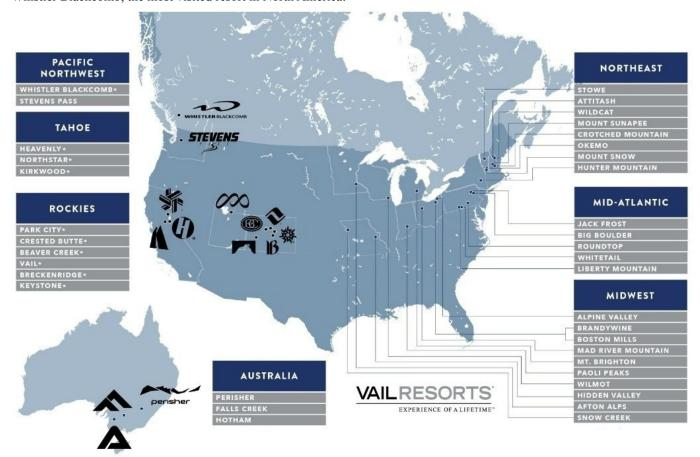
For financial information and other information about the Company's segments and geographic areas, see Item 7. "Management's Discussion and Analysis of Financial Condition and Results of Operations" and Item 8. "Financial Statements and Supplementary Data."

COVID-19 Impact

On March 14, 2020, we announced a temporary closure of our North American Resorts and retail/rental operations as a result of the COVID-19 pandemic and as a precautionary measure for the safety of our guests and employees beginning on March 15, 2020. Subsequently on March 17, 2020, we announced the early closure of the 2019/2020 North American ski season for our North American Resorts, lodging properties and retail stores. Additionally, the ongoing impacts of the COVID-19 pandemic resulted in restrictions, limitations or closures of our 2020 Australian ski area operations and 2020 North American summer operations. Two of our Australian ski areas, Mount Hotham and Falls Creek, opened for their 2020 winter season on July 6, 2020, but we decided to close them four days later due to a "stay at home" order put in place by the Victorian government and specifically for the Melbourne metropolitan area, which represents the majority of visitors for Mount Hotham and Falls Creek, as a result of a reemergence of COVID-19 in the region. These actions and the risks, trends and uncertainties related to COVID-19 are discussed in further detail throughout this document because the COVID-19 pandemic has had a significant adverse impact on our results of operations for Fiscal 2020 and is expected to have a continued negative impact on our results of operations for the year ending July 31, 2021 ("Fiscal 2021").

Mountain Segment

In the Mountain segment, the Company operates the following 37 destination mountain resorts and regional ski areas, including six resorts within the top ten most visited resorts in the United States for the 2019/2020 North American ski season, as well as Whistler Blackcomb, the most visited resort in North America:



*Denotes a destination mountain resort, which generally receives a meaningful portion of skier visits from long-distance travelers, as opposed to our regional ski areas, which tend to generate skier visits predominantly from their respective local markets.

Our Mountain segment derives revenue through the sale of lift tickets, including pass products, as well as a comprehensive offering of amenities available to guests, including ski and snowboard lessons, equipment rentals and retail merchandise sales, a variety of dining venues, private club operations and other winter and summer recreational activities. In addition to providing extensive guest amenities, we also lease some of our owned and leased commercial space to third party operators to add unique restaurants and retail stores to the mix of amenities at the base of our resorts.

Many of our destination mountain resorts are year-round mountain resorts that provide a comprehensive resort experience to a diverse clientele with an attractive demographic profile. We offer a broad complement of winter and summer recreational activities, including skiing, snowboarding, snowshoeing, snowtubing, sightseeing, mountain biking, guided hiking, zip lines, challenge ropes courses, alpine slides, mountain coasters, children's activities and other recreational activities. Collectively, our Resorts are located in close proximity to population centers totaling over 100 million people.

Destination Mountain Resorts

The below U.S. visitation data for the 2019/2020 ski season is representative of visitation through mid-March 2020, at which point our Resorts closed early for the season as a result of the COVID-19 pandemic, and therefore the visitation results are not necessarily comparable to a full ski season.

Rocky Mountains (Colorado and Utah Resorts)

• Breckenridge Ski Resort ("Breckenridge") - the most visited mountain resort in the United States ("U.S.") for the 2019/2020 ski season with five interconnected peaks offering an expansive variety of terrain for every skill level, including access to above tree line intermediate and expert terrain, and progressive and award-winning terrain parks.

- Park City Resort ("Park City") the second most visited mountain resort in the U.S. for the 2019/2020 ski season and
 the largest by acreage in the U.S. Park City offers 7,300 acres of skiable terrain for every type of skier and snowboarder
 and offers guests an outstanding ski experience with fine dining, ski school, retail and lodging.
- Vail Mountain Resort ("Vail Mountain") the third most visited mountain resort in the U.S. for the 2019/2020 ski season. Vail Mountain offers some of the most expansive and varied terrain in North America with approximately 5,300 skiable acres including seven world renowned back bowls and the resort's rustic Blue Sky Basin.
- Keystone Resort ("Keystone") the fourth most visited mountain resort in the U.S. for the 2019/2020 ski season and home to the highly renowned A51 Terrain Park, as well as the largest area of night skiing in Colorado. Keystone also offers guests a unique skiing opportunity through guided snow cat ski tours accessing five bowls. Keystone is a premier destination for families with its "Kidtopia" program focused on providing activities for kids on and off the mountain.
- Beaver Creek Resort ("Beaver Creek") the ninth most visited mountain resort in the U.S. for the 2019/2020 ski season.
 Beaver Creek is a European-style resort with multiple villages and also includes a world renowned children's ski school program focused on providing a first-class experience with unique amenities such as a dedicated children's gondola.
- Crested Butte Mountain Resort ("Crested Butte") acquired in September 2018, Crested Butte is located in southwest Colorado and includes over 1,500 skiable acres and over 3,000 feet of vertical drop. Crested Butte is known for its historic town, iconic mountain peaks and legendary skiing and riding terrain.

Pacific Northwest (British Columbia, Canada)

• Whistler Blackcomb ("Whistler Blackcomb") - located in the Coast Mountains of British Columbia, Canada, approximately 85 miles from the Vancouver International Airport, Whistler Blackcomb is the most visited and largest year-round mountain resort in North America, with two mountains connected by the PEAK 2 PEAK gondola, which combined offer over 200 marked runs, over 8,000 acres of terrain, 14 alpine bowls, three glaciers and one of the longest ski seasons in North America. In the summer Whistler Blackcomb offers a variety of activities, including hiking trails, a bike park and sightseeing. Whistler Blackcomb is a popular destination for international visitors and was home to the 2010 Winter Olympics.

Lake Tahoe Resorts

- Heavenly Mountain Resort ("Heavenly") the tenth most visited mountain resort in the U.S. for the 2019/2020 ski season.
 Heavenly is located near the South Shore of Lake Tahoe with over 4,800 skiable acres, straddling the border of California and Nevada and offers unique and spectacular views of Lake Tahoe. Heavenly offers great nightlife, including its proximity to several casinos.
- Northstar Resort ("Northstar") located near the North Shore of Lake Tahoe, Northstar is the premier luxury mountain resort destination near Lake Tahoe which offers premium lodging, a vibrant base area and over 3,000 skiable acres. Northstar's village features high-end shops and restaurants, a conference center and a 9,000 square-foot skating rink.
- Kirkwood Mountain Resort ("Kirkwood") located about 35 miles southwest of South Lake Tahoe, offering a unique location atop the Sierra Crest, Kirkwood is recognized for offering some of the best high alpine advanced terrain in North America with 2,000 feet of vertical drop and over 2,300 acres of terrain.

Regional Ski Areas

Our ski resort network allows us to connect guests with drive-to access and destination resort access on a single season pass product. Building a presence near major metropolitan areas with large populations enables us to drive advanced commitment pass sales among a broad array of guests.

Northeast

We own and operate eight regional ski areas in the Northeast that we believe provide a compelling regional and local connection to guests within driving distance from the New York, Boston and the greater New England markets. Stowe is the premier, highend regional ski area in the Northeast offering outstanding skiing and an exceptional base area experience. Okemo and Mount Snow are compelling regional destinations serving guests in the New York metropolitan area and throughout New England. Hunter Mountain is a day-trip ski area primarily serving the New York metropolitan area. Additionally, we own four ski areas in New Hampshire serving guests throughout New England.

Mid-Atlantic (Pennsylvania)

We own and operate five ski areas in the Mid-Atlantic region serving guests in Philadelphia, Southern New Jersey, Baltimore and Washington D.C. Our presence in the region allows us to offer compelling local options and easy overnight weekend and holiday trips to our premium Northeast regional ski areas, which are within driving distance from these markets.

Midwest

We own and operate ten ski areas in the Midwest that draw guests from Chicago, Detroit, Minneapolis, St. Louis, Indianapolis, Cleveland, Columbus, Kansas City and Louisville. Located within close proximity to major metropolitan markets, these ski areas provide beginners with easy access to beginner ski programs and offer night skiing for young adults and families. Additionally, the proximity of these ski areas allows for regular usage by avid skiers.

Pacific Northwest (U.S.)

Stevens Pass Resort ("Stevens Pass") - acquired in August 2018, Stevens Pass is located less than 85 miles from Seattle and sits on the crest of Washington State's Cascade Range. Stevens Pass offers terrain for all levels across 1,125 acres of skiable terrain.

Australia

Australia is an important market for both domestic skiing during the Australian winter and as a source of international visitation to the Northern Hemisphere in the Australian off-season, with over one million estimated Australian skier visits annually to North America, Europe and Japan. We own three of the five largest ski areas in Australia, which we serve with the Epic Australia Pass, an Australian dollar denominated pass product marketed specifically to Australian guests. Perisher, located in New South Wales, is the largest ski resort in Australia and targets guests in the Sydney metropolitan area and the broader New South Wales market, while Falls Creek and Mount Hotham are two of the largest ski areas in Victoria and target guests in the Melbourne metropolitan area and the broader Victoria market.

Ski Industry/Competition

There are approximately 770 ski areas in North America with approximately 475 in the U.S., ranging from small ski area operations that service day skiers to large resorts that attract both day skiers and destination resort guests looking for a comprehensive vacation experience. During the 2019/2020 North American ski season, combined skier visits for all ski areas in North America were approximately 68.2 million, which was lower than historical levels due to the COVID-19 pandemic and resulting early resort closures in March across the United States and Canada. During the 2018/2019 North American ski season (the ski season immediately prior to the outbreak of the COVID-19 pandemic), combined skier visits for all ski areas in North America were approximately 79.7 million. Our North American Resorts had approximately 12.4 million skier visits during the 2019/2020 ski season, representing approximately 18.2% of North American skier visits.

There is limited opportunity for development of new destination ski resorts due to the limited private lands on which ski areas can be built, the difficulty in obtaining the appropriate governmental approvals to build on public lands and the significant capital needed to construct the necessary infrastructure. As such, there have been virtually no new destination ski resorts in North America for over 35 years, which has and should continue to allow the best-positioned destination resorts to benefit from future industry growth. Our resorts compete with other major destination mountain resorts, including, among others, Aspen Snowmass, Copper Mountain, Mammoth, Deer Valley, Snowbird, Squaw Valley USA, Killington, Sierra at Tahoe, Steamboat, Jackson Hole and Winter Park, as well as other ski areas in Colorado, California, Nevada, Utah, the Pacific Northwest, the Northeast, Southwest and British Columbia, Canada, and other destination ski areas worldwide as well as non-ski related vacation options and destinations. Additionally, our pass products compete with other multi-resort frequency and pass products in North America, including the IKON Pass, the Mountain Collective Pass and various regional and local pass products.

The ski industry statistics stated in this section have been derived primarily from data published by Colorado Ski Country USA, Canadian Ski Council, Kottke National End of Season Surveys as well as other industry publications.

Our Competitive Strengths

Our premier resorts and business model differentiate our Company from the rest of the ski industry. We own and operate some of the most iconic, branded destination mountain resorts in geographically diverse and important ski destinations in Colorado, Utah, Lake Tahoe and the Pacific Northwest, including British Columbia, Canada. These resorts are complemented by regional ski areas in the Northeast, Pacific Northwest, Midwest and Mid-Atlantic regions, which are strategically positioned near key U.S. population centers, as well as three ski areas in Australia. Through our data-driven marketing analytics and personalized marketing capabilities, we target increased penetration of ski pass products, providing our guests with a strong value proposition in return for guests committing to ski at our resorts prior to, or very early into the ski season, which we believe attracts more guests to our resorts. We

believe we invest in more capital improvements than our competitors and we create synergies by operating multiple resorts, which enhances our profitability by enabling customers to access our network of resorts with our pass products. Most of our destination mountain resorts located in the U.S. typically rank in the most visited ski resorts in the U.S. (six of the top ten for the 2019/2020 U.S. ski season), and most of our destination mountain resorts consistently rank in the top ranked ski resorts in North America according to industry surveys, which we attribute to our ability to provide a high-quality experience.

We believe the following factors contribute directly to each Resort's success:

Exceptional Mountain Experience

World-Class Mountain Resorts and Integrated Base Resort Areas

Our mountain resorts offer a multitude of skiing and snowboarding experiences for the beginner, intermediate, advanced and expert levels. Each mountain resort is fully integrated into expansive resort base areas offering a broad array of lodging, dining, retail, nightlife and other amenities, some of which we own or manage, to our guests.

· Snow Conditions

Our Resorts in the Rocky Mountain region of Colorado and Utah, the Sierra Nevada Mountains in Lake Tahoe and the Coast Mountains in British Columbia, Canada receive average annual snowfall between 20 and 39 feet. Even in these areas which receive abundant snowfall, we have invested in significant snowmaking systems that help provide a more consistent experience, especially in the early season. During Fiscal 2020, we completed significant investments in our snowmaking systems in Colorado that transformed the early-season terrain experience at Vail, Keystone and Beaver Creek. Our other ski areas receive less snowfall than our western North American mountain resorts, but we have invested in snowmaking operations at these resorts in order to provide a consistent experience for our guests. Additionally, we provide several hundred acres of groomed terrain at each of our mountain resorts with extensive fleets of snow grooming equipment.

Lift Service

We systematically upgrade our lifts and put in new lifts to increase uphill capacity and streamline skier traffic to maximize the guest experience. In the past several years, we have installed or upgraded several high speed chairlifts and gondolas across our mountain resorts, including:

- upgrading the Daisy and Brooks fixed-grip lifts at Stevens Pass to four-person high-speed lifts;
- upgrading the Teocalli fixed-grip lift at Crested Butte to a four-person high-speed lift;
- installing a new four-person lift at Park City, Over and Out;
- replacing the Leichardt T-bar lift at Perisher with a new four-person lift;
- installing a new 10-person gondola running from the base to the top of Blackcomb Mountain, replacing the Wizard and Solar four person chairs with a single state-of-the-art gondola;
- upgrading the four-person Emerald express lift to a high speed six-person lift on Whistler Mountain;
- upgrading the three-person fixed grip Catskinner lift to a four-person high speed lift at Blackcomb Mountain;
- upgrading the fixed-grip High Meadow lift to a four-person high speed lift at the Canyons area of Park City;
- replacing the Galaxy two-person lift with a three-person lift at Heavenly,
- replacing each of the Northwoods lift at Vail Mountain, the Peak 10 Falcon SuperChair at Breckenridge and the Montezuma lift at Keystone with new high speed, six-passenger lifts; and
- upgrading the Drink of Water lift at Beaver Creek with a new high speed, four-person lift.

On April 1, 2020 we announced a reduction in our capital plan for calendar year 2020 in order to maintain a strong liquidity position in response to the COVID-19 pandemic. The vast majority of these savings will result from the deferral of many of our discretionary capital projects. We are planning to defer all new chair lifts, terrain expansions and other mountain and base area improvements, while continuing with the vast majority of our maintenance capital spending.

· Terrain Parks

Our mountain resorts and urban ski areas are committed to leading the industry in terrain park design, education and events for the growing segment of freestyle skiers and snowboarders. Each of our mountain resorts has multiple terrain parks that include progressively-challenging features. These park structures, coupled with freestyle ski school programs, promote systematic learning from basic to professional skills.

Commitment to the Guest Experience

Our focus is to provide quality service at every touch point of the guest journey. Prior to arrival at our mountain resorts, guests can receive personal assistance through our full-service, central reservations group and through our comprehensive websites to book desired lodging accommodations, lift tickets and pass products, ski school lessons, equipment rentals, activities and other resort services. Upon arrival, our resort staff serve as ambassadors to engage guests, answer questions and create a customer-focused environment. We offer EpicMix, an online and mobile application that, through radio frequency technology, captures a guest's activity on the mountain (e.g. number of ski days, vertical feet skied and chairlift activity); allows a guest to share his or her experience, photos and accomplishments with family and friends on social networks; allows guests to access real time lift line wait times; and allows our ski school instructors to certify the attainment of certain skills and ski levels. We also offer the world's first digital mountain assistant ("EMMA"), which uses artificial intelligence and natural language processing to offer information on everything from grooming, lift line wait times and parking, in addition to recommendations on rentals, lessons and dining options. We have also invested in lift ticket express fulfillment through new mobile technology by allowing lift ticket purchasers that buy online to bypass the ticket window. Additionally, we are focused on improving the guest ski/snowboard rental experience by eliminating the need for a guest to wait in several lines with the recent introduction of a new "pod" concept in several of our high-volume locations.

We also solicit guest feedback through a variety of surveys and results, which are used to ensure high levels of customer satisfaction, understand trends and develop future resort programs and amenities. We then utilize this guest feedback to help us focus our capital spending and operational efforts to the areas of the greatest need.

Season Pass & Epic Day Pass Products

We offer a variety of pass products, primarily season pass and Epic Day Pass products, for all of our Resorts that are marketed towards both out-of-state and international ("Destination") guests as well as in-state and local ("Local") guests. These pass products are available for purchase prior to the start of the ski season, offering our guests a better value in exchange for their commitment to ski at our Resorts before the season begins. Our pass program drives strong customer loyalty and mitigates exposure to more weather sensitive guests, leading to greater revenue stability and allowing us to capture valuable guest data. Additionally, our pass product customers typically ski more days each season than those guests who do not buy pass products, which leads to additional ancillary spending. Our pass products generated approximately 51% of our total lift revenue for Fiscal 2020, which includes the effects of the early closure of our Resorts as well as the deferral of approximately \$121 million of pass product revenue from Fiscal 2020 into Fiscal 2021 as a result of pass credits that we offered to 2019/2020 pass holders who renewed for the 2020/2021 ski season. In addition, our pass products attract new guests to our Resorts. Sales of pass products are a key component of our overall Mountain segment revenue and help create strong synergies among our Resorts. Our pass products range from providing access for a certain number of days to one or a combination of our Resorts to our Epic Pass which provides unrestricted and unlimited access to all of our Resorts. The Epic Day Pass is a customizable one- to seven-day pass product, purchased in advance of the season, for those skiers and riders who expect to ski a certain number of days during the season. All of our various pass product options can be found on our consumer website www.snow.com. Information on our websites does not constitute part of this document.

As part of our continued strategy to drive pass product sales and create a stronger connection between key skier markets and our iconic destination mountain resorts, we have continued to expand our portfolio of properties in recent years. In September 2019, we acquired Peak Resorts, Inc., which added 17 regional ski areas strategically located near key U.S. population centers in the Northeast, Mid-Atlantic and Midwest regions. In April 2019, we acquired Falls Creek and Hotham, located in Victoria, Australia, expanding our portfolio of Australian ski resorts to complement Perisher, which we acquired in June 2015. Australia is an important international ski market, estimated to generate more than one million skier visits annually to resorts in North America, Japan and Europe. Stevens Pass in Washington State, acquired in August 2018, is located 85 miles from Seattle and 250 miles from Whistler Blackcomb, a world-renowned international skiing destination which receives more than two million skier visits each year, which we acquired in October 2016. We have also made strategic acquisitions of mountain resorts located in the Northeast U.S. recently, including Okemo in Vermont (acquired in September 2018), Mount Sunapee in New Hampshire (acquired in September 2018) and Stowe in Vermont (acquired in June 2017). These ski areas are premier, high-end ski destinations for skiers and snowboarders on the East Coast, which draw visitors from New York City, Boston and the broader Northeast skier population. Additionally, we enter into strategic long-term season pass alliance agreements with third-party mountain resorts including Telluride Ski Resort in Colorado, Sun Valley Resort in Idaho, Snowbasin Resort in Utah, Hakuba Valley and Rusutsu Resort in Japan,

Resorts of the Canadian Rockies in Canada, Les 3 Vallées in France, 4 Vallées in Switzerland, Skirama Dolomiti in Italy and Ski Arlberg in Austria, which further increases the value proposition of our pass products.

As a result of the COVID-19 pandemic, we closed our North American Resorts and retail stores beginning on March 15, 2020. To encourage our pass product holders to renew their pass purchases for next season following the early closures this spring, we announced a credit offer for all existing 2019/2020 North American ski season pass product holders to purchase 2020/2021 North American ski season pass products at a discount (the "Credit Offer"). The Credit Offer provides discounts ranging from a minimum of 20% to a maximum of 80% for season pass holders, depending on the number of days the pass holder used their pass product during the 2019/2020 season and a credit, with no minimum, but up to 80% for multi-day pass products, such as the Epic Day Pass, based on total unused days. We also announced that we would be implementing a reservation system for our 34 North American Resorts for the 2020/2021 North American ski season, which will only be available for pass holders during the early season (paid lift tickets will not be sold until December 8, 2020).

For the upcoming 2020/2021 North American ski season, we have introduced Epic Mountain Rewards; a program which gives pass product holders a discount of 20% off on-mountain food and beverage, lodging, group ski and ride school lessons, equipment rentals and more at the Company's North American Resorts. Epic Mountain Rewards is available for everyone who purchases an Epic Pass, Epic Local Pass, Epic Day Pass, Epic Military Pass and most of our other pass products, regardless of whether guests plan to ski one day or every day of the season. Additionally, we introduced Epic Coverage for the 2020/2021 North American ski season, which is free for all pass holders, completely replaces the need for pass insurance, and provides expanded coverage over our historical pass insurance program. Epic Coverage provides refunds in the event of certain resort closures (e.g. for COVID-19), giving pass product holders a refund for any portion of the season that is lost due to qualifying circumstances. Additionally, Epic Coverage provides a refund for personal circumstances that were historically covered by our pass insurance program, such as eligible injuries, job losses and many other personal events, as well as in the event that the pass holder cannot reserve their preferred days.

Premier Ski Schools

Our mountain resorts are home to some of the highest quality and most widely recognized ski and snowboard schools in the industry. Through a combination of outstanding training and abundant work opportunities, our ski schools have become home to many of the most experienced and credentialed professionals in the business. We complement our instructor staff with state-of-the-art facilities and extensive learning terrain, all with a keen attention to guest needs. We offer a wide variety of adult and child group and private lesson options with a goal of creating lifelong skiers and riders and showcasing to our guests all the terrain our resorts have to offer.

Dining

Our Resorts provide a variety of quality on-mountain and base village dining venues, ranging from top-rated fine dining restaurants to trailside express food service outlets. We normally operate approximately 310 dining venues at our Resorts, although there will be some restrictions or limitations for the upcoming 2020/2021 North American ski season as a result of the impacts of COVID-19 and to ensure the safety of our guests and employees. Food options in quick-service restaurants will be more limited this season, with just a handful of ready-to-go hot and cold options and no ability for any custom or special orders. We will be spacing tables in seating areas as well to allow for physical distancing while eating, and we will also be maintaining as much outdoor seating as we can.

• Retail/Rental

We have approximately 330 retail/rental locations specializing in sporting goods including ski, snowboard and cycling equipment. In addition to providing a major retail/rental presence at each of our Resorts, we also have retail/rental locations throughout the Colorado Front Range, the San Francisco Bay Area, Salt Lake City and Minneapolis. Many of our retail/rental locations near key population centers also offer prime venues for selling our pass products.

• On-Mountain Activities

We are a ski industry leader in providing comprehensive destination vacation experiences, including on-mountain activities designed to appeal to a broad range of interests. In addition to our exceptional ski experiences, guests can choose from a variety of non-ski related activities such as snowtubing, snowshoeing, guided snowmobile and scenic snow cat tours, backcountry expeditions, horse-drawn sleigh rides and high altitude dining. During a normal summer season, our mountain resorts offer non-ski related recreational activities and provide guests with a wide array of options including scenic chairlift and gondola rides; mountain biking; horseback riding; guided hiking; 4x4 Jeep tours; and our Epic Discovery program at Vail Mountain, Heavenly and Breckenridge, although some of these activities were restricted or limited for the most recent summer season as a result of the impacts of COVID-19 and to ensure the safety of our guests and employees. The Epic Discovery program encourages "learn through play" by featuring extensive environmental educational elements interspersed between numerous activities, consisting of zip lines, children's activities, challenge ropes courses, tubing, mountain excursions, an alpine slide and alpine coasters.

Lodging and Real Estate

High quality lodging options are an integral part of providing a complete resort experience. Our owned and managed hotels and resorts proximate to our mountain resorts, including six RockResorts branded properties and a significant inventory of managed condominium units, provide numerous accommodation options for our mountain resort guests. Our recent real estate efforts have primarily focused on the potential to expand our destination bed base and upgrade our resorts through the sale of land parcels to third-party developers, which in turn provides opportunity for the development of condominiums, luxury hotels, parking and commercial space for restaurants and retail shops. Our Lodging and Real Estate segments have and continue to invest in resort related assets and amenities or seek opportunities to expand and enhance the overall resort experience.

Lodging Segment

Our Lodging segment includes owned and managed lodging properties, including those under our luxury hotel management company, RockResorts; managed condominium units which are in and around our mountain resorts in Colorado, Lake Tahoe, Utah, Vermont, New York and British Columbia, Canada; two NPS concessionaire properties in and near Grand Teton National Park in Wyoming; a resort ground transportation company in Colorado; and company-owned and operated mountain resort golf courses, including five in Colorado; one in Wyoming; three in Vermont; one in Lake Tahoe, California; one in Park City, Utah; and two in Pennsylvania. For additional property details, see Item 2. "Properties".

The Lodging segment currently includes approximately 6,000 owned and managed hotel rooms and condominium units. Our lodging strategy seeks to complement and enhance our mountain resort operations through our ownership or management of lodging properties and condominiums proximate to our mountain resorts and selective management of luxury resorts in premier destination locations.

In addition to our portfolio of owned and managed luxury resort hotels and other hotels and properties, our lodging business also features a Colorado ground transportation company, which represents the first point of contact with many of our guests when they arrive by air to Colorado. We offer year-round ground transportation from Denver International Airport and Eagle County Airport to the Vail Valley (locations in and around Vail, Beaver Creek, Avon and Edwards), Aspen (locations in and around Aspen and Snowmass) and Summit County (which includes Keystone, Breckenridge, Copper Mountain, Frisco and Silverthorne).

Lodging Industry/Market

Hotels are categorized by Smith Travel Research, a leading lodging industry research firm, as luxury, upper upscale, upscale, midprice and economy. The service quality and level of accommodations of our RockResorts' hotels place them in the luxury segment, which represents hotels achieving the highest average daily rates ("ADR") in the industry, and includes such brands as the Four Seasons, Ritz-Carlton and Starwood's Luxury Collection hotels. Our other hotels are categorized in the upper upscale and upscale segments of the hotel market. The luxury and upper upscale segments consist of approximately 615,000 rooms at approximately 2,000 properties in the U.S. as of July 2020. For Fiscal 2020, our owned hotels, which include a combination of certain RockResort hotels as well as other hotels in proximity to our Resorts, had an overall ADR of \$266.43, a paid occupancy rate of 45.9% and revenue per available room ("RevPAR") of \$122.34, as compared to the upper upscale segment's ADR of \$182.00, a paid occupancy rate of 53.5% and RevPAR of \$97.30. We believe that this comparison to the upper upscale segment is appropriate as our mix of owned hotels include those in the luxury and upper upscale segments, as well as certain of our hotels that fall in the upscale segment. The highly seasonal nature of our lodging properties generally results in lower average occupancy as compared to the upper upscale segment of the lodging industry as a whole.

Competition

Competition in the hotel industry is generally based on quality and consistency of rooms, restaurants, meeting facilities and services, the attractiveness of locations, availability of a global distribution system and price. Our properties compete within their geographic markets with hotels and resorts that include locally-owned independent hotels, as well as facilities owned or managed by national and international chains, including such brands as Four Seasons, Hilton, Hyatt, Marriott, Ritz-Carlton, Starwood's Luxury Collection and Westin. Our properties also compete for convention and conference business across the national market. We believe we are highly competitive in the resort hotel niche for the following reasons:

- all of our hotels are located in unique, highly desirable resort destinations;
- our hotel portfolio has achieved some of the most prestigious hotel designations in the world, including two properties in our portfolio that are currently rated as AAA 4-Diamond;
- many of our hotels (both owned and managed) are designed to provide a look that feels indigenous to their surroundings, enhancing the guest's vacation experience;
- each of our RockResorts hotels provides the same high level of quality and services, while still providing unique
 characteristics which distinguish the resorts from one another. This appeals to travelers looking for consistency in
 quality and service offerings together with an experience more unique than typically offered by larger luxury hotel
 chains;
- many of the hotels in our portfolio provide a wide array of amenities available to the guest such as access to worldclass ski and golf resorts, spa and fitness facilities, water sports and a number of other outdoor activities, as well as highly acclaimed dining options;
- conference space with the latest technology is available at most of our hotels. In addition, guests at Keystone can use our company-owned Keystone Conference Center, the largest conference facility in the Colorado Rocky Mountain region with more than 100,000 square feet of meeting, exhibit and function space;
- we have a central reservations system that leverages off of our mountain resort reservations system and has an online planning and booking platform, offering our guests a seamless and useful way to make reservations at our resorts;
 and
- we actively upgrade the quality of the accommodations and amenities available at our hotels through capital
 improvements. Capital funding for third-party owned properties is provided by the owners of those properties to
 maintain standards required by our management contracts. Projects at our owned properties completed over the past
 several years include extensive refurbishments and upgrades to the Grand Summit Hotel, Colter Bay Village Cabins,
 and DoubleTree by Hilton Breckenridge. Additionally, we have completed guest room renovations at the Keystone
 Lodge and The Pines Lodge.

National Park Concessionaire Properties

We own GTLC, which is based in the Jackson Hole area in Wyoming and operates within Grand Teton National Park under a 15-year concessionaire agreement with the NPS that expires December 31, 2021. We also own Flagg Ranch, located in Moran, Wyoming and centrally located between Yellowstone National Park and Grand Teton National Park on the John D. Rockefeller, Jr. Memorial Parkway (the "Parkway"). Flagg Ranch operates under a 15-year concessionaire agreement with the NPS that expires October 31, 2026. GTLC also owns Jackson Hole Golf & Tennis Club ("JHG&TC"), located outside Grand Teton National Park near Jackson, Wyoming. GTLC's operations within Grand Teton National Park and JHG&TC have operating seasons that generally run from June through the end of September. As a result of the COVID-19 pandemic and in response to guidance from the NPS, the Centers for Disease Control and Prevention and other local and national health authorities, operations for the 2020 season were limited or adjusted. This included closures of Jackson Lake Lodge and Jenny Lake lodge for the season, as well as the temporary closure of many facilities and restrictions on guided activities, in-restaurant dining and stayover housekeeping service for cabins.

We primarily compete with such companies as Aramark Parks & Resorts, Delaware North Companies Parks & Resorts, Forever Resorts and Xanterra Parks & Resorts in retaining and obtaining NPS concessionaire agreements. Four full-service concessionaires provide accommodations within Grand Teton National Park, including GTLC. In a normal operating season, GTLC offers three lodging options within Grand Teton National Park: Jackson Lake Lodge, a full-service, 385-room resort with 17,000 square feet of conference facilities; Jenny Lake Lodge, a small, rustically elegant retreat with 37 cabins; and Colter Bay Village, a facility with 166 log cabins, 66 tent cabins, 337 campsites and a 112-space recreational vehicle park. GTLC offers dining options as extensive as its lodging options, with cafeterias, casual eateries and fine dining establishments. GTLC's resorts provide a wide range of activities for guests to enjoy, including cruises on Jackson Lake, boat rentals, horseback riding, guided fishing, float trips, golf and guided Grand Teton National Park tours. As a result of the extensive amenities offered, as well as the tremendous popularity of the National Park System, GTLC's accommodations within Grand Teton National Park operate near full capacity during their operating season.

Real Estate Segment

We have extensive holdings of real property at our mountain resorts primarily throughout Summit and Eagle Counties in Colorado. Our real estate operations, through Vail Resorts Development Company ("VRDC"), a wholly-owned subsidiary, include planning, oversight, infrastructure improvement, development, marketing and sale of our real property holdings. In addition to the cash flow generated from real estate development sales, these development activities benefit our Mountain and Lodging segments by (1) creating additional resort lodging and other resort related facilities and venues (primarily restaurants, spas, commercial space, private mountain clubs, skier services facilities and parking structures) that provide us with the opportunity to create new sources of recurring revenue, enhance the guest experience and expand our destination bed base; (2) controlling the architectural themes of our resorts; and (3) expanding our property management and commercial leasing operations.

The principal activities of our Real Estate segment include the sale of land parcels to third-party developers and planning for future real estate development projects, including zoning and acquisition of applicable permits. We continue undertaking preliminary planning and design work on future projects and are pursuing opportunities with third-party developers rather than undertaking our own significant vertical development projects. We believe that, due to the low carrying cost of our real estate land investments, we are well situated to promote future projects with third-party developers while limiting our financial risk.

Marketing and Sales

Our Mountain segment's marketing and sales efforts are focused on leveraging marketing analytics to drive targeted and personalized marketing to our existing and prospective guests. We capture guest data on the vast majority of guest transactions through sales of our pass products, our e-commerce platforms including mobile lift ticket sales, the EpicMix application and our lift ticket windows. We promote our Resorts using guest-centric omni-channel marketing campaigns leveraging email, direct mail, promotional programs, digital marketing (including social, search and display) and traditional media advertising where appropriate (e.g. targeted print, TV and radio). We also have marketing programs directed at attracting groups, corporate meetings and convention business. Most of our marketing efforts drive traffic to our websites, where we provide our guests with information regarding each of our Resorts, including services and amenities, reservations information, virtual tours and the opportunity to book/purchase our full suite of products (e.g. lift access, lodging, ski and ride school, rentals, etc.) for their visits. We also enter into strategic alliances with companies to enhance the guest experience at our Resorts, as well as to create opportunities for crossmarketing.

For our Lodging segment, we promote our hotels and lodging properties through marketing and sales programs, which include marketing directly to many of our guests through our digital channels (search, social and display), promotional programs, and print media advertising, all of which are designed to drive traffic to our websites and central reservations call center. We also promote comprehensive vacation experiences through various package offerings and promotions (combining lodging, lift tickets, ski school lessons, ski rental equipment, transportation and dining). In addition, our hotels have active sales forces to generate conference and group business. We market our resort properties in conjunction with our mountain resort marketing efforts where appropriate, given the strong synergies across the two businesses.

Across both the Mountain and Lodging segments, sales made through our websites and call center allow us to transact directly with our guests, which further expands our customer base and enables analytics to deliver an increasingly guest-centric marketing experience.

Seasonality

Ski resort operations are highly seasonal in nature, with a typical ski season in North America generally beginning in mid-November and running through mid-April. In an effort to partially mitigate the concentration of our revenue in the winter months in North America, we offer several non-ski related activities in the summer months such as sightseeing, mountain biking, guided hiking, 4x4 Jeep tours, golf (included in the operations of the Lodging segment) and our Epic Discovery program. These activities also help attract destination conference and group business to our Resorts in our off-season. In addition, the operating results of our Australian Resorts, for which the ski season generally occurs from June through early October, partially counterbalances the concentration of our revenues during this seasonally lower period in North America.

Our lodging business is also highly seasonal in nature, with peak seasons primarily in the winter months (with the exception of GTLC, Flagg Ranch, certain managed properties and mountain resort golf operations). We actively promote our extensive conference facilities and have added more off-season activities to help offset the seasonality of our lodging business. Additionally, we operate several golf courses proximate to our Resorts, as described above.

Sustainability and Social Responsibility

Sustainability is a core philosophy for us. Our Resorts operate in some of the world's greatest natural environments, and we are compelled to care for and conserve them. Through our corporate social responsibility and sustainability program, Epic Promise, we focus on resource conservation, forest health and building stronger local communities through contributions to local non-profit organizations. Our sustainability efforts are diverse and touch nearly every area of our operations. In 2017, we launched our Commitment to Zero, a pledge to have a zero net operating footprint by 2030. This commitment includes achieving zero net emissions by finding operational energy efficiencies, investing in renewable energy and investing in offsets and other emissions reduction projects, zero waste to landfills by diverting 100% of waste from our operations and zero net operating impact to forests and habitat by restoring an acre of forest for every acre displaced by our operations.

As a result of this commitment, Vail Resorts was accepted as the first travel and tourism company into *RE100*, a collaborative initiative uniting more than 100 global and influential businesses which are committed to 100% renewable electricity. During Fiscal 2020, we made significant progress toward our Commitment to Zero goals. Specifically, we reached our interim goal of achieving 50% waste diversion across the enterprise through waste reduction efforts as well as developing robust composting and recycling diversion programs. We also enabled the new 82-turbine Plum Creek Wind project to come online and committed to purchase 310,000 megawatt hours (MWh) of wind energy annually. This amount of wind power will address more than 90% of the Company's current electricity use across its 34 North American destination mountain resorts and regional ski areas.

In addition, during Fiscal 2020, we sponsored the reforestation of 39 acres in the Gunnison National Forest in Colorado that had been damaged by bark beetle, which effort addressed 100% of the forests impacted by our operations over the year. Through direct Epic Promise grants and contributions from our \$1 guest donation program, we partner with several local environmental organizations to fund restoration projects, including the National Forest Foundation, The Tahoe Fund, Grand Teton National Park Foundation, Mountain Trails Foundation in Park City and the EnviroFund at Whistler Blackcomb. We encourage our employees to help protect the environment and support their local community, with over 20,000 volunteer hours donated annually on average.

Our Epic Promise community investment grant program focuses support on local programs addressing marginalized youth and critical community needs. During Fiscal 2020, we hosted more than 5,000 youth across our resorts through multi-day programs focused on mentorship, leadership and the impact of outdoor time on mental health. Finally, our EpicPromise Employee Foundation (the "Foundation"), which was established in 2015, is a charitable foundation funded by annual contributions from the Company, its employees and its guests. The Foundation supports Vail Resorts' employees and their families via grants for emergency relief and scholarships. Annually more than \$1 million in grants and scholarships are provided to help employees in times of need or to pursue educational opportunities. For more information on both the Foundation and our environmental stewardship, visit www.EpicPromise.com. Information on our websites does not constitute part of this document.

Employees

At fiscal year end, we employed approximately 7,100 year-round employees, including furloughed employees. During the height of our most recent operating seasons (prior to the outbreak of the COVID-19 pandemic for our North American winter operations), we employed approximately 36,100 additional seasonal employees. In addition, we employed approximately 200 year-round employees and 100 seasonal employees on behalf of the owners of our managed hotel properties. We consider our employee relations to be good.

Intellectual Property

The development of intellectual property is part of our overall business strategy, and we regard our intellectual property as an important element of our success. Accordingly, we protect our intellectual property rights and seek to protect against its unauthorized use through international, national and state laws and common law rights. We file applications for and obtain trademark registrations and have filed for patents to protect inventions and will continue to do so where appropriate. We also seek to maintain our trade secrets and confidential information by nondisclosure policies and through the use of appropriate confidentiality agreements and contractual provisions.

In the highly competitive industry in which we operate, trademarks, service marks, trade names and logos are very important in the sales and marketing of our mountain resorts and urban ski areas, lodging properties and services. We seek to register and protect our trademarks, service marks, trade names and logos and have obtained a significant number of registrations for those trademarks. We believe our brands have become synonymous in the travel and leisure industry with a reputation for excellence in service and authentic hospitality. Among other national and international trademark registrations, the Company owns U.S. federal registrations for *Epic®*, *Epic Pass®*, *Vail Resorts®*, *Vail®*, *Beaver Creek®*, *Breckenridge®*, *Keystone®* and *Heavenly®*. The Company also owns Canadian and U.S. trademark registrations for the *Whistler Blackcomb®* name and logo. The Company licenses the right to use the federally registered trademark *Northstar California®* from CLP Northstar, LLC.

Environmental Compliance and other Laws and Regulations

Our operations are subject to federal, state and local laws and regulations governing the environment including laws and regulations governing water and sewer discharges, water use, air emissions, soil and groundwater contamination, the maintenance of underground and aboveground storage tanks, and the disposal of waste and hazardous materials. Examples of such laws and regulations in the U.S. include the National Environmental Policy Act (NEPA), the California Environmental Quality Act, and the Vermont Land Use and Development Act. Internationally, we are subject to the Forest and Range Practices Act and Watershed Sustainability Act in British Columbia as well as the Environmental Planning and Assessment Act 1979 (NSW, Australia) and the Environment Protection Act 1970 and the Environment Protection and Biodiversity Conservation Act 1999 (Victoria, Australia).

Various federal, state, local and provincial regulations also govern our resort operations, including liquor licensing and food safety regulations applicable to our food and beverage operations and safety standards relating to our lift operations and heli-ski operations at Whistler Blackcomb. In addition, each resort is subject to and must comply with state, county, regional and local government land use regulations and restrictions, including, for example, employee housing ordinances, zoning and density restrictions, noise ordinances, and wildlife, water and air quality regulations. We believe that we are in compliance, in all material respects, with environmental and other laws and regulations. Compliance with such provisions has not materially impacted our capital expenditures, earnings, or competitive position, and we do not anticipate that it will have a material impact in the future.

Contracts with Governmental Authorities for Resort Operations

U.S. Forest Service Resorts

The operations of Breckenridge, Vail Mountain, Keystone, Crested Butte, Stevens Pass, Heavenly, Kirkwood, Mount Snow, Attitash and portions of Beaver Creek and Wildcat are conducted on land under the jurisdiction of the U.S. Forest Service (collectively, the "Forest Service Resorts"). The 1986 Ski Area Permit Act (the "1986 Act") allows the Forest Service to grant Term Special Use Permits (each, a "SUP") for the operation of ski areas and construction of related facilities on National Forest lands. In November 2011, the 1986 Act was amended by the Ski Area Recreational Opportunity Enhancement Act (the "Enhancement Act") to clarify the Forest Service's authority to approve facilities primarily for year-round recreation. Under the 1986 Act, the Forest Service has the authority to review and approve the location, design and construction of improvements in the permit area and many operational matters.

Each individual national forest is required by the National Forest Management Act to develop and maintain a Land and Resource Management Plan (a "Forest Plan"), which establishes standards and guidelines for the Forest Service to follow and consider in reviewing and approving our proposed actions.

Each of the Forest Service Resorts operates under a SUP, and the acreage and expiration date information for each SUP is as follows:

Forest Service Resort	Acres	Expiration Date
Breckenridge	5,702	December 31, 2029
Vail Mountain	12,353	December 1, 2031
Keystone	8,376	December 31, 2032
Beaver Creek	3,849	November 8, 2039
Heavenly	7,050	May 1, 2042
Mount Snow	894	April 4, 2047
Attitash	279	April 4, 2047
Wildcat	953	November 18, 2050
Kirkwood	2,330	March 1, 2052
Stevens Pass	2,443	August 15, 2058
Crested Butte	4,350	September 27, 2058

We anticipate requesting a new SUP for each Forest Service Resort prior to its expiration date as provided by Forest Service regulations and the terms of each existing SUP. We are not aware of the Forest Service refusing to issue a new SUP to replace an expiring SUP for a ski resort in operation at the time of expiration. The Forest Service can also terminate a SUP if it determines that termination is required in the public interest. However, to our knowledge, no SUP has ever been terminated by the Forest Service over the opposition of the permit holder.

Each SUP contains a number of requirements, including indemnifying the Forest Service from third-party claims arising out of our operation under the SUP and compliance with applicable laws, such as those relating to water quality and endangered or threatened species. For use of the land authorized by the SUPs, we pay a fee to the Forest Service ranging from 1.5% to 4.0% of adjusted gross revenue for activities authorized by the SUPs. Included in the calculation are sales from, among other things, lift tickets, season passes, ski school lessons, food and beverage, certain summer activities, equipment rentals and retail merchandise.

The SUPs may be revised or amended to accommodate changes initiated by us or by the Forest Service to change the permit area or permitted uses. The Forest Service may amend a SUP if it determines that such amendment is in the public interest. While the Forest Service is required to seek the permit holder's consent to any amendment, an amendment can be finalized over a permit holder's objection. Permit amendments must be consistent with the Forest Plan and are subject to the provisions of the National Environmental Policy Act ("NEPA"), both of which are discussed below.

The 1986 Act requires a Master Development Plan ("MDP") for each ski area that is granted a SUP, and all improvements that we propose to make on National Forest System lands under any of our SUPs must be included in a MDP, which describes the existing and proposed facilities, developments and area of activity within the permit area. The MDPs are reviewed by the Forest Service for compliance with the Forest Plan and other applicable laws and, if found to be compliant, are accepted by the Forest Service. Notwithstanding acceptance by the Forest Service of the conceptual MDPs, individual projects still require separate applications and compliance with NEPA and other applicable laws before the Forest Service will approve such projects. We update or amend our MDPs for our Forest Service Resorts from time to time.

Whistler Blackcomb

Whistler Blackcomb is comprised of two mountains: Whistler Mountain and Blackcomb Mountain. Whistler Mountain and Blackcomb Mountain are located on Crown Land within the traditional territory of the Squamish and Lil'wat Nations. The relationship between Whistler Blackcomb and Her Majesty, the Queen in Right of British Columbia (the "Province") is largely governed by Master Development Agreements (the "MDAs") between the Province and Whistler Mountain Resort Limited Partnership ("Whistler LP") with respect to Whistler Mountain, and between the Province and Blackcomb Skiing Enterprises Limited Partnership ("Blackcomb LP") with respect to Blackcomb Mountain. Together, Whistler LP and Blackcomb LP are referred to as the "Partnerships."

The MDAs, which were entered into in February 2017, have a term of 60 years (expiring on February 23, 2077) and are replaceable for an additional 60 years by option exercisable by the Partnerships after the first 30 years of the initial term. In accordance with the MDAs, the Partnerships are obligated to pay annual fees to the Province at a percentage of gross revenues related to the operation of certain activities at Whistler Blackcomb.

The MDAs require that each of the mountains be developed, operated and maintained in accordance with its respective master plan, which contains requirements as to matters such as trail design and development, passenger lift development and environmental concerns. The MDAs grant a general license to use the Whistler Mountain lands and the Blackcomb Mountain lands for the operation and development of Whistler Blackcomb. The MDAs also provide for the granting of specific tenures of land owned by the Province to the Whistler LP or the Blackcomb LP, as applicable, by way of rights-of-way, leases or licenses. Each Partnership is permitted to develop new improvements to Whistler Mountain or Blackcomb Mountain, as the case may be, within standard municipal type development control conditions. We are obligated to indemnify the Province from third-party claims arising out of our operations under the MDAs.

Northeast Resorts

Stowe and Okemo operate partially on land that we own and partially on land we lease from the State of Vermont. With respect to Stowe, the land we own is on the Spruce Peak side of the resort while the land we lease from the State of Vermont is located on Mt. Mansfield in the Mt. Mansfield State Forest. The initial ten year term of the lease commenced in June 1967, and the lease provides for eight separate ten year extension options. The current term of the lease extends through June 2027, and there are three remaining ten year extension options. With respect to Okemo, we own the Jackson Gore base area land and lease most of the skiable terrain from the State of Vermont. The initial ten year term of the lease commenced in December 1963, and the lease provides for eight separate ten year extension options. The current term of the lease extends through December 2023, and there are three remaining ten year extension options. Under both leases, the land can be used for the development and operation of a ski area including ski trails, ski lifts, warming shelters, restaurants and maintenance facilities. For use of the land under the leases, we pay a fee to the State of Vermont based on revenue for activities authorized by the lease, such as lift tickets, season passes, food and beverage, summer activities and retail merchandise. We are obligated to indemnify the State of Vermont from third-party claims arising out of our operations under the lease.

Mount Sunapee lies within the Mount Sunapee State Park and operates on land that we lease from the State of New Hampshire. The initial twenty year term of the lease commenced in July 1998, and the lease provides for three separate ten year extension options. The current term of the lease extends through June 2028, and there are two remaining ten year extension options. The land can be managed and operated as a ski area and summer recreational facility, including all of its support activities, to provide year-round outdoor recreation. For use of the land under the lease, we pay a fee to the State of New Hampshire that includes both a base fee and a fee based on revenue from activities authorized by the lease, such as lift tickets, season passes, food and beverage, summer activities and retail merchandise. We are obligated to indemnify the State of New Hampshire from third-party claims arising out of our operations under the lease.

Australian Resorts

Perisher is located in the Kosciuszko National Park, the largest national park in New South Wales, Australia. The resort includes four villages (Perisher Valley, Smiggin Holes, Guthega and Blue Cow) and their associated ski fields, as well as the site of the Skitube Alpine Railway at Bullock's Flat, which is accredited in accordance with the Rail Safety National Law (NSW) No. 82a. The Office of Environment and Heritage ("OEH"), an agency of the New South Wales government, which is part of the Department of Planning and Environment, is responsible for the protection and conservation of the Kosciuszko National Park. The National Parks and Wildlife Act 1974 (NSW) ("NPW Act") establishes the National Parks and Wildlife Service and is responsible for the control and management of the Kosciusko National Park.

The NPW Act requires the Kosciuszko National Park to be managed in accordance with the principles specified in that legislation, including the provision for sustainable visitor or tourist use and enjoyment that is compatible with the conservation of the national park's natural and cultural values. The legislation also authorizes the Minister for the Environment and the Minister for Heritage (the "Minister") to grant leases and licenses of land within the Kosciuszko National Park for various purposes, including for purposes related to sustainable visitor or tourist use and enjoyment. Under this power, the Minister has granted to Perisher a lease and a license of specified land within the Kosciusko National Park until June 30, 2048, with an option to renew for an additional period of 20 years. The Minister has also granted Perisher a lease of the parking lot at Perisher Valley that expires on December 31, 2025. Subject to certain conditions being met, the lease for the Perisher Valley parking lot can be extended until June 30, 2048, with an option to renew for a further 20 years. The lease and license provide for the payment of a minimum annual base rent with periodic increases in base rent over the term, turnover rent payments based on a percentage of certain gross revenue, remittance of park user fees and certain other charges, also subject to periodic increases over the term.

Falls Creek and Hotham are located in the Alpine National Park in Victoria, Australia. Falls Creek and Hotham both operate on Crown land permanently reserved under the *Crown Land (Reserves) Act 1978* (Vic), with the exception of three small parcels of freehold land within the Hotham resort area. Each resort is subject to the *Alpine Resorts (Management) Act 1997* (Vic) (the "ARM Act"), which is in place to manage the development, promotion, management and use of the resorts on a sustainable basis and in a manner that is compatible with the alpine environment. The ARM Act established the Alpine Resorts Commission to plan for the direction and sustainable growth of Victoria's five alpine resorts (including Falls Creek and Hotham). This includes review and coordination of the implementation of an Alpine Resorts Strategic Plan to which Falls Creek and Hotham are subject.

The ARM Act also established each of the Falls Creek Resort Management Board and Hotham Resort Management Board (the "RMBs"), each of which is appointed by, and responsible to, the Minister for Energy, Environment and Climate Change (the "Minister"). The RMBs are responsible for the management and collection of fees for entrance into the Alpine National Park and from Falls Creek and Hotham ski resorts. The ARM Act authorizes the RMBs to grant leases subject to Ministerial approval, and under this power, the entities operating the Hotham and Falls Creek resorts have each been leased land within the Alpine National Park under various long-term leases with differing expiration dates. The main lease for the ski field at Falls Creek expires December

31, 2040, while the main lease for the ski field at Hotham expires December 31, 2057. The key ski field leases provide for the payment of rent with both a fixed and variable component, a community service charge payable to the ARCC and a ski patrol contribution payable to RMBs. At Hotham, we also lease land known as 'Dinner Plain' within the Alpine National Park which expires on June 30, 2031, with an option to extend for a further 10 years.

The Alpine Resorts (Management) Regulations 2009 (Vic) gives the RMBs the power to declare the snow season, temporarily close the resort to entry if there is a significant danger to public safety, determine parts of a resort to which entry is prohibited, set aside areas of the resort for public use, parking, driving of vehicles, or landing of aircraft, and determine the areas for cross country ski trails, skiing, snowboarding and other snow play activities.

Concessionaire Agreements

GTLC operates three lodging properties, food and beverage services, retail, camping and other services within the Grand Teton National Park under a concessionaire agreement with the NPS. Our concessionaire agreement with the NPS for GTLC expires on December 31, 2021, and we pay a fee to the NPS of a percentage of the majority of our sales occurring in Grand Teton National Park.

Flagg Ranch Company, a wholly-owned subsidiary, provides lodging, food and beverage services, retail, service station, recreation and other services on the Parkway located between Grand Teton National Park and Yellowstone National Park. Our concession contract with the NPS for the Parkway expires on October 31, 2026, and we pay a fee to the NPS of a percentage of the majority of our sales occurring in the Parkway.

Prior to expiration of these concession contracts, we will have the opportunity to bid against other prospective concessionaires for award of a new contract. The NPS may suspend operations under the concession contract at any time if the NPS determines it is necessary to protect visitors or resources within the Grand Teton National Park or during a Federal Government shutdown. The NPS may also terminate the concession contract for breach, following notice and a 15 day cure period or if it believes termination is necessary to protect visitors or resources within the Grand Teton National Park.

Available Information

We file with or furnish to the Securities and Exchange Commission ("SEC") reports, including our annual report on Form 10-K, quarterly reports on Form 10-Q, current reports on Form 8-K and amendments to those reports pursuant to Section 13(a) or 15(d) of the Securities Exchange Act of 1934, as amended (the "Exchange Act"). These reports, proxy statements and other information are available free of charge on our corporate website www.vailresorts.com as soon as reasonably practicable after they are electronically filed with or furnished to the SEC. Information on our websites does not constitute part of this document. Materials filed with or furnished to the SEC are also made available on its website at www.sec.gov. Copies of any materials we file with the SEC can be obtained at www.sec.gov or at the SEC's public reference room at 100 F Street, N.E., Washington, D.C. 20549. Information on the operation of the public reference room is available by calling the SEC at 1-800-SEC-0330.

ITEM 1A. RISK FACTORS.

Our operations and financial results are subject to various risks and uncertainties that could adversely affect our financial position, results of operations and cash flows. The risks described below should carefully be considered together with the other information contained in this report.

Risks Related to Our Business

The current outbreak of the novel coronavirus, or COVID-19, has had, and is expected to continue to have, a significant negative impact on our financial condition and operations. Further, the spread of the COVID-19 outbreak has caused severe disruptions in the U.S. and global economy and financial markets and could potentially create widespread business continuity issues of an as yet unknown magnitude and duration. Any future outbreak of any other highly infectious or contagious disease could have a similar impact.

Governmental authorities nationally and in affected regions have taken and continue to take dramatic actions by mandating various restrictions in an effort to slow the spread of the novel coronavirus (COVID-19), including travel restrictions, restrictions on public gatherings, "shelter at home" orders and advisories and quarantining of people who may have been exposed to the virus. The outbreak of COVID-19 has severely impacted global economic activity and caused significant volatility and negative pressure in financial markets. Many experts predict that the outbreak will trigger a period of material global economic slowdown or a global recession, with particular risk to the travel and leisure industry, which is disproportionately impacted by travel restrictions and other public health restrictions.

In response to the continued challenges associated with the spread of COVID-19, we closed all of our North American mountain resorts, retail/rental stores and lodging properties early for the 2019/2020 North American ski season in March 2020. Additionally, although our Hotham and Falls Creek resorts opened for their winter season on July 6, 2020, we closed such resorts four days later due to a "stay at home" order put in place by the Victorian government as a result of a reemergence of COVID-19 in the region. The outbreak of COVID-19 has disrupted our business and has had and is expected to continue to have a significant negative impact on our business, financial performance and condition, operating results, liquidity and cash flows. Factors that would negatively impact our ability to successfully operate during the current outbreak of COVID-19 or another pandemic include:

- our ability to open our North American Resorts for their winter season in a timely manner, if at all, and keep such Resorts open;
- our ability to attract and retain guests given the risks, or perceived risks, of gathering in public places;
- the willingness of guests to travel or purchase advanced commitment products, such as our portfolio of season pass products;
- existing or future restrictions imposed by governmental authorities that may restrict our operations or the ability of our guests to return to our Resorts;
- actual or perceived deterioration or weakness in economic conditions, unemployment levels, the job or housing markets, consumer debt levels or consumer confidence, as well as other adverse economic or market conditions due to COVID-19 or otherwise, and their collective impacts on demand for travel and leisure;
- our ability to adjust capital spending and maintain sufficient liquidity to remain positioned for long-term success;
- our ability to incentivize and retain our current employees, reinstate our furloughed employees as we reopen, attract and hire sufficient future seasonal employees, and the risk of lawsuits related to COVID-19;
- our ability to access debt and equity capital on attractive terms, or at all; and
- the impact of disruption and instability in the global financial markets or deteriorations in credit and financing conditions
 on our access to capital necessary to fund operating costs, including maintenance capital spending, or to address maturing
 liabilities.

The extent and duration of the impact of the outbreak of COVID-19 on our business, consolidated results of operations, consolidated financial position and consolidated cash flows, will depend largely on future developments, including the duration and spread of the outbreak within the U.S., the related impact on factors affecting guest behavior, including consumer confidence and spending and when we will be able to resume normal operations, all of which are highly uncertain and cannot be predicted. In April 2020 we introduced Epic Coverage for the 2020/2021 North American ski season, which provides refunds to all pass holders in the event of certain resort closures (including closures due to COVID-19) for any portion of the season that is not able to be utilized. Accordingly, to the extent that any of our Resorts would need to be closed for all or any portion of the 2020/2021 North American ski season (whether due to COVID-19 or otherwise), we could be required to provide a significant amount of refunds to our customers, which could have a material negative impact on our financial performance and condition.

We may be required to raise additional capital in the future and our access to and cost of financing will depend on, among other things, global economic conditions, conditions in the global financing markets, the availability of sufficient amounts of financing, our prospects and our credit ratings. The terms of future debt agreements could include more restrictive covenants, or require incremental collateral, which may further restrict our business operations. There is no guarantee that debt financings will be available in the future to fund our obligations, or that they will be available on terms consistent with our expectations. In addition, because of reduced travel demand, certain of our leased properties may not generate revenue sufficient to meet operating expenses.

COVID-19 presents material uncertainty and risk with respect to our business, financial performance and condition, operating results, liquidity and cash flows. To the extent the COVID-19 pandemic adversely affects our business and financial results, it may also have the effect of heightening many of the other risks described in the Risk Factors presented in this Annual Report on Form 10-K, and our subsequent filings with the SEC. Any future outbreak of any other highly infectious or contagious disease could have a similar impact.

Leisure travel is particularly susceptible to various factors outside of our control, including terrorism, the uncertainty of military conflicts, the cost and availability of travel options and changing consumer preferences or willingness to travel.

Our business is sensitive to the willingness of our guests to travel. Acts of terrorism, political events and developments in military conflicts in areas of the world from which we draw our guests could depress the public's propensity to travel and cause severe disruptions in both domestic and international air travel and consumer discretionary spending, which could reduce the number of visitors to our resorts and have an adverse effect on our results of operations. Many of our guests travel by air and the impact of higher prices for commercial airline services, availability of air services and willingness of guests to travel by air could cause a decrease in visitation by Destination guests to our resorts. A significant portion of our guests also travel by vehicle and higher gasoline prices or willingness of guests to travel generally due to safety concerns could cause a decrease in visitation by guests who would typically drive to our resorts. Higher cost of travel may also affect the amount that guests are willing to spend at our resorts and could negatively impact our revenue particularly for lodging, ski school, dining and retail/rental.

Additionally, our success depends on our ability to attract visitors to our ski resorts. Changes in consumer tastes and preferences, particularly those affecting the popularity of skiing and snowboarding, and other social and demographic trends could adversely affect the number of skier visits during a ski season. A significant decline in skier visits compared to historical levels would have a material adverse effect on our business, prospects, financial condition, results of operations and cash flows.

We are subject to the risk of prolonged weakness in general economic conditions including adverse effects on the overall travel and leisure related industries.

Skiing, travel and tourism are discretionary recreational activities that can entail a relatively high cost of participation and may be adversely affected by economic slowdown or recession. Economic conditions in North America, Europe and parts of the rest of the world, including high unemployment, erosion of consumer confidence, sovereign debt issues and financial instability in the global markets, may potentially have negative effects on the travel and leisure industry and on our results of operations. See "Risks Related to Our Business—The current outbreak of the novel coronavirus, or COVID-19, has had, and is expected to continue to have, a significant negative impact on our financial condition and operations. Further, the spread of the COVID-19 outbreak has caused severe disruptions in the U.S. and global economy and financial markets and could potentially create widespread business continuity issues of an as yet unknown magnitude and duration." As a result of these and other economic uncertainties, we are experiencing and may continue to experience in the future, a change in booking trends including where guest reservations are made much closer to the actual date of stay, a decrease in the length of stay, a decrease in consumer spending and/or a decrease in group bookings. We cannot predict what further impact these uncertainties may continue to have on overall travel and leisure or more specifically, on our guest visitation, guest spending or other related trends and the ultimate impact it will have on our results of operations. Additionally, the actual or perceived fear of weakness in the economy could also lead to decreased spending by our guests. This could be further exacerbated by the fact that we charge some of the highest prices for single day lift tickets and ancillary services in the ski industry; however, we offer pass products, including the Epic Day Pass, that are available at a discount to the single day lift tickets. In the event of a decrease in visitation and overall guest spending we may be required to offer a higher amount of discounts and incentives than we have historically, which would adversely impact our operating results. Our resorts also serve as a destination for international guests. To the extent there are material changes in exchange rates relative to the U.S. dollar or travel restrictions in place due to COVID-19, it could impact the volume of international visitation, which could have a significant impact on our operating results.

We are vulnerable to unfavorable weather conditions and the impact of natural disasters.

Our ability to attract guests to our resorts is influenced by weather conditions and by the amount and timing of snowfall during the ski season. Unfavorable weather conditions can adversely affect skier visits and our revenue and profits. Unseasonably warm weather may result in inadequate natural snowfall and reduce skiable terrain, which increases the cost of snowmaking and could render snowmaking, wholly or partially, ineffective in maintaining quality skiing conditions, including in areas which are not accessible by snowmaking equipment. On the other hand, excessive natural snowfall may significantly increase the costs incurred to groom trails and may make it difficult for guests to access our mountain resorts. In the past 20 years, our resorts in the Rocky Mountain region of Colorado and Utah, the Sierra Nevada Mountains in Lake Tahoe and the Coast Mountains in British Columbia, Canada have averaged between 20 and 39 feet of annual snowfall, which is significantly in excess of the average for North American ski resorts. However, there can be no assurance that our resorts will receive seasonal snowfalls near their historical average in the future. As an example of weather variability, during the 2017/2018 North American ski season, we experienced historically low snowfall across our western U.S. resorts for the first half of the ski season, with snowfall in Vail, Beaver Creek and Park City through January 31, 2018 at the lowest levels recorded in over 30 years while Tahoe was more than 50% below the 20-year average. Additionally, during the 2018/2019 North American ski season, our western U.S. resorts experienced above-average snowfall while through December 31, 2019, our Pacific Northwest resorts (Whistler Blackcomb and Stevens Pass) experienced the lowest snowfall in over 30 years. Past snowfall levels or consistency of snow conditions can impact sales of pass products or other advanced bookings. Additionally, the early season snow conditions and skier perceptions of early season snow conditions can influence the momentum and success of the overall ski season. Unfavorable weather conditions can adversely affect our resorts and lodging properties as guests tend to delay or postpone vacations if conditions differ from those that are typical at such resorts for a given season. Although we have created geographic diversification to help mitigate the impact of weather variability, there is no way for us to predict future weather patterns or the impact that weather patterns may have on our results of operations or visitation.

A severe natural disaster, such as a forest fire, may interrupt our operations, damage our properties, reduce the number of guests who visit our resorts in affected areas and negatively impact our revenue and profitability. Damage to our properties could take a long time to repair and there is no guarantee that we would have adequate insurance to cover the costs of repair and recoup lost profits. Furthermore, such a disaster may interrupt or impede access to our affected properties or require evacuations and may cause visits to our affected properties to decrease for an indefinite period. The ability to attract visitors to our resorts is also influenced by the aesthetics and natural beauty of the outdoor environment where our resorts are located. A severe forest fire or other severe impacts from naturally occurring events could negatively impact the natural beauty of our resorts and have a long-term negative impact on our overall guest visitation as it would take several years for the environment to recover.

Additionally, there is scientific research that emissions of greenhouse gases continue to alter the composition of the global atmosphere in ways that are affecting and are expected to continue affecting the global climate. The effect of climate change, including any impact of global warming, could have a material adverse effect on our results of operations as a result of increased weather variability and/or warmer overall temperatures, which would likely adversely affect skier visits and our revenue and profits.

Failure to maintain the integrity and security of our internal, employee or guest data could result in damages to our reputation and subject us to costs, fines or lawsuits.

Our business relies on the use of large volumes of data. We collect and retain guest data, including credit card numbers and other sensitive personal information, for various business purposes, such as processing transactions, marketing and other promotional purposes. We also maintain personal information about our employees. We store and use data in a variety of information systems, including some systems maintained by service providers. Maintaining the integrity and security of that data can be costly and is critical to our business, and our guests and employees have a high expectation that we will adequately protect their personal information. We could make faulty decisions if that data is inaccurate or incomplete. A significant theft, loss, loss of access to, or fraudulent use of customer, employee, or company data could adversely impact our reputation, and could result in significant remedial and other expenses, fines, and/or litigation.

Cyberattacks could disrupt our business.

Despite our efforts, information networks and systems are vulnerable to service interruptions or to security breaches from inadvertent or intentional actions by our employees or vendors, or from attacks by malicious third parties. In recent years, there has been a rise in the number of sophisticated cyberattacks on network and information systems, and as a result, the risks associated with such an event continue to increase. We have experienced cybersecurity threats and incidents, none of which has been material to us to date. We have taken, and continue to take, steps to address these concerns by implementing security and internal controls. However, there can be no assurance that a system interruption, security breach or unauthorized access will not occur. Cyber threats and attacks are constantly evolving and becoming more sophisticated, which increases the difficulty and cost of detecting and

defending against them. Cyber threats and attacks can have cascading impacts across networks, systems and operations. Those events may include process breakdowns, security architecture or design vulnerabilities, or may result from the acts of third parties, such as computer hackings, cyber-attacks, computer viruses, worms or other destructive or disruptive software, denial of service attacks, malicious social engineering or other malicious activities. Any such interruption, breach or unauthorized access to our network or systems, or the networks or systems of our vendors, could adversely affect our business operations and result in the loss of critical or sensitive confidential information or intellectual property, as well as impact our ability to meet regulatory or compliance obligations, and could result in financial, legal, business and reputational harm to us. These events also could result in large expenditures to repair or replace the damaged properties, products, services, networks or information systems to protect them from similar events in the future.

Our business is highly seasonal.

Our mountain and lodging operations are highly seasonal in nature. Peak operating season for our North American Resorts is from late November to mid-April, and accordingly, revenue and profits from our mountain and most of our lodging operations are substantially lower and historically result in losses from late spring to late fall. Conversely, peak operating seasons for our Australian resorts, GTLC and Flagg Ranch, mountain summer activities (including our Epic Discovery program), sightseeing and our golf courses generally occur from June to the end of September. Revenue and profits generated by our Australian resorts, GTLC and Flagg Ranch, mountain summer activities/sightseeing and golf peak season operations are not nearly sufficient to fully offset our off-season losses from our other mountain and lodging operations. For Fiscal 2020, approximately 83% of total combined Mountain and Lodging segment net revenue (excluding Lodging segment revenue associated with reimbursement of payroll costs) was earned during our second and third fiscal quarters. This seasonality is partially mitigated by the sale of pass products (which for Fiscal 2020 accounted for approximately 51% of the total lift revenue) predominately occurring during the period prior to the start of the ski season as the cash from those sales is collected in advance and revenue is mostly recognized in the second and third quarters. In addition, the timing of major holidays and school breaks can impact vacation patterns and therefore visitation at our mountain resorts and urban ski areas. If we were to experience an adverse event or realize a significant deterioration in our operating results during our peak periods (our fiscal second and third quarters) we would be unable to fully recover any significant declines due to the seasonality of our business (for example, the outbreak of the COVID-19 pandemic which resulted in a premature closure to our 2019/2020 North American ski season in March 2020. See "Risks Related to Our Business—The current outbreak of the novel coronavirus, or COVID-19, has had, and is expected to continue to have, a significant negative impact on our financial condition and operations. Further, the spread of the COVID-19 outbreak has caused severe disruptions in the U.S. and global economy and financial markets and could potentially create widespread business continuity issues of an as yet unknown magnitude and duration."). Operating results for any three-month period are not necessarily indicative of the results that may be achieved for any subsequent quarter or for a full fiscal year (see Notes to Consolidated Financial Statements).

The Forest Service authorized year-round recreational activities, which allows our mountain resorts on Forest Service land to offer more summer-season recreational opportunities, including our Epic Discovery program that we launched at Heavenly, Vail and Breckenridge. We anticipate that as these summer activities mature, and with Whistler Blackcomb's robust summer activities and the activities at our other resorts, we could realize incremental summer guest visitation and revenue. However, our summer activities may not generate the projected revenue and profit margins we expect, and even if our future plans are successful, we do not expect that these enhanced summer operations will fully mitigate the seasonal losses that our mountain operations experience from late spring to late fall.

We face significant competition.

The ski resort and lodging industries are highly competitive. During the 2018/2019 North American ski season (the ski season immediately prior to the outbreak of the COVID-19 pandemic), combined skier visits for all ski areas in North America were approximately 79.7 million. There are approximately 770 ski areas in North America, including approximately 475 in the U.S. that serve local and destination guests, and these ski areas can be more or less impacted by weather conditions based on their location and snowmaking capabilities. The factors that we believe are important to customers include:

- proximity to population centers;
- availability and cost of transportation to ski areas;
- availability and quality of lodging options in resort areas;
- ease of travel to ski areas (including direct flights by major airlines);
- pricing of lift tickets and/or pass products and the magnitude, quality and price of related ancillary services (ski school, dining and retail/rental), amenities and lodging;
- snowmaking facilities;
- type and quality of skiing and snowboarding offered;
- duration of the ski season;
- weather conditions; and

• reputation.

There are many competing options for our guests, including other major resorts in Colorado, Utah, California, Nevada, the Pacific Northwest, Northeast, Southwest and British Columbia, Canada, and other major destination ski areas worldwide. Our guests can choose from any of these alternatives, as well as non-skiing vacation options and destinations around the world. In addition, other forms of leisure such as sporting events and participation in other competing indoor and outdoor recreational activities are available to potential guests.

RockResorts hotels, our other hotels and our property management business compete with numerous other hotel and property management companies that may have greater financial resources than we do and they may be able to adapt more quickly to changes in customer requirements or devote greater resources to promotion of their offerings than us.

The high fixed cost structure of mountain resort operations can result in significantly lower margins if revenues decline.

The cost structure of our mountain resort operations has a significant fixed component with variable expenses including, but not limited to, land use permit or lease fees and other resort related fees; credit card fees; retail/rental cost of sales; labor; and resort, dining and ski school operations. Any material declines in the economy, elevated geopolitical uncertainties and/or significant changes in historical snowfall patterns, as well as other risk factors discussed herein, could adversely affect revenue. See "Risks Related to Our Business—The current outbreak of the novel coronavirus, or COVID-19, has had, and is expected to continue to have, a significant negative impact on our financial condition and operations. Further, the spread of the COVID-19 outbreak has caused severe disruptions in the U.S. and global economy and financial markets and could potentially create widespread business continuity issues of an as yet unknown magnitude and duration." As such, our margins, profits and cash flows may be materially reduced due to declines in revenue given our relatively high fixed cost structure. In addition, increases in wages and other labor costs, energy, healthcare, insurance, transportation and fuel, property taxes, minimum lease payments and other expenses included in our fixed cost structure may also reduce our margin, profits and cash flows.

We may not be able to fund resort capital expenditures.

We regularly expend capital to construct, maintain and renovate our mountain resorts and properties in order to remain competitive, maintain the value and brand standards of our mountain resorts and properties and comply with applicable laws and regulations. We cannot always predict where capital will need to be expended in a given fiscal year and capital expenditures can increase due to forces beyond our control. In March 2020, we announced our full capital plan for calendar year 2020, pursuant to which we anticipated we would spend approximately \$210 million to \$215 million, including one-time items associated with integrations, the one-time Triple Peaks and Stevens Pass transformation plan, one-time Peak Resorts capital improvements, real estate related capital and approximately \$4 million of reimbursable investments. Excluding such one-time items, we expected to spend approximately \$155 million to \$160 million on resort capital expenditures during calendar year 2020. On April 1, 2020, as part of our response to the impacts of COVID-19 on our business, we announced a reduction to our capital plan for calendar year 2020 by approximately \$80 million to \$85 million, with the vast majority of these savings coming from the deferral of many of our discretionary capital projects. We are planning to defer all new chair lifts, terrain expansions and other mountain and base area improvements, while continuing with the vast majority of our maintenance capital spending.

Our ability to fund capital expenditures will depend on our ability to generate sufficient cash flow from operations and/or to borrow from third parties in the debt or equity markets. We cannot provide assurances that our operations will be able to generate sufficient cash flow to fund such capital expenditures, or that we will be able to obtain sufficient financing on adequate terms, or at all. Our ability to generate cash flow and to obtain third-party financing will depend upon many factors, including:

- our future operating performance;
- general economic conditions and economic conditions affecting the resort industry, the ski industry and the capital markets;
- competition; and
- legislative and regulatory matters affecting our operations and business;

Any inability to generate sufficient cash flows from operations or to obtain adequate third-party financing could cause us to delay or abandon certain projects and/or plans.

A disruption in our water supply would impact our snowmaking capabilities and operations.

Our operations are heavily dependent upon our access to adequate supplies of water for snowmaking and to otherwise conduct our operations. Our mountain resorts are subject to federal, state, provincial and local laws and regulations relating to water rights. Changes in these laws and regulations may adversely affect our operations. In addition, a severe and prolonged drought may adversely affect our water supply and increase the cost of snowmaking. A significant change in law or policy, impact from climate change or any other interference with our access to adequate supplies of water to support our current operations or an expansion of our operations would have a material adverse effect on our business, prospects, financial position, results of operations and cash flows.

We rely on various government permits and landlord approvals at our U.S. resorts.

Our U.S. resort operations require permits and approvals from certain federal, state and local authorities, including the Forest Service, U.S. Army Corps of Engineers, the States of Vermont and New Hampshire and the NPS. Virtually all of our ski trails and related activities, including our current and proposed comprehensive summer activities plan, at Vail Mountain, Breckenridge, Keystone, Crested Butte, Stevens Pass, Heavenly, Kirkwood, Mount Snow, Wildcat, a majority of Beaver Creek and portions of Attitash are located on National Forest land. The Forest Service has granted us permits to use these lands, but maintains the right to review and approve many operational matters, as well as the location, design and construction of improvements in these areas. Currently, our permits expire on the following dates:

Forest Service Resort	Expiration Date
Breckenridge	December 31, 2029
Vail Mountain	December 1, 2031
Keystone	December 31, 2032
Beaver Creek	November 8, 2039
Heavenly	May 1, 2042
Mount Snow	April 4, 2047
Attitash	April 4, 2047
Wildcat	November 18, 2050
Kirkwood	March 1, 2052
Stevens Pass	August 15, 2058
Crested Butte	September 27, 2058

The Forest Service can terminate or amend these permits if, in its opinion, such termination is required in the public interest. A termination or amendment of any of our permits could have a materially adverse effect on our business and operations. In order to undertake improvements and new development, we must apply for permits and other approvals. These efforts, if unsuccessful, could impact our expansion efforts. Furthermore, Congress may materially increase the fees we pay to the Forest Service for use of these National Forest lands. Stowe and Okemo are partially located on land we lease from the State of Vermont, and Mount Sunapee is located on land we lease from the State of New Hampshire. We are required to seek approval from such states for certain developments and improvements made to the resort. Certain other resorts are operated on land under long term leases with third parties. For example, operations at our Northstar, Park City and Mad River Mountain resorts are conducted pursuant to longterm leases with third parties who require us to operate the resorts in accordance with the terms of the leases and seek certain approvals from the respective landlords for improvements made to the resorts. The initial lease term for Northstar with affiliates of EPR Properties expires in January 2027 and allows for three 10-year renewal options. We entered into a transaction agreement, master lease agreement and ancillary transaction documents with affiliate companies of Talisker Corporation ("Talisker"), and the initial lease term for our Park City resort with Talisker expires in May 2063 and allows for six 50-year renewal options. Additionally, GTLC and Flagg Ranch operate under concessionaire agreements with the NPS that expire on December 31, 2021 and October 31, 2026, respectively. There is no guarantee that at the end of the initial lease/license or agreements under which we operate our resorts we will renew or, if desired, be able to negotiate new terms that are favorable to us. Additionally, our resorts that operate on privately-owned land are subject to local land use regulation and oversight by county and/or town government and may not be able to obtain the requisite approvals needed for resort improvements or expansions. Failure to comply with the provisions, obligations and terms (including renewal requirements and deadlines) of our material permits and leases could adversely impact our operating results.

We rely on foreign government leases and landlord approvals, and are subject to certain related laws and regulations, at our international resorts.

Our international resort operations require permits and approvals from certain foreign authorities, including the Province of British Columbia and the New South Wales and Victoria, Australia governments. Our operations at Whistler Blackcomb are located on Crown Land within the traditional territory of the Squamish and Lil'wat Nations, and the operations and future development of both Whistler Mountain and Blackcomb Mountain are governed by Master Development Agreements, which expire on February 23, 2077. We have a lease and a license for Perisher within the Kosciusko National Park which expires in June 2048, with an option to renew for an additional period of 20 years. Perisher relies on a suite of planning approvals (and existing use rights) granted under the Australian EPA Act to operate the resort. Strategic planning documents have been adopted to provide a framework for the assessment and approval of future development at the resort. Perisher also holds a number of environmental approvals to regulate its operations, including an environment protection license and a suite of dangerous goods licenses related to the storage of diesel, heating oil and propane in storage tanks across the resort. Each of Falls Creek and a majority of Hotham is located in the Alpine National Park in Victoria, Australia that is permanently reserved under the Crown Land Act and subject to the ARM Act. The ARM Act established the Falls Creek RMB and the Hotham RMB, which is responsible for the management and collection of fees from Falls Creek and Hotham, respectively, and the ARM Regulations give each of the Falls Creek RMB and the Hotham RMB certain discretion over the operations of Falls Creek and Hotham, respectively, including the authority to (i) declare the snow season, (ii) temporarily close the applicable resort if entry would be a significant danger to public safety, and (iii) determine which portions of the applicable resort are open to the public and the activities that are permitted on those portions of such resort. There is no guarantee that at the end of the initial lease/license or agreements under which we operate our resorts we will renew or, if desired, be able to negotiate new terms that are favorable to us. Failure to comply with the provisions, obligations and terms (including renewal requirements and deadlines) of our material permits and leases could adversely impact our operating results.

We are subject to extensive environmental and health and safety laws and regulations in the ordinary course of business.

Our operations are subject to a variety of federal, state, local and foreign environmental laws and regulations including those relating to air emissions, discharges to water, storage, treatment and disposal of wastes and other liquids, land use, remediation of contaminated sites, protection of natural resources such as wetlands and sustainable visitor or tourist use and enjoyment. For example, future expansions of certain of our mountain facilities must comply with applicable forest plans approved under the National Forest Management Act, federal, state and foreign wildlife protection laws or local zoning requirements, and in Vermont, our operations must comply with Act 250, which regulates the impacts of development to, among other things, waterways, air, wildlife and earth resources, and any projects must be completed pursuant to a Master Plan. In addition, most projects to improve, upgrade or expand our ski areas are subject to environmental review under the NEPA, FRPA, Act 250, the CEQA, the Australian NPW Act, the Australian EPA Act or the Australian EP Act, as applicable. The NEPA and CEQA require the Forest Service, or other governmental entities, to study any proposal for potential environmental impacts and include various alternatives in its analysis. Our ski area improvement proposals may not be approved or may be approved with modifications that substantially increase the cost or decrease the desirability of implementing the project. Our facilities are subject to risks associated with mold and other indoor building contaminants. From time to time our operations are subject to inspections by environmental regulators or other regulatory agencies. We are also subject to worker health and safety requirements as well as various state and local public health laws, rules, regulations and orders related to COVID-19, including mask and social distancing requirements. We believe our operations are in substantial compliance with applicable material environmental, health and safety requirements. However, our efforts to comply do not eliminate the risk that we may be held liable, incur fines or be subject to claims for damages, and that the amount of any liability, fines, damages or remediation costs may be material for, among other things, the presence or release of regulated materials at, on or emanating from properties we now or formerly owned or operated, newly discovered environmental impacts or contamination at or from any of our properties, or changes in environmental laws and regulations or their enforcement.

Changes in security and privacy laws and regulations could increase our operating costs, increase our exposure to fines and litigation, and adversely affect our ability to market our products, properties and services effectively.

The information, security, and privacy requirements imposed by applicable laws and governmental regulation and the requirements of the payment card industry are increasingly demanding in the U.S. and other jurisdictions where we operate. Maintaining compliance with applicable security and privacy regulations may increase our operating costs or our exposure to potential fines and litigation in connection with the enforcement of such regulations, or otherwise impact our ability to market our products, properties and services to our guests. Any future changes or restrictions in U.S. or international privacy laws could also adversely affect our operations, including our ability to transfer guest data. Additionally, we rely on a variety of direct marketing techniques, including email marketing, online advertising, and postal mailings. Changes in U.S. or international law affecting marketing, solicitation or privacy, could adversely affect our marketing activities and force changes in our marketing strategy or increase the costs of marketing. We also obtain access to potential customers from travel service providers or other companies with whom we have substantial relationships, and we market to some individuals on these lists directly or through other companies' marketing materials. If access to these lists was prohibited or otherwise restricted, our ability to develop new customers and introduce them to our products could be impaired.

We rely on information technology to operate our businesses and maintain our competitiveness, and any failure to adapt to technological developments or industry trends could harm our business or competitive position.

We depend on the use of sophisticated information technology and systems for central reservations, point of sale, marketing, customer relationship management and communication, procurement, maintaining the privacy of guest and employee data, administration and technologies we make available to our guests. We must continuously improve and upgrade our systems and infrastructure to offer enhanced products, services, features and functionality, while maintaining the reliability and integrity of our systems, network security and infrastructure. Our future success also depends on our ability to adapt our infrastructure to meet rapidly evolving consumer trends and demands and to respond to competitive service and product offerings. In addition, we may not be able to maintain our existing systems or replace or introduce new technologies and systems as quickly as we would like or in a cost-effective manner. Delays or difficulties implementing new or enhanced systems may keep us from achieving the desired results in a timely manner, to the extent anticipated, or at all. Any interruptions, outages or delays in our systems, or deterioration in their performance, could impair our ability to process transactions and could decrease the quality of service we offer to our guests. Also, we may be unable to devote adequate financial resources to new technologies and systems in the future. If any of these events occur, our business and financial performance could suffer.

We may not be able to hire, train, reward and retain adequate team members and determine and maintain adequate staffing, which may impact our ability to achieve our operating, growth and financial objectives.

Our long-term growth and profitability depend partially on our ability to recruit and retain high-quality employees to work in and manage our resorts. Adequate staffing and retention of qualified employees is a critical factor affecting our guests' experiences in our resorts. Maintaining adequate staffing requires precise workforce planning which has been complicated and is unpredictable due the impacts of the COVID-19 pandemic on guest preferences and on labor markets. The market for the most qualified talent continues to be competitive and we must provide competitive wages, benefits and workplace conditions to attract and retain our most qualified employees. Year round employees may seek other employment and seasonal employees may decline to return, to be re-hired, or to be hired for the first time during this coming winter season. Personal or public health concerns related to COVID-19 might make some employees and potential candidates reluctant to work in enclosed environments such as our hotels, restaurants and retail/rental stores. Resort-area housing could be even more limited than usual, making it difficult for employees to obtain available, affordable housing. A shortage of international workers based on immigration and cultural exchange limitations currently in place, failure to recruit and retain new domestic employees in a timely manner, or higher than expected attrition levels all could affect our ability to open and operate parts of our resorts, deliver guest service at traditional margins or achieve our labor cost objectives.

We depend on a seasonal workforce.

Our mountain and lodging operations are highly dependent on a large seasonal workforce. We recruit year-round to fill thousands of seasonal staffing needs each season and work to manage seasonal wages and the timing of the hiring process to ensure the appropriate workforce is in place. Furthermore, we cannot guarantee that we will be able to recruit and hire adequate seasonal personnel as the business requires. Changes in immigration laws could also impact our workforce because we recruit and hire foreign nationals as part of our seasonal workforce. For example, on June 22, 2020, an executive order was executed in the United States suspending the issuance of several visas for foreign workers until at least the end of 2020. Increased seasonal wages or an inadequate workforce could have an adverse impact on our results of operations.

We are subject to risks associated with our workforce, including increased labor costs.

We are subject to various federal, state and foreign laws governing matters such as minimum wage requirements, sick leave pay, overtime compensation and other working conditions, work authorization requirements, discrimination and family and medical leave. Cost of labor and labor-related benefits are primary components in the cost of our operations. Labor shortages, affordable employee housing shortages and increased employee turnover and health care mandates could also increase our labor costs and labor-related benefits. As minimum wage rates increase, including further potential federal and state legislative changes to the minimum wage rate, we may need to increase not only the wages of our minimum wage employees but also the wages paid to employees at wage rates that are above the minimum wage. From time to time, we have also experienced non-union employees attempting to unionize. While only a very small portion of our employees are unionized at present, we may experience additional union activity in the future, which could lead to disruptions in our business, increases in our operating costs and/or constraints on our operating flexibility. These potential labor impacts could adversely impact our results of operations.

If we do not retain our key personnel, our business may suffer.

The success of our business is heavily dependent on the leadership of key management personnel, including our senior executive officers. If any of these persons were to leave, it could be difficult to replace them, and our business could be harmed. We do not maintain "key-man" life insurance on any of our employees.

We are subject to litigation in the ordinary course of business.

We are, from time to time, subject to various asserted or unasserted legal proceedings and claims. Any such proceedings or claims, regardless of merit, could be time consuming and expensive to defend and could divert management's attention and resources. While we believe we have adequate insurance coverage and/or accrue for loss contingencies for all known matters that are probable and can be reasonably estimated, we cannot provide any assurance that the outcome of all current or future litigation proceedings and claims will not have a material adverse effect on us and our results of operations.

Our business depends on the quality and reputation of our brands, and any deterioration in the quality or reputation of these brands could have an adverse impact on our business.

A negative public image or other adverse events could affect the reputation of one or more of our mountain resorts, other destination resorts, hotel properties and other businesses or more generally impact the reputation of our brands. Information posted on social media platforms at any time may be adverse to our interests or may be inaccurate, each of which may harm our reputation or business. Any resulting harm on our business may be immediate without affording us an opportunity for redress or correction. If the reputation or perceived quality of our brands declines, our market share, reputation, business, financial condition or results of operations could be adversely impacted. Additionally, our intellectual property, including our trademarks, domain names and other proprietary rights, constitutes a significant part of our value. Any misappropriation, infringement or violation of our intellectual property rights could also diminish the value of our brands and their market acceptance, competitive advantages or goodwill, which could adversely affect our business.

There is a risk of accidents occurring at our mountain resorts or competing mountain resorts which may reduce visitation and negatively impact our operations.

Our ability to attract and retain guests depends, in part, upon the external perceptions of the Company, the quality and safety of our resorts, services and activities, including summer activities, and our corporate and management integrity. While we maintain and promote an on-mountain safety program, there are inherent risks associated with our resort activities. From time to time in the past, accidents and other injuries have occurred on Resort property. An accident or an injury at any of our resorts or at resorts operated by competitors, particularly an accident or injury involving the safety of guests and employees that receives media attention, could negatively impact our brand or reputation, cause loss of consumer confidence in us, reduce visitation at our resorts, and negatively impact our results of operations. The considerable expansion in the use of social media over recent years has compounded the impact of negative publicity. If any such incident occurs during a time of high seasonal demand, the effect could disproportionately impact our results of operations.

Our acquisitions might not be successful.

We have completed numerous acquisitions, including most recently Peak Resorts, Hotham and Falls Creek, and may continue to acquire certain mountain resorts, hotel properties and other businesses complementary to our own, as well as developable land in proximity to our resorts. Acquisitions are complex to evaluate, execute and integrate. We cannot ensure that we will be able to accurately evaluate or successfully integrate and manage acquired mountain resorts, properties and businesses and increase our profits from these operations. We continually evaluate potential acquisitions both domestically and internationally and intend to actively pursue acquisition opportunities, some of which could be significant. As a result, we face various risks from acquisitions, including:

- our evaluation of the synergies and/or long-term benefits of an acquired business;
- our inability to integrate acquired businesses into our operations as planned;
- diversion of our management's attention;
- increased expenditures (including legal, accounting and due diligence expenses, higher administrative costs to support the acquired entities, information technology, personnel and other integration expenses);
- potential increased debt leverage;
- potential issuance of dilutive equity securities;
- litigation arising from acquisition activity;
- potential impairment of goodwill, intangible or tangible assets; and
- unanticipated problems or liabilities.

In addition, we run the risk that any new acquisitions may fail to perform in accordance with expectations, and that estimates of the costs of improvements and integration for such properties may prove inaccurate.

We have recently acquired companies that were not subject to rules and regulations promulgated under the Sarbanes-Oxley Act of 2002, as amended ("Sarbanes-Oxley"), and, therefore, they may lack the internal controls of a U.S. public company, which could ultimately affect our ability to ensure compliance with the requirements of Section 404 of Sarbanes-Oxley.

We have recently acquired companies that were not previously subject to the rules and regulations promulgated under Sarbanes-Oxley and accordingly were not required to establish and maintain an internal control infrastructure meeting the standards promulgated under Sarbanes-Oxley. Our assessment of and conclusion on the effectiveness of our internal control over financial reporting as of July 31, 2020 did not include certain elements of the internal controls of Peak Resorts, which was acquired during our fiscal year ended July 31, 2020.

Although our management will continue to review and evaluate the effectiveness of our internal controls in light of these acquisitions, we cannot provide any assurances that there will be no significant deficiencies or material weaknesses in our internal control over financial reporting. Any significant deficiencies or material weaknesses in the internal control structure of our acquired businesses may cause significant deficiencies or material weaknesses in our internal control over financial reporting, which could have a material adverse effect on our business and our ability to comply with Section 404 of the Sarbanes-Oxley Act.

Our international operations subject us to additional risks.

As a result of the acquisitions of Whistler Blackcomb in Canada and Perisher, Hotham and Falls Creek in Australia, and potential future international acquisitions, we have and may continue to increase our operations outside of the United States. We are accordingly subject to a number of risks relating to doing business internationally, any of which could significantly harm our business. These risks include:

- restriction on the transfer of funds to and from foreign countries, including potentially negative tax consequences;
- currency exchange rates;
- increased exposure to general market and economic conditions outside the United States;
- additional political risk;
- compliance with international laws and regulations (including anti-corruption regulations, such as the U.S. Foreign Corrupt Practices Act);
- · data security; and
- · foreign tax treaties and policies.

Exchange rate fluctuations could result in significant foreign currency gains and losses and affect our business results.

We are exposed to currency translation risk because the results of Whistler Blackcomb, Perisher, Hotham and Falls Creek are reported in their local currencies, which we then translate to U.S. dollars for inclusion in our Consolidated Financial Statements. As a result, changes in foreign exchange rates, in particular between the Canadian dollar, Australian dollar and the U.S. dollar, affect the amounts we record for our foreign assets, liabilities, revenues and expenses, and could have a negative effect on our financial results. We currently do not enter into hedging arrangements to minimize the impact of foreign currency fluctuations. We expect that our exposure to foreign currency exchange rate fluctuations will increase as our international operations grow and if we acquire additional international resorts.

We are subject to accounting and tax regulations and use certain estimates and judgments that may differ significantly from actual results, including adverse determinations by tax authorities.

Implementation of existing and future legislation, rulings, standards and interpretations from the Financial Accounting Standards Board ("FASB") or other regulatory bodies could affect the presentation of our financial statements and related disclosures. Future regulatory requirements could significantly change our current accounting practices and disclosures. Such changes in the presentation of our financial statements and related disclosures could change an investor's interpretation or perception of our financial position and results of operations.

We use many methods, estimates and judgments in applying our accounting policies (see "Critical Accounting Policies" in Item 7 of this Form 10-K). Such methods, estimates and judgments are, by their nature, subject to substantial risks, uncertainties and assumptions, and factors may arise over time that lead us to change our methods, estimates and judgments. Changes in those methods, estimates and judgments could significantly affect our results of operations.

We are subject to income and other taxes in the United States and in multiple foreign jurisdictions. Due to economic and political conditions, tax rates in various jurisdictions may be subject to significant change. Our effective tax rates could be affected by changes in the mix of earnings in countries with differing statutory tax rates, changes in the valuation of deferred tax assets and liabilities, or changes in tax laws or their interpretation. For example, the Tax Cuts and Jobs Act (the "Tax Act") was enacted on December 22, 2017 and resulted in broad and significantly complex changes that impacted the corporate tax rate, our deferred income taxes and the taxation of our foreign earnings. The comprehensive impact of the Tax Act is subject to future guidance and interpretations by the U.S. Treasury Department, the Internal Revenue Service and other standard-setting bodies, which could impact our effective tax rate and may have adverse or uncertain effects on our business and financial condition.

On March 27, 2020, Congress enacted the Coronavirus Aid, Relief, and Economic Security Act (the "CARES Act") to provide certain relief as a result of the COVID-19 outbreak. The CARES Act, among other things, includes provisions relating to refundable payroll tax credits, deferment of employer side social security payments, net operating loss carryback periods, alternative minimum tax credit refunds, modifications to the net interest deduction limitations and technical corrections to tax depreciation methods for qualified improvement property. Although we continue to examine the impacts the CARES Act may have on our business, results of operations, financial condition and liquidity, we are immediately benefiting from the tax credit and payment deferment provisions of the CARES Act.

We are also subject to the examination of tax returns and other tax matters by the Internal Revenue Service ("IRS") and other tax authorities and governmental bodies. We regularly assess the likelihood of an adverse outcome resulting from these examinations to determine the adequacy of our provision for taxes. There can be no assurance as to the outcome of these examinations. If our effective tax rates were to increase or if the ultimate determination of our taxes owed is for an amount in excess of amounts previously accrued, our financial condition, operating results and cash flows could be adversely affected.

Risks Relating to Our Capital Structure

Our stock price is highly volatile.

The market price of our stock is highly volatile and subject to wide fluctuations in response to factors such as the following, some of which are beyond our control:

- quarterly variations in our operating results;
- operating results that vary from the expectations of securities analysts and investors;
- change in valuations, including our real estate held for sale;
- changes in the overall travel, gaming, hospitality and leisure industries;
- changes in expectations as to our future financial performance, including financial estimates by securities analysts and investors or such guidance provided by us;

- announcements by us or companies in the travel, gaming, hospitality and leisure industries of significant contracts, acquisitions, dispositions, strategic partnerships, joint ventures, capital commitments, plans, prospects, service offerings or operating results;
- additions or departures of key personnel;
- future sales of our securities:
- trading and volume fluctuations;
- other risk factors as discussed herein; and
- other unforeseen events.

Stock markets in the U.S. have often experienced extreme price and volume fluctuations. Market fluctuations, as well as general political and economic conditions including acts of terrorism, military conflicts, outbreak of a contagious disease, prolonged economic uncertainty, a recession or interest rate or currency rate fluctuations, could adversely affect the market price of our stock.

We cannot provide assurance that we will pay dividends, or if paid, that dividend payments will be consistent with historical levels.

In fiscal 2011, our Board of Directors approved the commencement of a regular quarterly cash dividend on our common stock at an annual rate of \$0.60 per share, subject to quarterly declaration. The most recent dividend declared on March 5, 2020 was in the amount of \$1.76 per share. Dividends are funded through cash flow from operations, available cash on hand and borrowings under the revolver portion of the Eighth Amended and Restated Credit Agreement (the "Vail Holdings Credit Agreement"). The declaration of dividends is subject to the discretion of our Board of Directors, and is limited by applicable state law concepts of available funds for distribution, as well as contractual restrictions. As a result, the amount, if any, of the dividends to be paid in the future will depend upon a number of factors, including our available cash on hand, anticipated cash needs, overall financial condition, restrictions contained in our senior credit facility, the Vail Holdings Credit Agreement, any future contractual restrictions, future prospects for earnings and cash flows, as well as other factors considered relevant by our Board of Directors. In addition, our Board of Directors may also suspend the payment of dividends at any time if it deems such action to be in the best interests of the Company and its stockholders. For example, on April 1, 2020, in response to actions taken in response to COVID-19, we announced that our Board of Directors suspended our quarterly dividend for at least two quarters. Additionally, during the period that we are subject to the Temporary Waiver Period (See "Risks Relating to Our Capital Structure—Restrictions imposed by the terms of our indebtedness may prevent or limit our future business plans."), we are prohibited from paying any dividends or making share repurchases, unless (x) no default or potential default exists under the Vail Holdings Credit Agreement and (y) we have liquidity of at least \$400.0 million, and the aggregate amount of dividends paid and share repurchases made by us during the Temporary Waiver Period may not exceed \$38.2 million in any fiscal quarter. If we do not pay dividends, the price of our common stock must appreciate for investors to realize a gain on their investment in Vail Resorts, Inc. This appreciation may not occur and our stock may in fact depreciate in value.

Anti-takeover provisions affecting us could prevent or delay a change of control that is beneficial to our stockholders.

Provisions of our certificate of incorporation and bylaws, provisions of our debt instruments and other agreements and provisions of applicable Delaware law and applicable federal and state regulations may discourage, delay or prevent a merger or other change of control that holders of our securities may consider favorable. These provisions could:

- delay, defer or prevent a change in control of our Company;
- discourage bids for our securities at a premium over the market price;
- adversely affect the market price of, and the voting and other rights of the holders of our securities; or
- impede the ability of the holders of our securities to change our management.

Our indebtedness could adversely affect our financial condition and our ability to operate our business, to react to changes in the economy or our industry, to fulfill our obligations under the Notes, to pay our other debts, and could divert our cash flow from operations for debt payments.

We have a substantial amount of debt, which requires significant interest and principal payments. As of July 31, 2020, we had \$2.4 billion in total indebtedness outstanding. This amount includes (i) \$600.0 million aggregate principal amount of our unsecured senior notes issued on May 4, 2020 (the "Notes"), (ii) \$1.2 billion of indebtedness pursuant to the term loan facility under Vail Holdings, Inc.'s Eighth Amended and Restated Credit Agreement, as amended (the "Vail Holdings Credit Agreement"), (iii) \$58.2 million of indebtedness under the Whistler Credit Agreement, (iv) \$346.0 million with respect to the Canyons Obligation, (v) \$114.2 million with respect to the EPR Secured Notes under the master credit and security agreements and other related agreements with EPT Ski Properties, Inc. and its affiliates ("EPR"), as amended (collectively, the "EPR Agreements" and together with the Vail Holdings Credit Agreement and the Whistler Credit Agreement, the "Credit Agreements," and such facilities, the "Credit Facilities") and (vi) \$51.5 million with respect to the EB-5 Development Notes. Our borrowings under the Vail Holdings Credit

Agreement are subject to interest rate changes substantially increasing our risk to changes in interest rates. Borrowings under the Vail Holdings Credit Agreement, including the term loan facility, currently bear interest annually at a rate of LIBOR plus 2.50% and, for amounts in excess of \$400.0 million, LIBOR is subject to a floor of 0.75% (during the Temporary Waiver Period, as defined below). Subsequent to the expiration of the Temporary Waiver Period (as defined below), interest rate margins may fluctuate based upon the ratio of our Net Funded Debt to Adjusted EBITDA on a trailing four-quarter basis. We also have, on a cumulative basis, minimum lease payment obligations under operating leases of approximately \$333.4 million as of July 31, 2020. Our level of indebtedness and minimum lease payment obligations could have important consequences. For example, it could:

- make it more difficult for us to satisfy our obligations under our outstanding debt;
- increase our vulnerability to general adverse economic and industry conditions;
- require us to dedicate a substantial portion of our cash flow from operations to payments on our indebtedness, including the annual payments under the Canyons lease, thereby reducing the availability of our cash flow to fund working capital, capital expenditures, real estate developments, marketing efforts and other general corporate purposes;
- limit our flexibility in planning for, or reacting to, changes in our business and the industry in which we operate;
- place us at a competitive disadvantage compared to our competitors that have less debt;
- limit our ability to borrow additional funds, refinance debt, or obtain additional financing for working capital, capital expenditures, debt service requirements, acquisitions or other general corporate purposes;
- make it difficult for us to satisfy our obligations, including debt service requirements under our outstanding debt; and
- cause potential or existing customers to not contract with us due to concerns over our ability to meet our financial obligations, such as insuring against our professional liability risks, under such contracts.

Furthermore, our debt under our Credit Facilities bears interest at variable rates. We may be able to incur additional indebtedness in the future. The terms of our senior credit facility and the Notes do not fully prohibit us from doing so. If we incur additional debt, the related risks that we face could intensify.

Restrictions imposed by the terms of our indebtedness may prevent us from capitalizing on business opportunities.

The operating and financial restrictions and covenants in our credit agreements and the indenture governing the Notes may adversely affect our ability to finance future operations or capital needs or to engage in other business activities and strategic initiatives that may be in our long-term best interests.

Our credit agreements impose significant operating and financial restrictions on us. These restrictions limit our ability and the ability of our subsidiaries to, among other things:

- incur or guarantee additional debt or issue capital stock;
- pay dividends and make other distributions on, or redeem or repurchase, capital stock;
- make certain investments;
- · incur certain liens;
- enter into transactions with affiliates;
- merge or consolidate;
- enter into agreements that restrict the ability of subsidiaries to make dividends, distributions or other payments to us or the guarantors;
- designate restricted subsidiaries as unrestricted subsidiaries; and
- transfer or sell assets.

On April 28, 2020, we entered into an amendment to the Vail Holdings Credit Agreement, pursuant to which we will be exempt from complying with the agreement's maximum leverage ratio and minimum interest coverage ratio financial maintenance covenants for each of the fiscal quarters ending July 31, 2020 through January 31, 2022 (unless we make a one-time irrevocable election to terminate such exemption period prior to such date) (such period, the "Financial Covenants Temporary Waiver Period"), after which we will again be required to comply with such covenants starting with the fiscal quarter ending April 30, 2022 (or such earlier fiscal quarter as elected by us). Additionally, pursuant to this amendment, we are required to comply with a monthly minimum liquidity test (defined as unrestricted cash and temporary cash investments of Vail Resorts, Inc. and its restricted subsidiaries and available commitments under our revolving credit facility) of not less than \$150.0 million, during the period beginning July 31, 2020 and ending on the date VHI delivers a compliance certificate for the Company and its subsidiaries' first fiscal quarter following the end of the Financial Covenants Temporary Waiver Period (such period, the "Temporary Waiver Period").

During the Temporary Waiver Period, we are prohibited from the following (unless majority approval of the lenders is obtained under the Vail Holdings Credit Agreement):

- paying any dividends or making share repurchases, unless (x) no default or potential default exists under the Credit Agreement and (y) the Company has liquidity of at least \$400.0 million, and the aggregate amount of dividends paid and share repurchases made by the Company during the Temporary Waiver Period may not exceed \$38.2 million in any fiscal quarter;
- making capital expenditures in excess of \$200.0 million per 12-month period ending January 31, other than non-recurring
 extraordinary capital expenditures incurred in connection with emergency repairs, life safety repairs or ordinary course
 maintenance repairs;
- incurring any indebtedness secured by the collateral under the Vail Holdings Credit Agreement other than pursuant to the existing revolving commitments under the Vail Holdings Credit Agreement;
- making (i) non-ordinary course investments in unrestricted subsidiaries unless the Company has liquidity of at least \$300.0 million and (ii) investments in non-subsidiaries in excess of \$50.0 million in the aggregate; and
- acquiring all or a majority of the capital stock or all or any substantial portion of the assets of any entity or merging or consolidating with another entity.

The indenture governing the Notes contains a number of significant restrictions and covenants that limit our ability to:

- grant or permit liens;
- engage in sale/leaseback transactions; and
- engage in a consolidation or merger, or sell, transfer or otherwise dispose of all or substantially all of our assets.

In addition, the Whistler Credit Agreement contains restrictions on the ability of Whistler Mountain Resort Limited Partnership and Blackcomb Skiing Enterprises Limited Partnership (together "The WB Partnerships") and their respective subsidiaries, and the EPR Agreements contain restrictions on the ability of Peak Resorts and its subsidiaries, to make dividends, distributions or other payments to us or the guarantors. We and our subsidiaries are subject to other covenants, representations and warranties in respect of our Credit Facilities, including financial covenants as defined in the Credit Agreements. Events beyond our control, including the impact of the ongoing COVID-19 pandemic, may affect our ability to comply with these covenants.

As a result of these restrictions, we will be limited as to how we conduct our business and we may be unable to raise additional debt or equity financing to compete effectively or to take advantage of new business opportunities. The terms of any future indebtedness we may incur could include more restrictive covenants. We cannot assure you that we will be able to maintain compliance with these covenants in the future and, if we fail to do so, that we will be able to obtain waivers from the lenders and/or amend the covenants.

There can be no assurance that we will meet the financial covenants contained in our credit agreements, when in effect. If we breach any of these restrictions or covenants, or suffer a material adverse change which restricts our borrowing ability under our Credit Facilities, we would not be able to borrow funds thereunder without a waiver. Any inability to borrow could have an adverse effect on our business, financial condition and results of operations. In addition, a breach, if uncured, could cause a default under the applicable agreement(s) governing our indebtedness, in which case such we may be required to repay these borrowings before their due date. We may not have or be able to obtain sufficient funds to make these accelerated payments. If we are forced to refinance these borrowings on less favorable terms or cannot refinance these borrowings, our results of operations and financial condition could be adversely affected.

We cannot guarantee that we will repurchase our common stock pursuant to our share repurchase program or that our share repurchase program will enhance long-term stockholder value. Share repurchases could also increase the volatility of the price of our common stock and could diminish our cash reserves.

In March 2006, our Board of Directors approved a share repurchase program, authorizing the Company to repurchase up to 3,000,000 shares of common stock. In July 2008, the Board of Directors increased the authorization by an additional 3,000,000 shares, and in December 2015, the Board increased the authorization by an additional 1,500,000 shares for a total authorization to repurchase shares of up to 7,500,000 shares. Since inception of its share repurchase program through July 31, 2020, the Company has repurchased 6,161,141 shares at a cost of approximately \$404.4 million. As of July 31, 2020, 1,338,859 shares remained available to repurchase under the existing share repurchase program which has no expiration date.

Although our Board of Directors has approved a share repurchase program, the share repurchase program does not obligate us to repurchase any specific dollar amount or to acquire any specific number of shares. The timing and amount of repurchases, if any, will depend upon several factors, including market and business conditions, the trading price of our common stock and the nature of other investment opportunities. The repurchase program may be limited, suspended or discontinued at any time without prior

notice. In addition, repurchases of our common stock pursuant to our share repurchase program could cause our stock price to be higher than it would be in the absence of such a program and could potentially reduce the market liquidity for our stock. Additionally, our share repurchase program could diminish our cash reserves, which may impact our ability to finance future growth and to pursue possible future strategic opportunities and acquisitions. There can be no assurance that any share repurchases will enhance stockholder value because the market price of our common stock may decline below levels at which we repurchased shares of stock. Although our share repurchase program is intended to enhance long-term stockholder value, there is no assurance that it will do so and short-term stock price fluctuations could reduce the program's effectiveness.

ITEM 1B. UNRESOLVED STAFF COMMENTS.

None.

ITEM 2. PROPERTIES.

The following table sets forth the principal properties that we own or lease for use in our operations:

Location	Ownership	Use
Afton Alps, MN	Owned	Ski resort operations, including ski lifts, ski trails, clubhouse, buildings, commercial space and other improvements
Alpine Valley Resort, OH	Owned	Ski resort operations, including ski lifts, ski trails, golf course, clubhouse, buildings, commercial space and other improvements
Arrowhead Mountain, CO	Owned	Ski resort operations, including ski lifts, ski trails, buildings and other improvements, property management and commercial space
Attitash Mountain, NH (279 acres)	SUP	Ski trails, ski lifts, buildings and other improvements
BC Housing RiverEdge, CO	26% Owned	Employee housing facilities
Bachelor Gulch Village, CO	Owned	Ski resort operations, including ski lifts, ski trails, buildings and other improvements, property management and commercial space
Beaver Creek Resort, CO	Owned	Ski resort operations, including ski lifts, ski trails, buildings and other improvements, property management, commercial space and real estate held for sale or development
Beaver Creek Mountain, CO (3,849 acres)	SUP	Ski trails, ski lifts, buildings and other improvements
Beaver Creek Mountain Resort, CO	Owned	Golf course, clubhouse, commercial space and residential condominium units
Big Boulder Mountain, PA	Owned	Ski trails, ski lifts, buildings and other improvements
Boston Mills/Brandywine, OH	Owned	Ski trails, ski lifts, buildings and other improvements
Breckenridge Ski Resort, CO	Owned	Ski resort operations, including ski lifts, ski trails, buildings and other improvements, property management, commercial space and real estate held for sale or development
Breckenridge Mountain, CO (5,702 acres)	SUP	Ski trails, ski lifts, buildings and other improvements
Breckenridge Terrace, CO	50% Owned	Employee housing facilities
Broomfield, CO	Leased	Corporate offices
Colter Bay Village, WY	Concessionaire contract	Lodging and dining facilities
Crested Butte Mountain Resort, CO	Owned	Buildings, other improvements and land used for operation of Crested Butte Mountain Resort
Crested Butte Mountain Resort, CO (4,350 acres)	SUP	Ski trails, ski lifts, buildings and other improvements
Crotched Mountain, NH	Owned	Ski trails, ski lifts, buildings and other improvements
Double Tree by Hilton Breckenridge, CO	Owned	Lodging, dining and conference facilities
Eagle-Vail, CO	Owned	Warehouse facility
Edwards, CO	Leased	Administrative offices

Location	Ownership	Use
Falls Creek Alpine Resort, Victoria, Australia (1,112 acres)	Leased	Ski resort operations, including ski lifts, ski trails, buildings and other improvements
Headwaters Lodge & Cabins at Flagg Ranch, WY	Concessionaire contract	Lodging and dining facilities
Heavenly Mountain Resort, CA & NV	Owned	Ski resort operations, including ski lifts, ski trails, buildings and other improvements and commercial space
Heavenly Mountain, CA & NV (7,050 acres)	SUP	Ski trails, ski lifts, buildings and other improvements
Hidden Valley Resort, MO	Owned	Ski trails, ski lifts, buildings and other improvements
Hotham Alpine Resort, Victoria, Australia (791 acres)	Leased	Ski resort operations, including ski lifts, ski trails, buildings and other improvements
Hotham Airport, Victoria, Australia	Owned	Regional airport
Hunter Mountain, NY	Owned	Ski resort operations, including ski lifts, ski trails, golf course, clubhouse, buildings, commercial space and other improvements.
Jack Frost Ski Resort, PA	Owned	Ski trails, ski lifts, buildings and other improvements
Jackson Hole Golf & Tennis Club, WY	Owned	Golf course, clubhouse, tennis and dining facilities
Jackson Lake Lodge, WY	Concessionaire contract	Lodging, dining and conference facilities
Jenny Lake Lodge, WY	Concessionaire contract	Lodging and dining facilities
Keystone Conference Center, CO	Owned	Conference facility
Keystone Lodge, CO	Owned	Lodging, spa, dining and conference facilities
Keystone Resort, CO	Owned	Ski resort operations, including ski lifts, ski trails, buildings and other improvements, commercial space, property management, dining and real estate held for sale or development
Keystone Mountain, CO (8,376 acres)	SUP	Ski trails, ski lifts, buildings and other improvements
Keystone Ranch, CO	Owned	Golf course, clubhouse and dining facilities
Kirkwood Mountain Resort, CA	Owned	Ski resort operations, including ski lifts, ski trails, buildings and other improvements, property management and commercial space
Kirkwood Mountain, CA (2,330 acres)	SUP	Ski trails, ski lifts, buildings and other improvements
Liberty Mountain Resort, PA	Owned	Ski resort operations, including ski lifts, ski trails, golf course, clubhouse, buildings, and other improvements
Mad River Mountain, OH	Leased	Ski trails, ski lifts, buildings and other improvements
Mount Snow, VT (894 acres)	SUP	Ski resort operations, including ski lifts, ski trails, golf course, clubhouse, buildings, commercial space and other improvements.
Mount Sunapee Resort, NH (850 acres)	Leased	Ski resort operations, including ski lifts, ski trails, buildings and other improvements and commercial space
Mt. Brighton, MI	Owned	Ski resort operations, including ski lifts, ski trails, buildings, commercial space and other improvements
Mt. Mansfield, VT (approximately 1,400 acres)	Leased	Ski trails, ski lifts, buildings and other improvements used for operation of Stowe Mountain Resort
Northstar California Resort, CA (7,200 acres)	Leased (1)	Ski trails, ski lifts, golf course, commercial space, dining facilities, buildings and other improvements
Northstar Village, CA	Leased (1)	Commercial space, ski resort operations, dining facilities, buildings, property management and other improvements
Okemo Mountain Resort, VT	Owned	Ski resort operations, including ski lifts, ski trails, buildings and other improvements, property management and commercial space
Okemo Mountain, VT (1,223 acres)	Leased	Ski resort operations, including ski lifts, ski trails, dining facilities, buildings and other improvements
Okemo Valley Golf Club, VT	Owned	Golf course, dining facilities and commercial space

Location	Ownership	Use
Paoli Peaks, IN	Owned	Ski trails, ski lifts, buildings and other improvements
Park City Mountain, UT (8,900 acres)	Leased (2)	Ski resort operations including ski lifts, ski trails, buildings, commercial space, dining facilities, property management, conference facilities and other improvements (including areas previously referred to as Canyons Resort, UT)
Park City Mountain, UT (220 acres)	Owned	Ski trails, ski lifts, dining facilities, commercial space, buildings, real estate held for sale or development and other improvements
Perisher Ski Resort, NSW, Australia (3,335 acres)	Owned/Leased/ Licensed	Ski trails, ski lifts, dining facilities, commercial space, railway, buildings, lodging, conference facilities and other improvements
Red Cliffs Lodge, CA	Leased	Dining facilities, ski resort operations, commercial space, administrative offices
Red Sky Ranch, CO	Owned	Golf courses, clubhouses, dining facilities and real estate held for sale or development
River Course at Keystone, CO	Owned	Golf course and clubhouse
Roundtop Mountain Resort, PA	Owned	Ski resort operations, including ski lifts, ski trails, buildings, commercial space and other improvements
Seasons at Avon, CO	Leased/50% Owned	Administrative offices and commercial space
Snow Creek, MO	Owned	Ski trails, ski lifts, buildings and other improvements
SSI Venture, LLC ("VRR") Properties; CO, CA, NV, UT, MN & BC, Canada	Owned/Leased	Approximately 265 rental and retail stores (of which approximately 120 stores are currently held under lease) for recreational products, and 6 leased warehouses
Ski Tip Lodge, CO	Owned	Lodging and dining facilities
Stevens Pass, WA	Owned	Employee housing and guest parking facilities
Stevens Pass Mountain, WA (2,443 acres)	SUP	Ski trails, ski lifts, buildings and other improvements
Stevens Pass Ski Resort, WA	Owned	Ski resort operations, including ski lifts, ski trails, buildings and other improvements and commercial space
Stowe Mountain Resort, VT	Owned	Ski resort operations, including ski lifts, ski trails, buildings and other improvements and commercial space
The Arrabelle at Vail Square, CO	Owned	Lodging, spa, dining and conference facilities
The Lodge at Vail, CO	Owned	Lodging, spa, dining and conference facilities
The Osprey at Beaver Creek, CO	Owned	Lodging, dining and conference facilities
The Tarnes at Beaver Creek, CO	31% Owned	Employee housing facilities
Tenderfoot Housing, CO	50% Owned	Employee housing facilities
The Pines Lodge at Beaver Creek, CO	Owned	Lodging, dining and conference facilities
Vail Mountain, CO	Owned	Ski resort operations, including ski lifts, ski trails, buildings and other improvements, property management, commercial space and real estate held for sale or development
Vail Mountain, CO (12,353 acres)	SUP	Ski trails, ski lifts, buildings and other improvements
Whistler Blackcomb Resort, BC, Canada	75% Owned	Ski resort operations, including ski lifts, ski trails, buildings and other improvements, property management, commercial space and real estate held for sale or development
Whistler Mountain and Blackcomb Mountain, BC, Canada	MDA	Ski resort operations, including ski lifts, ski trails, buildings and other improvements
Whistler Blackcomb Resort, BC, Canada	Leased	Employee housing facilities
Whitetail Resort, PA	Owned	Ski resort operations, including ski lifts, ski trails, golf course, buildings, commercial space and other improvements
Wildcat Mountain, NH	SUP/Owned	Ski trails, ski lifts, buildings and other improvements
Wilmot Mountain, WI	Owned	Ski trails, ski lifts, buildings and other improvements

Many of our properties are used across all segments in complementary and interdependent ways.

- (1) The operations of Northstar are conducted on land and with operating assets owned by affiliates of EPR Properties under operating leases which were assumed by us. The leases provide for the payment of a minimum annual base rent with periodic increases in base rent over the lease term. In addition, the leases provide for the payment of percentage rent based on a percentage of gross revenues generated at the property over certain thresholds. The initial term of the leases expires in fiscal 2027, and is subject to three 10-year renewal options.
- (2) The operations of portions of Park City are conducted pursuant to a long-term lease on land and with certain operating assets owned by TCFC LeaseCo, LLC and TCFC PropCo, LLC. The lease provides for the payment of a minimum annual base rent with periodic increases in base rent over the lease term and participating contingent payments of a percentage of the amount by which EBITDA for resort operations exceeds certain thresholds, also subject to periodic increases over the lease term. The initial term of the lease expires in fiscal 2063 and is subject to six 50-year renewal options. Additionally, in connection with the lease, we entered into certain ancillary agreements with third parties, including leases and easements, allowing for various resort operations.

ITEM 3. LEGAL PROCEEDINGS.

We are a party to various lawsuits arising in the ordinary course of business. We believe that we have adequate insurance coverage and/or have accrued for all loss contingencies for asserted and unasserted matters and that, although the ultimate outcome of such claims cannot be ascertained, current pending and threatened claims are not expected, individually or in the aggregate, to have a material adverse impact on our financial position, results of operations and cash flows.

ITEM 4. MINE SAFETY DISCLOSURES.

Not applicable.

PART II

ITEM 5. MARKET FOR REGISTRANT'S COMMON EQUITY, RELATED STOCKHOLDER MATTERS AND ISSUER PURCHASES OF EQUITY SECURITIES.

Market Information and Dividend Policy

Our common stock is traded on the New York Stock Exchange ("NYSE") under the symbol "MTN." As of September 21, 2020, 40,189,225 shares of common stock were outstanding, held by approximately 265 holders of record.

The following table sets forth information on the high and low sales prices of our common stock on the NYSE and the quarterly cash dividends declared per share of common stock for each quarterly period for the two most recently completed fiscal years.

		Market Pric		Cash Dividends Declared		
Quarter Ended	High Low					Per Share
Fiscal Year 2020						
July 31, 2020	\$	218.00	\$	154.19	\$	_
April 30, 2020	\$	251.86	\$	125.00	\$	1.76
January 31, 2020	\$	255.37	\$	226.14	\$	1.76
October 31, 2019	\$	248.99	\$	221.69	\$	1.76
Fiscal Year 2019						
July 31, 2019	\$	249.67	\$	209.78	\$	1.76
April 30, 2019	\$	229.09	\$	188.31	\$	1.76
January 31, 2019	\$	286.40	\$	177.92	\$	1.47
October 31, 2018	\$	302.76	\$	228.07	\$	1.47

In fiscal 2011, our Board of Directors approved the commencement of a regular quarterly cash dividend on our common stock, subject to quarterly declaration, which has typically been increased on an annual basis. We announced on April 1, 2020 that we would be suspending the declaration of our quarterly dividend for at least the next two fiscal quarters in response to the impacts of the COVID-19 pandemic. Additionally, pursuant to the Third Amendment of the Vail Holdings Credit Agreement (as defined below), we are prohibited from paying any dividends during the Financial Covenants Temporary Waiver Period (as defined below) unless (i) no default or potential default exists under the Vail Holdings Credit Agreement and (ii) the Company has liquidity (as defined below) of at least \$400.0 million, and the aggregate amount of dividends paid and share repurchases made by the Company during the Financial Covenants Temporary Waiver Period may not exceed \$38.2 million in any fiscal quarter. The amount, if any, of dividends to be paid in the future will depend on our available cash on hand, anticipated cash needs, overall financial condition, restrictions contained in our Vail Holdings Credit Agreement, future prospects for earnings and cash flows, as well as other factors considered relevant by our Board of Directors.

Repurchase of Equity Securities

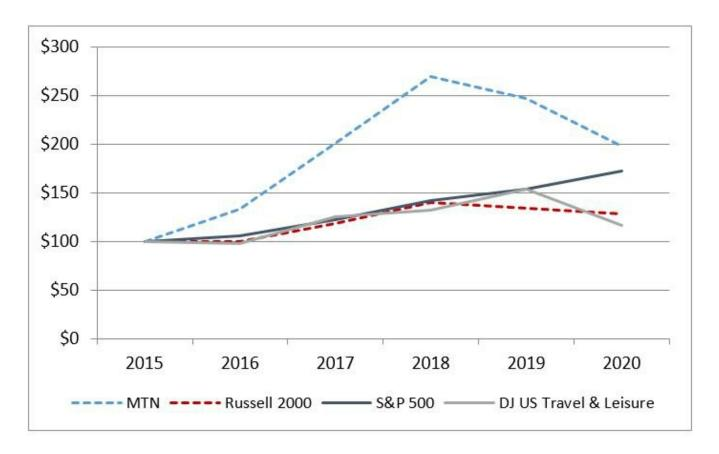
The Company did not repurchase any shares of common stock during the fourth quarter of the year ended July 31, 2020 ("Fiscal 2020"). The share repurchase program is conducted under authorizations made from time to time by our Board of Directors. On March 9, 2006, the Company's Board of Directors approved a share repurchase program, authorizing the Company to repurchase up to 3,000,000 shares of common stock. On July 16, 2008, the Company's Board of Directors increased the authorization by an additional 3,000,000 shares, and on December 4, 2015, the Company's Board of Directors increased the authorization by an additional 1,500,000 shares for a total authorization to repurchase shares of up to 7,500,000 shares. Since inception of this stock repurchase program through July 31, 2020, the Company has repurchased 6,161,141 shares at a cost of approximately \$404.4 million. As of July 31, 2020, 1,338,859 shares remained available to repurchase under the existing repurchase authorization. Repurchases under these authorizations may be made from time to time at prevailing prices as permitted by applicable laws, and subject to market conditions, limitations under the April 2020 amendment to our Vail Holdings Credit Agreement and other factors. These authorizations have no expiration date.

Performance Graph

The total return graph below is presented for the period from the beginning of our fiscal year ended July 31, 2016 through the end of Fiscal 2020. The comparison assumes that \$100 was invested at the beginning of the period in our common stock ("MTN"),

The Russell 2000 Stock Index, The Standard & Poor's 500 Stock Index and the Dow Jones U.S. Travel and Leisure Stock Index, with dividends reinvested where applicable. We include the Dow Jones U.S. Travel and Leisure Index as we believe we compete in the travel and leisure industry.

The performance graph is not deemed filed with the Securities and Exchange Commission ("SEC") and is not to be incorporated by reference into any of our filings under the Securities Act of 1933 or the Exchange Act, unless such filings specifically incorporate the performance graph by reference therein.



ITEM 6. SELECTED FINANCIAL DATA.

The following table presents selected historical consolidated financial data derived from our Consolidated Financial Statements for the periods indicated. The financial data for our fiscal years ended and as of July 31, 2016 through July 31, 2020 should be read in conjunction with those Consolidated Financial Statements, related notes thereto and Management's Discussion and Analysis of Financial Condition and Results of Operations. The table presented below is unaudited. The data presented below is in thousands, except for diluted net income per share attributable to Vail Resorts, Inc., cash dividends declared per share, effective ticket price ("ETP"), average daily rate ("ADR") and revenue per available room ("RevPAR") amounts.

	Tear Ended July 31,									
	2	2020 (1) (2)		2019 ⁽¹⁾		2018 ⁽¹⁾		2017 ⁽¹⁾		2016 ⁽¹⁾
Statement of Operations Data:										
Total net revenue	\$	1,963,704	\$	2,271,575	\$	2,011,553	\$	1,907,218	\$	1,601,286
Total segment operating expense		1,466,380		1,571,738		1,396,023		1,322,841		1,152,496
Other operating expense, net		(273,935)		(223,568)		(206,713)		(205,121)		(165,811)
Other expense, net		(106,956)		(77,304)		(68,725)		(30,807)		(40,360)
Income before (provision) benefit from income taxes	\$	116,433	\$	398,965	\$	340,092	\$	348,449	\$	242,619
Net Income and Dividends:										
Net income (3)	\$	109,055	\$	323,493	\$	401,230	\$	231,718	\$	149,454
Net income attributable to Vail Resorts, Inc. (3)	\$	98,833	\$	301,163	\$	379,898	\$	210,553	\$	149,754
Diluted net income per share attributable to Vail Resorts, Inc. (3)										
	\$	2.42	\$	7.32	\$	9.13	\$	5.22	\$	4.01
Cash dividends declared per share	\$	5.28	\$	6.46	\$	5.046	\$	3.726	\$	2.865
Other Segment Data:										
Mountain		12.102		44000		10015		1001=		10.000
Skier visits ⁽⁴⁾	_	13,483		14,998		12,345	_	12,047		10,032
ETP ⁽⁵⁾	\$	67.72	\$	68.89	\$	71.31	\$	67.93	\$	65.59
Lodging	Ф	210.56	Ф	200.45	ф	200.00	Ф	202.00	Φ.	200.20
ADR ⁽⁶⁾	\$	310.76	\$	300.47	\$	300.90	\$	302.80	\$	280.38
RevPAR (7)	\$	90.37	\$	121.81	\$	131.08	\$	127.95	\$	122.61
Real Estate	Ф	06.044	Ф	101 001	ф	00.205	Ф	102 405	Ф	111 000
Real estate held for sale and investment (8)	\$	96,844	\$	101,021	\$	99,385	\$	103,405	\$	111,088
Other Balance Sheet Data:	Φ.	***	Φ.	400050	Φ.	1=0.11=	Φ.	11= 000	Φ.	6 00 -
Cash and cash equivalents (9)	\$	390,980	\$	108,850	\$	178,145	\$	117,389	\$	67,897
Total assets (10)	\$	5,244,232	\$	4,426,077	\$	4,064,984	\$	4,110,718	\$	2,482,018
Long-term debt, net (including long-term debt due within one year)	\$	2,450,799	\$	1,576,260	\$	1,272,732	\$	1,272,421	\$	700,263
Net Debt (11)		2,059,819		1,467,410		1,094,587		1,155,032	\$	632,366
T (17 1D (1 1 1 1 2 2)				1,500,627						-

Year Ended July 31,

\$ 1,316,742 \$ 1,500,627 \$ 1,589,434 \$ 1,571,156 \$ 874,540

(1) We have completed several acquisitions of destination mountain resorts and regional ski areas during the past five years, which impacts comparability between years, including Peak Resorts (acquired September 2019); Falls Creek and Hotham (acquired April 2019); Crested Butte, Mount Sunapee and Okemo (acquired September 2018); Stevens Pass (acquired August 2018); Stowe (acquired June 2017); and Whistler Blackcomb (acquired October 2016).

Total Vail Resorts, Inc. stockholders' equity

- (2) Financial results for the year ended July 31, 2020 were impacted by several one-time adjustments including (i) the deferral of \$120.9 million of deferred season pass revenue, as well as \$2.9 million of related deferred costs, that would have been recognized during the year ended July 31, 2020 but were deferred as a result of credits that were offered to customers who had purchased 2019/2020 North American pass products and who will purchase 2020/2021 North American pass products, and (ii) an asset impairment of approximately \$28.4 million as a result of the effects of the COVID-19 pandemic on our Colorado resort ground transportation company.
- (3) Net income, net income attributable to Vail Resorts, Inc. and diluted net income per share attributable to Vail Resorts, Inc. were positively impacted during the year ended July 31, 2018 as a result of one-time tax benefits related to comprehensive U.S. tax legislation, which also resulted in a decreased federal U.S. corporate tax rate prospectively from January 1, 2018, and excess tax benefits from employee share award exercises, as discussed subsequently in this document.
- (4) A skier visit represents a person purchasing a ticket or utilizing a pass to access a destination mountain resort or regional ski area for any part of one day during a winter ski season and includes complimentary access.

- (5) ETP is calculated by dividing lift revenue by total skier visits during the respective periods.
- (6) ADR is calculated by dividing total room revenue (includes both owned room and managed condominium unit revenue) by the number of occupied rooms during the respective periods.
- (7) RevPAR is calculated by dividing total room revenue (includes both owned room and managed condominium unit revenue) by the number of rooms that are available to guests during the respective periods.
- (8) Real estate held for sale and investment includes all land, development costs and other improvements associated with real estate held for sale and investment.
- (9) Cash and cash equivalents exclude restricted cash.
- (10) We adopted a new lease accounting standard on August 1, 2019 using a modified retrospective transition method, in which reporting periods beginning on August 1, 2019 are presented under the new standard, while prior periods were not adjusted and continue to be reported in accordance with the previously applicable accounting guidance. As a result of adopting the new lease accounting standard, the Company recorded \$221.8 million of right-of-use ("ROU") assets and \$254.2 million of related total operating lease liabilities in the Consolidated Balance Sheet as of August 1, 2019.
- (11) Net Debt, a non-GAAP financial measure, is defined as long-term debt, net plus long-term debt due within one year less cash and cash equivalents. Refer to the end of the Results of Operations section of Item 7. "Management's Discussion and Analysis of Financial Condition and Results of Operations" for a reconciliation of long-term debt, net to Net Debt.

ITEM 7. MANAGEMENT'S DISCUSSION AND ANALYSIS OF FINANCIAL CONDITION AND RESULTS OF OPERATIONS.

The following Management's Discussion and Analysis of Financial Condition and Results of Operations ("MD&A") should be read in conjunction with the Consolidated Financial Statements and notes related thereto included in this Form 10-K. To the extent that the following MD&A contains statements which are not of a historical nature, such statements are forward-looking statements which involve risks and uncertainties. These risks include, but are not limited to, those discussed in Item 1A. "Risk Factors" in this Form 10-K. The following discussion and analysis should be read in conjunction with the Forward-Looking Statements section and Item 1A. "Risk Factors" each included in this Form 10-K.

The MD&A includes discussion of financial performance within each of our three segments. We have chosen to specifically include segment Reported EBITDA (defined as segment net revenue less segment operating expense, plus or minus segment equity investment income or loss and for the Real Estate segment, plus gain or loss on sale of real property) and Net Debt (defined as long-term debt, net plus long-term debt due within one year less cash and cash equivalents), in the following discussion because we consider these measurements to be significant indications of our financial performance and available capital resources. Resort Reported EBITDA, Total Reported EBITDA and Net Debt are not measures of financial performance or liquidity defined under accounting principles generally accepted in the United States ("GAAP"). We utilize segment Reported EBITDA in evaluating our performance and in allocating resources to our segments. We also believe that Net Debt is an important measurement as it is an indicator of our ability to obtain additional capital resources for our future cash needs. Refer to the end of the Results of Operations section for a reconciliation of net income attributable to Vail Resorts, Inc. to Total Reported EBITDA and long-term debt, net to Net Debt.

Items excluded from Reported EBITDA and Net Debt are significant components in understanding and assessing financial performance or liquidity. Reported EBITDA and Net Debt should not be considered in isolation or as an alternative to, or substitute for, net income, net change in cash and cash equivalents or other financial statement data presented in the Consolidated Financial Statements as indicators of financial performance or liquidity. Because Resort Reported EBITDA, Total Reported EBITDA and Net Debt are not measurements determined in accordance with GAAP and are thus susceptible to varying calculations, Resort Reported EBITDA, Total Reported EBITDA and Net Debt, as presented herein, may not be comparable to other similarly titled measures of other companies. In addition, our segment Reported EBITDA (i.e. Mountain, Lodging and Real Estate), the measure of segment profit or loss required to be disclosed in accordance with GAAP, may not be comparable to other similarly titled measures of other companies.

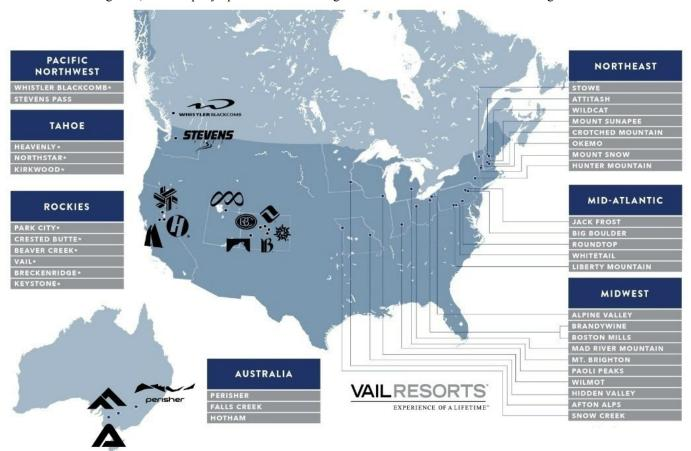
Overview

Our operations are grouped into three integrated and interdependent segments: Mountain, Lodging and Real Estate. We refer to "Resort" as the combination of the Mountain and Lodging segments. The Mountain, Lodging and Real Estate segments represented approximately 87%, 13% and 0%, respectively, of our net revenue for Fiscal 2020.

On March 14, 2020, we announced a temporary closure of our North American Resorts and retail/rental operations as a result of the COVID-19 pandemic and as a precautionary measure for the safety of our guests and employees beginning on March 15, 2020. Subsequently on March 17, 2020, we announced the early closure of the 2019/2020 North American ski season for our North American Resorts, lodging properties and retail stores. Additionally, the ongoing impacts of the COVID-19 pandemic resulted in restrictions, limitations or closures of our 2020 Australian ski area operations and 2020 North American summer operations. Two of our Australian ski areas, Mount Hotham and Falls Creek, opened for their 2020 winter season on July 6, 2020 and were closed four days later due to a "stay at home" order put in place by the Victorian government as a result of a reemergence of COVID-19 in the region. These actions (the "Resort Closures"), and the COVID-19 pandemic in general, had a significant adverse impact to our results of operations for Fiscal 2020 as further described below in the discussion for each of our segments.

Mountain Segment

In the Mountain segment, the Company operates the following 37 destination mountain resorts and regional ski areas:



*Denotes a destination mountain resort, which generally receives a meaningful portion of skier visits from long-distance travelers, as opposed to our regional ski areas, which tend to generate skier visits predominantly from their respective local markets.

Additionally, we operate ancillary services, including ski school, dining and retail/rental operations, and for our Australian ski areas, including lodging and transportation operations. Mountain segment revenue is seasonal, with the majority of revenue earned from our North American destination mountain resorts and regional ski areas (collectively, our "Resorts") occurring in our second and third fiscal quarters and the majority of revenue earned from our Australian ski areas occurring in our first and fourth fiscal quarters. Our North American Resorts are typically open for business from mid-November through mid-April, which is the peak operating season for the Mountain segment, and our Australian ski areas are typically open for business from June to early October. Our single largest source of Mountain segment revenue is the sale of lift tickets (including pass products), which represented approximately 53%, 53% and 51% of Mountain segment net revenue for Fiscal 2020, the fiscal year ended July 31, 2019 ("Fiscal 2018"), respectively.

During Fiscal 2020 and as a result of the impacts of the COVID-19 pandemic, including the Resort Closures, we announced that we would offer credits to customers who had purchased 2019/2020 North American pass products towards the purchase of a 2020/2021 North American pass product if such purchase was made by September 17, 2020 (the "Credit Offer"). The Credit Offer discounts range from a minimum of 20% to a maximum of 80% for season pass holders, depending on the number of days the pass holder used their pass product during the 2019/2020 season and a credit, with no minimum, but up to 80% for multi-day pass products, such as the Epic Day Pass, based on total unused days. As a result of the Credit Offer to 2019/2020 pass product holders, we delayed the recognition of approximately \$120.9 million of deferred season pass revenue, as well as approximately \$2.9 million of related deferred costs, that would have been recognized in Fiscal 2020 and are now expected to be recognized primarily in the second and third quarters of the fiscal year ending July 31, 2021 ("Fiscal 2021"). While we expect most of this revenue and deferred cost will be recognized during Fiscal 2021, in the event that a pass holder obtains a refund under Epic Coverage (as discussed below) for the 2020/2021 North American ski season and is eligible to utilize their credit toward the purchase of a pass product purchase for the 2021/2022 North American ski season, a portion of this deferred revenue and related deferred cost will be recognized in Fiscal 2022.

Lift revenue is driven by volume and pricing. Pricing is impacted by both absolute pricing, as well as the demographic mix of guests, which impacts the price points at which various products are purchased. The demographic mix of guests that visit our North American mountain resorts is divided into two primary categories: (1) out-of-state and international ("Destination") guests and (2) in-state and local ("Local") guests. For the 2019/2020 North American ski season, Destination guests comprised approximately 58% of our North American destination mountain resort skier visits (excluding complimentary access), while Local guests comprised approximately 42% of our North American destination mountain resort skier visits (excluding complimentary access), which compares to approximately 57% and 43%, respectively, for the 2018/2019 North American ski season and approximately 59% and 41%, respectively, for the 2017/2018 North American ski season. Skier visitation at our regional ski areas is largely comprised of Local guests. Destination guests generally purchase our higher-priced lift tickets (including pass products) and utilize more ancillary services such as ski school, dining and retail/rental, as well as lodging at or around our mountain resorts. Destination guest visitation is less likely to be impacted by changes in the weather during the current ski season, but may be more impacted by restrictions or preferences for travel due to the COVID-19 pandemic, adverse economic conditions, the global geopolitical climate or weather conditions in the immediately preceding ski season. Local guests tend to be more value-oriented and weather sensitive.

We offer a variety of pass products for all of our Resorts marketed towards both Destination and Local guests. Our pass product offerings range from providing access to one or a combination of our Resorts to our Epic Pass, which allows pass holders unlimited and unrestricted access to all of our Resorts. The Epic Day Pass, which we began offering for the 2019/2020 North American ski season, is a customizable one to seven day pass product valid at each of our resorts, purchased in advance of the season, for those skiers and riders who expect to ski a certain number of days during the season. For the upcoming 2020/2021 North American ski season, we introduced Epic Mountain Rewards, a program which gives pass product holders a discount of 20% off on-mountain food and beverage, lodging, group ski and ride school lessons, equipment rentals and more at the Company's North American owned and operated Resorts. Epic Mountain Rewards is available for everyone who purchases an Epic Pass, Epic Local Pass, Epic Day Pass, Epic Military Pass and most of our other pass products, regardless of whether guests plan to ski one day or every day of the season. Additionally, we introduced Epic Coverage for the 2020/2021 North American ski season, which is free for all pass holders, completely replacing the need for pass insurance, and providing expanded coverage over our historical pass insurance program. Epic Coverage provides refunds in the event of certain resort closures (e.g. for COVID-19), giving pass product holders a refund for any portion of the season that is lost due to qualifying circumstances. Additionally, Epic Coverage provides a refund for personal circumstances that were historically covered by our pass insurance program, such as eligible injuries, job losses and many other personal events, as well as in the event that the pass holder cannot reserve their preferred days. Refunds for resort closure events could vary based on the duration of the closure, certain elections made by the pass product holder and the number of days skied by the pass product holder. We will estimate the amount of expected refunds under the Epic Coverage program and will reduce the amount of pass product revenue recognized by that expected amount. The expected refunds will be calculated utilizing estimates and assumptions, including historical data and current information. If we believe it is probable that upon resolution of the contingencies for which we would provide refunds that a significant amount of revenue may be reversed, we will not recognize those amounts as revenue until such time as the contingencies have been resolved.

Our pass program provides a compelling value proposition to our guests, which in turn assists us in developing a loyal base of customers who commit to ski at our Resorts generally in advance of the ski season and typically ski more days each season at our Resorts than those guests who do not buy pass products. Additionally, we have entered into strategic long-term season pass alliance agreements with third-party mountain resorts including Telluride Ski Resort in Colorado, Sun Valley Resort in Idaho, Snowbasin Resort in Utah, Hakuba Valley and Rusutsu Resort in Japan, Resorts of the Canadian Rockies in Canada, Les 3 Vallées in France, 4 Vallées in Switzerland, Skirama Dolomiti in Italy and Ski Arlberg in Austria, which further increases the value proposition of our pass products. As such, our pass program drives strong customer loyalty, mitigates exposure to more weather sensitive guests, generates additional ancillary spending and provides cash flow in advance of winter season operations. In addition, our pass program attracts new guests to our Resorts. All of our pass products, including the Epic Pass and Epic Day Pass, are predominately sold prior to the start of the ski season. Pass product revenue, although primarily collected prior to the ski season, is recognized in the Consolidated Statements of Operations throughout the ski season primarily based on historical visitation (see Notes to Consolidated Financial Statements).

Lift revenue consists of pass product lift revenue ("pass revenue") and non-pass product lift revenue ("non-pass revenue"). Approximately 51%, 47% and 47% of total lift revenue was derived from pass revenue for Fiscal 2020 (including the impact of the deferral of pass revenue as a result of the Credit Offer), Fiscal 2019 and Fiscal 2018, respectively.

The cost structure of our mountain resort operations has a significant fixed component with variable expenses including, but not limited to, land use permit or lease fees, credit card fees, retail/rental cost of sales and labor, ski school labor and expenses associated with dining operations. As such, profit margins can fluctuate greatly based on the level of revenues associated with visitation.

Lodging Segment

Operations within the Lodging segment include (i) ownership/management of a group of luxury hotels through the RockResorts brand proximate to our Colorado and Utah mountain resorts; (ii) ownership/management of non-RockResorts branded hotels and condominiums proximate to our North American Resorts; (iii) National Park Service ("NPS") concessionaire properties including Grand Teton Lodge Company ("GTLC"); (iv) a Colorado resort ground transportation company; and (v) mountain resort golf courses.

The performance of our lodging properties (including managed condominium units and our Colorado resort ground transportation company) proximate to our mountain resorts is closely aligned with the performance of the Mountain segment and generally experiences similar seasonal trends, particularly with respect to visitation by Destination guests. Revenues from such properties represented approximately 73%, 70% and 68% of Lodging segment net revenue (excluding Lodging segment revenue associated with reimbursement of payroll costs) for Fiscal 2020, Fiscal 2019 and Fiscal 2018, respectively. Management primarily focuses on Lodging net revenue excluding payroll cost reimbursements and Lodging operating expense excluding reimbursed payroll costs (which are not measures of financial performance under GAAP) as the reimbursements are made based upon the costs incurred with no added margin; as such, the revenue and corresponding expense have no effect on our Lodging Reported EBITDA, which we use to evaluate Lodging segment performance. Revenue of the Lodging segment during our first and fourth fiscal quarters is generated primarily by the operations of our NPS concessionaire properties (as their operating season generally occurs from June to the end of September); mountain resort golf operations and seasonally lower volume from our other owned and managed properties and businesses. As discussed above, our North American lodging properties closed early in March for the remainder of the 2019/2020 ski season as a result of the COVID-19 pandemic. Our summer operations for the 2020 season were also limited or adjusted, including at GTLC with the closures of Jackson Lake Lodge and Jenny Lake Lodge, as well as not offering guided activities, in-restaurant dining and the temporary closure of many facilities, among others.

Real Estate Segment

The principal activities of our Real Estate segment include the sale of land parcels to third-party developers and planning for future real estate development projects, including zoning and acquisition of applicable permits. We continue undertaking preliminary planning and design work on future projects and are pursuing opportunities with third-party developers rather than undertaking our own significant vertical development projects. Additionally, real estate development projects by third-party developers most often result in the creation of certain resort assets that provide additional benefit to the Mountain segment. We believe that, due to our low carrying cost of real estate land investments, we are well situated to promote future projects by third-party developers while limiting our financial risk. Our revenue from the Real Estate segment and associated expense can fluctuate significantly based upon the timing of closings and the type of real estate being sold, causing volatility in the Real Estate segment's operating results from period to period.

Recent Trends, Risks and Uncertainties

We have identified the following significant factors (as well as uncertainties associated with such factors) that could impact our future financial performance:

- Given the escalating concerns surrounding the spread of COVID-19 and the potential impact that continuing to operate our resorts would have had on our resort communities, we suspended the operations at all of our North American Resorts and retail stores beginning on March 15, 2020 for the remainder of the 2019/2020 North American ski season. As a result of the COVID-19 pandemic and in response to guidance from the Centers for Disease Control and Prevention and other local and national health authorities, operations for the 2020 North American summer season were limited, adjusted or restricted. Additionally, although our Mount Hotham and Falls Creek ski areas opened for their 2020 winter season on July 6, 2020, we closed these two ski areas four days later due to a "stay at home" order put in place by the Victorian government as a result of a reemergence of COVID-19 in the region. These various closures and limitations on our operations had a significant negative impact on our results for Fiscal 2020, and we cannot predict the ultimate impact that the Resort Closures and other business disruptions as a result of the COVID-19 pandemic will continue to have on our results for the upcoming 2020/2021 North American ski season or our overall results for Fiscal 2021.
- The global outbreak of COVID-19 has led to travel restrictions and other adverse economic impacts including reduced consumer confidence, an increase in unemployment rates and volatility in global and local economies. Although we are uncertain as to the ultimate severity and duration of the COVID-19 pandemic, the related global travel restrictions and other adverse impacts, we have seen a significant negative change in performance and expect our future performance will also be negatively impacted. In addition, the North American economy may be impacted by economic challenges in North America or declining or slowing growth in economies outside of North America, accompanied by devaluation of currencies, rising inflation, trade tariffs and lower commodity prices. We cannot predict the ultimate impact that the global economic

uncertainty as a result of the COVID-19 pandemic will have on overall travel and leisure spending or more specifically, on our guest visitation, guest spending or other related trends for the upcoming 2020/2021 North American ski season.

The timing and amount of snowfall can have an impact on Mountain and Lodging revenue, particularly with regard to skier visits and the duration and frequency of guest visitation. To help mitigate this impact, we sell a variety of pass products prior to the beginning of the ski season which results in a more stabilized stream of lift revenue. In early March 2020, we began our pass product sales program for the 2020/2021 North American ski season. In April 2020 and in connection with our announcement of the Credit Offer, we announced significant extensions to our traditional deadlines for pass product sales that normally would have occurred throughout the North American summer selling season. These extensions in our traditional deadlines and broader impacts from COVID-19 has had a significant negative impact on pass product sales through July 31, 2020 in comparison to the prior year comparable pass product sales. As previously discussed, as a result of the Resort Closures, we provided a Credit Offer to 2019/2020 pass product holders to apply toward the purchase of a 2020/2021 pass product. Additionally, looking ahead to the 2020/2021 North American ski season, we are optimistic that we will be operational for the ski season, but we also understand that many pass holders are nervous about the future given the current uncertainty, as our ability to open our Resorts may depend on local and/or state restrictions outside of our control. As a result, we introduced Epic Coverage for the 2020/2021 North American ski season, which is free for all pass holders and completely replaces the need to purchase pass insurance. Epic Coverage provides refunds in the event of certain resort closures (e.g., for COVID-19), giving pass product holders a refund for any portion of the season that is lost due to qualifying circumstances. Additionally, Epic Coverage provides a refund for qualifying personal circumstances that were historically covered by our pass insurance for eligible injuries, job losses and many other personal events, as well as in the event that the pass holder cannot reserve their preferred days. In addition to these changes, in order to give our pass product holders the time they need to make decisions regarding next season, we extended the deadline for pass holders to use their Credit Offer and receive spring benefits (including Buddy Tickets) until September 17, 2020, and we extended the period for pass holders to lock in their purchase with only \$49 down. We also announced that we would be implementing a reservation system for our 34 North American Resorts for the 2020/2021 North American ski season, which will only be available for pass holders during the early season (paid lift tickets will not be sold until December 8, 2020).

Season pass sales through September 18, 2020 for the upcoming 2020/2021 North American ski season increased approximately 18% in units and decreased approximately 4% in sales dollars as compared to the period in the prior year through September 20, 2019, with sales dollars for this year reduced by the value of the redeemed credits provided to 2019/2020 North American pass holders. Without deducting for the value of the redeemed credits, sales dollars increased approximately 24% compared to the prior year. Pass sales results are adjusted to eliminate the impact of foreign currency by applying an exchange rate of \$0.76 between the Canadian dollar and U.S. dollar in both periods for Whistler Blackcomb pass sales. We cannot predict if this trend will continue for the entire duration of the fall 2020 North American pass sales campaign, nor can we predict the overall impact that the Credit Offer, Epic Coverage, extended spring benefits and the extended \$49 down deadline will have on pass product sales or lift revenue for the upcoming 2020/2021 North American ski season.

On March 27, 2020, in response to the outbreak of the COVID-19 pandemic, the U.S. government enacted legislation commonly referred to as the Coronavirus Aid, Relief, and Economic Security Act (the "CARES Act"). The CARES Act includes various amendments to the U.S. tax code that impacted the Company's accounting and reporting for income taxes during Fiscal 2020 and is expected to continue to impact the Company's accounting and reporting for income taxes in the future, including the following: (i) allowing a carryback of the entire amount of eligible Federal net operating losses ("NOLs") generated in calendar years 2018, 2019 and 2020 for up to five years prior to when such losses were incurred, representing a change from previous rules under the Tax Cuts & Jobs Act of 2017 (the "TCJA"), in which NOLs could not be carried back to prior years and utilization was limited to 80% of taxable income in future years; (ii) treatment of certain qualified improvement property ("QIP") as 15-year property and allowing such QIP placed in service after December 31, 2017 to be eligible for bonus depreciation, which the Company expects will incrementally add to its pre-existing NOLs; and (iii) increases in the allowable business interest deduction from 30% of adjusted taxable income to 50% of adjusted taxable income for calendar years 2019 and 2020. The CARES Act also provides for refundable employee retention tax credits and defers the requirement to remit the employer-paid portion of social security payroll taxes. As a result, we recorded a benefit of approximately \$9.6 million during Fiscal 2020, which primarily offset Mountain and Lodging operating expense, as a result of wages paid to employees who were not providing services. We are still in the process of fully evaluating the potential benefits that the amendments discussed above will have on our financial statements. We also recognized a credit of approximately \$8.5 million during Fiscal 2020 as a result of the recent Canada Emergency Wage Subsidy and Australian JobKeeper legislation for our Canadian and Australian employees, which primarily offset Mountain and Lodging operating expense.

• As of July 31, 2020, we had \$391.0 million of cash and cash equivalents as well as \$418.8 million available under the revolver component of our Eighth Amended and Restated Credit Agreement, dated as of August 15, 2018 and as amended most recently on April 28, 2020 (the "Vail Holdings Credit Agreement"), which represents the total commitment of \$500.0 million less certain letters of credit outstanding of \$81.2 million. Additionally, we have a credit facility which supports the liquidity needs of Whistler Blackcomb (the "Whistler Credit Agreement"). As of July 31, 2020, we had C\$221.1 million (\$165.1 million) available under the revolver component of the Whistler Credit Agreement (which represents the total commitment of C\$300.0 million (\$224.0 million) less outstanding borrowings of C\$78.0 million (\$58.2 million) and a letter of credit outstanding of C\$0.9 million (\$0.7 million)).

On April 28, 2020, we entered into the Third Amendment to our Vail Holdings Credit Agreement (the "Third Amendment"). Pursuant to the Third Amendment, the Company is exempt from complying with the Vail Holdings Credit Agreement's maximum leverage ratio and minimum interest coverage ratio financial maintenance covenants for each of the fiscal quarters ended July 31, 2020 through January 31, 2022 (unless we make a one-time irrevocable election to terminate such exemption prior to such date) (such period, the "Financial Covenants Temporary Waiver Period"), after which we will be required to comply with such covenants starting with the fiscal quarter ending April 30, 2022 (or such earlier fiscal quarter as elected by us). During the Financial Covenants Temporary Waiver Period, we are subject to other restrictions which will limit our ability to make future acquisitions, investments, distributions to stockholders, share repurchases or incur additional debt. See Liquidity and Capital Resources for additional information. Additionally, on May 4, 2020, we completed an offering of \$600.0 million in aggregate principal amount of 6.25% Senior Notes due 2025 (the "Notes") in a private placement conducted pursuant to Rule 144A and Regulation S under the Securities Act of 1933, as amended, a portion of which was utilized to pay down the outstanding balance of the revolver component of our Vail Holdings Credit Agreement in its entirety (which will continue to be available to the Company to borrow including throughout the Financial Covenants Temporary Waiver Period). The Notes are guaranteed on a senior subordinated basis by certain of the Company's domestic subsidiaries.

We believe that our existing cash and cash equivalents, availability under our credit agreements and the expected positive cash flow from operating activities of our Mountain and Lodging segments less resort capital expenditures will continue to provide us with sufficient liquidity to fund our operations through at least the 2021/2022 ski season, even in the event of extended resort shutdowns.

On September 24, 2019, through a wholly-owned subsidiary, we acquired 100% of the outstanding stock of Peak Resorts, Inc. ("Peak Resorts") at a purchase price of \$11.00 per share or approximately \$264.5 million. In addition, contemporaneous with the closing the transaction, Peak Resorts was required to pay approximately \$70.2 million of certain outstanding debt instruments and lease obligations in order to complete the transaction. Accordingly, the total purchase price, including the repayment of certain outstanding debt instruments and lease obligations, was approximately \$334.7 million, for which we borrowed approximately \$335.6 million under the Vail Holdings Credit Agreement to fund the acquisition. The newly acquired resorts include: Mount Snow in Vermont; Hunter Mountain in New York; Attitash Mountain Resort, Wildcat Mountain and Crotched Mountain in New Hampshire; Liberty Mountain Resort, Roundtop Mountain Resort, Whitetail Resort, Jack Frost and Big Boulder in Pennsylvania; Alpine Valley, Boston Mills, Brandywine and Mad River Mountain in Ohio; Hidden Valley and Snow Creek in Missouri; and Paoli Peaks in Indiana. The acquisition included the mountain operations of the resorts, including base area skier services (food and beverage, retail and rental, lift ticket offices and ski and snowboard school facilities), as well as lodging operations at certain resorts. We expect that the acquisition of Peak Resorts will positively contribute to our annual results of operations; however we cannot predict the ultimate impact the new resorts will have on our future results of operations.

Results of Operations

Summary

Shown below is a summary of operating results for Fiscal 2020, Fiscal 2019 and Fiscal 2018 (in thousands):

	Year Ended July 31,						
		2020	2019	2018			
Net income attributable to Vail Resorts, Inc.	\$	98,833 \$	301,163 \$	379,898			
Income before (provision) benefit from income taxes	\$	116,433 \$	398,965 \$	340,092			
Mountain Reported EBITDA	\$	500,080 \$	678,594 \$	591,605			
Lodging Reported EBITDA		3,269	28,100	25,006			
Resort Reported EBITDA	\$	503,349 \$	706,694 \$	616,611			
Real Estate Reported EBITDA	\$	(4,128) \$	(4,317) \$	957			

A discussion of segment results, including reconciliations of net income attributable to Vail Resorts, Inc. to Total Reported EBITDA, and other items can be found below. The consolidated results of operations, including any consolidated financial metrics pertaining thereto, include the operations of Peak Resorts (acquired September 24, 2019), Falls Creek and Hotham (acquired April 4, 2019), Triple Peaks (acquired September 27, 2018) and Stevens Pass (acquired August 15, 2018), prospectively from their respective dates of acquisition.

The COVID-19 pandemic and the Resort Closures both had a significant adverse impact to our results of operations for Fiscal 2020, as further described below in our segment results of operations.

The sections titled "Fiscal 2020 compared to Fiscal 2019" and "Fiscal 2019 compared to Fiscal 2018" in each of the Mountain and Lodging segment discussions below provide comparisons of financial and operating performance for Fiscal 2020 to Fiscal 2019 and Fiscal 2019 to Fiscal 2018, respectively, unless otherwise noted.

Mountain Segment

Mountain segment operating results for Fiscal 2020, Fiscal 2019 and Fiscal 2018 are presented by category as follows (in thousands, except ETP):

		X 7	. ,	5 1 1 I 1 <i>1</i>	Percentage Increase/(Decrease)			
	_	2020	ear 1	Ended July 3 2019	51,	2018	2020/2019	2019/2018
Mountain net revenue:		2020		2019		2010	2020/2019	2019/2018
		212 221					(11.5)0/	1= 10/
Lift	\$	913,091	\$	1,033,234	\$	880,293	(11.6)%	17.4 %
Ski school		189,131		215,060		189,910	(12.1)%	13.2 %
Dining		160,763		181,837		161,402	(11.6)%	12.7 %
Retail/rental		270,299		320,267		296,466	(15.6)%	8.0 %
Other		177,159		205,803		194,851	(13.9)%	5.6 %
Total Mountain net revenue		1,710,443		1,956,201		1,722,922	(12.6)%	13.5 %
Mountain operating expense:								
Labor and labor-related benefits		473,365		507,811		443,891	(6.8)%	14.4 %
Retail cost of sales		96,497		121,442		111,198	(20.5)%	9.2 %
Resort related fees		75,044		96,240		87,111	(22.0)%	10.5 %
General and administrative		239,412		233,159		214,090	2.7 %	8.9 %
Other		327,735		320,915		276,550	2.1 %	16.0 %
Total Mountain operating expense		1,212,053		1,279,567		1,132,840	(5.3)%	13.0 %
Mountain equity investment income, net		1,690		1,960		1,523	(13.8)%	28.7 %
Mountain Reported EBITDA	\$	500,080	\$	678,594	\$	591,605	(26.3)%	14.7 %
Total skier visits		13,483		14,998		12,345	(10.1)%	21.5 %
ETP	\$	67.72	\$	68.89	\$	71.31	(1.7)%	(3.4)%

Mountain Reported EBITDA includes \$17.4 million, \$16.5 million and \$15.7 million of stock-based compensation expense for Fiscal 2020, Fiscal 2019 and Fiscal 2018, respectively.

Fiscal 2020 compared to Fiscal 2019

Mountain Reported EBITDA decreased \$178.5 million, or 26.3%, primarily due to the impact of the delayed recognition of \$120.9 million of pass product revenue during Fiscal 2020 as a result of the Credit Offer to 2019/2020 North American pass product holders from the Resort Closures and the overall impacts of the COVID-19 pandemic, which resulted in significantly reduced visitation and operations at our Resorts and retail stores for the 2019/2020 North American ski season, the 2020 Australian ski season and our 2020 North American summer operations. These decreases were partially offset by the incremental operations of Peak Resorts, Falls Creek and Hotham. Mountain segment results include \$13.6 million and \$16.4 million of acquisition and integration related expenses for Fiscal 2020 and Fiscal 2019, respectively, which are recorded within Mountain other operating expense.

Lift revenue decreased \$120.1 million, or 11.6%, primarily due to a 3.4% decrease in pass product revenue and an 18.8% decrease in non-pass revenue. Pass product revenue decreased primarily as a result of the deferral of approximately \$120.9 million of pass product revenue associated with the Credit Offer to 2019/2020 North American pass product holders, which would have been recognized during Fiscal 2020 and which is now expected to be recognized primarily in the second and third quarters of Fiscal 2021, partially offset by a combination of an increase in pricing and units sold and increased pass sales to Destination guests, as well as the introduction of the Epic Day Pass. Non-pass revenue decreased primarily due to significantly reduced skier visitation as a result of the Resort Closures, partially offset by an increase in non-pass ETP (excluding Peak Resorts, Falls Creek and Hotham) of 6.2% and incremental revenue from Peak Resorts, Falls Creek and Hotham of approximately \$61.4 million. Total non-pass ETP, including the impact of Peak Resorts, Falls Creek and Hotham decreased 7.3%.

Ski school revenue, dining revenue and retail/rental revenue in Fiscal 2020 all decreased compared to Fiscal 2019 due to the Resort Closures. These decreases were partially offset by incremental revenue from our acquisitions of Peak Resorts, Falls Creek and Hotham of \$18.0 million of ski school revenue, \$23.8 million of dining revenue and \$26.8 million of retail/rental revenue.

Other revenue mainly consists of summer visitation and mountain activities revenue, employee housing revenue, guest services revenue, commercial leasing revenue, marketing and internet advertising revenue, private club revenue (which includes both club dues and amortization of initiation fees), municipal services revenue and other recreation activity revenue. Other revenue is also comprised of Australian ski area lodging and transportation revenue. For Fiscal 2020, other revenue decreased as a result of the Resort Closures, partially offset by incremental revenue from Peak Resorts of approximately \$12.6 million.

Resort Closures and the associated actions taken by the Company to reduce costs resulted in a decrease in our operating expense of \$67.5 million, or 5.3%, which includes incremental operating expenses from Peak Resorts, Falls Creek and Hotham of approximately \$121.4 million, as well as \$13.6 million and \$16.4 million of acquisition and integration related expenses for Fiscal 2020 and Fiscal 2019, respectively.

Labor and labor-related benefits decreased 6.8%, which primarily resulted from cost actions associated with the Resort Closures, including decreased staffing, employee furloughs, salary reductions and reduced variable compensation accruals, as well as tax credits of approximately \$12.0 million associated with recent COVID-19 related legislation passed in the U.S., Canada and Australia, partially offset by incremental expenses from Peak Resorts, Falls Creek and Hotham of approximately \$50.7 million. Retail cost of sales decreased 20.5% compared to a decrease in retail sales of 20.1%. Resort related fees decreased 22.0% primarily due to decreases in revenue on which those fees are based, partially offset by incremental expenses from Peak Resorts of approximately \$4.3 million. General and administrative expense increased 2.7% primarily due to incremental expenses from Peak Resorts, Falls Creek and Hotham of approximately \$18.9 million, partially offset by a decrease in allocated corporate overhead costs, a decrease in variable compensation accruals primarily as a result of the Resort Closures and tax credits of approximately \$3.3 million associated with recent COVID-19 related legislation passed in the U.S., Canada and Australia. Other expense increased 2.1% primarily due to incremental operating expenses from Peak Resorts, Falls Creek and Hotham of approximately \$42.2 million, partially offset by decreases in variable operating expenses associated with the Resort Closures, as well as a decrease in acquisition and integration related expenses.

Mountain equity investment income, net primarily includes our share of income from the operations of a real estate brokerage joint venture.

Fiscal 2019 compared to Fiscal 2018

The results reflect an increase in Mountain Reported EBITDA of \$87.0 million, or 14.7%, primarily as a result of strong North American pass sales growth for the 2018/2019 North American ski season, strong growth in visitation and spending at our western U.S. resorts and the incremental operations of Stevens Pass, Triple Peaks and Falls Creek/Hotham (acquired in August 2018, September 2018 and April 2019, respectively). Although our Destination guest visitation was less than expected in the pre-holiday period, results from the key holiday weeks through the spring were largely in line with our original expectations, which, when combined with incremental skier visits from Stevens Pass, Triple Peaks and Falls Creek/Hotham, resulted in an increase in total skier visitation of 21.5%. Operating results from Whistler Blackcomb and Perisher, which are translated from Canadian dollars and Australian dollars, respectively, to U.S. dollars, were adversely affected by a decrease in the Canadian and Australian dollar exchange rates relative to the U.S. dollar as compared to prior year, resulting in a decline in Mountain Reported EBITDA of approximately \$8 million, which the Company calculated on a constant currency basis by applying current period foreign exchange rates to the prior period results. Additionally, Fiscal 2019 and Fiscal 2018 results include \$16.4 million and \$10.2 million of acquisition and integration related expenses, respectively.

Lift revenue increased \$152.9 million, or 17.4%, due to increases in both pass revenue and non-pass revenue, as well as incremental revenue from Triple Peaks, Stevens Pass, Falls Creek and Hotham. Pass revenue increased 16.8%, which was driven by a combination of an increase in pricing and units sold and was also favorably impacted by increased pass sales to Destination guests as well as military guests through the introduction of the Military Epic Pass. Non-pass revenue increased 17.9% primarily due to incremental non-pass skier visitation at Triple Peaks, Stevens Pass, Falls Creek and Hotham, and increased non-pass visitation at our western U.S. resorts, which benefited from improved conditions as compared to the prior year and an increase in total non-pass ETP of 4.9%. Total ETP decreased \$2.42, or 3.4%, primarily due to higher skier visitation by season pass holders, lower ETP from the acquired Triple Peaks, Stevens Pass, Falls Creek and Hotham resorts and the new Military Epic Pass, partially offset by price increases in both our lift ticket and pass products.

Ski school revenue increased \$25.2 million, or 13.2%, and dining revenue increased \$20.4 million, or 12.7%, primarily as a result of incremental revenue at Triple Peaks, Stevens Pass, Falls Creek and Hotham, which represented approximately \$13.4 million and \$12.9 million of the total increase for ski school revenue and dining revenue, respectively. The remaining increases were primarily due to higher skier visitation.

Retail/rental revenue increased \$23.8 million, or 8.0%, of which retail revenue increased \$13.6 million, or 6.7%, and rental revenue increased \$10.2 million, or 11.0%. The increase in both retail revenue and rental revenue was primarily attributable to higher sales volumes at stores proximate to our western U.S. resorts and other stores in Colorado, as well as incremental revenue from Triple Peaks, Stevens Pass, Falls Creek and Hotham of approximately \$13.1 million. These increases were partially offset by removing the low-margin golf product line from our Colorado city stores, store closures and a decrease in sales at Whistler Blackcomb.

Other revenue mainly consists of summer visitation and mountain activities revenue, employee housing revenue, guest services revenue, commercial leasing revenue, marketing and internet advertising revenue, private club revenue (which includes both club dues and amortization of initiation fees), municipal services revenue and other recreation activity revenue. Other revenue is also comprised of Australian ski area lodging and transportation revenue. For Fiscal 2019, other revenue increased \$11.0 million, or 5.6%, primarily attributable to incremental revenue from Triple Peaks, Stevens Pass, Falls Creek and Hotham of \$6.0 million, as well as increases in marketing revenue and mountain activities and services revenue.

Operating expense increased \$146.7 million, or 13.0%, which was primarily attributable to the inclusion of Triple Peaks, Stevens Pass, Falls Creek and Hotham, whose operating expenses were recorded prospectively from their respective dates of acquisition. Additionally, operating expense includes \$16.4 million and \$10.2 million of acquisition and integration related expenses for Fiscal 2019 and Fiscal 2018, respectively.

Labor and labor-related benefits increased 14.4% primarily due to incremental labor expenses from Triple Peaks, Stevens Pass, Falls Creek and Hotham of \$41.0 million and increased staffing levels at our western U.S. resorts as compared to the prior year due to historic low snowfall during the prior year period, as well as wage increases associated with our minimum wage initiatives, which were in excess of our historical minimum wage increases, and higher variable compensation accruals. Retail cost of sales increased 9.2% compared to an increase in retail sales of 6.7%. Resort related fees increased 10.5% primarily due to incremental expenses from Triple Peaks and Stevens Pass of \$5.3 million as well as increases in revenue on which those fees are based. General and administrative expense increased 8.9% primarily due to incremental expenses from Triple Peaks, Stevens Pass, Falls Creek and Hotham of \$12.4 million, an increase in variable compensation accruals and an increase in allocated corporate overhead costs primarily associated with marketing and information technology. Other expense increased 16.0% primarily due to incremental expenses from Triple Peaks, Stevens Pass, Falls Creek and Hotham of \$26.6 million, as well as increases in season pass alliance expense, acquisition and integration related expenses, employee housing expense, fuel expense and rent expense.

Mountain equity investment income, net primarily includes our share of income from the operations of a real estate brokerage joint venture.

Lodging Segment

Lodging segment operating results for Fiscal 2020, Fiscal 2019 and Fiscal 2018 are presented by category as follows (in thousands, except ADR and RevPAR):

	Y	ear]	Ended July 3		Percen Increase/(I	8	
	2020	-	2019		2018	2020/2019	2019/2018
Lodging net revenue:	,		,				
Owned hotel rooms	\$ 44,992	\$	64,826	\$	65,252	(30.6)%	(0.7)%
Managed condominium rooms	76,480		86,236		70,198	(11.3)%	22.8 %
Dining	38,252		53,730		48,554	(28.8)%	10.7 %
Transportation	15,796		21,275		21,111	(25.8)%	0.8 %
Golf	17,412		19,648		18,110	(11.4)%	8.5 %
Other	44,933		54,617		47,577	(17.7)%	14.8 %
	237,865		300,332		270,802	(20.8)%	10.9 %
Payroll cost reimbursements	10,549		14,330		13,841	(26.4)%	3.5 %
Total Lodging net revenue	248,414		314,662		284,643	(21.1)%	10.5 %
Lodging operating expense:							
Labor and labor-related benefits	114,279		135,940		121,733	(15.9)%	11.7 %
General and administrative	39,283		41,256		37,716	(4.8)%	9.4 %
Other	81,034		95,036		86,347	(14.7)%	10.1 %
	234,596		272,232		245,796	(13.8)%	10.8 %
Reimbursed payroll costs	10,549		14,330		13,841	(26.4)%	3.5 %
Total Lodging operating expense	245,145		286,562		259,637	(14.5)%	10.4 %
Lodging Reported EBITDA	\$ 3,269	\$	28,100	\$	25,006	(88.4)%	12.4 %
Owned hotel statistics (1)							
ADR	\$ 266.43	\$	256.50	\$	250.50	3.9 %	2.4 %
RevPar	\$ 122.34	\$	175.45	\$	173.34	(30.3)%	1.2 %
Managed condominium statistics (1)						,	
ADR	\$ 328.98	\$	324.34	\$	336.29	1.4 %	(3.6)%
RevPar	\$ 83.10	\$	107.67	\$	116.26	(22.8)%	(7.4)%
Owned hotel and managed condominium statistics (combined) (1)							
ADR	\$ 310.76	\$	300.47	\$	300.90	3.4 %	(0.1)%
RevPar	\$ 90.37	\$	121.81	\$	131.08	(25.8)%	(7.1)%

⁽¹⁾ RevPAR for Fiscal 2020 declined from the prior comparative period primarily due to the Resort Closures. Owned hotel and managed condominium statistics (combined) for Fiscal 2019 declined from the prior comparative period primarily due to the inclusion of properties acquired through the Triple Peaks acquisition, prospectively from the date of acquisition, as well as a new property management contract for units proximate to our Tahoe resorts.

Lodging Reported EBITDA includes \$3.4 million, \$3.2 million and \$3.2 million of stock-based compensation expense for Fiscal 2020, Fiscal 2019 and Fiscal 2018, respectively.

Fiscal 2020 compared to Fiscal 2019

Lodging Reported EBITDA for Fiscal 2020 decreased \$24.8 million, or 88.4%, primarily due to the impacts of the COVID-19 pandemic and the associated Resort Closures.

Primarily as a result of the Resort Closures, revenue from owned hotel rooms, managed condominium rooms, dining, transportation, golf and other revenue each decreased. The decreases resulting from the Resort Closures were partially offset by \$13.7 million of incremental revenue from Peak Resorts and Triple Peaks.

Operating expense (excluding reimbursed payroll costs) decreased 13.8%. Labor and labor related benefits decreased 15.9% primarily due to cost actions associated with the Resort Closures, including decreased staffing, employee furloughs, salary reductions and reduced variable compensation accruals, as well as tax credits of approximately \$2.2 million associated with recent COVID-19 related legislation passed in the U.S., Canada and Australia, partially offset by \$6.4 million of incremental expenses from Peak Resorts and Triple Peaks. General and administrative expense decreased 4.8% due to lower allocated corporate overhead costs primarily associated with a reduction in variable compensation accruals, as well as tax credits of approximately \$0.5 million associated with recent COVID-19 related legislation passed in the U.S., Canada and Australia. Other expenses decreased 14.7% primarily related to lower variable expenses associated with the impact of the Resort Closures, partially offset by \$4.7 million of incremental expenses from Peak Resorts and Triple Peaks.

Revenue from payroll cost reimbursement and the corresponding reimbursed payroll costs relate to payroll costs at managed hotel properties where we are the employer and all payroll costs are reimbursed by the owners of the properties under contractual arrangements. Since the reimbursements are made based upon the costs incurred with no added margin, the revenue and corresponding expense have no effect on our Lodging Reported EBITDA.

Fiscal 2019 compared to Fiscal 2018

Lodging Reported EBITDA for Fiscal 2019 increased \$3.1 million, or 12.4%, primarily due to the incremental operations of Triple Peaks.

Revenue from managed condominium rooms increased \$16.1 million, or 22.8%, primarily due to incremental revenue from Okemo and Crested Butte of \$11.7 million, as well as revenue from incremental managed Tahoe lodging properties that we did not manage in the prior year. Dining revenue increased \$5.2 million, or 10.7%, primarily due to incremental revenue from our Okemo and Crested Butte lodging properties of \$4.3 million and an increase in dining revenue at our Park City lodging properties. Golf revenue increased \$1.5 million, or 8.5%, primarily due to incremental revenue from our golf courses at Okemo of \$0.8 million, as well as higher revenue at our golf courses in Beaver Creek and at GTLC. Other revenue increased \$7.0 million, or 14.8%, primarily due to an increase in allocated corporate revenue, incremental revenue from our lodging properties at Okemo and Crested Butte of \$2.4 million, a business interruption insurance recovery related to a closed event facility in Breckenridge and increases in ancillary revenue.

Operating expense (excluding reimbursed payroll costs) increased 10.8%. Labor and labor-related benefits increased 11.7%, primarily due to incremental labor expenses from Okemo, Crested Butte and the incremental managed Tahoe lodging properties that we did not manage in the prior year of \$11.3 million, as well as wage increases associated with our minimum wage initiatives, which were in excess of our historical minimum wage increases. General and administrative expense increased 9.4% due to higher corporate overhead costs. Other expense increased 10.1% primarily due to incremental expenses from Okemo and Crested Butte of \$6.0 million, as well as an increase in variable operating expenses associated with increases in revenue.

Revenue from payroll cost reimbursement and the corresponding reimbursed payroll costs relate to payroll costs at managed hotel properties where we are the employer and all payroll costs are reimbursed by the owners of the properties under contractual arrangements. Since the reimbursements are made based upon the costs incurred with no added margin, the revenue and corresponding expense have no effect on our Lodging Reported EBITDA.

Real Estate Segment

Our Real Estate net revenue is primarily determined by the timing of closings and the mix of real estate sold in any given period. Different types of projects have different revenue and profit margins; therefore, as the real estate inventory mix changes, it can greatly impact Real Estate segment net revenue, operating expense, gain on sale of real property and Real Estate Reported EBITDA.

Real Estate segment operating results for Fiscal 2020, Fiscal 2019 and Fiscal 2018 are presented by category as follows (in thousands):

	Yes	ar I	Ended July 3	Percentage Increase/(Decrease)		
	2020		2019	2018	2020/2019	2019/2018
Total Real Estate net revenue	\$ 4,847	\$	712	\$ 3,988	580.8 %	(82.1)%
Real Estate operating expense:						
Cost of sales (including sales commissions)	3,932		13	3,927	30,146.2 %	(99.7)%
Other, net	5,250		5,596	(381)	(6.2)%	1,568.8 %
Total Real Estate operating expense	9,182		5,609	3,546	63.7 %	58.2 %
Gain on sale of real property	207		580	515	(64.3)%	12.6 %
Real Estate Reported EBITDA	\$ (4,128)	\$	(4,317)	\$ 957	4.4 %	(551.1)%

Fiscal 2020

During Fiscal 2020, we closed on the sale of a development land parcel for \$4.1 million which was recorded within Real Estate net revenue, with a corresponding cost of sale (including sales commission) of \$3.9 million.

Other, net operating expense of \$5.3 million was primarily comprised of general and administrative costs, such as labor and labor-related benefits, professional services and allocated corporate overhead costs.

Fiscal 2019

We closed on two land sales during the third quarter of Fiscal 2019 with third party developers at Keystone (One River Run site) and Breckenridge (East Peak 8 site) for proceeds of approximately \$16.0 million, including \$4.8 million associated with the sale of density for the Breckenridge property. The land parcel sales were accounted for as financing arrangements as a result of the Company's continuing involvement with the underlying assets that were sold, including but not limited to, the obligation to repurchase finished commercial space from the development projects upon completion. As a result, the estimated gain of \$3.6 million associated with the East Peak 8 site and the estimated loss of \$3.2 million associated with the One River Run site will be deferred until the Company no longer maintains continuing involvement. Additionally, the Company's future obligation to repurchase finished commercial space in the two completed projects, as well as other related capital spending, will result in total estimated capital expenditures of up to approximately \$9.5 million in future fiscal years.

Other, net operating expense of \$5.6 million was primarily comprised of general and administrative costs, such as labor and labor-related benefits, professional services and allocated corporate overhead costs. Real Estate Reported EBITDA also included a gain on sale of real property of \$0.6 million for the sale of land parcels.

Fiscal 2018

During Fiscal 2018, we closed on the sales of development land parcels for \$3.5 million which were recorded within Real Estate net revenue, with a corresponding cost of sale (including sales commissions) of \$3.9 million.

Other, net operating expense included the recognition of a \$5.5 million benefit (non-cash in the period) related to a legal settlement in Fiscal 2015 for which cash proceeds were received and established as a liability for estimated future remediation costs of a construction development. All known items were remediated in Fiscal 2018 and, based on continued monitoring, the Company concluded that the need for further remediation is remote. Additionally, other, net operating expense included general and administrative costs, such as labor and labor-related benefits, professional services and allocated corporate overhead costs. Real Estate Reported EBITDA also included a gain on sale of real property of \$0.5 million for the sale of a land parcel.

Other Items

In addition to segment operating results, the following items contributed to our overall financial position and results of operations (in thousands).

		Yes	ar	Ended July		Percentage Increase/ (Decrease)		
		2020		2019		2018	2020/2019	2019/2018
Depreciation and amortization	\$ ((249,572)	\$	(218,117)	\$	(204,462)	14.4 %	6.7 %
Asset impairments	\$	(28,372)	\$	_	\$		nm	nm
Change in fair value of contingent consideration	\$	2,964	\$	(5,367)	\$	1,854	155.2 %	(389.5)%
Interest expense, net	\$ ((106,721)	\$	(79,496)	\$	(63,226)	34.2 %	25.7 %
Foreign currency loss on intercompany loans	\$	(3,230)	\$	(2,854)	\$	(8,966)	13.2 %	(68.2)%
(Provision) benefit from income taxes	\$	(7,378)	\$	(75,472)	\$	61,138	(90.2)%	223.4 %
Effective tax rate (provision) benefit		(6.3)%		(18.9)%		18.0%	(12.6 pts)	36.9 pts

Depreciation and amortization. Depreciation and amortization expense for Fiscal 2020 and Fiscal 2019 increased over the applicable prior fiscal year primarily due to assets acquired in the Peak Resorts acquisition (acquired in Fiscal 2020), as well as due to assets acquired in the Falls Creek, Hotham, Triple Peaks and Stevens Pass acquisitions (each acquired in Fiscal 2019) and discretionary capital projects completed at our resorts in each fiscal year.

Asset impairments. We recorded an asset impairment of approximately \$28.4 million during Fiscal 2020 as a result of the effects of the COVID-19 pandemic on our Colorado resort ground transportation company, with corresponding reductions to goodwill, net of \$25.7 million and intangible assets, net and property, plant and equipment, net of \$2.7 million. See Notes to the Consolidated Financial Statements for additional information.

Change in fair value of contingent consideration. We recorded a gain of \$3.0 million during Fiscal 2020 primarily related to the estimated Contingent Consideration payments for Fiscal 2020 and Fiscal 2021. We recorded a loss of \$5.4 million during Fiscal 2019 primarily related to the estimated Contingent Consideration payment for Fiscal 2019. We recorded a gain of \$1.9 million during Fiscal 2018 primarily related to a decrease in the estimated Contingent Consideration payment for Fiscal 2018. The estimated fair value of contingent consideration is based on assumptions for EBITDA of Park City in future periods, as calculated under the lease on which participating payments are determined, and was \$17.8 million and \$27.2 million as of July 31, 2020 and 2019, respectively.

Interest expense, net. Interest expense, net for Fiscal 2020 increased compared to Fiscal 2019 primarily due to debt obligations assumed in the Peak Resorts acquisition; borrowings under our 6.25% unsecured bond offering which was completed on May 4, 2020; incremental term loan borrowings under the Vail Holdings Credit Agreement of \$335.6 million, which were used to fund the Peak Resorts acquisition in September 2019; and incremental borrowings under the revolver components of our Vail Holdings Credit Agreement and Whistler Credit Agreement, which were almost entirely drawn on during Fiscal 2020 as a precautionary measure in order to increase our cash position and financial flexibility in light of the financial market conditions resulting from the COVID-19 pandemic and were subsequently paid down, partially offset by a decrease in variable interest rates. Interest expense, net for Fiscal 2019 increased compared to Fiscal 2018 primarily due to interest expense associated with incremental term loan borrowings under the Vail Holdings Credit Agreement of \$265.6 million during Fiscal 2019, which were used to fund the Stevens Pass and Triple Peaks acquisitions in August 2018 and September 2018, respectively, as well as an increase in variable interest rates.

Foreign currency loss on intercompany loans. Foreign currency loss on intercompany loans for Fiscal 2020 increased compared to Fiscal 2019 and decreased for Fiscal 2019 as compared to Fiscal 2018 as a result of the Canadian dollar fluctuating relative to the U.S. dollar, and was associated with an intercompany loan from Vail Holdings, Inc. to Whistler Blackcomb in the original amount of \$210.0 million that was funded, effective as of November 1, 2016, in connection with the acquisition of Whistler Blackcomb. This intercompany loan, which had an outstanding balance of approximately \$137.1 million as of July 31, 2020, requires foreign currency remeasurement to Canadian dollars, the functional currency for Whistler Blackcomb. As a result, foreign currency fluctuations associated with the loan are recorded within our results of operations.

(Provision) benefit from income taxes. Our effective tax rate was a (provision) benefit of (6.3%), (18.9%) and 18.0% in Fiscal 2020, Fiscal 2019 and Fiscal 2018, respectively. Our tax (provision) benefit and effective tax rate are driven primarily by (i) anticipated pre-tax book income for the full fiscal year, adjusted for items that are deductible/non-deductible for tax purposes only

(i.e., permanent items); (ii) excess tax benefits from employee share awards and enacted tax legislation, which are both recorded as discrete items; (iii) taxable income generated by state and foreign jurisdictions that varies from the consolidated pre-tax book income, (iv) the amount of net income attributable to noncontrolling interests and (v) discrete items. The decrease in the effective tax rate provision during Fiscal 2020 compared to Fiscal 2019 was primarily due to lower full year pre-tax net income, as well as a one-time, provisional \$3.8 million benefit related to NOL carryback provision of the CARES Act, partially offset by a decrease in excess tax benefits from employee share awards that were exercised (stock appreciation rights) and that vested (restricted stock awards), which are recorded within (provision) benefit from income taxes on the Company's Consolidated Statements of Operations. The increase in the effective tax rate provision during Fiscal 2019 compared to Fiscal 2018 was primarily due to a one-time, net tax benefit of \$61.0 million recorded during Fiscal 2018 as a result of U.S. federal tax reform, which became effective on January 1, 2018, as well as a reduction in excess tax benefits from employee share awards that were exercised (stock appreciation awards) and that vested (restricted stock awards), which are recorded within (provision) benefit from income taxes on the Company's Consolidated Statements of Operations. Excess tax benefits totaled \$7.9 million, \$12.9 million and \$71.1 million for Fiscal 2020, Fiscal 2019 and Fiscal 2018, respectively.

On December 22, 2017, the U.S. government enacted comprehensive tax legislation commonly referred to as the Tax Act. The Tax Act transitioned the U.S. tax system to a new territorial system and lowered the statutory federal corporate income tax rate from 35% to 21%. The reduction of the statutory federal corporate tax rate to 21% became effective on January 1, 2018. As a result of the Tax Act, we recorded a one-time, net tax benefit of \$61.0 million on our Consolidated Statement of Operations during Fiscal 2018. Due to the reduction in the federal corporate tax rate, we remeasured our U.S. net deferred tax liabilities as of the effective date of the Tax Act using the reduced statutory federal corporate income tax rate. The U.S. net deferred tax liabilities remeasurement resulted in a one-time tax benefit of \$67.0 million, which was recognized as a discrete item and was recorded within (provision) benefit from income taxes on our Consolidated Statement of Operations during Fiscal 2018. Also, in transitioning to the new territorial tax system, the Tax Act requires us to include certain foreign earnings of non-U.S. subsidiaries in our taxable income. Such foreign earnings were subject to a one-time transition tax at the time of enactment of the Tax Act, which was \$6.0 million and was recorded during Fiscal 2018.

Reconciliation of Segment Earnings

The following table reconciles net income attributable to Vail Resorts, Inc. to Total Reported EBITDA for Fiscal 2020, Fiscal 2019 and Fiscal 2018 (in thousands):

	Year Ended July 31,							
		2020		2019		2018		
Net income attributable to Vail Resorts, Inc.	\$	98,833	\$	301,163	\$	379,898		
Net income attributable to noncontrolling interests		10,222		22,330		21,332		
Net income		109,055		323,493		401,230		
Provision (benefit) from income taxes		7,378		75,472		(61,138)		
Income before provision (benefit) from income taxes		116,433		398,965		340,092		
Depreciation and amortization		249,572		218,117		204,462		
Asset impairments		28,372		_				
(Gain) loss on disposal of fixed assets and other, net		(838)		664		4,620		
Change in fair value of contingent consideration		(2,964)		5,367		(1,854)		
Investment income and other, net		(1,305)		(3,086)		(1,944)		
Foreign currency loss on intercompany loans		3,230		2,854		8,966		
Interest expense, net		106,721		79,496		63,226		
Total Reported EBITDA	\$	499,221	\$	702,377	\$	617,568		
		, and the second						
Mountain Reported EBITDA	\$	500,080	\$	678,594	\$	591,605		
Lodging Reported EBITDA		3,269		28,100		25,006		
Resort Reported EBITDA		503,349		706,694		616,611		
Real Estate Reported EBITDA		(4,128)		(4,317)		957		
Total Reported EBITDA	\$	499,221	\$	702,377	\$	617,568		

The following table reconciles long-term debt, net to Net Debt (defined as long-term debt, net plus long-term debt due within one year less cash and cash equivalents) (in thousands):

	July 31 ,					
	2020					
Long-term debt, net	\$ 2,387,122	\$	1,527,744			
Long-term debt due within one year	63,677		48,516			
Total debt	2,450,799		1,576,260			
Less: cash and cash equivalents	390,980		108,850			
Net Debt	\$ 2,059,819	\$	1,467,410			

Liquidity and Capital Resources

Changes in significant sources and uses of cash for Fiscal 2020, Fiscal 2019 and Fiscal 2018 are presented by categories as follows (in thousands):

	Year Ended July 31,						
	 2020	2019	2018				
Net cash provided by operating activities	\$ 394,950 \$	634,231 \$	548,486				
Net cash used in investing activities	\$ (492,739) \$	(596,034) \$	(134,579)				
Net cash provided by (used in) financing activities	\$ 376,233 \$	(99,558) \$	(350,715)				

Historically, we have lower cash available at the end of each first and fourth fiscal quarter-end as compared to our second and third fiscal quarter-ends, primarily due to the seasonality of our Mountain segment operations, although our available cash balance as of July 31, 2020 is higher than our historical July 31 balance as a result of proceeds reflected in the net cash provided by financing activities for fiscal 2020 from the Notes offering, as discussed further below.

Fiscal 2020 compared to Fiscal 2019

We generated \$395.0 million of cash from operating activities during Fiscal 2020, a decrease of \$239.3 million when compared to \$634.2 million of cash generated during Fiscal 2019. The decrease in operating cash flows was primarily a result of decreased Mountain and Lodging segment operating results in Fiscal 2020, primarily due to the Resort Closures; a decrease in accounts payable and accrued liabilities due to declines associated with the Resort Closures (excluding accounts payable and accrued liabilities assumed through acquisitions) and an increase in cash interest payments of approximately \$17.5 million primarily associated with debt assumed in the Peak Resorts acquisition and incremental term loan and revolver borrowings under our Vail Holdings Credit Agreement. These decreases were partially offset by increased North American pass product sales and receivable collections for the 2019/2020 North American ski season as compared to the prior year and a decrease in estimated tax payments of \$23.1 million. Additionally we generated approximately \$4.4 million of proceeds from real estate development land parcel sales in Fiscal 2020 compared to \$0.1 million in proceeds from real estate development project closings that occurred in the prior year.

Cash used in investing activities for Fiscal 2020 decreased by \$103.3 million, primarily due to cash payments of \$327.6 million, net of cash acquired, related to the acquisition of Peak Resorts during Fiscal 2020, as compared to cash payments of \$419.0 million, net of cash acquired, related to the acquisitions of Triple Peaks, Stevens Pass, Falls Creek and Hotham during Fiscal 2019. Additionally, capital expenditures decreased by \$19.7 million primarily as a result of actions associated with the deferral of discretionary capital projects related to the Company's decision to prioritize near-term liquidity.

Cash provided by financing activities increased by \$475.8 million during Fiscal 2020 compared to Fiscal 2019, primarily due to (i) the \$600.0 million issuance of the Notes in Fiscal 2020; (ii) an increase in proceeds from incremental borrowings under the term loan portion of our Vail Holdings Credit Agreement from \$265.5 million during Fiscal 2019, which were used to fund the Triple Peaks and Stevens Pass acquisitions, to \$335.6 million during Fiscal 2020, which were used to fund the Peak Resorts acquisition; (iii) an increase in net borrowings under the revolver component of our Whistler Credit Agreement of \$24.1 million, primarily relating to funds which were drawn as a precautionary measure in order to increase our cash position and financial flexibility in light of the financial market conditions resulting from the COVID-19 pandemic; (iv) a decrease in repurchases of common stock of \$38.6 million; and (v) a decrease in dividend payments of \$47.8 million associated with the Company's decision to prioritize near-term liquidity. These increases in cash provided by financing activities were partially offset by (i) an increase in net payments on borrowings under the revolver component of our Vail Holdings Credit Agreement of \$286.0 million; (ii) an

increase in financing cost payments of \$8.8 million, primarily associated with the issuance of the Notes; and (iii) a payment for contingent consideration with regard to our lease for Park City.

Fiscal 2019 compared to Fiscal 2018

We generated \$634.2 million of cash from operating activities during Fiscal 2019, an increase of \$85.7 million when compared to \$548.5 million of cash generated during Fiscal 2018. The increase in operating cash flows was primarily a result of improved Mountain segment operating results in Fiscal 2019, including operating benefits from the acquisitions of Triple Peaks, Stevens Pass, Falls Creek and Hotham, as compared to Fiscal 2018. Additionally, the increase in operating cash flows was a result of an increase in accounts payable. These increases were partially offset by an increase in cash interest payments during Fiscal 2019 primarily associated with incremental term loan borrowings under our Vail Holdings Credit Agreement and an increase in estimated foreign tax payments.

Cash used in investing activities for Fiscal 2019 increased by \$461.5 million, primarily due to cash payments of \$419.0 million, net of cash acquired, related to the acquisitions of Triple Peaks, Stevens Pass, Falls Creek and Hotham during Fiscal 2019 as well as an increase in capital expenditures of \$51.4 million during Fiscal 2019 compared to Fiscal 2018.

Cash used in financing activities decreased \$251.2 million during Fiscal 2019 compared to Fiscal 2018, primarily due to proceeds from incremental borrowings under the term loan portion of our Vail Holdings Credit Agreement of \$265.6 million during Fiscal 2019, which was used to fund the Triple Peaks and Stevens Pass acquisitions. In addition, cash used in financing activities benefited from (i) a reduction of \$76.8 million for employee taxes related to exercises of share awards, (ii) a reduction of \$26.9 million in net payments on borrowings under our Whistler Credit Agreement and (iii) \$11.2 million of proceeds related to real estate sales transactions completed during Fiscal 2019, that are reflected as financing arrangements. These decreases in cash used in financing activities were partially offset by an increase in repurchases of common stock of \$59.2 million, an increase in dividends paid of \$56.4 million and payments for commitments in conjunction with the Canyons transaction of \$9.5 million.

Significant Sources of Cash

We had \$391.0 million of cash and cash equivalents as of July 31, 2020, compared to \$108.9 million as of July 31, 2019. We generated \$395.0 million of cash from operating activities during Fiscal 2020 compared to \$634.2 million and \$548.5 million generated during Fiscal 2019 and Fiscal 2018, respectively, with the decrease in Fiscal 2020 primarily resulting from operational impacts of the COVID-19 pandemic, including the Resort Closures. Although we cannot predict the future impact associated with the COVID-19 pandemic on our business, we currently anticipate that our Mountain and Lodging segment operating results will continue to provide a significant source of future operating cash flows (primarily generated in our second and third fiscal quarters).

In addition to our \$391.0 million of cash and cash equivalents at July 31, 2020, we had \$418.8 million available under the revolver component of our Vail Holdings Credit Agreement as of July 31, 2020 (which represents the total commitment of \$500.0 million less certain letters of credit outstanding of \$81.2 million). Also, to further support the liquidity needs of Whistler Blackcomb, we had C\$221.1 million (\$165.1 million) available under the revolver component of our Whistler Credit Agreement (which represents the total commitment of C\$300.0 million (\$224.0 million) less outstanding borrowings of C\$78.0 million (\$58.2 million) and a letter of credit outstanding of C\$0.9 million (\$0.7 million)). We believe that our liquidity needs in the near term will be met by our existing cash and cash equivalents, availability under our credit agreements and the expected positive cash flow from operating activities of our Mountain and Lodging segments less resort capital expenditures, which we expect will provide us with sufficient liquidity to fund our operations through at least the 2021/2022 ski season, even in the event of extended resort shutdowns. The Vail Holdings Credit Agreement and the Whistler Credit Agreement provide adequate flexibility and are priced favorably with any new borrowings currently priced at LIBOR plus 2.5% and Bankers Acceptance Rate plus 1.75%, respectively.

Significant Uses of Cash

Capital Expenditures

We have historically invested significant amounts of cash in capital expenditures for our resort operations, and we expect to continue to do so, subject to operating performance particularly as it relates to discretionary projects. On April 1, 2020, we announced that we would be reducing our capital plan for calendar 2020 as compared to our previously issued guidance by approximately \$80 million to \$85 million, with the vast majority of these savings coming from the deferral of many of our discretionary capital projects. We are planning to defer all new chair lifts, terrain expansions and other mountain base area improvements, while continuing the vast majority of our maintenance capital spending. Accordingly we now anticipate that we will spend approximately \$125 million to \$130 million on resort capital expenditures during calendar year 2020. In addition, we may incur capital expenditures for retained ownership interests associated with third-party real estate development projects. Normal discretionary capital expenditures primarily include investments that will allow us to maintain our high-quality standards, as well

as certain incremental discretionary improvements at our Resorts, throughout our owned hotels, and in technology that can impact the full network. We evaluate additional discretionary capital improvements based on an expected level of return on investment.

Approximately \$51 million was spent for capital expenditures in calendar year 2020 as of July 31, 2020, leaving approximately \$74 million to \$79 million to spend in the remainder of calendar year 2020. We currently plan to utilize cash on hand, borrowings available under our credit agreements and/or cash flow generated from future operations to provide the cash necessary to complete our capital plans.

Pursuant to the Third Amendment and discussed further below, we are prohibited, during the Financial Covenants Temporary Waiver Period, from making capital expenditures in excess of \$200.0 million per twelve-month period ending January 31, other than non-recurring extraordinary capital expenditures incurred in connection with emergency repairs, life safety repairs, or ordinary course maintenance repairs.

Acquisition of Peak Resorts

On September 23, 2019, we entered into an amendment to our Vail Holdings Credit Agreement in which we incurred additional term loans of approximately \$335.6 million, and we utilized the proceeds to fund the acquisition of 100% of the outstanding stock of Peak Resorts on September 24, 2019 at a purchase price of \$11.00 per share or approximately \$264.5 million, and to prepay certain portions of Peak Resorts' outstanding debt and lease obligations that were required to be repaid in order to complete the transaction.

Debt

As of July 31, 2020, principal payments on the majority of our long-term debt (\$2.1 billion of the total \$2.4 billion debt outstanding as of July 31, 2020) are not due until fiscal year 2025 and beyond. As of July 31, 2020 and 2019, total long-term debt, net (including long-term debt due within one year) was \$2,450.8 million and \$1,576.3 million, respectively. Net Debt (defined as long-term debt, net plus long-term debt due within one year less cash and cash equivalents) increased from \$1,467.4 million as of July 31, 2019 to \$2,059.8 million as of July 31, 2020, primarily as a result of \$335.6 million in incremental term loans, as discussed above, resulting from the September 23, 2019 amendment of our Vail Holdings Credit Agreement and the assumption of certain debt obligations of Peak Resorts, which have maturities ranging from 2021 through 2036 and were recorded at their estimated fair values of approximately \$184.7 million. See Notes to the Consolidated Financial Statements for additional information.

On April 28, 2020, through a wholly-owned subsidiary, we entered into the Third Amendment. Pursuant to the Third Amendment, among other terms, we are exempt from complying with the Vail Holdings Credit Agreement's maximum leverage ratio and minimum interest coverage ratio financial maintenance covenants for the Financial Covenants Temporary Waiver Period, after which we will again be required to comply with such covenants starting with the fiscal quarter ending April 30, 2022 (or such earlier fiscal quarter as elected by us). After the Financial Covenants Temporary Waiver Period:

- the maximum leverage ratio permitted under the maximum leverage ratio financial maintenance covenant reduces each quarter after the expiration of the Financial Covenants Temporary Waiver Period as follows:
 - (A) first full fiscal quarter: 6.25 to 1.00;
 - (B) second full fiscal quarter: 5.75 to 1.00;
 - (C) third full fiscal quarter: 5.25 to 1.00; and
 - (D) fourth full fiscal quarter and for each fiscal quarter thereafter: 5.00 to 1.00.
- the minimum interest coverage ratio permitted under the minimum interest coverage ratio financial maintenance covenant will be 2.00 to 1.00.

In addition, we are required to comply with a monthly minimum liquidity test (liquidity is defined as unrestricted cash and temporary cash investments of VRI and its restricted subsidiaries and available commitments under our Vail Holdings Credit Agreement revolver) of not less than \$150.0 million, during the period that began on July 31, 2020 and ending on the date we deliver a compliance certificate for the Company and its subsidiaries' first fiscal quarter following the end of the Financial Covenants Temporary Waiver Period.

We are also prohibited from the following activities during the Financial Covenants Temporary Waiver Period (unless approval is obtained by a majority of the lenders under the Vail Holdings Credit Agreement):

• paying any dividends or making share repurchases, unless (x) no default or potential default exists under the Vail Holdings Credit Agreement and (y) the Company has liquidity (as defined above) of at least \$400.0 million, and the aggregate amount

of dividends paid and share repurchases made by the Company during the Financial Covenants Temporary Waiver Period may not exceed \$38.2 million in any fiscal quarter;

- making capital expenditures in excess of \$200.0 million per 12-month period ending January 31, other than non-recurring
 extraordinary capital expenditures incurred in connection with emergency repairs, life safety repairs or ordinary course
 maintenance repairs;
- incurring any indebtedness secured by the collateral under the Vail Holdings Credit Agreement other than pursuant to the existing revolving commitments under the Credit Agreement;
- making non-ordinary course investments in unrestricted subsidiaries unless the Company has liquidity (as defined above) of at least \$300.0 million;
- making investments in non-subsidiaries in excess of \$50.0 million in the aggregate; and
- acquiring all or a majority of the capital stock or all or any substantial portion of the assets of any entity or merging or consolidating with another entity.

During the Financial Covenants Temporary Waiver Period, borrowings under the Vail Holdings Credit Agreement, including the term loan facility, bears interest annually at LIBOR plus 2.50% and, for amounts in excess of \$400.0 million, LIBOR is subject to a floor of 0.75%. In addition, pursuant to the Third Amendment, the amount by which we are able to increase availability (under the revolver or in the form of term loans) was increased to an aggregate principal amount not to exceed the greater of (i) \$2.25 billion and (ii) the product of 3.25 and the trailing four-quarter Adjusted EBITDA (as defined in the Vail Holdings Credit Agreement).

On May 4, 2020, we completed our offering of \$600 million aggregate principal amount of 6.25% senior notes due 2025 at par (the "Notes"). The Notes are unsecured senior obligations of the Company and are guaranteed by certain of our domestic subsidiaries. A portion of the net proceeds was utilized to pay down the outstanding balance of the revolver component of our Vail Holdings Credit Agreement in its entirety (which will continue to be available to the Company to borrow including throughout the Financial Covenants Temporary Waiver Period) and to pay the fees and expenses associated with the offering, with the remaining proceeds intended to be used for general corporate purposes. We will pay interest on the Notes on May 15 and November 15 of each year commencing on November 15, 2020. The Notes will mature on May 15, 2025. The Notes are redeemable, in whole or in part, at any time on or after May 15, 2022 at the redemption prices specified in an Indenture dated as of May 4, 2020 (the "Indenture") plus accrued and unpaid interest. Prior to May 15, 2022, we may redeem some or all of the Notes at a redemption price of 100% of the principal amount, plus accrued and unpaid interest, plus a "make-whole" premium as specified in the Indenture. In addition, prior to May 15, 2022, we may redeem up to 35% of the aggregate principal amount of the Notes with an amount not to exceed the net cash proceeds from certain equity offerings at the redemption price of 106.25% of the principal amount of the notes to be redeemed, plus accrued and unpaid interest. The Notes rank equally in right of payment with existing and future senior indebtedness of the Company and the guarantors (as defined in the Indenture).

The Indenture contains covenants that, among other things, restrict the ability of the Company and the guarantors of the Notes to incur liens on assets; merge or consolidate with another company or sell, assign, transfer, lease, convey or otherwise dispose of all or substantially all of the Company's assets or engage in Sale and Leaseback Transactions (as defined in the Indenture). The Indenture does not contain any financial maintenance covenants. Certain of the covenants will not apply to the Notes so long as the Notes have investment grade ratings from two specified rating agencies and no event of default has occurred and is continuing under the Indenture. The Indenture includes customary events of default, including failure to make payment, failure to comply with the obligations set forth in the Indenture, certain defaults on certain other indebtedness, certain events of bankruptcy, insolvency or reorganization, and invalidity of the guarantees of the Notes issued pursuant to the Indenture.

The Indenture requires that, upon the occurrence of a Change of Control (as defined in the Indenture), the Company shall offer to purchase all of the outstanding Notes at a purchase price in cash equal to 101% of the outstanding principal amount of the Notes, plus accrued and unpaid interest. If the Company or certain of its subsidiaries dispose of assets, under certain circumstances, the Company will be required to either invest the net cash proceeds from such assets sales in its business within a specified period of time, repay certain senior secured debt or debt of its non-guarantor subsidiaries, or make an offer to purchase a principal amount of the Notes equal to the excess net cash proceeds at a purchase price of 100% of their principal amount, plus accrued and unpaid interest.

The Vail Holdings Credit Agreement provides for (i) a revolving loan facility in an aggregate principal amount of \$500.0 million and (ii) a term loan facility of \$1.25 billion. We expect that our liquidity needs in the near term will be met by continued use of operating cash flows and borrowings under the Notes, the Vail Holdings Credit Agreement and the Whistler Credit Agreement.

Our debt service requirements can be impacted by changing interest rates as we had approximately \$0.9 billion of net variable-rate debt outstanding as of July 31, 2020, after consideration of \$400.0 million in interest rate swaps which convert variable-rate debt to fixed-rate debt. A 100-basis point change in LIBOR would cause our annual interest payments on our net variable-rate debt to change by approximately \$9.1 million. Additionally, the annual payments associated with the financing of the Canyons transaction increase by the greater of CPI less 1%, or 2%. The fluctuation in our debt service requirements, in addition to interest rate and inflation changes, may be impacted by future borrowings under our credit agreements or other alternative financing arrangements we may enter into. Our long term liquidity needs depend upon operating results that impact the borrowing capacity under our credit agreements, which can be mitigated by adjustments to capital expenditures, the flexibility of investment activities and the ability to obtain favorable future financing. We can respond to liquidity impacts of changes in the business and economic environment, including the COVID-19 pandemic, by managing our capital expenditures, variable operating expenses, the timing of new real estate development activity and the payment of cash dividends on our common stock.

Share Repurchase Program

Our share repurchase program is conducted under authorizations made from time to time by our Board of Directors. On March 6, 2006, our Board of Directors initially authorized the repurchase of up to 3,000,000 shares of Vail Resorts common stock ("Vail Shares") and later authorized additional repurchases of up to 3,000,000 additional Vail Shares (July 16, 2008) and 1,500,000 Vail Shares (December 4, 2015), for a total authorization to repurchase shares of up to 7,500,000 Vail Shares. During Fiscal 2020, we repurchased 256,418 Vail shares at a cost of \$46.4 million. Since the inception of this stock repurchase program through July 31, 2020, we have repurchased 6,161,141 Vail Shares at a cost of approximately \$404.4 million. As of July 31, 2020, 1,338,859 Vail Shares remained available to repurchase under the existing repurchase authorization. Pursuant to the Third Amendment and as discussed above, we are prohibited from repurchasing shares of common stock during the Financial Covenants Temporary Waiver Period unless (x) no default or potential default exists under the Vail Holdings Credit Agreement and (y) the Company has liquidity (as defined above) of at least \$400.0 million, and the aggregate amount of dividends paid and share repurchases made by the Company during the Financial Covenants Temporary Waiver Period may not exceed \$38.2 million in any fiscal quarter. Vail Shares purchased pursuant to the repurchase program will be held as treasury shares and may be used for the issuance of shares under the Company's share award plan. Repurchases under the program may be made from time to time at prevailing prices as permitted by applicable laws, and subject to market conditions and other factors. The timing, as well as the number of Vail Shares that may be repurchased under the program, will depend on several factors, including our future financial performance, our available cash resources and competing uses for cash that may arise in the future, the restrictions in our Vail Holdings Credit Agreement, prevailing prices of Vail Shares and the number of Vail Shares that become available for sale at prices that we believe are attractive. The share repurchase program has no expiration date.

Dividend Payments

We announced on April 1, 2020 that we would be suspending the declaration of our quarterly dividend for at least the next two quarters in response to the impacts of the COVID-19 pandemic. Subsequently, pursuant to the Third Amendment and as discussed above, we are prohibited from paying any dividends during the Financial Covenants Temporary Waiver Period unless (x) no default or potential default exists under the Vail Holdings Credit Agreement and (y) the Company has liquidity (as defined above) of at least \$400.0 million, and the aggregate amount of dividends paid and share repurchases made by the Company during the Financial Covenants Temporary Waiver Period may not exceed \$38.2 million in any fiscal quarter. For the year ended July 31, 2020, we paid cash dividends of \$5.28 per share (\$212.7 million in the aggregate). These dividends were funded through available cash on hand and borrowings under the revolving portion of our Vail Holdings Credit Agreement. The amount, if any, of the dividends to be paid in the future will depend on our available cash on hand, anticipated cash needs, overall financial condition, restrictions contained in our Vail Holdings Credit Agreement, future prospects for earnings and cash flows, as well as other factors considered relevant by our Board of Directors.

Covenants and Limitations

We must abide by certain restrictive financial covenants under our credit agreements. The most restrictive of those covenants include the following covenants: for the Vail Holdings Credit Agreement, Net Funded Debt to Adjusted EBITDA ratio and the Interest Coverage ratio (each as defined in the Vail Holdings Credit Agreement); for the Whistler Credit Agreement, Consolidated Total Leverage Ratio and Consolidated Interest Coverage Ratio (each as defined in the Whistler Credit Agreement); and for the EPR Secured Notes, Maximum Leverage Ratio and Consolidated Fixed Charge Ratio (each as defined in the EPR Agreements). In addition, our financing arrangements limit our ability to make certain restricted payments, pay dividends on or redeem or repurchase stock, make certain investments, make certain affiliate transfers and may limit our ability to enter into certain mergers, consolidations or sales of assets and incur certain indebtedness. Our borrowing availability under the Vail Holdings Credit Agreement is primarily determined by the Net Funded Debt to Adjusted EBITDA ratio, which is based on our segment operating performance, as defined in the Vail Holdings Credit Agreement. Our borrowing availability under the Whistler Credit Agreement is primarily determined based on the commitment size of the credit facility and our compliance with the terms of the Whistler Credit Agreement.

Pursuant to the Third Amendment and as discussed above in further detail, we are exempt from complying with the restrictive covenants of the Vail Holdings Credit Agreement during the Financial Covenants Temporary Waiver Period, but are required to comply with a monthly minimum liquidity test during such period.

We were in compliance with all restrictive financial covenants in our debt instruments as of July 31, 2020. We expect that we will continue to meet all applicable financial maintenance covenants in effect in our credit agreements throughout the year ending July 31, 2021. However, there can be no assurance that we will continue to meet such financial covenants. If such covenants are not met, we would be required to seek a waiver or amendment from the banks participating in our credit agreements. There can be no assurance that such waiver or amendment would be granted, which could have a material adverse impact on our liquidity.

Contractual Obligations

As part of our ongoing operations, we enter into arrangements that obligate us to make future payments under contracts such as debt agreements, lease agreements and construction agreements in conjunction with our resort capital expenditures. Debt obligations, which totaled \$2.4 billion as of July 31, 2020, are recognized as liabilities in our Consolidated Balance Sheet. Obligations under construction contracts are not recognized as liabilities in our Consolidated Balance Sheet until services and/or goods are received which is in accordance with GAAP. A summary of our contractual obligations as of July 31, 2020 is presented below (in thousands):

		Payments Due by Period									
			Fiscal		2-3		4-5		More than		
Contractual Obligations	Total	2021			years	years		5 years			
Long-Term Debt (Outstanding Principal) (1) \$	2,444,248	\$	69,827	\$	178,935	\$	1,675,916	\$	519,570		
Fixed Rate Interest (1)	414,370		56,517		112,736		108,268		136,849		
Canyons Obligation (2)	1,577,790		28,827		59,395		61,795		1,427,773		
Operating Leases and Service Contracts (3)	363,283		68,419		90,527		66,836		137,501		
Purchase Obligations and Other (4)	440,387		336,666		87,069		432		16,220		
Total Contractual Cash Obligations \$	5,240,078	\$	560,256	\$	528,662	\$	1,913,247	\$	2,237,913		

(1) The fixed-rate interest payments (including payments that are required under interest rate swaps that we have entered into) as well as long-term debt payments, included in the table above, assume that all debt outstanding as of July 31, 2020 will be held to maturity. Interest payments associated with variable-rate debt have not been included in the table. Assuming that our approximately \$0.9 billion of variable-rate long-term debt as of July 31, 2020 is held to maturity and utilizing interest rates in effect at July 31, 2020, our annual interest payments (including commitment fees and letter of credit fees) on variable rate long-term debt as of July 31, 2020 is anticipated to be approximately \$24.4 million for Fiscal 2021, approximately \$22.7 million for Fiscal 2022 and approximately \$14.9 million for at least each of the next three years subsequent to Fiscal 2022. The future annual interest obligations noted herein are estimated only in relation to debt outstanding as of July 31, 2020 and do not reflect interest obligations on potential future debt.

Included in Long-Term Debt (Outstanding Principal) are \$11.2 million of proceeds resulting from real estate transactions accounted for as a financing arrangements. Fiscal 2021 payments shown above include approximately \$6.2 million of proceeds, which are expected to be recognized on the Company's Statement of Operations during the year ending July 31, 2021 as a

result of the anticipated resolution of continuing involvement, with no associated cash outflow (see Notes to Consolidated Financial Statements for additional information).

- (2) Reflects principal and interest expense payments associated with the remaining lease term of the Canyons obligation, initially 50 years, assuming a 2% per annum (floor) increase in payments. Any potential increases to the annual fixed payment above the 2% floor due to inflation linked index of CPI less 1% have been excluded.
- (3) The payments under noncancelable operating leases included in the table above reflect the applicable minimum lease payments and exclude any potential contingent rent payments.
- (4) Purchase obligations and other primarily include amounts which are classified as trade payables (\$59.7 million), accrued payroll and benefits (\$69.3 million), accrued fees and assessments (\$26.1 million), contingent consideration liability (\$17.8 million), and accrued taxes (including taxes for uncertain tax positions) (\$117.2 million) on our Consolidated Balance Sheet as of July 31, 2020; and, other commitments for goods and services not yet received, including construction contracts and minimum commitments under season pass alliance agreements, not included on our Consolidated Balance Sheet as of July 31, 2020 in accordance with GAAP.

Off Balance Sheet Arrangements

We do not have off balance sheet transactions that are expected to have a material effect on our financial condition, revenue, expenses, results of operations, liquidity, capital expenditures or capital resources.

Critical Accounting Policies

The preparation of Consolidated Financial Statements in conformity with GAAP requires us to select appropriate accounting policies and to make judgments and estimates affecting the application of those accounting policies. In applying our accounting policies, different business conditions or the use of different assumptions may result in materially different amounts reported in the Consolidated Financial Statements.

We have identified the most critical accounting policies which were determined by considering accounting policies that involve the most complex or subjective decisions or assessments. We also have other policies considered key accounting policies; however, these policies do not meet the definition of critical accounting policies because they do not generally require us to make estimates or judgments that are complex or subjective. We have reviewed these critical accounting policies and related disclosures with our Audit Committee of the Board of Directors.

Goodwill and Intangible Assets

Description

The carrying value of goodwill and indefinite-lived intangible assets are evaluated for possible impairment on an annual basis or between annual tests if an event occurs or circumstances change that would more likely than not reduce the estimated fair value of a reporting unit or indefinite-lived intangible asset below its carrying value. Other intangible assets are evaluated for impairment only when there is evidence that events or changes in circumstances indicate that the carrying amount of these assets may not be recoverable.

Judgments and Uncertainties

Application of the goodwill and indefinite-lived intangible asset impairment test requires judgment, including the identification of reporting units, assignment of assets and liabilities to reporting units, assignment of goodwill to reporting units and determination of the estimated fair value of reporting units and indefinite-lived intangible assets. We perform a qualitative analysis to determine whether it is more likely than not that the fair value of a reporting unit or indefinite-lived intangible asset exceeds the carrying amount. If it is determined, based on qualitative factors, that the fair value of the reporting unit or indefinite-lived intangible asset may be more likely than not less than carrying amount, or if significant changes to macro-economic factors related to the reporting unit or intangible asset have occurred that could materially impact fair value, a quantitative impairment test would be required, in which we would determine the estimated fair value of our reporting units using a discounted cash flow analysis and determine the estimated fair value of indefinite-lived intangible assets primarily using the income approach based upon estimated future revenue streams. These analyses require significant judgments, including estimation of future cash flows, which is dependent on internal forecasts, available industry/market data (to the extent available), estimation of the long-term rate of growth for our business including expectations and assumptions regarding the impact of general economic conditions on our business, estimation of the useful life over which cash flows will occur (including terminal multiples), determination of the respective weighted average cost of capital and market participant assumptions. Changes in these estimates and assumptions could materially affect the determination of estimated fair value and impairment for each reporting unit or indefinite-lived intangible asset. We evaluate our reporting units on an annual basis and allocate goodwill to our reporting units based on the reporting units expected to benefit from the acquisition generating the goodwill.

Effect if Actual Results Differ From Assumptions

Goodwill and indefinite-lived intangible assets are tested for impairment at least annually as of May 1. As a result of the coronavirus (COVID-19) pandemic and the impact it has had on our operations during Fiscal 2020, and the expected continuing impact of the pandemic on future operations, we determined that it was appropriate to test certain assets within our Colorado resort ground transportation company for impairment. Our testing for goodwill and indefinite-lived intangible asset impairment consists of a comparison of the estimated fair value of those assets with their net carrying values. If the net carrying value of the assets exceed their estimated fair value, an impairment will be recognized for indefinite-lived intangibles, including goodwill, in an amount equal to that excess; otherwise, no impairment loss is recognized. We recorded an impairment of approximately \$28.4 million related to our Colorado resort ground transportation company during Fiscal 2020, which was recorded within asset impairments on our Consolidated Statement of Operations, with corresponding reductions to goodwill, net of \$25.7 million and to intangible assets, net and property, plant and equipment, net of \$2.7 million. See Notes to Consolidated Financial Statements for additional information. As of July 31, 2020, we determined that no other impairment of goodwill or indefinite-lived intangible assets existed.

Fair value determinations require considerable judgment and are sensitive to changes in underlying assumptions and factors. As a result, there can be no assurance that the estimates and assumptions made for purposes of the annual goodwill impairment test will prove to be an accurate prediction of the future. Examples of events or circumstances that could reasonably be expected to negatively affect the underlying key assumptions and ultimately impact the estimated fair value of our reporting units may include such items as: (1) prolonged adverse weather conditions resulting in a sustained decline in guest visitation; (2) a prolonged weakness in the general economic conditions in which guest visitation and spending is adversely impacted (particularly with regard to the ongoing COVID-19 pandemic); and (3) volatility in the equity and debt markets which could result in a higher discount rate.

While historical performance and current expectations have resulted in estimated fair values of our reporting units in excess of carrying values (with the exception of our Colorado resort ground transportation company, as discussed above), if our assumptions are not realized, it is possible that an additional impairment charge may need to be recorded in the future. However, it is not possible at this time to determine if an impairment charge would result or if such a charge would be material. As of July 31, 2020, we had \$1,709.0 million of goodwill and \$247.0 million of indefinite-lived intangible assets recorded on our Consolidated Balance Sheet. There can be no assurance that the estimates and assumptions made for purposes of the annual goodwill impairment tests for goodwill will prove to be an accurate prediction of the future.

Tax Contingencies

Description

We must make certain estimates and judgments in determining income tax expense for financial statement purposes. These estimates and judgments occur in the calculation of tax credits and deductions and in the calculation of certain tax assets and liabilities, which arise from differences in the timing of recognition of revenue and expense for tax and financial statement purposes, as well as the interest and penalties relating to uncertain tax positions. The calculation of our tax liabilities involves dealing with uncertainties in the application of complex tax regulations, including those enacted under the Tax Act. We recognize liabilities for uncertain tax positions based on a two-step process. The first step is to evaluate the tax position for recognition by determining if the weight of available evidence indicates that it is more likely than not that the position will be sustained on audit, including resolution of related appeals or litigation processes, if any. The second step requires us to estimate and measure the largest tax benefit that is cumulatively greater than 50% likely of being realized upon ultimate settlement. It is inherently difficult and subjective to estimate such amounts, as this requires us to determine the probability of various possible outcomes. This evaluation is based on factors including, but not limited to, changes in facts or circumstances, changes in tax law, interpretation of tax law, effectively settled issues under audit and new audit activity. A significant amount of time may pass before a particular matter, for which we may have established a reserve, is audited and fully resolved.

Judgments and Uncertainties

The estimates of our tax contingencies reserve contain uncertainty because management must use judgment to estimate the potential exposure associated with our various filing positions.

Effect if Actual Results Differ From Assumptions

We believe the estimates and judgments discussed herein are reasonable and we have adequate reserves for our tax contingencies for uncertain tax positions. Our reserves for uncertain tax positions, including any income tax related interest and penalties (\$76.5 million as of July 31, 2020), relate to the treatment of the Canyons obligation lease payments as payments of debt obligations and that the tax basis in Canyons goodwill is deductible. Actual results could differ and we may be exposed to increases or decreases in those reserves and tax provisions that could be material.

An unfavorable tax settlement could require the use of cash and could possibly result in increased tax expense and effective tax rate and/or adjustments to our deferred tax assets and deferred tax liabilities in the year of resolution. A favorable tax settlement could possibly result in a reduction in our tax expense, effective tax rate, income taxes payable, other long-term liabilities and/or adjustments to our deferred tax assets and deferred tax liabilities in the year of settlement or in future years.

Depreciable Lives of Assets

Description

Mountain and lodging operational assets, furniture and fixtures, computer equipment, software, vehicles and leasehold improvements are primarily depreciated using the straight-line method over the estimated useful life of the asset. Assets may become obsolete or require replacement before the end of their useful life in which the remaining book value would be written-off or we could incur costs to remove or dispose of assets no longer in use.

Judgments and Uncertainties

The estimates of our useful lives of the assets contain uncertainty because management must use judgment to estimate the useful life of the asset.

Effect if Actual Results Differ From Assumptions

Although we believe the estimates and judgments discussed herein are reasonable, actual results could differ, and we may be exposed to increased expense related to depreciable assets disposed of, removed or taken out of service prior to its originally estimated useful life, which may be material. A 10% decrease in the estimated useful lives of depreciable assets would have increased depreciation expense by approximately \$24.9 million for Fiscal 2020.

Business Combinations

Description

A component of our growth strategy has been to acquire and integrate businesses that complement our existing operations. We account for business combinations in accordance with the guidance for business combinations and related literature. Accordingly, we allocate the purchase price of acquired businesses to the identifiable tangible and intangible assets acquired and liabilities assumed based upon their estimated fair values at the date of acquisition. The difference between the purchase price and the estimated fair value of the net assets acquired or the excess of the aggregate estimated fair values of assets acquired and liabilities assumed is recorded as goodwill. In determining the estimated fair values of assets acquired and liabilities assumed in a business combination, we use various recognized valuation methods including present value modeling and referenced market values (where available). Valuations are performed by management or independent valuation specialists under management's supervision, where appropriate.

Judgments and Uncertainties

Accounting for business combinations requires our management to make significant estimates and assumptions, especially at the acquisition date, including our estimates for intangible assets, contractual obligations assumed and contingent consideration, where applicable. Although we believe the assumptions and estimates we have made in the past have been reasonable and appropriate, they are based in part on historical experience and information obtained from the management of the acquired companies and are inherently uncertain. Examples of critical estimates in valuing certain of the intangible assets we have acquired include but are not limited to determination of weighted average cost of capital, market participant assumptions, royalty rates, terminal multiples and estimates of future cash flows to be generated by the acquired assets. In addition to the estimates and assumptions applied to valuing intangible assets acquired, the determination of the estimated fair value of contingent consideration, including estimating the likelihood and timing of achieving the relevant thresholds for contingent consideration payments, requires the use of subjective judgments. We estimate the fair value of the Park City contingent consideration payments using an option pricing valuation model which incorporates, among other factors, projected achievement of specified financial performance measures, discounts rates and volatility for the respective business.

Effect if Actual Results Differ From Assumptions

We believe that the estimated fair values assigned to the assets acquired and liabilities assumed are based on reasonable assumptions that a marketplace participant would use. While we use our best estimates and assumptions to accurately value assets acquired and liabilities assumed at the acquisition date, our estimates are inherently uncertain and subject to refinement. As a result, during the measurement period, which may be up to one year from the acquisition date, we may record adjustments to the assets acquired and liabilities assumed with the corresponding offset to goodwill. Upon the conclusion of the measurement period or final determination of the estimated fair values of assets acquired or liabilities assumed, whichever comes first, any subsequent adjustments would be recorded in our Consolidated Statements of Operations.

We recognize the fair value of contingent consideration at the date of acquisition as part of the consideration transferred to acquire a business. The liability associated with contingent consideration is remeasured to fair value at each reporting period subsequent to the date of acquisition taking into consideration changes in financial projections and long-term growth rates, among other factors, that may impact the timing and amount of contingent consideration payments until the term of the agreement has expired or the contingency is resolved. Increases in the fair value of contingent consideration are recorded as losses in our Consolidated Statements of Operations, while decreases in fair value are recorded as gains.

New Accounting Standards

Refer to the Summary of Significant Accounting Policies within the Notes to Consolidated Financial Statements for a discussion of new accounting standards.

Inflation

Although we cannot accurately determine the precise effect of inflation on our operations, management does not believe inflation has had a material effect on the results of operations in the last three fiscal years. When the costs of operating resorts increase, we generally have been able to pass the increase on to our customers. However, there can be no assurance that increases in labor and other operating costs due to inflation will not have an impact on our future profitability.

In May 2013, we entered into a long-term lease pursuant to which we assumed the operations of Canyons which includes the ski terrain and related amenities. The lease has an initial term of 50 years with six 50-year renewal options. The lease provides for \$25.0 million in annual payments, which increase each year by an inflation linked index of CPI less 1%, with a floor of 2% per

annum. As lease payments increase annually, there can be no assurance that these increases will be offset by increased cash flow generated from operations at Park City.

Seasonality and Quarterly Results

Our mountain and lodging operations are seasonal in nature. In particular, revenue and profits for our North America mountain and most of our lodging operations are substantially lower and historically result in losses from late spring to late fall. Conversely, peak operating seasons for our NPS concessionaire properties, our mountain resort golf courses and our Australian resorts' ski season generally occur during the North American summer months while the North American winter months result in operating losses. Revenue and profits generated by NPS concessionaire properties summer operations, golf operations and Australian resorts' ski operations are not sufficient to fully offset our off-season losses from our North American mountain and other lodging operations. During Fiscal 2020, there were several interruptions to our normal North American and Australian ski seasons as a result of the COVID-19 pandemic, which resulted in early resort closures. During Fiscal 2020, approximately 83% of total combined Mountain and Lodging segment net revenue (excluding Lodging segment revenue associated with reimbursement of payroll costs) was earned during the second and third fiscal quarters. Therefore, the operating results for any three-month period are not necessarily indicative of the results that may be achieved for any subsequent quarter or for a full year (see Notes to Consolidated Financial Statements).

ITEM 7A. QUANTITATIVE AND QUALITATIVE DISCLOSURES ABOUT MARKET RISK.

Interest Rate Risk. Our exposure to market risk is limited primarily to the fluctuating interest rates associated with variable rate indebtedness. At July 31, 2020, we had approximately \$0.9 billion of net variable rate indebtedness (after taking into consideration \$400.0 million in interest rate swaps which converts variable-rate debt to fixed-rate debt), representing approximately 37% of our total debt outstanding, at an average interest rate during Fiscal 2020 of approximately 3.8%. Based on variable-rate borrowings outstanding as of July 31, 2020, a 100-basis point (or 1.0%) change in LIBOR would result in our annual interest payments on our net variable-rate debt changing by \$9.1 million. Our market risk exposure fluctuates based on changes in underlying interest rates.

During the year ended July 31, 2020, we entered into interest rate swap agreements to fix the interest rate on a portion of our Vail Holdings Credit Agreement, which has the effect of fixing the underlying floating interest rate component of \$400.0 million of the principal amount outstanding at an effective rate of 1.46%.

Foreign Currency Exchange Rate Risk. We are exposed to currency translation risk because the results of our international entities are reported in local currency, which we then translate to U.S. dollars for inclusion in our Consolidated Financial Statements. As a result, changes between the foreign exchange rates, in particular the Canadian dollar and Australian dollar compared to the U.S. dollar, affect the amounts we record for our foreign assets, liabilities, revenues and expenses, and could have a negative effect on our financial results. Additionally, we have foreign currency transaction exposure from an intercompany loan to Whistler Blackcomb that is not deemed to be permanently invested, which has and could materially change due to fluctuations in the Canadian dollar exchange rate. The results of Whistler Blackcomb and our Australian ski areas are reported in Canadian dollars and Australian dollars respectively, which we then translate to U.S. dollars for inclusion in our Consolidated Financial Statements. We do not currently enter into hedging arrangements to minimize the impact of foreign currency fluctuations on our operations.

The following table summarizes the amounts of foreign currency translation adjustments, net of tax, representing losses and foreign currency loss on intercompany loans recognized in comprehensive income (in thousands):

	Year Ended July 31,							
		2020	2019	2018				
Foreign currency translation adjustments, net of tax	\$	(9,075) \$	(34,287) \$	(61,957)				
Foreign currency loss on intercompany loans	\$	(3,230) \$	(2,854) \$	(8,966)				

ITEM 8. FINANCIAL STATEMENTS AND SUPPLEMENTARY DATA.

Vail Resorts, Inc.

Consolidated Financial Statements for the Years Ended July 31, 2020, 2019 and 2018

Management's Report on Internal Control Over Financial Reporting	<u>68</u>
Report of Independent Registered Public Accounting Firm	<u>69</u>
Consolidated Financial Statements	
Consolidated Balance Sheets	<u>72</u>
Consolidated Statements of Operations	<u>73</u>
Consolidated Statements of Comprehensive Income	<u>74</u>
Consolidated Statements of Stockholders' Equity	<u>75</u>
Consolidated Statements of Cash Flows	<u>76</u>
Notes to Consolidated Financial Statements	<u>77</u>

Management's Report on Internal Control over Financial Reporting

Management of Vail Resorts, Inc. (the "Company") is responsible for establishing and maintaining adequate internal control over financial reporting, as such term is defined in Rules 13a-15(f) and 15d-15(f) of the Securities Exchange Act of 1934. The Company's internal control over financial reporting is designed to provide reasonable assurance regarding the reliability of financial reporting and the preparation of financial statements for external purposes in accordance with generally accepted accounting principles in the United States of America.

Because of its inherent limitations, internal control over financial reporting may not prevent or detect misstatements. Also, projections of any evaluation of the effectiveness of internal control over financial reporting to future periods are subject to the risk that the controls may become inadequate because of changes in conditions, or that the degree of compliance with the policies or procedures may deteriorate.

Management, including the Company's Chief Executive Officer and Chief Financial Officer, assessed the effectiveness of the Company's internal control over financial reporting as of July 31, 2020. In making this assessment, management used the criteria established in *Internal Control-Integrated Framework* issued by the Committee of Sponsoring Organizations of the Treadway Commission in 2013. Based on this assessment, management concluded that, as of July 31, 2020, the Company's internal control over financial reporting was effective. Management's evaluation and conclusion on the effectiveness of internal control over financial reporting as of July 31, 2020 excluded certain elements of internal controls of Peak Resorts (acquired in September 2019) due to the timing of this acquisition. Those elements of the acquired resorts' internal controls over financial reporting that have been excluded represent less than 1% of total consolidated assets and approximately 8% of total consolidated net revenues of the Company as of and for the year ended July 31, 2020.

The Company's independent registered public accounting firm, PricewaterhouseCoopers LLP, has issued an attestation report on the effectiveness of the Company's internal control over financial reporting as of July 31, 2020, as stated in the Report of Independent Registered Public Accounting Firm on the following page.

Report of Independent Registered Public Accounting Firm

To the Board of Directors and Stockholders of Vail Resorts, Inc.

Opinions on the Financial Statements and Internal Control over Financial Reporting

We have audited the accompanying consolidated balance sheets of Vail Resorts, Inc. and its subsidiaries (the "Company") as of July 31, 2020 and 2019, and the related consolidated statements of operations, of comprehensive income, of stockholders' equity and of cash flows for each of the three years in the period ended July 31, 2020, including the related notes (collectively referred to as the "consolidated financial statements"). We also have audited the Company's internal control over financial reporting as of July 31, 2020, based on criteria established in *Internal Control - Integrated Framework* (2013) issued by the Committee of Sponsoring Organizations of the Treadway Commission (COSO).

In our opinion, the consolidated financial statements referred to above present fairly, in all material respects, the financial position of the Company as of July 31, 2020 and 2019, and the results of its operations and its cash flows for each of the three years in the period ended July 31, 2020 in conformity with accounting principles generally accepted in the United States of America. Also in our opinion, the Company maintained, in all material respects, effective internal control over financial reporting as of July 31, 2020, based on criteria established in *Internal Control - Integrated Framework* (2013) issued by the COSO.

Change in Accounting Principle

As discussed in Note 2 to the consolidated financial statements, the Company changed the manner in which it accounts for leases as of August 1, 2019.

Basis for Opinions

The Company's management is responsible for these consolidated financial statements, for maintaining effective internal control over financial reporting, and for its assessment of the effectiveness of internal control over financial reporting, included in the accompanying Management's Report on Internal Control over Financial Reporting. Our responsibility is to express opinions on the Company's consolidated financial statements and on the Company's internal control over financial reporting based on our audits. We are a public accounting firm registered with the Public Company Accounting Oversight Board (United States) (PCAOB) and are required to be independent with respect to the Company in accordance with the U.S. federal securities laws and the applicable rules and regulations of the Securities and Exchange Commission and the PCAOB.

We conducted our audits in accordance with the standards of the PCAOB. Those standards require that we plan and perform the audits to obtain reasonable assurance about whether the consolidated financial statements are free of material misstatement, whether due to error or fraud, and whether effective internal control over financial reporting was maintained in all material respects.

Our audits of the consolidated financial statements included performing procedures to assess the risks of material misstatement of the consolidated financial statements, whether due to error or fraud, and performing procedures that respond to those risks. Such procedures included examining, on a test basis, evidence regarding the amounts and disclosures in the consolidated financial statements. Our audits also included evaluating the accounting principles used and significant estimates made by management, as well as evaluating the overall presentation of the consolidated financial statements. Our audit of internal control over financial reporting included obtaining an understanding of internal control over financial reporting, assessing the risk that a material weakness exists, and testing and evaluating the design and operating effectiveness of internal control based on the assessed risk. Our audits also included performing such other procedures as we considered necessary in the circumstances. We believe that our audits provide a reasonable basis for our opinions.

As described in Management's Report on Internal Control over Financial Reporting, management has excluded certain elements of the internal control over financial reporting of Peak Resorts from its assessment of internal control over financial reporting as of July 31, 2020 because it was acquired by the Company in a purchase business combination during September 2019. Subsequent to the acquisition, certain elements of Peak Resorts' internal control over financial reporting and related processes were integrated into the Company's existing systems and internal control over financial reporting. Those controls that were not integrated have been excluded from management's assessment of the effectiveness of internal control over financial reporting as of July 31, 2020. We have also excluded these elements of internal control over financial reporting of Peak Resorts from our audit of the Company's internal control over financial reporting. The excluded elements represent controls of less than 1% of consolidated assets and approximately 8% of consolidated net revenues.

Definition and Limitations of Internal Control over Financial Reporting

A company's internal control over financial reporting is a process designed to provide reasonable assurance regarding the reliability of financial reporting and the preparation of financial statements for external purposes in accordance with generally accepted accounting principles. A company's internal control over financial reporting includes those policies and procedures that (i) pertain to the maintenance of records that, in reasonable detail, accurately and fairly reflect the transactions and dispositions of the assets of the company; (ii) provide reasonable assurance that transactions are recorded as necessary to permit preparation of financial statements in accordance with generally accepted accounting principles, and that receipts and expenditures of the company are being made only in accordance with authorizations of management and directors of the company; and (iii) provide reasonable assurance regarding prevention or timely detection of unauthorized acquisition, use, or disposition of the company's assets that could have a material effect on the financial statements.

Because of its inherent limitations, internal control over financial reporting may not prevent or detect misstatements. Also, projections of any evaluation of effectiveness to future periods are subject to the risk that controls may become inadequate because of changes in conditions, or that the degree of compliance with the policies or procedures may deteriorate.

Critical Audit Matters

The critical audit matters communicated below are matters arising from the current period audit of the consolidated financial statements that were communicated or required to be communicated to the audit committee and that (i) relate to accounts or disclosures that are material to the consolidated financial statements and (ii) involved our especially challenging, subjective, or complex judgments. The communication of critical audit matters does not alter in any way our opinion on the consolidated financial statements, taken as a whole, and we are not, by communicating the critical audit matters below, providing separate opinions on the critical audit matters or on the accounts or disclosures to which they relate.

Fair Value Measurement of the Contingent Consideration

As described in Note 10 to the consolidated financial statements, the Company has established a liability of \$17.8 million as of July 31, 2020 for additional amounts that management believes are likely to be paid to the previous owner of Park City (the "Contingent Consideration"). The Company remeasures the Contingent Consideration to fair value at each reporting date until the contingency is resolved. The estimated fair value of Contingent Consideration includes the future period resort operations of Park City in the calculation of EBITDA on which participating contingent payments are made, which is determined on the basis of estimated performance for the years ending July 31, 2021 and July 31, 2022, escalated by an assumed long-term growth factor and discounted to net present value. Fair value is estimated using an option pricing valuation model. As described by management, key assumptions in determining the fair value under this model included Park City EBITDA for the year ending July 31, 2022, an assumed long-term growth rate, discount rate and volatility.

The principal considerations for our determination that performing procedures relating to the fair value measurement of the Contingent Consideration is a critical audit matter are (i) the significant judgment by management when developing the fair value measurement, which in turn led to a high degree of auditor judgment, subjectivity, and effort in performing procedures and evaluating audit evidence related to management's significant assumptions for the Park City EBITDA for the year ending July 31, 2022, assumed long-term growth rate, discount rate, and volatility; and (ii) the audit effort involved the use of professionals with specialized skill and knowledge.

Addressing the matter involved performing procedures and evaluating audit evidence in connection with forming our overall opinion on the consolidated financial statements. These procedures included testing the effectiveness of controls relating to management's fair value measurement of the Contingent Consideration including controls over the Company's significant assumptions. The procedures also included, among others, testing management's process for developing the fair value measurement and evaluating the significant assumptions used by management, related to the Park City EBITDA for the year ending July 31, 2022, assumed long-term growth rate, discount rate, and volatility. Evaluating management's assumptions related to the Park City EBITDA for the year ending July 31, 2022, assumed long-term growth rate, discount rate, and volatility involved evaluating whether the assumptions used by management were reasonable considering (i) the current and past EBITDA performance of Park City; (ii) the impact of the COVID-19 pandemic on the future EBITDA performance of Park City; (iii) the consistency with external market data; and (iv) whether these assumptions were consistent with evidence obtained in other areas of the audit. Professionals with specialized skill and knowledge were used to assist in the evaluation of the Company's discount rate and volatility assumptions.

Acquisition of Peak Resorts - Valuation of Acquired Depreciable Property, Plant, and Equipment

As described in Note 7 to the consolidated financial statements, the Company completed the acquisition of Peak Resorts, Inc. during the year ended July 31, 2020 resulting in the recognition of an aggregate amount of approximately \$427.8 million related to property, plant, and equipment. A substantial portion of the property, plant, and equipment acquired related to depreciable property, plant, and equipment ("Acquired Depreciable PPE"). The process of estimating the fair value of the Acquired Depreciable PPE includes the use of certain estimates and assumptions related to the determination of replacement cost.

The principal considerations for our determination that performing procedures relating to the valuation of the Acquired Depreciable PPE from the Peak Resorts acquisition is a critical audit matter are (i) the high degree of auditor subjectivity and effort in performing procedures over management's valuation of the Acquired Depreciable PPE including the significant assumptions related to the replacement cost; and (ii) the audit effort involved the use of professionals with specialized skill and knowledge.

Addressing the matter involved performing procedures and evaluating audit evidence in connection with forming our overall opinion on the consolidated financial statements. These procedures included testing the effectiveness of controls relating to the acquisition accounting, including controls over management's significant assumptions and data used in the valuation of the Acquired Depreciable PPE. These procedures also included, among others, (i) testing management's process for estimating the fair value of Acquired Depreciable PPE; (ii) testing the completeness and accuracy of the underlying data used to estimate the fair value of the Acquired Depreciable PPE; and (iii) evaluating management's replacement cost assumptions used to estimate the fair value of the Acquired Depreciable PPE. Professionals with specialized skill and knowledge were used to assist in the evaluation of the Company's valuation method and the Company's replacement cost assumptions, including evaluating whether the assumptions used by management were reasonable considering consistency with external market and industry data.

/s/ PricewaterhouseCoopers LLP Denver, Colorado September 24, 2020

We have served as the Company's auditor since 2002.

Vail Resorts, Inc. Consolidated Balance Sheets (In thousands, except per share amounts)

	July 31,				
		2020	2019		
Assets					
Current assets:					
Cash and cash equivalents	\$	390,980 \$	108,850		
Restricted cash		11,106	9,539		
Accounts receivable, net of allowances of \$2,484 and \$724, respectively		106,664	270,896		
Inventories, net of reserves of \$4,447 and \$2,031, respectively		101,856	96,539		
Other current assets		54,482	42,116		
Total current assets		665,088	527,940		
Property, plant and equipment, net (Note 8)		2,192,679	1,842,500		
Real estate held for sale and investment		96,844	101,021		
Goodwill, net (Note 8)		1,709,020	1,608,206		
Intangible assets, net (Note 8)		314,776	306,173		
Operating right-of-use assets (Note 4)		225,744	_		
Deferred charges and other assets		40,081	40,237		
Total assets	\$	5,244,232 \$	4,426,077		
Liabilities and Stockholders' Equity					
Current liabilities:					
Accounts payable and accrued liabilities (Note 8)	\$	499,108 \$	607,857		
Income taxes payable		40,680	62,760		
Long-term debt due within one year (Note 6)		63,677	48,516		
Total current liabilities		603,465	719,133		
Long-term debt, net (Note 6)		2,387,122	1,527,744		
Operating lease liabilities (Note 4)		217,542	_		
Other long-term liabilities (Note 8)		270,245	283,601		
Deferred income taxes, net (Note 11)		234,191	168,759		
Total liabilities		3,712,565	2,699,237		
Commitments and contingencies (Note 13)					
Stockholders' equity:					
Preferred stock, \$0.01 par value, 25,000 shares authorized, no shares issued and outstanding		_	_		
Common stock, \$0.01 par value, 100,000 shares authorized and 46,350 and 46,190 shares issued, respectively		464	461		
Exchangeable shares, \$0.01 par value, 36 and 56 shares issued and outstanding, respectively (Note 5)		_	1		
Additional paid-in capital		1,131,624	1,130,083		
Accumulated other comprehensive loss		(56,837)	(31,730)		
Retained earnings		645,902	759,801		
Treasury stock, at cost; 6,161 and 5,905 shares, respectively (Note 16)		(404,411)	(357,989)		
Total Vail Resorts, Inc. stockholders' equity		1,316,742	1,500,627		
Noncontrolling interests		214,925	226,213		
Total stockholders' equity		1,531,667	1,726,840		
Total liabilities and stockholders' equity	\$	5,244,232 \$	4,426,077		

Vail Resorts, Inc.
Consolidated Statements of Operations
(In thousands, except per share amounts)

Year Ended July 31, 2020 2019 2018 Net revenue: Mountain and Lodging services and other \$ 1,578,463 \$ 1,807,930 \$ 1,584,310 Mountain and Lodging retail and dining 462,933 380.394 423,255 Resort net revenue 1,958,857 2,270,863 2,007,565 Real Estate 4,847 712 3,988 1,963,704 2,271,575 2,011,553 Total net revenue Operating expense (exclusive of depreciation and amortization shown separately below): Mountain and Lodging operating expense 1,019,437 1,101,670 966,566 Mountain and Lodging retail and dining cost of products sold 159,066 190,044 174,105 General and administrative 278,695 251,806 274,415 Resort operating expense 1,457,198 1,566,129 1,392,477 Real Estate, net 9,182 5,609 3,546 Total segment operating expense 1,466,380 1,571,738 1,396,023 Other operating (expense) income: Depreciation and amortization (249,572)(218,117)(204,462)Gain on sale of real property 207 580 515 Asset impairments (Notes 2 & 8) (28,372)Change in fair value of contingent consideration (Note 10) 1,854 2,964 (5,367)Gain (loss) on disposal of fixed assets and other, net 838 (4,620)(664)223,389 Income from operations 476,269 408,817 Interest expense, net (106,721)(79,496)(63,226)Mountain equity investment income, net 1,690 1,960 1,523 Investment income and other, net 1,305 3,086 1,944 Foreign currency loss on intercompany loans (Note 6) (3,230)(8,966)(2,854)Income before (provision) benefit from income taxes 116,433 398,965 340,092 (Provision) benefit from income taxes (Note 11) (7,378)(75,472)61,138 401,230 Net income 109,055 323,493 Net income attributable to noncontrolling interests (10,222)(22,330)(21,332)Net income attributable to Vail Resorts, Inc. \$ 98,833 \$ 301,163 \$ 379,898 Per share amounts (Note 5): Basic net income per share attributable to Vail Resorts, Inc. \$ 2.45 \$ 7.46 \$ 9.40 Diluted net income per share attributable to Vail Resorts, Inc. \$ 2.42 \$ 7.32 \$ 9.13 Cash dividends declared per share \$ 5.28 \$ 6.46 \$ 5.046

Vail Resorts, Inc. Consolidated Statements of Comprehensive Income (In thousands)

Year Ended July 31, 2020 2019 2018 \$ 109,055 \$ Net income 323,493 \$ 401,230 Foreign currency translation adjustments (net of tax of \$0, \$0 and \$1,981, respectively) (9,075)(61,957)(34,287)Change in estimated fair value of hedging instruments (22,510)339,273 Comprehensive income 77,470 289,206 Comprehensive income attributable to noncontrolling interests (3,744)(5,997)(17,546)\$ 73,726 \$ Comprehensive income attributable to Vail Resorts, Inc. 271,660 \$ 333,276

Vail Resorts, Inc. Consolidated Statements of Stockholders' Equity (In thousands, except share amounts)

	Comm	on Stock	Additional Paid in Capital	Accumulated Other Comprehensive Income (Loss)	Retained Earnings	Treasury Stock	Total Vail Resorts, Inc. Stockholders' Equity	Noncontrolling Interests	Total Stockholders' Equity
	Vail Resorts	Exchangeable							
Balance, July 31, 2017	\$ 454	\$ 1	\$1,222,510	\$ 44,395	\$ 550,985	\$(247,189) \$	1,571,156	\$ 227,803	\$ 1,798,959
Comprehensive income:									
Net income	_	_	_	_	379,898	_	379,898	21,332	401,230
Foreign currency translation adjustments, net of tax	_	_	_	(46,622)	_		(46,622)	(15,335)	(61,957)
Total comprehensive income							333,276	5,997	339,273
Stock-based compensation (Note 17)	_	_	19,040	_	_		19,040	_	19,040
Measurement period adjustment	_	_	_	_	_	_	_	(1,776)	(1,776)
Issuance of shares under share award plan, net of shares withheld for employee taxes (Note 17)	6	_	(104,083)	_	_	_	(104,077)	_	(104,077)
Repurchases of common stock (Note 16)	_	_	_	_	_	(25,800)	(25,800)	_	(25,800)
Dividends (Note 5)	_	_	_	_	(204,161)	_	(204,161)	_	(204,161)
Distributions to noncontrolling interests, net	_	_	_	_	_	_	_	(9,795)	(9,795)
Balance, July 31, 2018	460	1	1,137,467	(2,227)	726,722	(272,989)	1,589,434	222,229	1,811,663
Comprehensive income:									
Net income	_	_	_	_	301,163	_	301,163	22,330	323,493
Foreign currency translation adjustments, net of tax	_	_	_	(29,503)	_	_	(29,503)	(4,784)	(34,287)
Total comprehensive income							271,660	17,546	289,206
Stock-based compensation (Note 17)	_	_	19,856	_	_		19,856	_	19,856
Cumulative effect for adoption of revenue standard	_	_	_	_	(7,517)	_	(7,517)	_	(7,517)
Issuance of shares under share award plan, net of shares withheld for employee taxes (Note 17)	1	_	(27,240)	_	_	_	(27,239)	_	(27,239)
Repurchases of common stock (Note 16)	_	_	_	_	_	(85,000)	(85,000)	_	(85,000)
Dividends (Note 5)	_	_	_	_	(260,567)	_	(260,567)	_	(260,567)
Distributions to noncontrolling interests, net	_	_	_	_	_	_	_	(13,562)	(13,562)
Balance, July 31, 2019	461	1	1,130,083	(31,730)	759,801	(357,989)	1,500,627	226,213	1,726,840
Comprehensive income:									
Net income	_	_	_	_	98,833	_	98,833	10,222	109,055
Foreign currency translation adjustments, net of tax	_	_	_	(2,597)	_	_	(2,597)	(6,478)	(9,075)
Change in estimated fair value of hedging instruments	_	_	_	(22,510)	_		(22,510)	_	(22,510)
Total comprehensive income							73,726	3,744	77,470
Stock-based compensation (Note 17)	_	_	21,021	_	_		21,021	_	21,021
Issuance of shares under share award plan, net of shares withheld for employee taxes (Note 17)	2	_	(19,480)	_	_	_	(19,478)	_	(19,478)
Exchangeable share transfers	1	(1)	_	_	_	_	_	_	_
Repurchases of common stock (Note 16)	_	_	_	_	_	(46,422)	(46,422)	_	(46,422)
Dividends (Note 5)	_	_	_	_	(212,732)	_	(212,732)	_	(212,732)
Distributions to noncontrolling interests, net								(15,032)	(15,032)
Balance, July 31, 2020	\$ 464	\$	\$1,131,624	\$ (56,837)	\$ 645,902	\$(404,411) \$	1,316,742	\$ 214,925	\$ 1,531,667

Vail Resorts, Inc. Consolidated Statements of Cash Flows (In thousands)

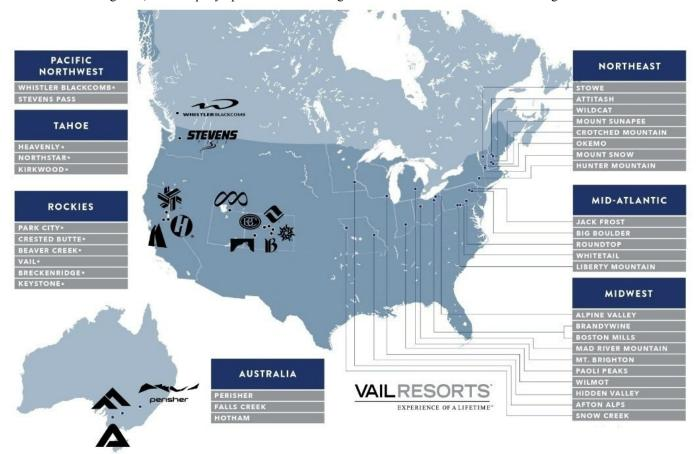
Year Ended July 31, 2020 2019 2018 Cash flows from operating activities: \$ 109,055 \$ 401,230 Net income 323,493 \$ Adjustments to reconcile net income to net cash provided by operating activities: Depreciation and amortization 249,572 218,117 204,462 28,372 Asset impairments Cost of real estate sales 3,684 3,701 19,856 Stock-based compensation expense 21,021 19,040 Deferred income taxes, net 17,435 22,419 (45,770)Canyons obligation accreted interest expense 5,773 5,752 5,723 Change in fair value of contingent consideration (2,964)5,367 (1,854)Foreign currency loss on intercompany loans 3,230 2,854 8,966 Gain on sale of real property (207)(580)(515)Other non-cash income, net (16,674)(13,875)(13,784)Changes in assets and liabilities, net of effects of acquisitions: Accounts receivable, net 167,347 (35,406)(44,261)(963) Inventories, net (1,924)(7,274)Accounts payable and accrued liabilities (82,394)23,296 1,879 Deferred revenue (98,003)35,628 42,007 Income taxes payable - excess tax benefit from share award plans (12,932)(71,077)(8,236)Income taxes payable - other (4,951)38,773 38,453 Other assets and liabilities, net 4,814 8,743 1,249 Net cash provided by operating activities 394,950 634,231 548,486 Cash flows from investing activities: (192,035)(140,611)Capital expenditures (172,334)Acquisition of businesses, net of cash acquired (327,555)(419,044)(1,356)Other investing activities, net 7,150 15,045 7,388 Net cash used in investing activities (492,739) (596,034) (134,579) Cash flows from financing activities: Proceeds from borrowings under Vail Holdings Credit Agreement 892,625 543,625 225,000 Proceeds from borrowings under Whistler Credit Agreement 209,634 26,518 46,513 Proceeds from borrowings under 6.25% Notes 600,000 (235,625)(182,500)Repayments of borrowings under Vail Holdings Credit Agreement (811,875)Repayments of borrowings under Whistler Credit Agreement (204,032)(45,060)(91,941)Employee taxes paid for share award exercises (19,478)(27,239)(104,077)Repurchases of common stock (46,422)(85,000)(25,800)Dividends paid (212,732)(260,567)(204,161)Other financing activities, net (31,487)(16,210)(13,749)Net cash provided by (used in) financing activities 376,233 (99,558) (350,715) Effect of exchange rate changes on cash, cash equivalents and restricted cash 5,253 (5,290)(5,814)Net increase (decrease) in cash, cash equivalents and restricted cash 283,697 (66,651)57,378 Cash, cash equivalents and restricted cash: Beginning of period \$ 118,389 \$ 185,040 \$ 127,662 End of period \$ 402,086 \$ 118,389 \$ 185,040 Cash paid for interest \$ 88,398 \$ 70,888 \$ 53,842 \$ Taxes paid, net 4,134 \$ 27,212 \$ 16,945 Non-cash investing activities: Accrued capital expenditures 15,046 \$ 18,420 \$ 15,638

Notes to Consolidated Financial Statements

1. Organization and Business

Vail Resorts, Inc. ("Vail Resorts") is organized as a holding company and operates through various subsidiaries. Vail Resorts and its subsidiaries (collectively, the "Company") operate in three business segments: Mountain, Lodging and Real Estate. The Company refers to "Resort" as the combination of the Mountain and Lodging segments.

In the Mountain segment, the Company operates the following 37 destination mountain resorts and regional ski areas:



^{*}Denotes a destination mountain resort, which generally receives a meaningful portion of skier visits from long-distance travelers, as opposed to the Company's regional ski areas, which tend to generate skier visits predominantly from their respective local markets.

Additionally, the Mountain segment includes ancillary services, primarily including ski school, dining and retail/rental operations, and for the Company's Australian ski areas, including lodging and transportation operations. Several of the resorts located in the United States ("U.S.") operate primarily on federal land under the terms of Special Use Permits granted by the U.S. Department of Agriculture Forest Service. The operations of Whistler Blackcomb are conducted on land owned by the government of the Province of British Columbia, Canada within the traditional territory of the Squamish and Lil'wat Nations. The operations of the Company's Australian ski areas are conducted pursuant to long-term leases and licenses on land owned by the governments of New South Wales and Victoria, Australia. Okemo, Mount Sunapee and Stowe operate on land leased from the respective states in which the resorts are located and on land owned by the Company.

In the Lodging segment, the Company owns and/or manages a collection of luxury hotels and condominiums under its RockResorts brand; other strategic lodging properties and a large number of condominiums located in proximity to the Company's North American mountain resorts; National Park Service ("NPS") concessionaire properties including the Grand Teton Lodge Company ("GTLC"), which operates destination resorts in Grand Teton National Park; a Colorado resort ground transportation company and mountain resort golf courses.

Vail Resorts Development Company ("VRDC"), a wholly-owned subsidiary, conducts the operations of the Company's Real Estate segment, which owns, develops and sells real estate in and around the Company's resort communities.

The Company's mountain business and its lodging properties at or around the Company's mountain resorts are seasonal in nature with peak operating seasons primarily from mid-November through mid-April in North America. The peak operating season at the Company's Australian resorts, NPS concessionaire properties and golf courses generally occurs from June to early October.

2. Summary of Significant Accounting Policies

Principles of Consolidation — The accompanying Consolidated Financial Statements include the accounts of the Company and its consolidated subsidiaries for which the Company has a controlling financial interest. Investments in which the Company does not have a controlling financial interest, but has significant influence, are accounted for under the equity method. All significant intercompany transactions have been eliminated in consolidation.

Cash and Cash Equivalents — The Company considers all highly liquid investments with maturities of three months or less at the date of purchase to be cash equivalents.

Restricted Cash — The Company considers cash to be restricted when withdrawal or general use is legally restricted. During peak operations of the North American ski season, the Company's restricted cash balance is primarily associated with customer reservations deposits that are required to be held in a trust pursuant to statutory requirements until such reservations are fulfilled.

Accounts receivable — The Company records trade accounts receivable in the normal course of business related to the sale of products or services. The allowance for doubtful accounts is based on a specific reserve analysis and on a percentage of accounts receivable and takes into consideration such factors as historical write-offs, the economic climate and other factors that could affect collectability. Write-offs are evaluated on a case by case basis.

Inventories — The Company's inventories consist primarily of purchased retail goods, food and beverage items and spare parts. Inventories are stated at the lower of cost or net realizable value, determined using primarily an average weighted cost method. The Company records a reserve for estimated shrinkage and obsolete or unusable inventory.

Property, Plant and Equipment — Property, plant and equipment is carried at cost net of accumulated depreciation. Repairs and maintenance are expensed as incurred. Expenditures that improve the functionality of the related asset or extend the useful life are capitalized. When property, plant and equipment is retired or otherwise disposed of, the related gain or loss is included in income from operations. Leasehold improvements are amortized on the straight-line method over the shorter of the remaining lease term or estimated useful life of the asset. Depreciation is calculated on the straight-line method, including property, plant and equipment under capital leases, generally based on the following useful lives:

	Estimated Life in Years
Land improvements	10-35
Buildings and building improvements	7-30
Machinery and equipment	2-30
Furniture and fixtures	3-10
Software	3
Vehicles	3-10

Real Estate Held for Sale and Investment — The Company capitalizes as real estate held for sale and investment the original land acquisition cost, direct construction and development costs, property taxes, interest recorded on costs related to real estate under development and other related costs. Sales and marketing expenses are charged against income in the period incurred. Additionally, sales commission expenses are charged against income in the period that the related revenue from real estate sales is recorded.

Deferred Financing Costs — Certain costs incurred with the issuance of debt and debt securities are capitalized and included as a reduction in the net carrying value of long-term debt, net of accumulated amortization, with the exception of costs incurred related to line-of-credit arrangements, which are included in deferred charges and other assets, net of accumulated amortization. Amortization of such deferred financing costs are recorded to interest expense, net on the Company's Consolidated Statements of Operations over the respective term of the applicable debt instruments. When debt is extinguished prior to its maturity date, the amortization of the remaining unamortized deferred financing costs, or pro-rata portion thereof, is charged to loss on extinguishment of debt.

Goodwill and Intangible Assets — The Company has classified as goodwill the cost in excess of estimated fair value of the net assets of businesses acquired in purchase transactions. The Company's major intangible asset classes are trademarks, water rights, customer lists, property management contracts and Forest Service permits. Goodwill and various indefinite-lived intangible assets, including certain trademarks, water rights and certain property management contracts, are not amortized but are subject to at least annual impairment testing. The Company tests these non-amortizing assets annually (or more often, if necessary) for impairment as of May 1. Amortizable intangible assets are amortized over the shorter of their contractual terms or estimated useful lives.

The testing for impairment consists of a comparison of the estimated fair value of the assets with their net carrying values. If the net carrying amount of the assets exceed its estimated fair value, an impairment will be recognized for indefinite-lived intangibles, including goodwill, in an amount equal to that excess. If the net carrying amount of the assets does not exceed the estimated fair value, no impairment loss is recognized. For the testing of goodwill and other indefinite-lived intangible assets for impairment, the Company performs a qualitative analysis to determine whether it is more likely than not that the fair value of a reporting unit or indefinite-lived intangible asset exceeds the carrying amount, which includes an evaluation as to whether there have been significant changes to macro-economic factors related to the reporting unit or intangible asset that could materially impact fair value. If it is determined, based on qualitative factors, that the fair value of the reporting unit or indefinite-lived intangible asset is more likely than not less than carrying amount, a quantitative impairment test would be required, in which the Company would determine the estimated fair value of its reporting units using discounted cash flow analyses and determine the estimated fair value of its indefinite-lived intangible assets using an income approach.

As a result of the coronavirus (COVID-19) pandemic and the impact it has had on the Company's operations during the year ended July 31, 2020, and the expected continuing impact of the pandemic on future operations, the Company determined that the estimated fair value of its Colorado resort ground transportation company reporting unit within its Lodging segment no longer exceeded its carrying value. As further discussed in Note 8, the Company recognized an impairment of approximately \$28.4 million related to its Colorado resort ground transportation company during the year ended July 31, 2020, which was recorded within asset impairments on the Company's Consolidated Statement of Operations, with a corresponding reduction to goodwill, net of \$25.7 million and to intangible assets, net and property, plant and equipment, net of \$2.7 million. See Note 8, Supplementary Balance Sheet Information, for additional information. The Company determined that there were no other impairments of goodwill, definite and indefinite-lived assets for the years ended July 31, 2020, and that there was no impairment to goodwill and no material impairment to definite or indefinite-lived intangible assets for the years ended July 31, 2019 and 2018.

Long-lived Assets — The Company evaluates potential impairment of long-lived assets and long-lived assets to be disposed of whenever events or changes in circumstances indicate that the net carrying amount of an asset may not be fully recoverable. If the sum of the expected cash flows, on an undiscounted basis, is less than the net carrying amount of the asset, an impairment loss is recognized in the amount by which the net carrying amount of the asset exceeds its estimated fair value. As discussed above, the Company recorded an impairment to long-lived assets related to its Colorado resort ground transportation company during the year ended July 31, 2020. The Company determined that there were no other impairments of long-lived assets for the year ended July 31, 2020, and determined there was no impairment of the net carrying amount of a long-lived asset occurred during the years ended July 31, 2019 and 2018.

Revenue Recognition — The Company's significant accounting policies with regard to revenue recognition are discussed in Note 3, Revenues.

Real Estate Cost of Sales — Costs of real estate transactions include direct project costs, common cost allocations (primarily determined on relative sales value) and sales commission expense. The Company utilizes the relative sales value method to determine cost of sales for condominium units sold within a project when specific identification of costs cannot be reasonably determined.

Foreign Currency Translation — The functional currency of the Company's entities operating outside of the United States is the principal currency of the economic environment in which the entity primarily generates and expends cash, which is generally the local currency. The assets and liabilities of these foreign operations are translated at the exchange rate in effect as of the balance sheet dates. Income and expense items are translated using the weighted average exchange rate for the period. Translation adjustments from currency exchange, including intercompany transactions of a long-term nature, are recorded in accumulated other comprehensive loss as a separate component of stockholders' equity. Intercompany transactions that are not of a long-term nature are reported as gains and losses within "segment operating expense" and for intercompany loans within foreign currency loss on intercompany loans on the Company's Consolidated Statements of Operations.

Reserve Estimates — The Company uses estimates to record reserves for certain liabilities, including medical claims, workers' compensation claims, third-party loss contingencies and property taxes, among other items. The Company estimates the probable costs related to these liabilities that will be incurred and records that amount as a liability in its Consolidated Financial Statements.

Additionally, the Company records, as applicable, receivables related to insurance recoveries for loss contingencies if deemed probable of recovery. These estimates are reviewed and adjusted as the facts and circumstances change. The Company records legal costs related to defending claims as incurred.

Advertising Costs — Advertising costs are expensed at the time such advertising commences. Advertising expense for the years ended July 31, 2020, 2019 and 2018 was \$41.6 million, \$44.6 million and \$39.8 million, respectively, and was recorded within Mountain and Lodging operating expenses on the Company's Consolidated Statement of Operations.

Income Taxes — Income tax expense includes U.S. tax (federal and state) and foreign income taxes. The Company's provision for income taxes is based on pre-tax income, changes in deferred tax assets and liabilities and changes in estimates with regard to uncertain tax positions. Deferred tax assets and liabilities are recorded for the estimated future tax effects of temporary differences between the tax bases of assets and liabilities and amounts reported in the accompanying Consolidated Balance Sheets and for operating loss and tax credit carrybacks or carryforwards. The change in deferred tax assets and liabilities for the period measures the deferred tax provision or benefit for the period. Effects of changes in enacted tax laws on deferred tax assets and liabilities are reflected as adjustments to the tax provision or benefit in the period of enactment. The Company's deferred tax assets have been reduced by a valuation allowance to the extent it is deemed to be more likely than not that some or all of the deferred tax assets will not be realized. The Company recognizes liabilities for uncertain tax positions based on a two-step process. The first step is to evaluate the tax position for recognition by determining if the weight of available evidence indicates that it is "more-likely-than-not" to be sustained, on audit, including resolution of related appeals or litigation processes, if any. The second step requires the Company to estimate and measure the largest tax benefit that is cumulatively greater than 50% likely of being realized upon ultimate settlement. Interest and penalties accrued in connection with uncertain tax positions are recognized as a component of income tax expense. See Note 11 "Income Taxes" for more information.

Fair Value of Financial Instruments — The recorded amounts for cash and cash equivalents, restricted cash, receivables, other current assets and accounts payable and accrued liabilities approximate fair value due to their short-term nature. The fair value of amounts outstanding under the Company's credit agreements and the Employee Housing Bonds (as defined in Note 6, Long-Term Debt) approximate book value due to the variable nature of the interest rate, which is a market rate, associated with the debt. The estimated fair value of the 6.25% Notes (as defined in Note 6, Long-Term Debt) is based on quoted market prices (a Level 2 input). The estimated fair value of the EPR Secured Notes and EB-5 Development Notes (each as defined in Note 6, Long-Term Debt), have been estimated using analyses based on current borrowing rates for debt with similar remaining maturities and ratings (a Level 2 input). The carrying values, including any unamortized premium or discount, and estimated fair values of the 6.25% Notes, EPR Secured Notes and EB-5 Development Notes as of July 31, 2020 are presented below (in thousands):

	July 31, 2020			
		Carrying Value	Estimated Fair Value	
6.25% Notes	\$	600,000	\$	643,500
EPR Secured Notes	\$	137,314	\$	150,628
EB-5 Development Notes	\$	47,833	\$	47,212

Stock-Based Compensation — Stock-based compensation expense is measured at the grant date based upon the estimated fair value of the award and is recognized as expense over the applicable vesting period of the award generally using the straight-line method (see Note 17 "Stock Compensation Plan" for more information), less the amount of forfeited awards which are recorded as they occur. The following table shows total net stock-based compensation expense for the years ended July 31, 2020, 2019 and 2018 included in the Consolidated Statements of Operations (in thousands):

	Year Ended July 31,				
	 2020	2019	2018		
Mountain stock-based compensation expense	\$ 17,410 \$	16,474 \$	15,716		
Lodging stock-based compensation expense	3,399	3,219	3,215		
Real Estate stock-based compensation expense	212	163	109		
Pre-tax stock-based compensation expense	21,021	19,856	19,040		
Less: benefit from income taxes	5,027	4,589	5,406		
Net stock-based compensation expense	\$ 15,994 \$	15,267 \$	13,634		

Concentration of Credit Risk — The Company's financial instruments that are exposed to concentrations of credit risk consist primarily of cash and cash equivalents and restricted cash. The Company places its cash and temporary cash investments in high-

quality credit institutions. The Company does not enter into financial instruments for trading or speculative purposes. Concentration of credit risk with respect to accounts and notes receivables is limited due to the wide variety of customers and markets in which the Company transacts business, as well as their dispersion across many geographical areas. The Company performs ongoing credit evaluations of its customers and generally does not require collateral, but does require advance deposits on certain transactions.

Accounting for Hedging Instruments — From time to time, the Company enters into interest rate swaps (the "Interest Rate Swaps") to hedge the variability in cash flows associated with variable-rate borrowings by converting the floating interest rate to a fixed interest rate. As of July 31, 2020, the Company hedged the future cash flows associated with \$400.0 million of the principal amount outstanding of its Vail Holdings Credit Agreement (as defined in Note 6 "Long-Term Debt"), which were designated as cash flow hedges. The accounting for changes in fair value of hedging instruments depends on the effectiveness of the hedge. In order to qualify for hedge accounting, the underlying hedged item must expose the Company to risks associated with market fluctuations and the financial instrument used must reduce the Company's exposure to market fluctuation throughout the hedge period. Changes in estimated fair value of the Interest Rate Swaps are recorded within change in estimated fair value of hedging instruments on the Company's Consolidated Statements of Comprehensive Income, and such change was recorded as a loss of \$22.5 million during the year ended July 31, 2020. Such amounts are reclassified into interest expense, net from other comprehensive income during the period in which the hedged item affects earnings. As of July 31, 2020, the estimated fair value of the Interest Rate Swaps was a liability of approximately \$22.5 million and was recorded within other long-term liabilities on the Company's Consolidated Balance Sheet, and the impact of the underlying cash flows associated with the Interest Rate Swaps are recorded within interest expense, net on the Company's Consolidated Statements of Operations. See Note 10 "Fair Value Measurements" for more information.

Leases — The Company determines if an arrangement is or contains a lease at inception or modification of the arrangement. An arrangement is or contains a lease if there is one or more assets identified and the right to control the use of any identified asset is conveyed to the Company for a period of time in exchange for consideration. Control over the use of an identified asset means the lessee has both the right to obtain substantially all of the economic benefits from the use of the asset and the right to direct the use of the asset. Generally, the Company classifies a lease as a finance lease if the terms of the agreement effectively transfer control of the underlying asset; otherwise, it is classified as an operating lease. For contracts that contain lease and non-lease components, the Company accounts for these components separately. For leases with terms greater than twelve months, the associated lease right-of-use ("ROU") assets and lease liabilities are recognized at the estimated present value of future lease payments over the lease term at commencement date. The Company's leases do not provide a readily determinable implicit rate; therefore, the Company uses an estimated incremental borrowing rate to discount the future minimum lease payments. For leases containing fixed rental escalation clauses, the escalators are factored into the determination of future minimum lease payments. The Company includes options to extend a lease when it is reasonably certain that such options will be exercised. Lease expense for minimum lease payments is recognized on a straight-line basis over the lease term. See Note 4 "Leases" for more information.

Use of Estimates — The preparation of financial statements in conformity with accounting principles generally accepted in the United States of America ("GAAP") requires management to make estimates and assumptions that affect the reported amounts of assets and liabilities, the disclosure of contingent assets and liabilities at the balance sheet date and the reported amounts of revenue and expenses during the reporting period. Actual results could differ from those estimates.

Recently Issued Accounting Standards

Adopted Standards

In February 2016, the Financial Accounting Standards Board ("FASB") issued Accounting Standards Update ("ASU") No. 2016-02, "Leases (Topic 842)," which supersedes "Leases (Topic 840)." The standard requires lessees to recognize the assets and liabilities arising from all leases on the balance sheet, including those classified as operating leases under previous accounting guidance, and to disclose key information about leasing arrangements. The standard also allows for an accounting policy election not to recognize on the balance sheet lease assets and liabilities for leases with a term of twelve months or less. Under the new guidance, lessees are required to recognize a lease liability and an ROU asset on their balance sheets, while lessor accounting is largely unchanged. In July 2018, the FASB released ASU No. 2018-11, "Leases (Topic 842): Targeted Improvements" which, among other items, provided an additional and optional transition method. Under this method, an entity initially applies the standard at the adoption date, including the election of certain transition reliefs, and recognizes a cumulative effect adjustment to the opening balance of retained earnings in the period of adoption.

The Company adopted ASU No. 2016-02 on August 1, 2019 using the modified retrospective transition method as provided by the standard. In accordance with this transition method, results for reporting periods beginning on August 1, 2019 are presented under the new standard, while prior periods were not adjusted and continue to be reported in accordance with the previously

applicable accounting guidance. The Company has elected the package of practical expedients permitted under the transition guidance which allowed the Company to not reassess: (i) whether any existing or expired contracts are or contain leases; (ii) lease classification of any expired or existing leases; or (iii) initial direct costs for any existing leases. The Company has made an accounting policy election to not record leases on the balance sheet with an initial term of twelve months or less. The Company will recognize those lease payments in the Consolidated Statements of Operations on a straight-line basis over the lease term. Additionally, the Company has elected the practical expedient to not evaluate existing or expired land easements that were not previously accounted for as leases. At adoption, the Company was not able to determine the interest rate implicit in its leases; therefore, for existing operating leases, the lease liability was measured using the Company's estimated incremental borrowing rate. For existing leases, the incremental borrowing rate used was based on the remaining lease term at the adoption date. For leases with minimum lease payments adjusted periodically for inflation, the lease liability was measured using the minimum lease payments adjusted by the inflation index at the adoption date.

On August 1, 2019, as a result of adopting the standard, the Company recorded \$221.8 million of operating ROU assets and \$254.2 million of related total operating lease liabilities in the Consolidated Balance Sheet (of which \$219.3 million was included in operating lease liabilities and \$34.9 million was included in accounts payable and accrued liabilities). As a result of the adoption, the Company reclassified \$32.4 million of unfavorable lease obligations, deferred rent credits and other related amounts to the operating ROU assets balance, primarily from other long-term liabilities, which reduced the amount recognized as operating ROU assets to \$221.8 million. The adoption of the new lease standard did not result in a cumulative effect adjustment to beginning retained earnings, and did not materially affect the Company's Consolidated Statement of Operations or Consolidated Statement of Cash Flows for the year ended July 31, 2020. The Company's Canyons finance lease was not affected by the implementation of this standard as the arrangement is classified and recorded as a finance lease arrangement under both the previous and new accounting guidance.

In April 2020, the FASB issued clarifying guidance on accounting for certain lease concessions related to the effects of the COVID-19 pandemic under ASC Topic 842, allowing companies to make an election to either account for such lease concessions (i) in the period that they occur as though enforceable rights and obligations for those concessions existed (regardless of whether those enforceable rights and obligations for the concessions explicitly exist in the contract) or (ii) ratably over the remainder of the lease term as modifications to the contract. The Company made a policy election to account for such lease concessions as though enforceable rights and obligations to make those concessions existed in the contracts and as a result, will account for concessions in the period in which they occur. This election did not have a material impact on the Company's Consolidated Financial Statements for the year ended July 31, 2020.

Standards Being Evaluated

In March 2020, the FASB issued ASU 2020-04, "Reference Rate Reform (Topic 848): Facilitation of the Effects of Reference Rate Reform on Financial Reporting." The ASU provides optional transition guidance, for a limited time, to companies that have contracts, hedging relationships or other transactions that reference the London Inter-bank Offered Rate ("LIBOR") or another reference rate which is expected to be discontinued because of reference rate reform. The amendments provide optional expedients and exceptions for applying GAAP to contracts, hedging relationships, and other transactions if certain criteria are met. The amendments in this update are effective as of March 12, 2020 through December 31, 2022. The amendments in this update may be applied as of any date from the beginning of an interim period that includes or is subsequent to March 12, 2020, or prospectively from a date within an interim period that includes or is subsequent to March 12, 2020, up to the date that the financial statements are available to be issued. All other amendments should be applied on a prospective basis. The Company is in the process of evaluating the effect that the adoption of this standard will have on its Consolidated Financial Statements.

3. Revenues

Revenue Recognition

The following provides information about the Company's composition of revenue recognized from contracts with customers and other revenues, the performance obligations under those contracts, and the significant judgments made in accounting for those contracts:

• Mountain revenue is derived from a wide variety of sources, including, among other things: lift revenue, which includes sales of lift tickets and pass products; ski school revenue, which includes the revenue derived from ski school operations; dining revenue, which includes both casual and fine dining on-mountain operations; retail sales and equipment rentals; and other on-mountain revenue, which includes private ski club revenue (which includes both club dues and amortization of initiation fees), marketing and internet advertising revenue, municipal services and lodging and transportation operations at the Company's Australian ski areas. Revenue is recognized over time as performance obligations are satisfied

as control of the good or service (e.g. access to ski areas, provision of ski school services, etc.) is transferred to the customer, except for the Company's retail sales and dining operations revenues which are recognized at a point in time when performance obligations are satisfied by transferring control of the underlying goods to the customer. The Company records deferred revenue primarily related to the sale of pass products. Deferred revenue is generally recognized throughout the ski season as the Company's performance obligations are satisfied as control of the service (e.g. access to ski areas throughout the ski season) is transferred to the customer. Transfer of control is based on an estimated number of pass product holder visits relative to total expected visits. Total expected visits are estimated based on historical data, and the Company believes this estimate provides a faithful depiction of its customers' pass product usage. When sufficient historical data to determine usage patterns is not available, such as in the case of new product offerings, deferred revenue is recognized on a straight-line basis throughout the ski season until sufficient historical usage patterns are available. The Company also includes other sources of revenue, primarily related to commercial leasing and employee housing leasing arrangements, within other mountain revenue.

- Lodging revenue is derived from a wide variety of sources, including, among other things: revenue from owned hotel rooms and managed hotel rooms; revenue from hotel dining operations; transportation revenue which relates to the Company's Colorado resort ground transportation operations; and other lodging revenue which includes property management services, managed properties other costs reimbursements, private golf club revenue (which includes both club dues and amortization of initiation fees), and golf course fees. Lodging revenue also includes managed hotel property payroll cost reimbursements related to payroll costs at managed properties where the Company is the employer, which are reimbursed by the owner with no added margin. Therefore, these revenues and corresponding expenses have no net effect on the Company's operating income or net income. Other than revenue from dining operations, lodging revenue is mostly recognized over time as performance obligations are satisfied as control of the service (e.g. nightly hotel room access) is transferred to the customer.
- Real estate revenue primarily relates to the sale of development land parcels. Real estate revenue is generally recognized at a point in time when performance obligations have been satisfied, which is usually upon closing of the sales transaction and in an amount that reflects the consideration to which the Company expects to be entitled.

For certain contracts that have an original term length of one year or less, the Company uses the practical expedient applicable to such contracts and does not consider the time value of money. For contracts with an expected term in excess of one year, the Company has considered the provisions of Topic 606 in determining whether contracts contain a financing component.

The Company presents revenues in the accompanying Consolidated Statements of Operations, net of taxes, when collected from its customers that are remitted or payable to government taxing authorities, except when products are inclusive of taxes where applicable.

As a result of the COVID-19 pandemic, the Company closed its North American destination mountain resorts, regional ski areas and retail stores beginning on March 15, 2020. To encourage the Company's pass product holders to renew their pass purchases for next season following the closures this past spring, the Company announced a credit offer on April 27, 2020 for existing 2019/2020 North American ski season pass product holders to purchase 2020/2021 North American ski season pass products at a discount (the "Credit Offer"). The Credit Offer discounts range from a minimum of 20% to a maximum of 80% for 2019/2020 season pass holders, depending on the number of days the pass holder used their pass product during the 2019/2020 North American ski season and a credit, with no minimum, but up to 80% for multi-day pass products, such as the Epic Day Pass, based on total unused days. For accounting purposes, the Credit Offer constituted a material right to existing 2019/2020 pass product holders to which the Company allocated a transaction price of approximately \$120.9 million. As a result, the Company deferred \$120.9 million of pass product revenue, which would have been recognized as lift revenue during the year ended July 31, 2020. The Company expects to recognize the revenue associated with the Credit Offer in the second and third fiscal quarters of the fiscal year ending July 31, 2021 or the second and third fiscal quarters of the fiscal year ending July 31, 2022. While the Company expects most of this revenue to be recognized during Fiscal 2021, in the event that a pass holder obtains a refund under Epic Coverage for the 2020/2021 ski season and is eligible to utilize their credit toward the purchase of a pass product for the 2021/2022 ski season, a portion of this deferred revenue and related deferred cost will be recognized in Fiscal 2022. In addition, as a result of the pass product revenue deferral, the Company also deferred approximately \$2.9 million of the associated costs of obtaining a contract (primarily credit card processing fees), which will be recognized commensurate with the associated deferred revenue.

The Company estimated the standalone selling price of the Credit Offer by utilizing historical pass holder renewal data to estimate the total amount of credits that are expected to be redeemed. Estimates and assumptions made regarding expected renewal rates impacted the estimate of the transaction price allocated to the Credit Offer and could vary materially from the amount of revenue deferred depending upon actual customer redemptions.

Disaggregation of Revenues

The following table presents net revenues disaggregated by segment and major revenue type for the years ended July 31, 2020, 2019 and 2018 (in thousands):

	Year Ended July 31,					
	2020			2019		2018
Mountain net revenue:						
Lift	\$	913,091	\$	1,033,234	\$	880,293
Ski School		189,131		215,060		189,910
Dining		160,763		181,837		161,402
Retail/Rental		270,299		320,267		296,466
Other		177,159		205,803		194,851
Total Mountain net revenue	\$	1,710,443	\$	1,956,201	\$	1,722,922
Lodging net revenue:						_
Owned hotel rooms	\$	44,992	\$	64,826	\$	65,252
Managed condominium rooms		76,480		86,236		70,198
Dining		38,252		53,730		48,554
Transportation		15,796		21,275		21,111
Golf		17,412		19,648		18,110
Other		44,933		54,617		47,577
		237,865		300,332		270,802
Payroll cost reimbursements		10,549		14,330		13,841
Total Lodging net revenue	\$	248,414	\$	314,662	\$	284,643
Total Resort net revenue	\$	1,958,857	\$	2,270,863	\$	2,007,565
Total Real Estate net revenue		4,847		712		3,988
Total net revenue	\$	1,963,704	\$	2,271,575	\$	2,011,553

Arrangements with Multiple Performance Obligations

Several of the Company's contracts with customers include multiple performance obligations, primarily related to bundled services such as ski school packages, lodging packages and events (e.g. weddings and conferences). For such contracts, revenue is allocated to each distinct and separate performance obligation based on its relative standalone selling price. The standalone selling prices are generally based on observable prices charged to customers or estimated based on historical experience and information.

Contract Balances

Contract liabilities are recorded primarily as deferred revenues when payments are received or due in advance of the Company's performance, including amounts which may be refundable. The deferred revenue balance is primarily related to accounts receivable or cash payments recorded in advance of satisfying the Company's performance obligations related to sales of pass products prior to the start of the ski season, private club initiation fees and other related advance purchase products, including advance purchase lift tickets, multiple-day lift tickets, ski school lessons, equipment rentals and lodging advance deposits. Due to the seasonality of the Company's operations, its largest deferred revenue balances occur during the North American pass product selling window, which generally begins in the fourth quarter of its fiscal year. Deferred revenue balances of a short-term nature were \$256.4 million and \$335.7 million as of July 31, 2020 and 2019, respectively. Deferred revenue balances of a long-term nature, comprised primarily of long-term private club initiation fee revenue, were \$121.9 million and \$124.3 million as of July 31, 2020 and 2019, respectively. For the year ended July 31, 2020, the Company recognized approximately \$266.5 million of revenue that was included in the deferred revenue balance as of July 31, 2019. As of July 31, 2020, the weighted average remaining period over which revenue for unsatisfied performance obligations on long-term private club contracts will be recognized was approximately 16 years.

Contract assets are recorded as trade receivables when the right to consideration is unconditional. Trade receivable balances were \$106.7 million and \$270.9 million as of July 31, 2020 and 2019, respectively. Payments from customers are based on billing terms established in the contracts with customers, which vary by the type of customer, the location and the products or services offered. The term between invoicing and when payment is due is not significant. For certain products or services and customer types, contracts require payment before the products are delivered or services are provided to the customer. Impairment losses related

to contract assets are recognized through the Company's allowance for doubtful accounts analysis. Contract asset write-offs are evaluated on an individual basis.

Costs to Obtain Contracts with Customers

The Company expects that credit card fees and sales commissions paid in order to obtain season ski pass products contracts are recoverable. Accordingly, the Company records these amounts as assets when they are paid prior to the start of the ski season. As of July 31, 2020, \$3.5 million of costs to obtain contracts with customers were recorded within other current assets on the Company's Consolidated Balance Sheet. Deferred credit card fees and sales commissions are amortized commensurate with the recognition of season ski pass revenue. The Company recorded amortization of \$11.0 million, \$10.6 million and \$8.3 million for these costs during the years ended July 31, 2020, 2019 and 2018, respectively, which were recorded within Mountain and Lodging operating expenses on the Company's Consolidated Statement of Operations.

Utilizing the practical expedient provided for under Topic 606, the Company has elected to expense credit card fees and sales commissions related to non-season ski pass products and services as incurred, as the amortization period is generally one year or less for the time between customer purchase and utilization. These fees are recorded within Mountain and Lodging operating expenses on the Company's Consolidated Statements of Operations.

4. Leases

The Company's operating leases consist primarily of commercial and retail space, office space, employee residential units, vehicles and other equipment. The Company determines if an arrangement is or contains a lease at contract inception or modification. The Company's lease contracts generally range from 1 year to 60 years, with some lease contracts containing one or more lease extension options, exercisable at the Company's discretion. The Company generally does not include these lease extension options in the initial lease term as it is not reasonably certain that it will exercise such options at contract inception. In addition, certain lease arrangements contain fixed and variable lease payments. The variable lease payments are primarily contingent rental payments based on: (i) a percentage of revenue related to the leased property; (ii) payments based on a percentage of sales over contractual levels; or (iii) lease payments adjusted for changes in an index or market value. These variable lease payments are typically recognized when the underlying event occurs and are included in operating expenses in the Company's Consolidated Statements of Operations in the same line item as the expense arising from fixed lease payments. The Company's lease agreements may also include non-lease components, such as common area maintenance and insurance, which are accounted for separately. Future lease payments that are contingent and non-lease components are not included in the measurement of the operating lease liability. The Company's lease agreements do not contain any material residual value guarantees or restrictive covenants. Lease expense related to lease payments is recognized on a straight-line basis over the term of the lease.

The Company's leases do not provide a readily determinable implicit rate. As a result, the Company measures the lease liability using an estimated incremental borrowing rate which is intended to reflect the rate of interest the Company would pay on a collateralized basis to borrow an amount equal to the lease payments under similar terms. The Company applies the estimated incremental borrowing rates at a portfolio level based on the economic environment associated with the lease.

The Company uses the long-lived assets impairment guidance to determine recognition and measurement of an ROU asset impairment, if any. The Company monitors for events or changes in circumstances that require a reassessment.

The components of lease expense for the year ended July 31, 2020, were as follows (in thousands):

	Year Ended July 31, 2020
Finance leases:	
Amortization of the finance ROU assets	\$ 9,753
Interest on lease liabilities	\$ 34,035
Operating leases:	
Operating lease expense	\$ 43,303
Short-term lease expense (1)	\$ 13,943
Variable lease expense	\$ 1,583

⁽¹⁾ Short-term lease expense is attributable to leases with terms of 12 months or less which are not included within the Company's Consolidated Balance Sheet.

The following table presents the supplemental cash flow information associated with the Company's leasing activities for the year ended July 31, 2020 (in thousands):

	 r Ended 31, 2020
Cash flow supplemental information:	
Operating cash outflows for operating leases	\$ 55,344
Operating cash outflows for finance leases	\$ 29,311
Financing cash outflows for finance leases	\$ 5,387
Non-cash supplemental information:	
Operating ROU assets obtained in exchange for operating lease obligations	\$ 18,013

Weighted-average remaining lease terms and discount rates are as follows:

	As of July 31, 2020
Weighted-average remaining lease term (in years)	
Operating leases	10.6
Finance leases	42.9
Weighted-average discount rate	
Operating leases	4.5%
Finance leases	10.0%

Future lease payments for operating and finance leases as of July 31, 2020 reflected by fiscal year (August 1 through July 31) are as follows (in thousands):

	O	perating Leases	Finance Leases
2021	\$	47,013 \$	28,818
2022		43,699	29,394
2023		38,353	29,982
2024		34,431	30,582
2025		32,405	31,193
Thereafter		137,501	1,773,855
Total future minimum lease payments		333,402	1,923,824
Less amount representing interest		(79,256)	(1,577,790)
Total lease liabilities	\$	254,146 \$	346,034

The current portion of operating lease liabilities of approximately \$36.6 million as of July 31, 2020 is recorded within accounts payables and accrued liabilities in the Consolidated Balance Sheet. Finance lease liabilities are recorded within long-term debt, net in the Consolidated Balance Sheets.

Future minimum lease payments in accordance with Topic 840 as of July 31, 2019, reflected by fiscal year (August 1 through July 31), were as follows (in thousands):

	Operating Leases	Cap	ital Leases
2020	\$ 44,984	\$	28,253
2021	42,512		28,818
2022	39,440		29,394
2023	34,840		29,982
2024	30,836		30,582
Thereafter	142,526		1,805,048
Total future minimum lease payments	335,138		1,952,077
Less amount representing interest	_		(1,611,816)
Net future minimum lease payments	\$ 335,138	\$	340,261

The Canyons finance lease obligation represents the only material finance lease entered into by the Company and was \$346.0 million as of July 31, 2020, which represents the estimated annual lease payments for the remaining initial 50 year term of the lease assuming annual increases at the floor of 2% and discounted using an interest rate of 10%. As of July 31, 2020, the Company has recorded \$117.8 million of finance lease ROU assets in connection with the Canyons lease, net of \$65.8 million of accumulated amortization, which is included within property, plant and equipment, net in the Company's Consolidated Balance Sheet.

5. Net Income Per Common Share

Earnings per Share

Basic earnings per share ("EPS") excludes dilution and is computed by dividing net income attributable to Vail Resorts stockholders by the weighted-average shares outstanding during the period. Diluted EPS reflects the potential dilution that could occur if securities or other contracts to issue common stock were exercised, resulting in the issuance of shares of common stock that would then share in the earnings of Vail Resorts.

In connection with the Company's acquisition of Whistler Blackcomb in October 2016 (see Note 7, Acquisitions), the Company issued consideration in the form of shares of Vail Resorts common stock (the "Vail Shares") and shares of the Company's whollyowned Canadian subsidiary ("Exchangeco"). Whistler Blackcomb shareholders elected to receive 3,327,719 Vail Shares and 418,095 shares of Exchangeco (the "Exchangeco Shares"). Both Vail Shares and Exchangeco Shares have a par value of \$0.01 per share, and Exchangeco Shares, while outstanding, are substantially the economic equivalent of the Vail Shares and are exchangeable, at any time prior to the seventh anniversary of the closing of the acquisition, into Vail Shares. The Company's calculation of weighted-average shares outstanding includes the Exchangeco Shares.

Presented below is basic and diluted EPS for the years ended July 31, 2020, 2019 and 2018 (in thousands, except per share amounts):

	Year Ended July 31,													
		20	20			2019			20		2018			
		Basic	sic Diluted		В	Basic Dilute		Basic		iluted	В	Basic	Ι	Diluted
Net income per share:														
Net income attributable to Vail Resorts	\$	98,833	\$	98,833	\$ 30	1,163	\$ 3	01,163	\$ 3	79,898	\$	379,898		
Weighted-average shares outstanding		40,227		40,227	۷	10,292		40,292		40,337		40,337		
Weighted-average Exchangeco shares outstanding		46		46		57		57		60		60		
Total Weighted-average shares outstanding		40,273		40,273	2	10,349		40,349		40,397		40,397		
Effect of dilutive securities				565		_		809				1,221		
Total shares		40,273		40,838	۷	10,349		41,158		40,397		41,618		
Net income per share attributable to Vail Resorts, Inc.	\$	2.45	\$	2.42	\$	7.46	\$	7.32	\$	9.40	\$	9.13		

The Company computes the effect of dilutive securities using the treasury stock method and average market prices during the period. The number of shares issuable on the exercise of share based awards that were excluded from the calculation of diluted net income per share because the effect of their inclusion would have been anti-dilutive totaled approximately 2,000, 4,000 and 2,000 for the years ended July 31, 2020, 2019 and 2018, respectively.

Dividends

For the year ended July 31, 2020, the Company paid cash dividends of \$5.28 per share (\$212.7 million in the aggregate). The Company announced on April 1, 2020 that it would be suspending its quarterly dividend for at least the next two quarters, and will be subject to a dividend limitation under the Financial Covenants Temporary Waiver Period of the Vail Holdings Credit Agreement (as defined in Note 6, Long-Term Debt).

6. Long-Term Debt

Long-term debt as of July 31, 2020 and 2019 is summarized as follows (in thousands):

	Maturity		July 31, 2020	July 31, 2019
Vail Holdings Credit Agreement revolver (a)	2024	\$	— \$	208,000
Vail Holdings Credit Agreement term loan (a)	2024		1,203,125	914,375
6.25% Notes (b)	2025		600,000	
Whistler Credit Agreement revolver (c)	2024		58,236	45,454
EPR Secured Notes (d)	2034-2036		114,162	
EB-5 Development Notes (e)	2021		51,500	<u>—</u>
Employee housing bonds (f)	2027-2039		52,575	52,575
Canyons obligation (g)	2063		346,034	340,261
Other (h)	2020-2033		18,616	19,465
Total debt		'	2,444,248	1,580,130
Less: Unamortized premiums, discounts and debt issuance costs (i)			(6,551)	3,870
Less: Current maturities (j)			63,677	48,516
Long-term debt, net		\$	2,387,122 \$	1,527,744

(a) On September 23, 2019, in order to fund the acquisition of Peak Resorts, Inc. ("Peak Resorts"), which included the prepayment of certain portions of the outstanding debt and lease obligations of Peak Resorts contemporaneous with the closing of the transaction (see Note 7, Acquisitions), the Company's wholly-owned subsidiary, Vail Holdings, Inc. ("VHI"), entered into the Second Amendment to the Eighth Amended and Restated Credit Agreement (the "Vail Holdings Credit Agreement"), with Bank of America, N.A., as administrative agent, and other lenders named therein, through which those lenders agreed to provide an additional \$335.6 million in incremental term loans and agreed, on behalf of all lenders, to extend the maturity date for the outstanding term loans and revolver facility under the Vail Holdings Credit Agreement to September 23, 2024. No other material terms of the Vail Holdings Credit Agreement were altered under the amendment.

On April 28, 2020, VHI, certain subsidiaries of the Company, as guarantors, Bank of America, N.A., as administrative agent, and certain Lenders entered into a Third Amendment to the Vail Holdings Credit Agreement (the "Third Amendment"). Pursuant to the Third Amendment, among other terms, VHI is exempt from complying with the Vail Holdings Credit Agreement's maximum leverage ratio and minimum interest coverage ratio financial maintenance covenants for each of the fiscal quarters ending July 31, 2020 through January 31, 2022 (unless VHI makes a one-time irrevocable election to terminate such exemption period prior to such date) (such period, the "Financial Covenants Temporary Waiver Period"), after which VHI will again be required to comply with such covenants starting with the fiscal quarter ending April 30, 2022 (or such earlier fiscal quarter as elected by VHI). After the expiration of the Financial Covenants Temporary Waiver Period:

- the maximum leverage ratio permitted under the maximum leverage ratio financial maintenance covenant reduces each quarter as follows:
 - (A) first full fiscal quarter: 6.25 to 1.00;
 - (B) second full fiscal quarter: 5.75 to 1.00;
 - (C) third full fiscal quarter: 5.25 to 1.00; and
 - (D) fourth full fiscal quarter and for each fiscal quarter thereafter: 5.00 to 1.00.
- the minimum interest coverage ratio permitted under the minimum interest coverage ratio financial maintenance covenant will be 2.00 to 1.00.

In addition, VHI is required to comply with a monthly minimum liquidity test (liquidity is defined as unrestricted cash and temporary cash investments of VRI and its restricted subsidiaries and available commitments under the Vail Holdings Credit Agreement revolver) of not less than \$150.0 million, during the period that began on July 31, 2020 and ending on the date VHI delivers a compliance certificate for the Company and its subsidiaries' first fiscal quarter following the end of the Financial Covenants Temporary Waiver Period.

The Company is prohibited from the following activities during the Financial Covenants Temporary Waiver Period (unless approval is obtained by a majority of the Lenders):

- paying any dividends or making share repurchases, unless (x) no default or potential default exists under the Vail Holdings Credit Agreement and (y) the Company has liquidity (as defined above) of at least \$400.0 million, and the aggregate amount of dividends paid and share repurchases made by the Company during the Financial Covenants Temporary Waiver Period may not exceed \$38.2 million in any fiscal quarter;
- making capital expenditures in excess of \$200.0 million per 12-month period ending January 31, other than non-recurring extraordinary capital expenditures incurred in connection with emergency repairs, life safety repairs or ordinary course maintenance repairs;
- incurring any indebtedness secured by the collateral under the Vail Holdings Credit Agreement other than pursuant to the existing revolving commitments under the Credit Agreement;
- making non-ordinary course investments in unrestricted subsidiaries unless the Company has liquidity (as defined above) of at least \$300.0 million;
- making investments in non-subsidiaries in excess of \$50.0 million in the aggregate; and
- acquiring all or a majority of the capital stock or all or any substantial portion of the assets of any entity or merging or consolidating with another entity.

During the Financial Covenants Temporary Waiver Period, borrowings under the Vail Holdings Credit Agreement, including the term loan facility, bear interest annually at LIBOR plus 2.50% and, for amounts in excess of \$400.0 million, LIBOR is subject to a floor of 0.75%. In addition, pursuant to the Third Amendment, the amount by which we are able to increase availability (under the revolver or in the form of term loans) was increased to an aggregate principal amount not to exceed the greater of (i) \$2.25 billion and (ii) the product of 3.25 and the trailing four-quarter Adjusted EBITDA (as defined in the Credit Agreement).

As of July 31, 2020, the Vail Holdings Credit Agreement consists of a \$500.0 million revolving credit facility and a \$1.2 billion outstanding term loan facility. The term loan facility is subject to quarterly amortization of principal of approximately \$15.6 million (which began in January 2020), in equal installments, for a total of 5% of principal payable in each year and the final payment of all amounts outstanding, plus accrued and unpaid interest due in September 2024. The proceeds of the loans made under the Vail Holdings Credit Agreement may be used to fund the Company's working capital needs, capital expenditures, acquisitions, investments and other general corporate purposes, including the issuance of letters of credit, subject to the Financial Covenants Temporary Waiver Period limitations, as discussed above. Borrowings under the Vail Holdings Credit Agreement, including the term loan facility, bear interest annually at LIBOR plus 2.50% as of July 31, 2020 (2.66%) as of July 31, 2020 for \$400.0 million of borrowings, and for amounts in excess of \$400.0 million in which LIBOR is subject to a floor of 0.75% during the Financial Covenants Temporary Waiver Period, 3.25% as of July 31, 2020). Other than as impacted by the provisions in place during the Financial Covenants Temporary Waiver Period, interest rate margins may fluctuate based upon the ratio of the Company's Net Funded Debt to Adjusted EBITDA on a trailing four-quarter basis. The Vail Holdings Credit Agreement also includes a quarterly unused commitment fee, which is equal to a percentage determined by the Net Funded Debt to Adjusted EBITDA ratio, as each such term is defined in the Vail Holdings Credit Agreement, multiplied by the daily amount by which the Vail Holdings Credit Agreement commitment exceeds the total of outstanding loans and outstanding letters of credit (0.4% as of July 31, 2020). During the year ended July 31, 2020, the Company entered into various interest rate swap agreements to hedge the LIBOR-based variable interest rate component of underlying cash flows of \$400.0 million in principal amount of its Vail Holdings Credit Agreement for the remaining term of the agreement at an effective rate of 1.46%.

(b) On May 4, 2020, the Company completed its offering of \$600 million aggregate principal amount of 6.25% senior notes due 2025 at par (the "Notes"), and a portion of the net proceeds were utilized to pay down the outstanding balance of the revolver component of its Vail Holdings Credit Agreement in its entirety (which will continue to be available to the Company to borrow including throughout the Financial Covenants Temporary Waiver Period) and to pay the fees and expenses associated with the offering, with the remaining net proceeds intended to be used for general corporate purposes.

The Company will pay interest on the Notes on May 15 and November 15 of each year commencing on November 15, 2020. The Notes will mature on May 15, 2025. The Notes are redeemable, in whole or in part, at any time on or after May 15, 2022.

at the redemption prices specified in an Indenture dated as of May 4, 2020 (the "Indenture") plus accrued and unpaid interest. Prior to May 15, 2022, the Company may redeem some or all of the Notes at a redemption price of 100% of the principal amount, plus accrued and unpaid interest, plus a "make-whole" premium as specified in the Indenture. In addition, prior to May 15, 2022, the Company may redeem up to 35% of the aggregate principal amount of the Notes with an amount not to exceed the net cash proceeds from certain equity offerings at the redemption price of 106.25% of the principal amount of the notes to be redeemed, plus accrued and unpaid interest, if any, to, but excluding, the redemption date. The Notes are senior unsecured obligations of the Company, are guaranteed by certain of the Company's domestic subsidiaries, and rank equally in right of payment with existing and future senior indebtedness of the Company and the guarantors (as defined in the Indenture).

The Indenture requires that, upon the occurrence of a Change of Control (as defined in the Indenture), the Company shall offer to purchase all of the outstanding Notes at a purchase price in cash equal to 101% of the outstanding principal amount of the Notes, plus accrued and unpaid interest. If the Company or certain of its subsidiaries dispose of assets, under certain circumstances, the Company will be required to either invest the net cash proceeds from such assets sales in its business within a specified period of time, repay certain senior secured debt or debt of its non-guarantor subsidiaries, or make an offer to purchase a principal amount of the Notes equal to the excess net cash proceeds at a purchase price of 100% of their principal amount, plus accrued and unpaid interest.

The Indenture contains covenants that, among other things, restrict the ability of the Company and the guarantors to incur liens on assets; merge or consolidate with another company or sell, assign, transfer, lease, convey or otherwise dispose of all or substantially all of the Company's assets or engage in Sale and Leaseback Transactions (as defined in the Indenture). The Indenture does not contain any financial maintenance covenants. Certain of the covenants will not apply to the Notes so long as the Notes have investment grade ratings from two specified rating agencies and no event of default has occurred and is continuing under the Indenture. The Indenture includes customary events of default, including failure to make payment, failure to comply with the obligations set forth in the Indenture, certain defaults on certain other indebtedness, certain events of bankruptcy, insolvency or reorganization, and invalidity of the guarantees of the Notes issued pursuant to the Indenture.

- (c) Whistler Mountain Resort Limited Partnership ("Whistler LP") and Blackcomb Skiing Enterprises Limited Partnership ("Blackcomb LP"), together "The WB Partnerships," are party to a credit agreement, dated as of November 12, 2013 (as amended, the "Whistler Credit Agreement"), by and among Whistler LP, Blackcomb LP, certain subsidiaries of Whistler LP and Blackcomb LP party thereto as guarantors (the "Whistler Subsidiary Guarantors"), the financial institutions party thereto as lenders and The Toronto-Dominion Bank, as administrative agent. The Whistler Credit Agreement consists of a C\$300.0 million revolving credit facility, and during the year ended July 31, 2020, the Company entered into an amendment of the Whistler Credit Agreement which extended the maturity date of the revolving credit facility to December 15, 2024. No other material terms of the Whistler Credit Agreement were altered. The WB Partnerships' obligations under the Whistler Credit Agreement are guaranteed by the Whistler Subsidiary Guarantors and are collateralized by a pledge of the capital stock of the Whistler Subsidiary Guarantors and a pledge of substantially all of the assets of Whistler LP, Blackcomb LP and the Whistler Subsidiary Guarantors. In addition, pursuant to the terms of the Whistler Credit Agreement, the WB Partnerships have the ability to increase the commitment amount by up to C\$75.0 million, subject to lender approval. Borrowings under the Whistler Credit Agreement are available in Canadian or U.S. dollars and bear interest annually, subject to an applicable margin based on the WB Partnerships' Consolidated Total Leverage Ratio (as defined in the Whistler Credit Agreement), with pricing as of July 31, 2020, in the case of borrowings (i) in Canadian dollars, at the WB Partnerships' option, either (a) at the Canadian Prime Rate plus 1.25% per annum or (b) by way of the issuance of bankers' acceptances plus 2.25% per annum; and (ii) in U.S. dollars, at the WB Partnerships option, either at (a) the U.S. Base Rate plus 1.25% per annum or (b) Bankers Acceptance Rate plus 2.25% per annum. As of July 31, 2020, all borrowings under the Whistler Credit Agreement were made in Canadian dollars and by way of the issuance of bankers' acceptances plus 2.25% (approximately 2.79% as of July 31, 2020). The Whistler Credit Agreement also includes a quarterly unused commitment fee based on the Consolidated Total Leverage Ratio, which as of July 31, 2020 is equal to 0.5063% per annum. The Whistler Credit Agreement provides for affirmative and negative covenants that restrict, among other things, the WB Partnerships' ability to incur indebtedness and liens, dispose of assets, make capital expenditures, make distributions and make investments. In addition, the Whistler Credit Agreement includes the restrictive financial covenants (leverage ratios and interest coverage ratios) customary for facilities of this type.
- (d) On September 24, 2019, in conjunction with the acquisition of Peak Resorts (see Note 7, Acquisitions), the Company assumed various secured borrowings (the "EPR Secured Notes") under the master credit and security agreements and other related agreements, as amended, (collectively, the "EPR Agreements") with EPT Ski Properties, Inc. and its affiliates ("EPR"). The EPR Secured Notes include the following:
 - i. *The Alpine Valley Secured Note.* The \$4.6 million Alpine Valley Secured Note provides for interest payments through its maturity on December 1, 2034. As of July 31, 2020, interest on this note accrued at a rate of 11.21%.

- ii. *The Boston Mills/Brandywine Secured Note.* The \$23.3 million Boston Mills/Brandywine Secured Note provides for interest payments through its maturity on December 1, 2034. As of July 31, 2020, interest on this note accrued at a rate of 10.75%.
- iii. *The Jack Frost/Big Boulder Secured Note*. The \$14.3 million Jack Frost/Big Boulder Secured Note provides for interest payments through its maturity on December 1, 2034. As of July 31, 2020, interest on this note accrued at a rate of 10.75%.
- iv. *The Mount Snow Secured Note*. The \$51.1 million Mount Snow Secured Note provides for interest payments through its maturity on December 1, 2034. As of July 31, 2020, interest on this note accrued at a rate of 11.78%.
- v. *The Hunter Mountain Secured Note.* The \$21.0 million Hunter Mountain Secured Note provides for interest payments through its maturity on January 5, 2036. As of July 31, 2020, interest on this note accrued at a rate of 8.57%.

The EPR Secured Notes are secured by all or substantially all of the assets of Peak Resorts and its subsidiaries, including mortgages on the Alpine Valley, Boston Mills, Brandywine, Jack Frost, Big Boulder, Mount Snow and Hunter Mountain ski resorts. The EPR Secured Notes bear interest at specified interest rates, as discussed above, which are subject to increase each year by the lesser of (i) three times the percentage increase in the Consumer Price Index or (ii) a capped index (the "Capped CPI Index"), which is 1.75% for the Hunter Mountain Secured Note and 1.50% for all other notes. The EPR Agreements provide for affirmative and negative covenants that restrict, among other things, the ability of Peak Resorts and its subsidiaries to incur indebtedness, dispose of assets, make distributions and make investments. In addition, the EPR Agreements include restrictive covenants, including maximum leverage ratio and consolidated fixed charge ratio. An additional contingent interest payment would be due to EPR if, on a calendar year basis, the gross receipts from the properties securing any of the individual EPR Secured Notes (the "Gross Receipts") are more than the result (the "Interest Quotient") of dividing the total interest charges for the EPR Secured Notes by a specified percentage rate (the "Additional Interest Rate"). In such a case, the additional interest payment would equal the difference between the Gross Receipts and the Interest Quotient multiplied by the Additional Interest Rate. This calculation is made on an aggregated basis for the notes secured by the Jack Frost, Big Boulder, Boston Mills, Brandywine and Alpine Valley ski resorts, where the Additional Interest Rate is 10.0%; on a standalone basis for the note secured by the Company's Mount Snow ski resort, where the Additional Interest Rate is 12.0%; and on a standalone basis for the note secured by the Company's Hunter Mountain ski resort, where the Additional Interest Rate is 8.0%. Peak Resorts does not have the right to prepay the EPR Secured Notes. The EPR Secured Notes were recorded at their estimated fair value in conjunction with the acquisition of Peak Resorts on September 24, 2019. The EPR Agreements grant EPR certain other rights including (i) the option to purchase the Boston Mills, Brandywine, Jack Frost, Big Boulder or Alpine Valley resorts, which is exercisable no sooner than two years and no later than one year prior to the maturity dates of the applicable EPR Secured Note for such properties, with any closings to be held on the applicable maturity dates; and, if EPR exercises the purchase option, EPR will enter into an agreement with the Company for the lease of each acquired property for an initial term of 20 years, plus options to extend the lease for two additional periods of ten years each; (ii) a right of first refusal through 2021, subject to certain conditions, to provide all or a portion of the financing associated with any purchase, ground lease, sale/leaseback, management or financing transaction contemplated by Peak Resorts with respect to any new or existing ski resort properties; and (iii) a right of first refusal through 2021 to purchase the Company's Attitash ski resort in the event the Company were to desire to sell the Attitash ski resort. To date, EPR has not exercised any such purchase options.

In addition, Peak Resorts is required to maintain a debt service reserve account which amounts are applied to fund interest payments and other amounts due and payable to EPR. As of July 31, 2020 the Company had funded the EPR debt service reserve account in an amount equal to approximately \$5.7 million, which was included in other current assets in the Company's Consolidated Balance Sheet.

(e) Peak Resorts serves as the general partner for two limited partnerships, Carinthia Group 1, LP and Carinthia Group 2, LP (together, the "Carinthia Partnerships"), which were formed to raise \$52.0 million through the Immigrant Investor Program administered by the U.S. Citizenship and Immigration Services ("USCIS"), pursuant to the Immigration and Nationality Act (the "EB-5 Program"). The EB-5 Program was created to stimulate the U.S. economy through the creation of jobs and capital investments in U.S. companies by foreign investors. The program allocates immigrant visas to qualified individuals ("EB-5 Investors") seeking lawful permanent resident status based on their investment in a U.S commercial enterprise. On December 27, 2016, Peak Resorts borrowed \$52.0 million from the Carinthia Partnerships to fund two capital projects at Mount Snow. The amounts were borrowed through two loan agreements, which provided \$30.0 million and \$22.0 million (together, the "EB-5 Development Notes"). Amounts outstanding under the EB-5 Development Notes accrue simple interest at a fixed rate of 1.0% per annum until the maturity date, which is December 27, 2021, subject to an extension of up to two additional years at the option of the borrowers, with lender consent. If the maturity date is extended, amounts outstanding under the EB-5 Development Notes will accrue simple interest at a fixed rate of 7.0% per annum during the first year of extension and a fixed rate of 10.0% per annum during the second year of extension. Upon an event of default (as defined), amounts outstanding

under the EB-5 Development Notes shall bear interest at the rate of 5.0% per annum, subject to the extension increases. While the EB-5 Development Notes are outstanding, Peak Resorts is restricted from taking certain actions without the consent of the lenders, including, but not limited to, transferring or disposing of the properties or assets financed with loan proceeds. In addition, Peak Resorts is prohibited from prepaying outstanding amounts owed if such prepayment would jeopardize any of the EB-5 Investors from being admitted to the U.S. via the EB-5 Program.

(f) The Company has recorded the outstanding debt of four Employee Housing Entities (each an "Employee Housing Entity" and collectively the "Employee Housing Entities"): Breckenridge Terrace, Tarnes, BC Housing and Tenderfoot. The proceeds of the Employee Housing Bonds were used to develop apartment complexes designated primarily for use by the Company's seasonal employees at its Colorado mountain resorts. The Employee Housing Bonds are variable rate, interest-only instruments with interest rates tied to LIBOR plus 0% to 0.1% (0.17% to 0.27% as of July 31, 2020).

Interest on the Employee Housing Bonds is paid monthly in arrears and the interest rate is adjusted weekly. No principal payments are due on the Employee Housing Bonds until maturity. Each Employee Housing Entity's bonds were issued in two series. The bonds for each Employee Housing Entity are backed by letters of credit issued under the Vail Holdings Credit Agreement. The table below presents the principal amounts outstanding for the Employee Housing Bonds as of July 31, 2020 (in thousands):

	Maturity (a)	Tranche A		Tranche A Tranche B	
Breckenridge Terrace	2039	\$	14,980 \$	5,000 \$	19,980
Tarnes	2039		8,000	2,410	10,410
BC Housing	2027		9,100	1,500	10,600
Tenderfoot	2035		5,700	5,885	11,585
Total		\$	37,780 \$	14,795 \$	52,575

- (g) On May 24, 2013, VR CPC Holdings, Inc. ("VR CPC"), a wholly-owned subsidiary of the Company, entered into a transaction agreement with affiliate companies of Talisker Corporation ("Talisker") pursuant to which the parties entered into a master lease agreement (the "Lease") and certain ancillary transaction documents on May 29, 2013 related to the former stand-alone Canyons Resort ("Canyons"), pursuant to which the Company assumed the resort operations of the Canyons. The Lease between VR CPC and Talisker has an initial term of 50 years with six 50-year renewal options. The Lease provides for \$25 million in annual payments, which increase each year by an inflation-linked index of CPI less 1% per annum, with a floor of 2%. Vail Resorts has guaranteed the payments under the Lease. The obligation at July 31, 2020 represents future lease payments for the remaining initial lease term of 50 years (including annual increases at the floor of 2%) discounted using an interest rate of 10%, and includes accumulated accreted interest expense of approximately \$40.7 million.
- (h) During the year ended July 31, 2019, the Company completed two real estate sales transactions that were accounted for as financing arrangements as a result of the Company's continuing involvement with the underlying assets that were sold, including but not limited to, the obligation to repurchase finished commercial space from the development projects upon completion. The Company received approximately \$11.2 million of proceeds for these sales transactions during the year ended July 31, 2019, which are reflected within long-term debt, net. Other obligations also consist of a \$3.6 million note outstanding to the Colorado Water Conservation Board, which matures on September 16, 2028, and other financing arrangements. Other obligations, including the Colorado Water Conservation Board note, bear interest at rates ranging from 5.1% to 5.5%.
- (i) In connection with the acquisition of Peak Resorts, the Company estimated the acquisition date fair values of the debt instruments assumed, including the EPR Secured Notes and the EB-5 Development Notes, and recorded any difference between such estimated fair values and the par value of debt instruments as unamortized premiums and discounts, which is amortized and recorded to interest expense, net on the Company's Consolidated Statements of Operations over the respective term of the applicable debt instruments. Additionally, certain costs incurred with regard to the issuance of debt instruments are capitalized and included as a reduction in the net carrying value of long-term debt, net of accumulated amortization, with the exception of costs incurred related to line-of-credit arrangements, which are included in deferred charges and other assets, net of accumulated amortization. Amortization of such deferred financing costs are recorded to interest expense, net on the Company's Consolidated Statements of Operations over the respective term of the applicable debt instruments
- (j) Current maturities represent principal payments due in the next 12 months, and exclude approximately \$6.2 million of proceeds resulting from a real estate transaction accounted for as a financing arrangement, as discussed above, which are expected to be recognized on the Company's Statement of Operations during the year ending July 31, 2021 as a result of the anticipated resolution of continuing involvement, with no associated cash outflow.

Aggregate maturities for debt outstanding, including capital lease obligations, as of July 31, 2020 reflected by fiscal year are as follows (in thousands):

	Total
2021 (1)	\$ 69,827
2022	115,195
2023	63,740
2024	63,796
2025	1,612,120
Thereafter	519,570
Total debt	\$ 2,444,248

(1) Includes approximately \$6.2 million of proceeds resulting from a real estate transaction accounted for as a financing arrangement, as discussed above, which are expected to be recognized on the Company's Statement of Operations during the year ending July 31, 2021 as a result of the anticipated resolution of continuing involvement, with no associated cash outflow.

The Company recorded interest expense of \$106.7 million, \$79.5 million and \$63.2 million for the years ended July 31, 2020, 2019 and 2018, respectively, of which \$1.9 million, \$1.3 million and \$1.3 million, respectively, was amortization of deferred financing costs. The Company was in compliance with all of its financial and operating covenants required to be maintained under its debt instruments for all periods presented.

In connection with the acquisition of Whistler Blackcomb, VHI funded a portion of the purchase price through an intercompany loan to Whistler Blackcomb of \$210.0 million, which was effective as of November 1, 2016 and requires foreign currency remeasurement to Canadian dollars, the functional currency for Whistler Blackcomb. As a result, foreign currency fluctuations associated with the loan are recorded within the Company's results of operations. The Company recognized approximately \$3.2 million, \$2.9 million and \$9.0 million of non-cash foreign currency loss on the intercompany loan to Whistler Blackcomb during the years ended July 31, 2020, 2019 and 2018, respectively, on the Company's Consolidated Statements of Operations.

7. Acquisitions

Peak Resorts

On September 24, 2019, the Company, through a wholly-owned subsidiary, acquired 100% of the outstanding stock of Peak Resorts, Inc. ("Peak Resorts") at a purchase price of \$11.00 per share or approximately \$264.5 million. In addition, contemporaneous with the closing of the transaction, Peak Resorts was required to pay approximately \$70.2 million of certain outstanding debt instruments and lease obligations in order to complete the transaction. Accordingly, the total purchase price, including the repayment of certain outstanding debt instruments and lease obligations, was approximately \$334.7 million, for which the Company borrowed approximately \$335.6 million under the Vail Holdings Credit Agreement (see Note 6, Long-Term Debt) to fund the acquisition, repayment of debt instruments and lease obligations, and associated acquisition related expenses. The newly acquired resorts include: Mount Snow in Vermont; Hunter Mountain in New York; Attitash Mountain Resort, Wildcat Mountain and Crotched Mountain in New Hampshire; Liberty Mountain Resort, Roundtop Mountain Resort, Whitetail Resort, Jack Frost and Big Boulder in Pennsylvania; Alpine Valley, Boston Mills, Brandywine and Mad River Mountain in Ohio; Hidden Valley and Snow Creek in Missouri; and Paoli Peaks in Indiana. The Company assumed the Special Use Permits from the U.S. Forest Service for Attitash, Mount Snow and Wildcat Mountain, and assumed the land leases for Mad River and Paoli Peaks. The acquisition included the mountain operations of the resorts, including base area skier services (food and beverage, retail and rental, lift ticket offices and ski and snowboard school facilities), as well as lodging operations at certain resorts.

The following summarizes the purchase consideration and the preliminary purchase price allocation to estimated fair values of the identifiable assets acquired and liabilities assumed at the date the transaction was effective (in thousands):

	Acquisition Date Estimated Fair Value
Current assets	\$ 19,578
Property, plant and equipment	427,793
Goodwill	135,879
Identifiable intangible assets	19,221
Other assets	16,203
Assumed long-term debt	(184,668)
Other liabilities	(99,275)
Net assets acquired	\$ 334,731

During the three months ended July 31, 2020, the Company recorded measurement period adjustments of approximately \$8.6 million primarily related to the finalization of pre-acquisition period tax returns for Peak Resorts, which decreased deferred income taxes, net (included in other liabilities in the table above) with a corresponding decrease to goodwill, net.

Identifiable intangible assets acquired in the transaction were primarily related to trade names and property management contracts, which had acquisition date estimated fair values of approximately \$15.8 million and \$3.1 million, respectively. The process of estimating the fair value of the depreciable property, plant, and equipment includes the use of certain estimates and assumptions related to replacement cost. The excess of the purchase price over the aggregate estimated fair values of the assets acquired and liabilities assumed was recorded as goodwill. The goodwill recognized is attributable primarily to expected synergies, the assembled workforce of the resorts and other factors, and is not expected to be deductible for income tax purposes. The Company assumed various debt obligations of Peak Resorts, which were recorded at their respective estimated fair values as of the acquisition date (see Note 6, Long-Term Debt). The Company incurred \$3.1 million of acquisition related expenses associated with the transaction which were recorded within Mountain and Lodging operating expense in its Consolidated Statement of Operations for the year ended July 31, 2020. The operating results of Peak Resorts are reported within the Mountain and Lodging segments prospectively from the date of acquisition.

The estimated fair values of assets acquired and liabilities assumed in the acquisition of Peak Resorts are preliminary and are based on the information that was available as of the acquisition date. The Company believes that this information provides a reasonable basis for estimating the fair values of assets acquired and liabilities assumed; however, the Company is obtaining additional information necessary to finalize those estimated fair values. Therefore, the preliminary measurements of estimated fair values reflected are subject to change. The Company expects to finalize the valuation and complete the purchase consideration allocation no later than one year from the acquisition date.

Falls Creek and Hotham Resorts

On April 4, 2019, the Company, through a wholly-owned subsidiary, acquired ski field leases and related infrastructure used to operate two resorts in Victoria, Australia. The Company acquired Australian Alpine Enterprises Holdings Pty. Ltd and all related corporate entities that operate the Falls Creek and Hotham resorts from Living and Leisure Australia Group, a subsidiary of Merlin Entertainments, for a cash purchase price of approximately AU\$178.9 million (\$127.4 million), after adjustments for certain agreed-upon terms, including an increase in the purchase price for operating losses incurred for the period from December 29, 2018 through closing. The acquisition included the mountain operations of both resorts, including base area skier services (ski and snowboard school facilities, retail and rental, reservation and property management operations).

The following summarizes the purchase consideration and the purchase price allocation to estimated fair values of the identifiable assets acquired and liabilities assumed at the date the transaction was effective (in thousands):

	uisition Date imated Fair Value
Current assets	\$ 6,986
Property, plant and equipment	54,889
Goodwill	71,538
Identifiable intangible assets and other assets	5,833
Liabilities	(11,894)
Net assets acquired	\$ 127,352

Identifiable intangible assets acquired in the transaction were primarily related to trade names. The process of estimating the fair value of the property, plant, and equipment includes the use of certain estimates and assumptions related to replacement cost and physical condition at the time of acquisition. The excess of the purchase price over the aggregate estimated fair values of assets acquired and liabilities assumed was recorded as goodwill. The goodwill recognized is attributable primarily to expected synergies, the assembled workforce of Falls Creek and Hotham and other factors. None of the goodwill is expected to be deductible for income tax purposes under Australian tax law. The Company recognized \$4.6 million of acquisition related expenses associated with the transaction, including stamp duty expense of \$2.9 million, within Mountain and Lodging operating expense in its Consolidated Statement of Operations for the year ended July 31, 2019. The operating results of Falls Creek and Hotham are reported within the Mountain segment prospectively from the date of acquisition.

Stevens Pass Resort

On August 15, 2018, the Company, through a wholly-owned subsidiary, acquired Stevens Pass Resort in the State of Washington from Ski Resort Holdings, LLC, an affiliate of Oz Real Estate ("Ski Resort Holdings"), for total cash consideration of \$64.0 million, after adjustments for certain agreed-upon terms. The Company borrowed \$70.0 million on August 15, 2018 under its Vail Holdings Credit Agreement term loan (see Note 6, Long-Term Debt) to fund the transaction and associated acquisition related expenses. The acquisition included the mountain operations of the resort, including base area skier services (food and beverage, retail and rental, lift ticket offices and ski and snowboard school facilities).

The following summarizes the purchase consideration and the purchase price allocation to estimated fair values of the identifiable assets acquired and liabilities assumed at the date the transaction was effective (in thousands):

	Estir	isition Date nated Fair Value
Current assets	\$	752
Property, plant and equipment		34,865
Goodwill		28,878
Identifiable intangible assets		2,680
Deferred income taxes, net		886
Liabilities		(4,029)
Net assets acquired	\$	64,032

The process of estimating the fair value of the property, plant, and equipment includes the use of certain estimates and assumptions related to replacement cost and physical condition at the time of acquisition. The excess of the purchase price over the aggregate estimated fair values of assets acquired and liabilities assumed was recorded as goodwill. The goodwill recognized is attributable primarily to expected synergies, the assembled workforce of Stevens Pass and other factors, and is expected to be deductible for income tax purposes. The Company recognized \$1.2 million of acquisition related expenses associated with the transaction within Mountain and Lodging operating expense in its Consolidated Statement of Operations for the year ended July 31, 2019. The operating results of Stevens Pass are reported within the Mountain segment prospectively from the date of acquisition.

Triple Peaks

On September 27, 2018, the Company, through a wholly-owned subsidiary, acquired Triple Peaks, LLC ("Triple Peaks"), the parent company of Okemo Mountain Resort in Vermont, Crested Butte Mountain Resort in Colorado, and Mount Sunapee Resort in New Hampshire, for a cash purchase price of approximately \$74.1 million, after adjustments for certain agreed-upon terms. In addition, contemporaneous with the closing of the transaction, Triple Peaks paid \$155.0 million to pay the remaining obligations of the leases that all three resorts had with Ski Resort Holdings, with funds provided by the Company. Accordingly, the total purchase price, including the repayment of lease obligations, was \$229.1 million, for which the Company utilized cash on hand and borrowed \$195.6 million under the Vail Holdings Credit Agreement term loan (see Note 6, Long-Term Debt) to fund the transaction and associated acquisition related expenses. The Company obtained a new Special Use Permit from the U.S. Forest Service for Crested Butte, and assumed the state land leases for Okemo and Mount Sunapee. The acquisition included the mountain operations of the resorts, including base area skier services (food and beverage, retail and rental, lift ticket offices and ski and snowboard school facilities).

The following summarizes the purchase consideration and the purchase price allocation to estimated fair values of the identifiable assets acquired and liabilities assumed at the date the transaction was effective (in thousands):

	Acq Es	quisition Date timated Fair Value
Current assets	\$	5,197
Property, plant and equipment		159,799
Goodwill		51,742
Identifiable intangible assets		27,360
Deferred income taxes, net		3,093
Liabilities		(18,098)
Net assets acquired	\$	229,093

Identifiable intangible assets acquired in the transaction were primarily related to property management contracts and trade names. The process of estimating the fair value of the property, plant, and equipment includes the use of certain estimates and assumptions related to replacement cost and physical condition at the time of acquisition. The excess of the purchase price over the aggregate estimated fair values of assets acquired and liabilities assumed was recorded as goodwill. The goodwill recognized is attributable primarily to expected synergies, the assembled workforce of the resorts and other factors, and is expected to be deductible for income tax purposes. The Company recognized \$2.8 million of acquisition related expenses associated with the transaction within Mountain and Lodging operating expense in its Consolidated Statement of Operations for the year ended July 31, 2019. The operating results of Triple Peaks are reported within the Mountain and Lodging segments prospectively from the date of acquisition.

Pro Forma Financial Information

The following presents the unaudited pro forma consolidated financial information of the Company as if the acquisitions of Peak Resorts, Falls Creek and Hotham, Stevens Pass and Triple Peaks were completed at the beginning of the fiscal year preceding the respective fiscal year in which each acquisition occurred. The following unaudited pro forma financial information includes adjustments for (i) depreciation on acquired property, plant and equipment; (ii) amortization of intangible assets recorded at the date of the transactions; (iii) lease expenses incurred by the prior owners which the Company will not be subject to; (iv) transaction and business integration related costs; and (v) interest expense associated with financing the transactions. This unaudited pro forma financial information is presented for informational purposes only and does not purport to be indicative of the results of future operations or the results that would have occurred had the transaction taken place at the beginning of the fiscal year preceding the fiscal year in which each acquisition occurred (in thousands, except per share amounts).

Year Ended July 31,

	2020	2019
Pro forma net revenue	\$ 1,970,363 \$	2,490,809
Pro forma net income attributable to Vail Resorts, Inc.	\$ 100,205 \$	301,234
Pro forma basic net income per share attributable to Vail Resorts, Inc.	\$ 2.49 \$	7.47
Pro forma diluted net income per share attributable to Vail Resorts, Inc.	\$ 2.45 \$	7.32

8. Supplementary Balance Sheet Information

The composition of property, plant and equipment, including capital lease assets, follows (in thousands):

	July 31,		
	 2020	2019	
Land and land improvements	\$ 750,714 \$	619,561	
Buildings and building improvements	1,475,661	1,284,438	
Machinery and equipment	1,361,178	1,160,817	
Furniture and fixtures	308,267	309,271	
Software	104,223	118,815	
Vehicles	80,510	65,556	
Construction in progress	81,967	79,282	
Gross property, plant and equipment	4,162,520	3,637,740	
Accumulated depreciation	(1,969,841)	(1,795,240)	
Property, plant and equipment, net	\$ 2,192,679 \$	1,842,500	

Depreciation expense, which included depreciation of assets recorded under capital leases, for the years ended July 31, 2020, 2019 and 2018 totaled \$243.1 million, \$210.7 million and \$199.2 million, respectively.

The following table summarizes the composition of property, plant and equipment recorded under finance leases as of July 31, 2020 and 2019 (in thousands):

	July 31,		
	 2020	2019	
Land	\$ 31,818 \$	31,818	
Land improvements	49,228	49,228	
Buildings and building improvements	42,160	42,160	
Machinery and equipment	60,384	60,384	
Gross property, plant and equipment	183,590	183,590	
Accumulated depreciation	(65,792)	(56,040)	
Property, plant and equipment, net	\$ 117,798 \$	127,550	

The composition of goodwill and intangible assets follows (in thousands):

		July 31,	
		2020	2019
Goodwill			
Goodwill	\$	1,752,062 \$	1,625,560
Accumulated impairments		(25,688)	_
Accumulated amortization		(17,354)	(17,354)
Goodwill, net	\$	1,709,020 \$	1,608,206
Indefinite-lived intangible assets			
Trademarks	\$	230,000 \$	215,905
Other		41,667	42,166
Total gross indefinite-lived intangible assets	·	271,667	258,071
Accumulated amortization		(24,713)	(24,713)
Indefinite-lived intangible assets, net	\$	246,954 \$	233,358
Amortizable intangible assets			
Trademarks	\$	38,208 \$	42,108
Other		70,772	67,538
Total gross amortizable intangible assets		108,980	109,646
Accumulated amortization		(41,158)	(36,831)
Amortizable intangible assets, net		67,822	72,815
Total gross intangible assets		380,647	367,717
Total accumulated amortization		(65,871)	(61,544)
Total intangible assets, net	\$	314,776 \$	306,173

Amortization expense for intangible assets subject to amortization for the years ended July 31, 2020, 2019 and 2018 totaled \$6.5 million, \$7.4 million and \$5.3 million, respectively, and is estimated to be approximately \$4.3 million annually, on average, for the next five fiscal years.

The changes in the net carrying amount of goodwill allocated between the Company's segments for the years ended July 31, 2020 and 2019 are as follows (in thousands):

		Mountain	Lodging	Goodwill, net
Balance at July 31, 2018	\$	1,407,787 \$	67,899 \$	1,475,686
Acquisitions (including measurement period adjustments)		152,049	_	152,049
Effects of changes in foreign currency exchange rates		(19,529)		(19,529)
Balance at July 31, 2019	·	1,540,307	67,899	1,608,206
Acquisitions (including measurement period adjustments)		135,987	_	135,987
Asset impairments			(25,688)	(25,688)
Effects of changes in foreign currency exchange rates		(9,485)	_	(9,485)
Balance at July 31, 2020	\$	1,666,809 \$	42,211 \$	1,709,020

Asset Impairments

The Company recorded asset impairments during the year ended July 31, 2020 of \$28.4 million, with corresponding reductions to goodwill, net of \$25.7 million and intangible assets, net and property, plant and equipment, net of \$2.7 million. These asset impairments encompass various estimates and assumptions about fair value, which are based predominately on significant unobservable inputs.

As a result of the COVID-19 pandemic and the impact it has had on the Company's operations during the year ended July 31, 2020, and the expected continuing impact of the pandemic on future operations, the Company determined that the estimated fair value of its Colorado resort ground transportation company reporting unit within its Lodging segment no longer exceeded its carrying value. Additionally, the Company determined that certain long-lived assets of its Colorado resort ground transportation company were not recoverable. As a result, the Company recognized impairments of goodwill of approximately \$25.7 million and intangible assets and long-lived assets of \$2.7 million, which were recorded within asset impairments on the Company's Consolidated Statement of Operations during the year ended July 31, 2020.

The Company estimated the fair value of its Colorado resort ground transportation company reporting unit based on an analysis of the present value of future cash flows (an income approach). The significant estimates used in the discounted cash flow model included the Company's weighted average cost of capital for the reporting unit, projected cash flows and the long-term rate of growth, all of which are significant unobservable (Level 3) inputs. The Company's assumptions were based on the actual historical performance of the reporting unit, taking into account the recent weakening of operating results and the expected continuation of operating results for transportation services. As a result of this impairment, the Company's Colorado ground transportation company had no remaining goodwill recorded as of July 31, 2020.

The composition of accounts payable and accrued liabilities follows (in thousands):

	July 31,		
	 2020	2019	
Trade payables	\$ 59,692 \$	96,377	
Deferred revenue	256,402	335,669	
Accrued salaries, wages and deferred compensation	25,588	50,318	
Accrued benefits	43,704	37,797	
Deposits	20,070	32,108	
Operating lease liabilities	36,604	<u> </u>	
Other accruals	57,048	55,588	
Total accounts payable and accrued liabilities	\$ 499,108 \$	607,857	

The composition of other long-term liabilities follows (in thousands):

	July 31,		
		2020	2019
Private club deferred initiation fee revenue	\$	105,108 \$	109,749
Unfavorable lease obligation, net		1,651	19,017
Other long-term liabilities		163,486	154,835
Total other long-term liabilities	\$	270,245 \$	283,601

9. Investments in Affiliates

The Company held the following investments in equity method affiliates as of July 31, 2020:

Equity Method Affiliates	Ownership Interest
Slifer, Smith, and Frampton/Vail Associates Real Estate, LLC ("SSF/VARE")	50%
KRED	50%
Clinton Ditch and Reservoir Company	43%

The Company had total net investments in equity method affiliates of \$10.2 million and \$8.8 million as of July 31, 2020 and 2019, respectively, included within deferred charges and other assets in the accompanying Consolidated Balance Sheets. The amount of retained earnings that represent undistributed earnings of 50% or less owned entities accounted for by the equity method was \$6.5 million and \$5.4 million as of July 31, 2020 and 2019, respectively. During the years ended July 31, 2020, 2019 and 2018, distributions in the amounts of \$0.7 million, \$1.0 million and \$1.5 million, respectively, were received from equity method affiliates.

10. Fair Value Measurements

The Company utilizes FASB issued fair value guidance that establishes how reporting entities should measure fair value for measurement and disclosure purposes. The guidance establishes a common definition of fair value applicable to all assets and liabilities measured at fair value and prioritizes the inputs into valuation techniques used to measure fair value. Accordingly, the Company uses valuation techniques which maximize the use of observable inputs and minimize the use of unobservable inputs when determining fair value. The three levels of the hierarchy are as follows:

Level 1: Inputs that reflect unadjusted quoted prices in active markets that are accessible to the Company for identical assets or liabilities;

Level 2: Inputs include quoted prices for similar assets and liabilities in active and inactive markets or that are observable for the asset or liability either directly or indirectly; and

Level 3: Unobservable inputs which are supported by little or no market activity.

The table below summarizes the Company's cash equivalents, other current assets, Interest Rate Swaps and Contingent Consideration measured at their estimated fair values (all other assets and liabilities measured at fair value are immaterial) (in thousands):

Estimated Fair	Value Measurement as of July 31, 2020

Description	Total	Level 1	Level 2	Level 3
Assets:				
Money Market	\$ 203,158 \$	203,158 \$	— \$	_
Commercial Paper	\$ 2,401 \$	— \$	2,401 \$	_
Certificates of Deposit	\$ 8,208 \$	— \$	8,208 \$	_
Liabilities:				
Interest Rate Swaps	\$ 22,510 \$	— \$	22,510 \$	
Contingent Consideration	\$ 17,800 \$	— \$	— \$	17,800

Estimated Fair Value Measurement as of July 31, 2019

Description	 Total	Level 1	Level 2	Level 3
Assets:				
Money Market	\$ 3,043 \$	3,043 \$	— \$	_
Commercial Paper	\$ 2,401 \$	— \$	2,401 \$	_
Certificates of Deposit	\$ 7,871 \$	— \$	7,871 \$	_
Liabilities:				
Contingent Consideration	\$ 27,200 \$	— \$	— \$	27,200

The Company's cash equivalents, other current assets and Interest Rate Swaps are measured utilizing quoted market prices or pricing models whereby all significant inputs are either observable or corroborated by observable market data. During the year ended July 31, 2020, the Company entered into the Interest Rate Swaps to hedge the LIBOR-based variable interest rate component of \$400.0 million in principal amount of its Vail Holdings Credit Agreement. Changes in the estimated fair value are recognized in change in estimated fair value of hedging instruments on the Company's Consolidated Statements of Comprehensive Income. Such amounts are reclassified into interest expense, net from other comprehensive income during the period in which the hedged item affects earnings. The estimated fair value of the Interest Rate Swaps are included within other long-term liabilities on the Company's Consolidated Balance Sheet as of July 31, 2020.

The changes in Contingent Consideration during the years ended July 31, 2020 and 2019 were as follows (in thousands):

	ntingent sideration
Balance at July 31, 2018	\$ 21,900
Payment	(67)
Change in estimated fair value	5,367
Balance at July 31, 2019	27,200
Payment	(6,436)
Change in estimated fair value	(2,964)
Balance at July 31, 2020	\$ 17,800

The Lease for Park City, as discussed in Note 6, Long-term Debt, provides for participating contingent payments (the "Contingent Consideration") to the landlord of 42% of the amount by which EBITDA for the Park City resort operations, as calculated under the Lease, exceeds approximately \$35 million, as established at the transaction date, with such threshold amount subsequently increased annually by an inflation linked index and a 10% adjustment for any capital improvements or investments made under the Lease by the Company. The estimated fair value of Contingent Consideration includes the future period resort operations of Park City in the calculation of EBITDA on which participating contingent payments are made, which is determined on the basis of estimated performance for the years ending July 31, 2021 and July 31, 2022, escalated by an assumed long-term growth factor and discounted to net present value. The Company estimated the fair value of the Contingent Consideration payments using an option pricing valuation model. Key assumptions included Park City EBITDA for the year ending July 31, 2022, an assumed long-term growth rate, a discount rate of 10.49% and volatility of 17.0%, which are unobservable inputs and thus are considered Level 3 inputs. The Company prepared a sensitivity analysis to evaluate the effect that changes on certain key assumptions would have on the estimated fair value of the Contingent Consideration. A change in the discount rate of 100 basis points or a 5% change in estimated future performance would result in a change in the estimated fair value within the range of approximately \$2.9 million to \$4.1 million.

Contingent Consideration is classified as a liability in our Consolidated Balance Sheets and is remeasured to an estimated fair value at each reporting date until the contingency is resolved. During the year ended July 31, 2020, the Company made a payment to the landlord for Contingent Consideration of approximately \$6.4 million and recorded a decrease in the estimated fair value of approximately \$3.0 million primarily related to changes in the expected Contingent Consideration payments for the year ended July 31, 2020 and the year ending July 31, 2021, and other key assumptions noted above, resulting in an estimated fair value of the Contingent Consideration of \$17.8 million as of July 31, 2020, which is reflected in accounts payable and accrued liabilities and other long-term liabilities in the Consolidated Balance Sheet.

11. Income Taxes

The Company is subject to taxation in U.S. federal, state, and local jurisdictions and various non-U.S. jurisdictions, including Australia and Canada. The Company's effective tax rate is impacted by the tax laws, regulations, practices and interpretations in the jurisdictions in which it operates and may fluctuate significantly from period to period depending on, among other things, the geographic mix of the Company's profits and losses, changes in tax laws and regulations or their application and interpretation, the outcome of tax audits and changes in valuation allowances associated with the Company's deferred tax assets.

On March 27, 2020, in response to the COVID-19 pandemic, the U.S. government enacted legislation commonly referred to as the Coronavirus Aid, Relief, and Economic Security Act (the "CARES Act"). The CARES Act includes various amendments to the U.S. tax code that impacted the Company's accounting and reporting for income taxes during the year ended July 31, 2020, and the Company expects these amendments will continue to impact its accounting and reporting for income taxes in the future. The primary provisions of the CARES Act that the Company has been impacted by include:

• allowing a carryback of the entire amount of eligible Federal net operating losses ("NOLs") generated in calendar years 2018, 2019 and 2020 for up to five years prior to when such losses were incurred, representing a change from previous rules under the Tax Cuts & Jobs Act of 2017 (the "TCJA"), in which NOLs could not be carried back to prior years and utilization was limited to 80% of taxable income in future years. Under the CARES Act, the Company was permitted to carry back its pre-existing NOLs to tax years prior to the enactment of the TCJA and obtain an incremental benefit of \$3.8 million related to the differential in federal tax rates between years that NOLs were generated and years that the NOLs will be carried back to;

- treatment of certain qualified improvement property ("QIP") as 15-year property and allowing such QIP placed in service
 after December 31, 2017 to be eligible for bonus depreciation, which could incrementally add to its pre-existing NOLs;
- increases in the allowable business interest deduction from 30% of adjusted taxable income to 50% of adjusted taxable income for calendar years 2019 and 2020.

The CARES Act also provides refundable employee retention credits and defers the requirement to remit the employer-paid portion of social security payroll taxes. As a result, during the year ended July 31, 2020, the Company recorded a benefit of approximately \$9.6 million, which primarily offset Mountain and Lodging operating expense as a result of wages paid to employees who were not providing services. Additionally, the Company deferred payment of the employer-paid portion of social security payroll taxes through the end of calendar year 2020 and will remit such amounts in equal installments during calendar years 2021 and 2022.

The Company also recognized a benefit of approximately \$8.5 million during the year ended July 31, 2020 as a result of the recent Canada Emergency Wage Subsidy and Australian JobKeeper legislation for its Canadian and Australian employees, which primarily offset Mountain and Lodging operating expense.

U.S. and foreign components of income before (provision) benefit from income taxes is as follows (in thousands):

	Year Ended July 31,			
	2020	2019	2018	
U.S.	\$ 89,838 \$	306,323 \$	264,379	
Foreign	26,595	92,642	75,713	
Income before income taxes	\$ 116,433 \$	398,965 \$	340,092	

Deferred income taxes reflect the net tax effects of temporary differences between the carrying amounts of assets and liabilities for financial reporting purposes and income tax purposes. Significant components of the Company's deferred tax liabilities and assets are as follows (in thousands):

	July 31 ,	
	2020	2019
Deferred income tax liabilities:		
Fixed assets	\$ 216,016 \$	153,182
Intangible assets	86,509	73,146
Operating lease right of use assets	53,727	_
Other	13,709	13,425
Total	369,961	239,753
Deferred income tax assets:		
Canyons obligation	14,997	13,922
Stock-based compensation	10,313	9,620
Investment in Partnerships	12,400	13,281
Deferred compensation and other accrued benefits	9,918	10,674
Contingent Consideration	4,468	6,771
Unfavorable lease obligation, net	285	4,896
Net operating loss carryforwards and other tax credits	13,205	5,631
Operating lease liabilities	60,838	_
Other, net	21,427	18,850
Total	147,851	83,645
Valuation allowance for deferred income taxes	(5,330)	(5,365)
Deferred income tax assets, net of valuation allowance	142,521	78,280
Net deferred income tax liability	\$ 227,440 \$	161,473

The components of deferred income taxes recognized in the Consolidated Balance Sheets are as follows (in thousands):

	 July 31,			
	2020	2019		
Deferred income tax asset	\$ 6,751 \$	7,286		
Deferred income tax liability	234,191	168,759		
Net deferred income tax liability	\$ 227,440 \$	161,473		

Significant components of the provision (benefit) from income taxes are as follows (in thousands):

	Year Ended July 31,			
		2020	2019	2018
Current:				
Federal	\$	(13,467) \$	24,309 \$	(43,366)
State		(731)	8,539	9,562
Foreign		4,141	20,205	18,436
Total current		(10,057)	53,053	(15,368)
Deferred:	,			_
Federal		12,597	16,983	(45,922)
State		4,266	5,282	2,941
Foreign		572	154	(2,789)
Total deferred		17,435	22,419	(45,770)
Provision (benefit) from income taxes	\$	7,378 \$	75,472 \$	(61,138)

A reconciliation of the income tax provision (benefit) from continuing operations and the amount computed by applying the United States federal statutory income tax rate to income before income taxes is as follows:

	Year Ended July 31,		
	2020	2019	2018
At U.S. federal income tax rate	21.0 %	21.0 %	26.8 %
State income tax, net of federal benefit	3.5 %	2.8 %	3.0 %
Change in uncertain tax positions	(3.8)%	(1.6)%	<u> </u>
Change in valuation allowance	— %	— %	0.3 %
Excess tax benefits related to stock-based compensation	(7.1)%	(3.0)%	(20.9)%
Impacts of the Tax Act and other legislative changes	(3.2)%	— %	(24.7)%
Noncontrolling interests	(2.4)%	(1.5)%	(1.7)%
Foreign rate differential	(2.4)%	0.4 %	(1.5)%
Other	0.7 %	0.8 %	0.7 %
Effective tax rate	6.3 %	18.9 %	(18.0)%

A reconciliation of the beginning and ending amount of unrecognized tax benefits associated with uncertain tax positions, excluding associated deferred tax benefits and accrued interest and penalties, if applicable, is as follows (in thousands):

	Year Ended July 31,			
		2020	2019	2018
Balance, beginning of year	\$	72,222 \$	78,242 \$	76,111
Additions for tax positions of prior years		16,654	11,520	12,394
Lapse of statute of limitations		(18,577)	(17,540)	(10,263)
Balance, end of year	\$	70,299 \$	72,222 \$	78,242

As of July 31, 2020, the Company's unrecognized tax benefits associated with uncertain tax positions relate to the treatment of the Talisker lease payments as payments of debt obligations and that the tax basis in Canyons goodwill is deductible, and are included within "other long-term liabilities" in the accompanying Consolidated Balance Sheets.

During the year ended July 31, 2020, the Company experienced a reduction in the uncertain tax positions due to the lapse of the statute of limitations of \$18.6 million, which was partially offset with an increase to the uncertain tax position of \$16.7 million. Interest and penalties associated with the statute of limitations lapse were approximately \$3.1 million. The Company is not aware of any tax positions for which it is reasonably possible that the total amounts of unrecognized tax benefits will change materially in the next twelve months. Additionally, the Company expects a reduction to its uncertain tax positions for the fiscal year ending July 31, 2021, due to the lapse of the statute of limitations. As of July 31, 2020 and 2019, accrued interest and penalties, net of tax, was \$6.2 million and \$6.3 million, respectively. For the years ended July 31, 2020, 2019 and 2018, the Company recognized income tax (benefit) expense of (\$0.1 million), \$1.1 million and \$1.6 million of interest (benefit) expense and penalties, net of tax, respectively.

The Company's major tax jurisdictions in which it files income tax returns are the U.S. federal jurisdiction, various state jurisdictions, Australia, and Canada. The Company is no longer subject to U.S. federal examinations for tax years prior to 2015. With few exceptions, the Company is no longer subject to examination by various U.S. state jurisdictions for tax years prior to 2014. Additionally, the Company is no longer subject to audits for the tax years prior to 2015 for Australia and Canada.

The Company has NOL carryforwards totaling \$58.6 million, primarily comprised of \$49.8 million of federal and state NOLs as a result of the acquisition of Peak Resorts in September 2019 that will expire beginning July 31, 2032, \$4.9 million of historical state NOLs that will expire by July 31, 2032 and non-U.S. NOLs of \$3.9 million that will carry forward indefinitely. In connection with Peak Resorts' initial public offering in November 2014, as well as the Company's acquisition of Peak Resorts in September 2019, Peak Resorts had two ownership changes pursuant to the provisions of the Tax Reform Act of 1986. As a result, the Company's usage of its eligible Federal NOL carryforwards will be limited each year by these ownership changes; however, management believes the full benefit of those carryforwards will be realized prior to their respective expiration dates. As of July 31, 2020, the Company has recorded a valuation allowance on \$3.9 million of the historical non-U.S. NOL carryforwards, as the Company has determined that it is more likely than not that the associated NOL carryforwards will not be realized. Additionally, the Company has foreign tax credit carryforwards of \$4.2 million on foreign tax credit carryforwards, as the Company has determined that it is more likely than not that these foreign tax credit carryforwards will not be realized.

The Company may be required to record additional valuation allowances if, among other things, adverse economic conditions, including those caused by the COVID-19 pandemic, negatively impact the Company's ability to realize its deferred tax assets. Evaluating and estimating the Company's tax provision, current and deferred tax assets and liabilities and other tax accruals requires significant management judgment. The Company intends to indefinitely reinvest undistributed earnings, if any, in its Canadian foreign subsidiaries. It is not practical at this time to determine the income tax liability related to any remaining undistributed earnings.

12. Related Party Transactions

The Company has the right to appoint four of nine directors of the Beaver Creek Resort Company of Colorado ("BCRC"), a non-profit entity formed for the benefit of property owners and certain others in Beaver Creek. The Company has a management agreement with the BCRC, renewable for one-year periods, to provide management services on a fixed fee basis. Management fees and reimbursement of operating expenses paid to the Company under its agreement with the BCRC during the years ended July 31, 2020, 2019 and 2018 were \$8.3 million, \$9.6 million and \$9.2 million, respectively.

13. Commitments and Contingencies

Metropolitan Districts

The Company credit-enhances \$6.3 million of bonds issued by Holland Creek Metropolitan District ("HCMD") through a \$6.4 million letter of credit issued under the Vail Holdings Credit Agreement. HCMD's bonds were issued and used to build infrastructure associated with the Company's Red Sky Ranch residential development. The Company has agreed to pay capital improvement fees to Red Sky Ranch Metropolitan District ("RSRMD") until RSRMD's revenue streams from property taxes are sufficient to meet debt service requirements under HCMD's bonds. The Company recorded a liability of \$2.1 million and \$2.0 million, primarily within other long-term liabilities in the accompanying Consolidated Balance Sheets, as of July 31, 2020 and 2019, respectively, with respect to the estimated present value of future RSRMD capital improvement fees. The Company estimates that it will make capital improvement fee payments under this arrangement through the year ending July 31, 2031.

Guarantees/Indemnifications

As of July 31, 2020, the Company had various other letters of credit outstanding totaling \$75.5 million, consisting of \$53.4 million to support the Employee Housing Bonds and \$22.1 million primarily for workers' compensation, a wind energy purchase agreement and insurance-related deductibles. The Company also had surety bonds of \$9.6 million as of July 31, 2020, primarily to provide collateral for its U.S. workers compensation self-insurance programs.

In addition to the guarantees noted above, the Company has entered into contracts in the normal course of business that include certain indemnifications under which it could be required to make payments to third parties upon the occurrence or non-occurrence of certain future events. These indemnities include indemnities related to licensees in connection with third-parties' use of the Company's trademarks and logos, liabilities associated with the infringement of other parties' technology and software products, liabilities associated with the use of easements, liabilities associated with employment of contract workers and the Company's use of trustees, and liabilities associated with the Company's use of public lands and environmental matters. The duration of these indemnities generally is indefinite and generally do not limit the future payments the Company could be obligated to make.

As permitted under applicable law, the Company and certain of its subsidiaries have agreed to indemnify their directors and officers over their lifetimes for certain events or occurrences while the officer or director is, or was, serving the Company or its subsidiaries in such a capacity. The maximum potential amount of future payments the Company could be required to make under these indemnification agreements is unlimited; however, the Company has a director and officer insurance policy that should enable the Company to recover a portion of any amounts paid.

Unless otherwise noted, the Company has not recorded any significant liabilities for the letters of credit, indemnities and other guarantees noted above in the accompanying Consolidated Financial Statements, either because the Company has recorded on its Consolidated Balance Sheets the underlying liability associated with the guarantee, the guarantee is with respect to the Company's own performance and is therefore not subject to the measurement requirements as prescribed by GAAP, or because the Company has calculated the estimated fair value of the indemnification or guarantee to be immaterial based on the current facts and circumstances that would trigger a payment under the indemnification clause. In addition, with respect to certain indemnifications it is not possible to determine the maximum potential amount of liability under these potential obligations due to the unique set of facts and circumstances likely to be involved in each particular claim and indemnification provision. Historically, payments made by the Company under these obligations have not been material.

As noted above, the Company makes certain indemnifications to licensees for their use of the Company's trademarks and logos. The Company does not record any liabilities with respect to these indemnifications.

Commitments

The operations of Northstar are conducted on land and with operating assets owned by affiliates of EPR Properties, a real-estate investment trust, primarily under operating leases which were assumed in the acquisition of Northstar by the Company. The leases provide for the payment of a minimum annual base rent over the lease term which is recognized on a straight-line basis over the remaining lease term from the date of assumption. In addition, the leases provide for the payment of percentage rent of certain gross revenues generated at the property over a revenue threshold which is incrementally adjusted annually. The initial term of the leases expires in fiscal 2027 and allows for three 10-year extensions at the Company's option. The operations of Perisher are conducted on land under a license and lease granted by the Office of Environment and Heritage, an agency of the New South Wales government, which initially commenced in 2008, and which the Company assumed in its acquisition of Perisher. The lease and license has a term that expires in fiscal 2048 and allows for an option to renew for an additional 20 years. The lease and license provide for the payment of an initial minimum annual base rent, with annual CPI increases, and percentage rent of certain gross revenue generated at the property. The operations of Falls Creek and Hotham are conducted on land under leases granted by the Governor of the State of Victoria, Australia and its dependencies, which initially commenced in 1991 and 1992, respectively, which the Company assumed in its acquisition of Falls Creek and Hotham in April 2019. The leases have terms that expire in fiscal 2041 for Falls Creek and fiscal 2058 for Hotham, and provide for the payment of rent with both a fixed and variable component. The operations of Mad River Mountain is conducted on land under a lease granted by EPT Mad River, Inc., which initially commenced in 2005, which the Company assumed in its acquisition of Peak Resorts in September 2019. The lease has a term that expires in the year ending July 31, 2035, and provides for the payment of an initial minimum annual base rent, with annual CPI increases, and percentage rent of certain gross revenue generated at the property. Additionally, the Company has entered into strategic long-term season pass alliance agreements with third-party mountain resorts in which the Company has committed to pay minimum revenue guarantees over the remaining terms of these agreements.

The Company has executed or assumed as lessee other operating leases for the rental of office and commercial space, employee residential units and land primarily through fiscal 2079. Certain of these leases have renewal terms at the Company's option, escalation clauses, rent holidays and leasehold improvement incentives. Rent holidays and rent escalation clauses are recognized on a straight-line basis over the lease term. Leasehold improvement incentives are recorded as leasehold improvements and amortized over the shorter of their economic lives or the term of the lease. For the years ended July 31, 2020, 2019 and 2018, the Company recorded lease expense (including Northstar, Perisher, Falls Creek & Hotham and Mad River Mountain), excluding executory costs, related to these agreements of \$58.8 million, \$57.8 million and \$52.8 million, respectively, which is included in the accompanying Consolidated Statements of Operations. See Note 4 "Leases" for additional information regarding the Company's leasing arrangements.

Self Insurance

The Company is self-insured for claims under its U.S. health benefit plans and for the majority of workers' compensation claims in the U.S. Workers compensation claims in the U.S. are subject to stop loss policies. The self-insurance liability related to workers' compensation is determined actuarially based on claims filed. The self-insurance liability related to claims under the Company's U.S. health benefit plans is determined based on analysis of actual claims. The amounts related to these claims are included as a component of accrued benefits in accounts payable and accrued liabilities (see Note 8, Supplementary Balance Sheet Information).

Legal

The Company is a party to various lawsuits arising in the ordinary course of business. Management believes the Company has adequate insurance coverage and/or has accrued for all loss contingencies for asserted and unasserted matters deemed to be probable losses and estimable. As of July 31, 2020 and 2019, the accruals for the above loss contingencies were not material individually or in the aggregate.

14. Segment and Geographic Area Information

Segment Information

The Company has three reportable segments: Mountain, Lodging and Real Estate. The Company refers to "Resort" as the combination of the Mountain and Lodging segments. The Mountain segment includes the operations of the Company's mountain resorts/ski areas and related ancillary activities. The Lodging segment includes the operations of the Company's owned hotels, RockResorts, NPS concessionaire properties, condominium management, Colorado resort ground transportation operations and mountain resort golf operations. The Real Estate segment owns, develops and sells real estate in and around the Company's resort communities. The Company's reportable segments, although integral to the success of the others, offer distinctly different products and services and require different types of management focus. As such, these segments are managed separately.

The Company reports its segment results using Reported EBITDA (defined as segment net revenue less segment operating expenses, plus or minus segment equity investment income or loss, and for the Real Estate segment, plus gain or loss on sale of real property). The Company reports segment results in a manner consistent with management's internal reporting of operating results to the chief operating decision maker (Chief Executive Officer) for purposes of evaluating segment performance.

Items excluded from Reported EBITDA are significant components in understanding and assessing financial performance. Reported EBITDA should not be considered in isolation or as an alternative to, or substitute for, net income, net change in cash and cash equivalents or other financial statement data presented in the Consolidated Financial Statements as indicators of financial performance or liquidity.

The Company utilizes Reported EBITDA in evaluating the performance of the Company and in allocating resources to its segments. Mountain Reported EBITDA consists of Mountain net revenue less Mountain operating expense plus or minus Mountain equity investment income or loss. Lodging Reported EBITDA consists of Lodging net revenue less Lodging operating expense. Real Estate Reported EBITDA consists of Real Estate net revenue less Real Estate operating expense plus gain or loss on sale of real property. All segment expenses include an allocation of corporate administrative expense. Assets are not used to evaluate performance, except as shown in the table below. The accounting policies specific to each segment are the same as those described in Note 2 "Summary of Significant Accounting Policies."

Following is key financial information by reportable segment which is used by management in evaluating performance and allocating resources (in thousands):

	Year Ended July 31,			
		2020	2019	2018
Net revenue:				
Lift	\$	913,091 \$	1,033,234 \$	880,293
Ski school		189,131	215,060	189,910
Dining		160,763	181,837	161,402
Retail/rental		270,299	320,267	296,466
Other		177,159	205,803	194,851
Total Mountain net revenue		1,710,443	1,956,201	1,722,922
Lodging		248,414	314,662	284,643
Total Resort net revenue		1,958,857	2,270,863	2,007,565
Real Estate		4,847	712	3,988
Total net revenue	\$	1,963,704 \$	2,271,575 \$	2,011,553
Segment operating expense:				
Mountain	\$	1,212,053 \$	1,279,567 \$	1,132,840
Lodging		245,145	286,562	259,637
Total Resort operating expense		1,457,198	1,566,129	1,392,477
Real Estate, net		9,182	5,609	3,546
Total segment operating expense	\$	1,466,380 \$	1,571,738 \$	1,396,023
Gain on sale of real property	\$	207 \$	580 \$	515
Mountain equity investment income, net	\$	1,690 \$	1,960 \$	1,523
Reported EBITDA:				
Mountain	\$	500,080 \$	678,594 \$	591,605
Lodging		3,269	28,100	25,006
Resort		503,349	706,694	616,611
Real Estate		(4,128)	(4,317)	957
Total Reported EBITDA	\$	499,221 \$	702,377 \$	617,568
Real estate held for sale and investment	\$	96,844 \$	101,021 \$	99,385
Reconciliation of net income attributable to Vail Resorts, Inc. to Total Reported EBITDA:				
Net income attributable to Vail Resorts, Inc.	\$	98,833 \$	301,163 \$	379,898
Net income attributable to noncontrolling interests		10,222	22,330	21,332
Net income		109,055	323,493	401,230
Provision (benefit) from income taxes		7,378	75,472	(61,138)
Income before provision (benefit) from income taxes		116,433	398,965	340,092
Depreciation and amortization		249,572	218,117	204,462
Asset impairments		28,372	_	_
(Gain) loss on disposal of fixed assets and other, net		(838)	664	4,620
Change in fair value of contingent consideration		(2,964)	5,367	(1,854)
Investment income and other, net		(1,305)	(3,086)	(1,944)
Foreign currency loss on intercompany loans		3,230	2,854	8,966
Interest expense, net		106,721	79,496	63,226
Total Reported EBITDA	\$	499,221 \$	702,377 \$	617,568

Geographic Information

Net revenue and property, plant and equipment, net by geographic region are as follows (in thousands):

	Year Ended July 31,					
Net revenue	 2020	2019	2018			
U.S.	\$ 1,655,961 \$	1,865,062 \$	1,610,323			
International (1)	307,743	406,513	401,230			
Total net revenue	\$ 1,963,704 \$	2,271,575 \$	2,011,553			

	July 31 ,		
Property, plant and equipment, net	 2020	2019	
U.S.	\$ 1,759,692 \$	1,381,378	
International (1)	432,987	461,122	
Total property, plant and equipment, net	\$ 2,192,679 \$	1,842,500	

⁽¹⁾ The only individual international country (i.e. except the U.S.) to account for more than 10% of the Company's revenue and property plant and equipment, net was Canada accounted for \$223.3 million, \$308.1 million, and \$321.0 million of revenue for the years ended July 31, 2020, 2019 and 2018, respectively, and for \$291.7 million and \$319.4 million of property, plant and equipment, net as of July 31, 2020 and 2019, respectively.

15. Selected Quarterly Financial Data (Unaudited)

(in thousands, except per share amounts)	Full Year	Fourth Quarter	Third Quarter	Second Quarter	First Quarter
Total net revenue	\$ 1,963,704	\$ 77,209 \$	694,087	\$ 924,638	\$ 267,770
Income (loss) from operations	\$ 223,389	\$ (170,046) \$	218,232	\$ 310,733	\$ (135,530)
Net income (loss)	\$ 109,055	\$ (157,965) \$	159,831	\$ 217,018	\$ (109,829)
Net income (loss) attributable to Vail Resorts, Inc.	\$ 98,833	\$ (153,608) \$	152,546	\$ 206,370	\$ (106,475)
Basic net income (loss) per share attributable to Vail Resorts, Inc.	\$ 2.45	\$ (3.82) \$	3.79	\$ 5.12	\$ (2.64)
Diluted net income (loss) per share attributable to Vail Resorts, Inc.	\$ 2.42	\$ (3.82) \$	3.74	\$ 5.04	\$ (2.64)

Year Ended July 31, 2019

					~ .	
(in thousands, except per share amounts)		Full Year	Fourth Quarter	Third Quarter	Second Quarter	First Quarter
Total net revenue	\$	2,271,575	\$ 244,006 \$	957,987	\$ 849,578	\$ 220,004
Income (loss) from operations	\$	476,269	\$ (120,582) \$	422,598	\$ 301,848	\$ (127,595)
Net income (loss)	\$	323,493	\$ (92,301) \$	308,530	\$ 217,990	\$ (110,726)
Net income (loss) attributable to Vail Resorts, Inc.	\$	301,163	\$ (89,525) \$	292,134	\$ 206,349	\$ (107,795)
Basic net income (loss) per share attributable to Vail Resorts, Inc.	\$	7.46	\$ (2.22) \$	7.26	\$ 5.12	\$ (2.66)
Diluted net income (loss) per share attributable to Vail Resorts, Inc.	\$	7.32	\$ (2.22) \$	7.12	\$ 5.02	\$ (2.66)

16. Share Repurchase Program

On March 9, 2006, the Company's Board of Directors approved a share repurchase program, authorizing the Company to repurchase up to 3,000,000 Vail Shares. On July 16, 2008, the Company's Board of Directors increased the authorization by an additional 3,000,000 Vail Shares, and on December 4, 2015, the Company's Board of Directors increased the authorization by an additional 1,500,000 Vail Shares for a total authorization to repurchase shares of up to 7,500,000 Vail Shares. During the year ended July 31, 2020, the Company repurchased 256,418 Vail Shares (at a total cost of \$46.4 million). During the year ended July 31, 2019, the Company repurchased 353,007 Vail Shares (at a total cost of \$85.0 million). During the year ended July 31, 2018, the Company repurchased 115,422 Vail Shares (at a total cost of \$25.8 million). Since inception of this stock repurchase program through July 31, 2020, the Company has repurchased 6,161,141 shares at a cost of approximately \$404.4 million. As of July 31, 2020, 1,338,859 Vail Shares remained available to repurchase under the existing share repurchase program, which has no expiration date. Vail Shares purchased pursuant to the repurchase program will be held as treasury shares and may be used for issuance under the Company's employee share award plan.

17. Stock Compensation Plan

The Company has a share award plan (the "Plan") which has been approved by the Company's stockholders. Under the Plan, up to 4.4 million shares of common stock could be issued in the form of options, stock appreciation rights, restricted shares, restricted share units, performance shares, performance share units, dividend equivalents or other share-based awards to employees, directors or consultants of the Company or its subsidiaries or affiliates. The terms of awards granted under the Plan, including exercise price, vesting period and life, are set by the Compensation Committee of the Board of Directors. All share-based awards (except for restricted shares and restricted share units) granted under the Plan have a life of ten years. Most awards vest ratably over three years; however, some have been granted with different vesting schedules. Of the awards outstanding, none have been granted to non-employees (except those granted to non-employee members of the Board of Directors of the Company) under the Plan. At July 31, 2020, approximately 3.2 million share based awards were available to be granted under the Plan.

The fair value of stock-settled stock appreciation rights ("SARs") granted in the years ended July 31, 2020, 2019 and 2018 were estimated on the date of grant using a lattice-based option valuation model that applies the assumptions noted in the table below. A lattice-based model considers factors such as exercise behavior, and assumes employees will exercise equity awards at different times over the contractual life of the equity awards. As a lattice-based model considers these factors, and is more flexible, the Company considers it to be a better method of valuing equity awards than a closed-form Black-Scholes model. Because lattice-based option valuation models incorporate ranges of assumptions for inputs, those ranges are disclosed. Expected volatility is based on historical volatility of the Company's stock. The Company uses historical data to estimate equity award exercises and employee terminations within the valuation model; separate groups of employees that have similar historical exercise behavior are considered separately for valuation purposes. The expected term of equity awards granted is derived from the output of the option valuation model and represents the period of time that equity awards granted are expected to be outstanding; the range given below results from certain groups of employees exhibiting different behavior. The risk-free rate for periods within the contractual life of the equity award is based on the United States Treasury yield curve in effect at the time of grant.

	Y	Year Ended July 31	! ,
	2020	2019	2018
Expected volatility	29.7%	38.6%	40.0%
Expected dividends	2.8%	2.1%	2.0%
Expected term (average in years)	6.5-7.1	6.0-6.6	5.8-6.4
Risk-free rate	1.8-2.0%	2.4-2.9%	1.2-2.3%

The Company records actual forfeitures related to unvested awards upon employee terminations.

A summary of aggregate SARs award activity under the Plan as of July 31, 2020, 2019 and 2018, and changes during the years then ended is presented below (in thousands, except exercise price and contractual term):

	Awards	F	Weighted- Average Exercise Price	Weighted- Average Remaining Contractual Term		Aggregate Intrinsic Value
Outstanding at August 1, 2017	2,290	\$	59.12		· ·	
Granted	86	\$	237.86			
Exercised	(1,049)	\$	33.25			
Forfeited or expired	(3)	\$	172.03			
Outstanding at July 31, 2018	1,324	\$	91.01		'	
Granted	80	\$	293.82			
Exercised	(219)	\$	49.09			
Forfeited or expired	(14)	\$	217.58			
Outstanding at July 31, 2019	1,171	\$	111.12			
Granted	146	\$	245.26			
Exercised	(247)	\$	67.19			
Forfeited or expired	(9)	\$	252.75			
Outstanding at July 31, 2020	1,061	\$	138.59	5.0 years	\$	75,736
Vested and expected to vest at July 31, 2020	1,042	\$	136.66	4.9 years	\$	75,736
Exercisable at July 31, 2020	846	\$	108.73	4.1 years	\$	75,736

The weighted-average grant-date estimated fair value of SARs granted during the years ended July 31, 2020, 2019 and 2018 was \$58.25, \$98.19 and \$78.07, respectively. The total intrinsic value of SARs exercised during the years ended July 31, 2020, 2019 and 2018 was \$35.0 million, \$41.2 million and \$213.8 million, respectively. The Company had 91,000, 131,000 and 169,000 SARs that vested during the years ended July 31, 2020, 2019 and 2018, respectively. These awards had a total estimated fair value of \$2.6 million, \$15.2 million and \$18.5 million at the date of vesting for the years ended July 31, 2020, 2019 and 2018, respectively.

A summary of the status of the Company's nonvested SARs as of July 31, 2020 and changes during the year then ended is presented below (in thousands, except fair value amounts):

	Awards	Ğı	nted-Average rant-Date air Value
Outstanding at July 31, 2019	168	\$	80.75
Granted	146	\$	58.25
Vested	(91)	\$	71.57
Forfeited	(8)	\$	79.23
Nonvested at July 31, 2020	215	\$	69.45

A summary of the status of the Company's nonvested restricted share units as of July 31, 2020 and changes during the year then ended is presented below (in thousands, except fair value amounts):

	Awards	Ğ	hted-Average rant-Date air Value
Nonvested at July 31, 2019	126	\$	230.10
Granted	83	\$	217.46
Vested	(63)	\$	216.07
Forfeited	(16)	\$	229.97
Nonvested at July 31, 2020	130	\$	228.77

The Company granted 83,000 restricted share units during the year ended July 31, 2020 with a weighted-average grant-date estimated fair value of \$217.46. The Company granted 68,000 restricted share units during the year ended July 31, 2019 with a weighted-average grant-date estimated fair value of \$264.44. The Company granted 77,000 restricted share units during the year ended July 31, 2018 with a weighted-average grant-date estimated fair value of \$215.14. The Company had 63,000, 102,000 and 101,000 restricted share units that vested during the years ended July 31, 2020, 2019 and 2018, respectively. These units had a total estimated fair value of \$14.8 million, \$28.8 million and \$23.5 million at the date of vesting for the years ended July 31, 2020, 2019 and 2018, respectively.

As of July 31, 2020, there was \$25.9 million of total unrecognized compensation expense related to nonvested share-based compensation arrangements granted under the Plan, of which \$15.7 million, \$9.0 million and \$1.2 million of expense is expected to be recognized in the years ending July 31, 2021, 2022 and 2023, respectively, assuming no share-based awards are granted in the future or forfeited. The tax benefit realized or expected to be realized from SARs exercised and restricted stock units vested was \$12.3 million, \$16.3 million and \$79.7 million for the years ended July 31, 2020, 2019 and 2018, respectively.

The Company has a policy of using either authorized and unissued shares or treasury shares, including shares acquired by purchase in the open market, to satisfy equity award exercises.

18. Retirement and Profit Sharing Plans

The Company maintains a defined contribution retirement plan (the "Retirement Plan"), qualified under Section 401(k) of the Internal Revenue Code, for its U.S. employees. Under this Retirement Plan, U.S. employees are eligible to make before-tax contributions on the first day of the calendar month following the later of: (i) their employment commencement date or (ii) the date they turn 21. Participants may contribute up to 100% of their qualifying annual compensation up to the annual maximum specified by the Internal Revenue Code. When the Company participates in 401(k) contribution matching, it matches an amount equal to 50% of each participant's contribution up to 6% of a participant's bi-weekly qualifying compensation starting the pay period containing the first day of the month after obtaining the later of: (i) 12 months of employment with at least 1,000 service hours from the commencement date or (ii) if 1,000 hours within the first 12 months was not completed, then after the employee completed a cumulative 1,500 service hours. On April 1, 2020, the Company announced a temporary six month suspension of its 401(k) contribution matching as a result of the impacts of the COVID-19 pandemic and resulting resort closures. Additionally, the Company's matching contribution is entirely discretionary and may be reduced or eliminated at any time.

Total Retirement Plan expense recognized by the Company for the years ended July 31, 2020, 2019 and 2018 was \$5.8 million, \$7.9 million and \$6.9 million, respectively.

ITEM 9. CHANGES IN AND DISAGREEMENTS WITH ACCOUNTANTS ON ACCOUNTING AND FINANCIAL DISCLOSURE.

None.

ITEM 9A. CONTROLS AND PROCEDURES.

Disclosure Controls and Procedures

Management of the Company, including the Chief Executive Officer ("CEO") and Chief Financial Officer ("CFO"), have evaluated the effectiveness of the Company's disclosure controls and procedures as of the end of the period covered by this Form 10-K. The term "disclosure controls and procedures" means controls and other procedures established by the Company that are designed to ensure that information required to be disclosed by the Company in the reports that it files or submits under the Exchange Act is recorded, processed, summarized and reported within the time periods specified in the SEC's rules and forms. Disclosure controls and procedures include, without limitation, controls and procedures designed to ensure that information required to be disclosed by the Company in the reports that it files or submits under the Exchange Act is accumulated and communicated to the Company's management, including its CEO and CFO, as appropriate, to allow timely decisions regarding required disclosure.

Based upon their evaluation of the Company's disclosure controls and procedures, the CEO and the CFO concluded that, as of the end of the period covered by this Form 10-K, the disclosure controls are effective to provide reasonable assurance that information required to be disclosed by the Company in the reports that it files or submits under the Exchange Act is accumulated and communicated to management, including the CEO and CFO, as appropriate, to allow timely decisions regarding required

disclosure and are effective to provide reasonable assurance that such information is recorded, processed, summarized and reported within the time periods specified by the SEC's rules and forms.

The Company, including its CEO and CFO, does not expect that the Company's controls and procedures will prevent or detect all error and all fraud. A control system, no matter how well conceived or operated, can provide only reasonable, not absolute, assurance that the objectives of the control system are met.

Management's Annual Report on Internal Control Over Financial Reporting

The report of management required by this item is contained in Item 8. of this Form 10-K under the caption "Management's Report on Internal Control over Financial Reporting."

Attestation Report of the Independent Registered Public Accounting Firm

The attestation report required by this item is contained in Item 8. of this Form 10-K under the caption "Report of Independent Registered Public Accounting Firm."

Changes in Internal Control Over Financial Reporting

There were no changes in the Company's internal control over financial reporting during the quarter ended July 31, 2020 that have materially affected, or are reasonably likely to materially affect, the Company's internal control over financial reporting.

During the year ended July 31, 2020, the Company implemented certain internal controls in connection with its adoption of the new lease accounting standard. There were no other changes in the Company's internal control over financial reporting that occurred during its most recent fiscal year that have materially affected, or are reasonably likely to materially affect, the Company's internal control over financial reporting.

ITEM 9B. OTHER INFORMATION.

None.

PART III

We expect to file with the SEC in October 2020 (and, in any event, not later than 120 days after the close of our last fiscal year), a definitive Proxy Statement, pursuant to SEC Regulation 14A in connection with our Annual Meeting of Shareholders to be held in December 2020.

ITEM 10. DIRECTORS, EXECUTIVE OFFICERS AND CORPORATE GOVERNANCE.

The information required by this item is incorporated herein by reference from the Company's definitive Proxy Statement for the 2020 annual meeting of stockholders under the sections entitled "Information with Respect to Nominees," "Management" and "Corporate Governance."

ITEM 11. EXECUTIVE COMPENSATION.

The information required by this item is incorporated herein by reference from the Company's definitive Proxy Statement for the 2020 annual meeting of stockholders under the section entitled "Executive Compensation."

ITEM 12. SECURITY OWNERSHIP OF CERTAIN BENEFICIAL OWNERS AND MANAGEMENT AND RELATED STOCKHOLDER MATTERS.

The information required by this item is incorporated herein by reference from the Company's definitive Proxy Statement for the 2020 annual meeting of stockholders under the sections entitled "Security Ownership of Directors and Executive Officers," "Information as to Certain Stockholders" and "Executive Compensation - Securities Authorized for Issuance under Equity Compensation Plans."

ITEM 13. CERTAIN RELATIONSHIPS AND RELATED TRANSACTIONS, AND DIRECTOR INDEPENDENCE.

The information required by this item is incorporated herein by reference from the Company's definitive Proxy Statement for the 2020 annual meeting of stockholders under the sections entitled "Determinations Regarding Independence" and "Transactions with Related Persons."

ITEM 14. PRINCIPAL ACCOUNTING FEES AND SERVICES.

The information required by this item is incorporated herein by reference from the Company's definitive Proxy Statement for the 2020 annual meeting of stockholders under the section entitled "Proposal 2. Ratification of the Selection of Independent Registered Public Accounting Firm."

PART IV

ITEM 15. EXHIBITS, FINANCIAL STATEMENT SCHEDULES.

- a) Index to Financial Statements.
 - (1) See Item 8. "Financial Statements and Supplementary Data" for the index to the Financial Statements.
 - (2) Schedules have been omitted because they are not required or not applicable, or the required information is shown in the financial statements or notes to the financial statements.
 - (3) See the Index to Exhibits below.

The following exhibits are either filed or furnished herewith (as applicable) or, if so indicated, incorporated by reference to the documents indicated in parentheses, which have previously been filed or furnished (as applicable) with the Securities and Exchange Commission.

Posted Exhibit Number	Description
2.1	Transaction Agreement, dated as of May 24, 2013, between VR CPC Holdings, Inc. and ASC Utah LLC, Talisker Land Holdings, LLC, Talisker Canyons Lands LLC, Talisker Canyons Leaseco LLC, American Skiing Company Resort Properties LLC, Talisker Canyons Propco LLC and Talisker Canyons Finance Co LLC. (Incorporated by reference to Exhibit 2.1 on Form 8-K of Vail Resorts, Inc. filed on May 30, 2013) (File No. 001-09614).
2.2	Purchase and Sale Agreement, dated as of September 11, 2014, between VR CPC Holdings, Inc. and Greater Park City Company, Powdr Corp., Greater Properties, Inc., Park Properties, Inc. and Powdr Development Company. (Incorporated by reference to Exhibit 2.1 on Form 10-Q of Vail Resorts, Inc. for the quarter ended October 31, 2014) (File No. 001-09614).
2.3	Arrangement Agreement, dated as of August 5, 2016, between Vail Resorts, Inc., 1068877 B.C. Ltd. and Whistler Blackcomb Holdings Inc. (Incorporated by reference to Exhibit 2.1 on Form 8-K of Vail Resorts, Inc. filed on August 8, 2016) (File No. 001-09614).
2.4	Agreement and Plan of Merger, dated as of July 20, 2019, by and among Vail Holdings, Inc., VRAD Holdings, Inc. and Peak Resorts, Inc., and solely with respect to Section 9.14, Vail Resorts, Inc. (Incorporated by reference to Exhibit 2.1 on Form 8-K of Vail Resorts, Inc. filed on July 22, 2019) (File No. 001-09614).
3.1	Amended and Restated Certificate of Incorporation of Vail Resorts, Inc., dated January 5, 2005. (Incorporated by reference to Exhibit 3.1 on Form 10-Q of Vail Resorts, Inc. for the quarter ended January 31, 2005)(File No. 001-09614).
3.2	Certificate of Amendment of Amended and Restated Certificate of Incorporation of Vail Resorts, Inc., dated December 7, 2011. (Incorporated by reference to Exhibit 3.1 on Form 8-K of Vail Resorts, Inc. filed on December 8, 2011) (File No. 001-09614).
3.3	Certificate of Designations of Special Voting Preferred Stock of Vail Resorts, Inc., dated October 17, 2016. (Incorporated by reference to Exhibit 3.1 on Form 8-K of Vail Resorts, Inc. filed on October 17, 2016) (File No. 001-09614).

Posted Exhibit Number	Description
3.4	Amended and Restated Bylaws of Vail Resorts, Inc., dated December 7, 2011. (Incorporated by reference to Exhibit 3.2 on Form 8-K of Vail Resorts, Inc. filed on December 8, 2011) (File No. 001-09614).
4.1	Indenture, dated May 4, 2020, by and among Vail Resorts, Inc., the Guarantors named therein and U.S. Bank National Association, as Trustee (Incorporated by reference to Exhibit 4.1 of Form 8-K of Vail Resorts, Inc. filed on May 4, 2020) (File No. 001-09614).
10.1	Forest Service Unified Permit for Heavenly ski area, dated April 29, 2002 (File No. 001-09614).
10.2(a)	Forest Service Unified Permit for Keystone ski area, dated December 30, 1996. (Incorporated by reference to Exhibit 99.2(a) on Form 10-Q of Vail Resorts, Inc. for the quarter ended October 31, 2002) (File No. 001-09614).
10.2(b)	Amendment No. 2 to Forest Service Unified Permit for Keystone ski area. (Incorporated by reference to Exhibit 99.2(b) on Form 10-Q of Vail Resorts, Inc. for the quarter ended October 31, 2002) (File No. 001-09614).
10.2(c)	Amendment No. 3 to Forest Service Unified Permit for Keystone ski area. (Incorporated by reference to Exhibit 10.3 (c) on Form 10-K of Vail Resorts, Inc. for the year ended July 31, 2005) (File No. 001-09614).
10.2(d)	Amendment No. 4 to Forest Service Unified Permit for Keystone ski area. (Incorporated by reference to Exhibit 10.3 (d) on Form 10-K of Vail Resorts, Inc. for the year ended July 31, 2005) (File No. 001-09614).
10.2(e)	Amendment No. 5 to Forest Service Unified Permit for Keystone ski area. (Incorporated by reference to Exhibit 10.3 (e) on Form 10-K of Vail Resorts, Inc. for the year ended July 31, 2005) (File No. 001-09614).
10.3(a)	Forest Service Unified Permit for Breckenridge ski area, dated December 31, 1996. (Incorporated by reference to Exhibit 99.3(a) on Form 10-Q of Vail Resorts, Inc. for the quarter ended October 31, 2002) (File No. 001-09614).
10.3(b)	Amendment No. 1 to Forest Service Unified Permit for Breckenridge ski area. (Incorporated by reference to Exhibit 99.3(b) on Form 10-Q of Vail Resorts, Inc. for the quarter ended October 31, 2002) (File No. 001-09614).
10.3(c)	Amendment No. 2 to Forest Service Unified Permit for Breckenridge ski area. (Incorporated by reference to Exhibit 10.4 (c) on Form 10-K of Vail Resorts, Inc. for the year ended July 31, 2005) (File No. 001-09614).
10.3(d)	Amendment No. 3 to Forest Service Unified Permit for Breckenridge ski area. (Incorporated by reference to Exhibit 10.4 (d) on Form 10-K of Vail Resorts, Inc. for the year ended July 31, 2005) (File No. 001-09614).
10.3(e)	Amendment No. 4 to Forest Service Unified Permit for Breckenridge ski area. (Incorporated by reference to Exhibit 10.4 (e) on Form 10-K of Vail Resorts, Inc. for the year ended July 31, 2005) (File No. 001-09614).
10.3(f)	Amendment No. 5 to Forest Service Unified Permit for Breckenridge ski area. (Incorporated by reference to Exhibit 10.4(f) on Form 10-Q of Vail Resorts, Inc. for the quarter ended January 31, 2006) (File No. 001-09614).
10.4(a)	Forest Service Unified Permit for Beaver Creek ski area. (Incorporated by reference to Exhibit 99.4(a) on Form 10-Q of Vail Resorts, Inc. for the quarter ended October 31, 2002) (File No. 001-09614).
10.4(b)	Exhibits to Forest Service Unified Permit for Beaver Creek ski area. (Incorporated by reference to Exhibit 99.4(b) on Form 10-Q of Vail Resorts, Inc. for the quarter ended October 31, 2002) (File No. 001-09614).
10.4(c)	Amendment No. 1 to Forest Service Unified Permit for Beaver Creek ski area. (Incorporated by reference to Exhibit 10.5(c) on Form 10-K of Vail Resorts, Inc. for the year ended July 31, 2005) (File No. 001-09614).
10.4(d)	Amendment No. 2 to Forest Service Unified Permit for Beaver Creek ski area. (Incorporated by reference to Exhibit 10.5(d) on Form 10-K of Vail Resorts, Inc. for the year ended July 31, 2005) (File No. 001-09614).
10.4(e)	Amendment to Forest Service Unified Permit for Beaver Creek ski area. (Incorporated by reference to Exhibit 10.5(e) on Form 10-K of Vail Resorts, Inc. for the year ended July 31, 2005) (File No. 001-09614).
10.4(f)	Amendment No. 3 to Forest Service Unified Permit for Beaver Creek ski area. (Incorporated by reference to Exhibit 10.4(f) on Form 10-K of Vail Resorts, Inc. for the year ended July 31, 2008) (File No. 001-09614).
10.5(a)	Forest Service Unified Permit for Vail ski area, dated November 23, 1993. (Incorporated by reference to Exhibit 99.5(a) on Form 10-Q of Vail Resorts, Inc. for the quarter ended October 31, 2002) (File No. 001-09614).
10.5(b)	Exhibits to Forest Service Unified Permit for Vail ski area. (Incorporated by reference to Exhibit 99.5(b) on Form 10-Q of Vail Resorts, Inc. for the quarter ended October 31, 2002) (File No. 001-09614).
10.5(c)	Amendment No. 2 to Forest Service Unified Permit for Vail ski area. (Incorporated by reference to Exhibit 99.5(c) on Form 10-Q of Vail Resorts, Inc. for the quarter ended October 31, 2002) (File No. 001-09614).
10.5(d)	Amendment No. 3 to Forest Service Unified Permit for Vail ski area. (Incorporated by reference to Exhibit 10.6 (d) on Form 10-K of Vail Resorts, Inc. for the year ended July 31, 2005) (File No. 001-09614).
10.5(e)	Amendment No. 4 to Forest Service Unified Permit for Vail ski area. (Incorporated by reference to Exhibit 10.6 (e) on Form 10-K of Vail Resorts, Inc. for the year ended July 31, 2005) (File No. 001-09614).
10.6*	Vail Resorts, Inc. Amended and Restated 2002 Long Term Incentive and Share Award Plan. (Incorporated by reference to Exhibit 99.1 on Form 8-K of Vail Resorts, Inc. filed on December 10, 2009) (File No. 001-09614).

Posted Exhibit Number	Description
10.8*	Form of Restricted Share Unit Agreement. (Incorporated by reference to Exhibit 10.2 on Form 8-K of Vail Resorts, Inc. filed on December 7, 2015) (File Number 001-09614).
10.9*	Form of Share Appreciation Rights Agreement. (Incorporated by reference to Exhibit 10.3 on Form 8-K of Vail Resorts, Inc. filed on December 7, 2015) (File Number 001-09614)
10.10*	Vail Resorts Deferred Compensation Plan, effective as of January 1, 2005. (Incorporated by reference to Exhibit 10.22 on Form 10-K of Vail Resorts, Inc. for the year ended July 31, 2009) (File No. 001-09614).
10.11(a)*	Executive Employment Agreement made and entered into October 15, 2008 by and between Vail Resorts, Inc. and Robert A. Katz. (Incorporated by reference to Exhibit 10.1 of the report on Form 10-Q of Vail Resorts, Inc. for the quarter ended October 31, 2008) (File No. 001-09614).
10.11(b)*	First Amendment to Executive Employment Agreement, dated September 30, 2011, by and between Vail Resorts, Inc. and Robert A. Katz (Incorporated by reference to Exhibit 10.1 on Form 8-K of Vail Resorts, Inc. filed September 30, 2011) (File No. 001-09614).
10.11(c)*	Second Amendment to Executive Employment Agreement, dated April 11, 2013, by and between Vail Resorts, Inc. and Robert A. Katz. (Incorporated by reference to Exhibit 10.1 on Form 10-Q of Vail Resorts, Inc. for the quarter ended April 30, 2013) (File No. 001-09614).
10.12*	Form of Indemnification Agreement. (Incorporated by reference to Exhibit 10.8 of the report on Form 10-Q of Vail Resorts, Inc. for the quarter ended October 31, 2008) (File No. 001-09614).
10.13	Master Agreement of Lease, dated May 29, 2013, between VR CPC Holdings, Inc. and Talisker Canyons Lease LLC. (Incorporated by reference to Exhibit 10.1 on Form 8-K of Vail Resorts, Inc. filed on May 30, 2013) (File No. 001-09614).
10.14	Guaranty of Vail Resorts, Inc., dated May 29, 2013, in connection with the Master Agreement of Lease between VR CPC Holdings, Inc. and Talisker Canyons Leaseco LLC. (Incorporated by reference to Exhibit 10.2 on Form 8-K of Vail Resorts, Inc. filed on May 30, 2013) (File No. 001-09614).
10.15*	Vail Resorts, Inc. Management Incentive Plan (Incorporated by reference to Exhibit 10.2 on Form 10-Q of Vail Resorts, Inc. for the quarter ended October 31, 2018) (File No. 001-09614).
10.16*	Vail Resorts, Inc. 2015 Omnibus Incentive Plan (Incorporated by reference to Exhibit 10.1 on Form 8-K of Vail Resorts, Inc. filed on December 7, 2015) (File Number 001-09614).
10.17*	Form of Restricted Share Unit Agreement (effective September 23, 2020) (File Number 001-09614).
10.18*	Form of Share Appreciation Rights Agreement (effective September 23, 2020) (File Number 001-09614).
10.19(a)	Eighth Amended and Restated Credit Agreement, Annex A to that certain Amendment Agreement, dated as of August 15, 2018, among Vail Holdings, Inc., as borrower, Bank of America, N.A., as administrative agent, U.S. Bank National Association and Wells Fargo, National Association, as co-syndication Agents, and the Lenders party thereto (Incorporated by reference to Exhibit 10.1 on Form 10-Q of Vail Resorts, Inc. for the quarter ended October 31, 2018) (File No. 001-09614).
10.19(b)	First Amendment to the Eighth Amended and Restated Credit Agreement, dated as of April 15, 2019, among Vail Holdings, Inc., as borrower, and Bank of America, N.A., as administrative agent, on its own behalf and on behalf of the Lenders party thereto (Incorporated by reference to Exhibit 10.1 on Form 10-Q of Vail Resorts, Inc. for the quarter ended April 30, 2019) (File No. 001-09614).
10.19(c)	Second Amendment to the Eighth Amended and Restated Credit Agreement, dated as of September 23, 2019, among Vail Holdings, Inc., as borrower, and Bank of America, N.A., as administrative agent, on its own behalf and on behalf of the Lenders party thereto. (Incorporated by reference to Exhibit 10.1 on Form 10-Q of Vail Resorts, Inc. for the quarter ended October 31, 2019) (File No. 001-09614).
10.19(d)	Third Amendment to the Eighth Amended and Restated Credit Agreement, dated as of April 28, 2020, among Vail Holdings, Inc., as borrower, and Bank of America, N.A., as administrative agent, on its own behalf and on behalf of the Lenders party thereto (Incorporated by reference to Exhibit 10.1 on Form 10-Q of Vail Resorts, Inc. for the quarter ended April 30, 2020) (File No. 001-09614).
10.20(a)	Amended and Restated Credit Agreement and the amendments thereto, dated as of November 12, 2013, among Whistler Mountain Resort Limited Partnership and Blackcomb Skiing Enterprises Limited Partnership, as borrowers, the Guarantors Party thereto, the Financial Institutions named therein, The Toronto-Dominion Bank, as administrative agent, TD Securities, as lead arranger and sole bookrunner, and Royal Bank of Canada, Bank of Montreal, Wells Fargo Bank, N.A., Canadian Branch, and Bank of America, N.A., Canadian Branch, as co-documentation agents (Incorporated by reference to Exhibit 10.3 on Form 10-Q of Vail Resorts, Inc. for the quarter ended October 30, 2016) (File No. 001-09614).
10.20(b)	Third Amending Agreement, dated as of February 10, 2017, among Whistler Mountain Resort Limited Partnership and Blackcomb Skiing Enterprises Limited Partnership, as borrowers, the Guarantors Party thereto, and The Toronto-Dominion Bank, as administrative agent, on its own behalf and on behalf of the Lenders (Incorporated by reference to Exhibit 10.1 on Form 10-Q of Vail Resorts, Inc. for the quarter ended January 31, 2017) (File No. 001-09614).

Posted Exhibit Number	Description
10.20(c)	Fourth Amending Agreement, dated as of November 30, 2018, among Whistler Mountain Resort Limited Partnership and Blackcomb Skiing Enterprises Limited Partnership, as borrowers, the Guarantors Party thereto, and The Toronto-Dominion Bank, as administrative agent, on its own behalf and on behalf of the lenders (Incorporated by reference to Exhibit 10.1 on Form 10-Q of Vail Resorts, Inc. for the quarter ended January 31, 2019) (File No. 001-09614).
10.20(d)	Fifth Amending Agreement, dated as of November 21, 2019, among Whistler Mountain Resort Limited Partnership and Blackcomb Skiing Enterprises Limited Partnership, as borrowers, the Guarantors Party thereto, and The Toronto-Dominion Bank, as administrative agent, on its own behalf and on behalf of the Lenders (Incorporated by reference to Exhibit 10.1 on Form 10-Q of Vail Resorts, Inc. for the quarter ended January 31, 2019) (File No. 001-09614).
10.21	Whistler Mountain Master Development Agreement, dated as of February 23, 2017, between Her Majesty the Queen in Right of the Province of British Columbia and Whistler Mountain Resort Limited Partnership (Incorporated by reference to Exhibit 10.1 on Form 8-K of Vail Resorts, Inc. filed on February 27, 2017) (File No. 001-09614).
10.22	Blackcomb Mountain Master Development Agreement, dated as of February 23, 2017, between Her Majesty the Queen in Right of the Province of British Columbia and Blackcomb Skiing Enterprises Limited Partnership (Incorporated by reference to Exhibit 10.2 on Form 8-K of Vail Resorts, Inc. filed on February 27, 2017) (File No. 001-09614).
21	Subsidiaries of Vail Resorts, Inc.
23	Consent of Independent Registered Public Accounting Firm.
24	Power of Attorney. Included on signature pages hereto.
31.1	Certification of Chief Executive Officer pursuant to Section 302 of the Sarbanes-Oxley Act of 2002.
31.2	Certification of Chief Financial Officer pursuant to Section 302 of the Sarbanes-Oxley Act of 2002.
32	Certifications of Chief Executive Officer and Chief Financial Officer pursuant to 18 U.S.C. Section 1350 as adopted pursuant to Section 906 of the Sarbanes-Oxley Act of 2002.
101.INS	XBRL Instance Document - the instance document does not appear in the interactive data file as its XBRL tags are embedded within the inline XBRL document.
101.SCH	XBRL Schema Document.
101.CAL	XBRL Calculation Linkbase Document.
101.DEF	XBRL Definition Linkbase Document.
101.LAB	XBRL Label Linkbase Document.
101.PRE	XBRL Taxonomy Extension Presentation Linkbase Document.
104	The cover page from this Annual Report on Form 10-K, formatted in inline XBRL.

^{*}Management contracts and compensatory plans and arrangements.

ITEM 16. FORM 10-K SUMMARY.

None.

SIGNATURES

Pursuant to the requirements of Section 13 or 15(d) of the Securities Exchange Act of 1934, the registrant has duly caused this report to be signed on its behalf by the undersigned, thereunto duly authorized.

Date: September 24, 2020

By: /s/ Michael Z. Barkin

Michael Z. Barkin

Executive Vice President and Chief Financial Officer (Principal Financial Officer)

Vail Resorts, Inc.

By: /s/ Ryan H. Siurek

Ryan H. Siurek

Senior Vice President, Controller and Chief Accounting Officer (Principal Accounting Officer)

POWER OF ATTORNEY

Each person whose signature appears below hereby constitutes and appoints Michael Z. Barkin or Ryan H. Siurek his or her true and lawful attorney-in-fact and agent, with full power of substitution and resubstitution, for him or her and in his or her name, place and stead, in any and all capacities, to sign any or all amendments or supplements to this Form 10-K and to file the same with all exhibits thereto and other documents in connection therewith, with the Securities and Exchange Commission, granting unto said attorney-in-fact and agent full power and authority to do and perform each and every act and thing necessary or appropriate to be done with this Form 10-K and any amendments or supplements hereto, as fully to all intents and purposes as he or she might or could do in person, hereby ratifying and confirming all that said attorney-in-fact and agent, or their substitute or substitutes, may lawfully do or cause to be done by virtue hereof.

Pursuant to the requirements of the Securities Exchange Act of 1934, this report has been signed below by the following persons on behalf of the Registrant and in the capacities indicated on September 24, 2020.

/s/ Robert A. Katz	Chief Executive Officer and Chairman of the Board
Robert A. Katz	(Principal Executive Officer)
/s/ Michael Z. Barkin	Executive Vice President and Chief Financial Officer
Michael Z. Barkin	(Principal Financial Officer)
/s/ Ryan H. Siurek	Senior Vice President, Controller and Chief Accounting Officer
Ryan H. Siurek	(Principal Accounting Officer)
/s/ Susan L. Decker	
Susan L. Decker	Director
/s/ Nadia Rawlinson	
Nadia Rawlinson	Director
/s/ John T. Redmond	
John T. Redmond	Director
/s/ Michele Romanow	
Michele Romanow	Director
/s/ Hilary A. Schneider	
Hilary A. Schneider	Director
/s/ D. Bruce Sewell	
D. Bruce Sewell	Director
/s/ John F. Sorte	
John F. Sorte	Director
/s/ Peter A. Vaughn	
Peter A. Vaughn	Director

CORPORATE DATA

Board of Directors

Robert A. Katz

Chairman and Chief Executive Officer,

Vail Resorts, Inc.

Susan L. Decker

Chief Executive Officer and Co-Founder, Raftr

Nadia Rawlinson

Chief People Officer, Slack Technologies, Inc.

John T. Redmond

President, Allegiant Travel Company

Michele Romanow

Co-Founder & President, Clearbanc

Hilary A. Schneider

President and Chief Executive Officer, Shutterfly, Inc.

D. Bruce Sewell

Former Senior Vice President, General Counsel & Secretary, Apple Inc.

John F. Sorte

Executive Chairman, Morgan Joseph TriArtisan Group Inc.

Peter A. Vaughn

Founder and Managing Director, Vaughn Advisory Group, LLC

Senior Executives

Robert A. Katz

Chairman and Chief Executive Officer

Michael Z. Barkin

Executive Vice President and Chief Financial Officer

Patricia A. Campbell

President – Mountain Division

Lynanne Kunkel

Executive Vice President and Chief Human Resources Officer

Kirsten A. Lynch

Executive Vice President and Chief Marketing Officer

James C. O'Donnell

Executive Vice President – Hospitality, Retail and Real Estate

David T. Shapiro

Executive Vice President, General Counsel and Secretary

Corporate Information

Corporate Offices

Vail Resorts, Inc. 390 Interlocken Crescent Broomfield, Colorado 80021 303.404.1800

Stock Exchange Listing

The common shares of Vail Resorts, Inc. are listed and traded on the New York Stock Exchange under the ticker symbol MTN.

Independent Auditors

PricewaterhouseCoopers LLP Denver, Colorado

Transfer Agent and Registrar

EQ Shareowner Services by Equiniti St. Paul, Minnesota 800.468.9716

Investor Relations

InvestorRelations@vailresorts.com

Websites

www.vailresorts.com www.snow.com

VAILRESORTS°

EXPERIENCE OF A LIFETIME™